#### IMPROVING THE INVESTMENT CLIMATE IN THE EAST AFRICAN COMMUNITY

Using the Doing Business surveys to prioritize and promote reform

#### Peter Ladegaard

Regional Program Manager Investment Climate, East and Southern Africa IFC/World Bank Group


IMF/EAC Conference | The East African Community After 10 Years: Deepening EAC Integration


Arusha, 27-28 February 2012

















#### Overview of Presentation

- 1. The DB Indicators what they are and what they're not
- 2. Africa among the fastest reforming regions in the World
- 3. Insights from recent EAC Doing Business reports
- 4. Beyond indicators: Supporting a better Investment Climate in the EAC







#### What does Doing Business measure?



#### **Doing Business indicators:**

- ✓ Focus on regulations relevant to the life cycle of a small to medium-sized domestic business.
- Are built on standardized case scenarios.
- Are measured for the most populous city in each country.
- Are focused on the formal sector.

**DO NOT** measure all aspects of the business environment such as macroeconomic stability, corruption, level of labor skills, proximity to markets, or of regulation specific to foreign investment or financial





## Doing Business indicators – 11 areas of business regulation (9 included in the DB2011 ranking; 10 in DB2012)

#### Expansion Start-up **Operations** Insolvency Registering property Starting a Dealing with Resolving **business** construction permits insolvency Procedures, time and (formerly • Procedures, time and Minimum cost Closing a capital cost Getting credit business) requirement, Paying taxes Credit information Time, cost procedures, Payments, time and systems and recovery time and cost Total Tax Rate Movable collateral laws rate Trading across Protecting investors borders Disclosure and liability Documents, time and in related party cost transactions **Getting electricity** Enforcing contracts Procedures, time and Procedures, time and cost cost to resolve a commercial dispute **Employing workers** Property rights Recovery rate Administrative Entr Investor protection Reallocation of burden Access to credit assets Flexibility in hiring INVESTMENT CLIMATE THE WORLD BANK

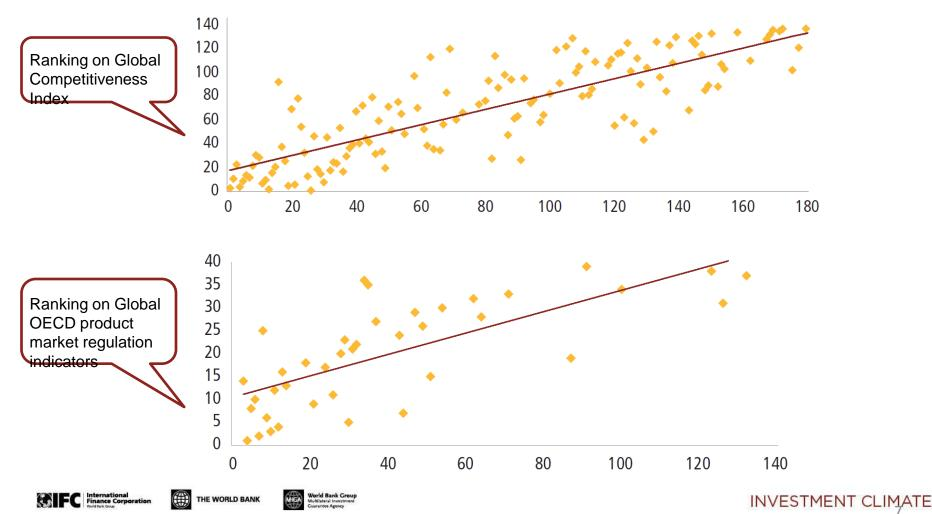
5

#### What's new in Doing Business 2012?

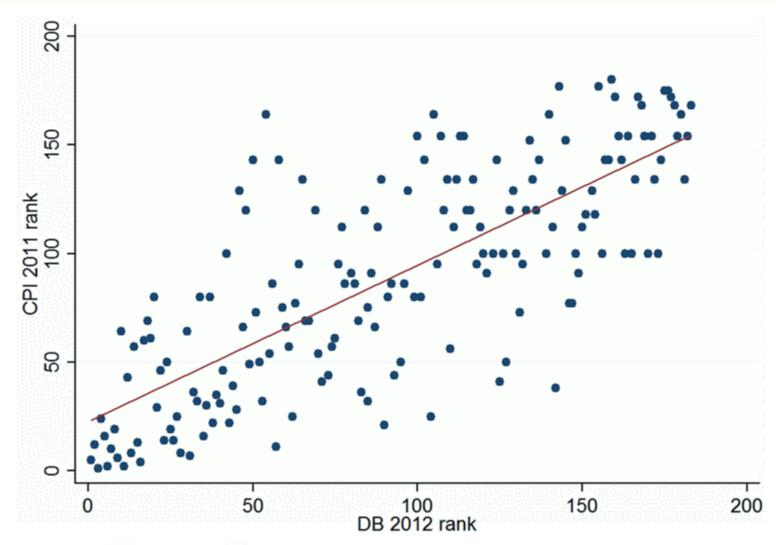
| 2007   | 2008  | 2009   | 2010  | 2011   | 2012   |
|--|---|--|---|--|--|
| 175 economies  | 178 economies   | 181 economies  | 183 economies   | 183 economies  | 183 economies  |
| <ul> <li>Starting a business</li> <li>Dealing with construction permits</li> <li>Employing workers</li> <li>Registering property</li> <li>Getting credit</li> <li>Protecting investors</li> <li>Paying taxes</li> <li>Trading across borders</li> <li>Enforcing contracts</li> <li>Resolving Insolvency (formerly Closing a business)</li> </ul> | <ul> <li>Update of 2007</li> <li>Add 3 countries</li> <li>Reformer's Club, and 16 case studies</li> </ul> | <ul> <li>New "About DB" chapter</li> <li>Trends analysis DBo4-DBo9         <ul> <li>Most popular reforms</li> <li>Most effective reforms</li> <li>Lessons learned</li> </ul> </li> <li>Add 3 new countries (Bahamas, Bahrain, Qatar)</li> <li>Methodology change in Getting Credit (Legal Rights)</li> </ul> | <ul> <li>Business regulation and reform in the context of the global crisis</li> <li>EWI and social protection</li> <li>Worker Protection: Researching ILO core labor standards</li> <li>Piloting a new infrastructure indicator</li> <li>Add Cyprus, Kosovo</li> </ul> | <ul> <li>New metric on 5-year change at country level</li> <li>Focus on reform results</li> <li>Getting Electricity: added 36 countries and indicator level ranking</li> <li>Methodology review for Employing Workers indicator</li> </ul> | <ul> <li>Getting Electricity included in overall ranking</li> <li>New metric on an economy's distance to the frontier</li> <li>Illustration of variability of performance across indicators</li> <li>Access to information data</li> <li>4 case studies on regulatory reform</li> <li>E-chapters for indicators</li> <li>Threshold applied to the TTR in Paying Taxes</li> </ul> |

### Strong correlation between Doing Business rankings and broader competitiveness indices

Improvements to business regulations and investment climate have become a central part of economies' broader competitiveness and growth agendas



# 2011 Corruption Perceptions Index vs. 2012 Ease of Doing Business Ranks



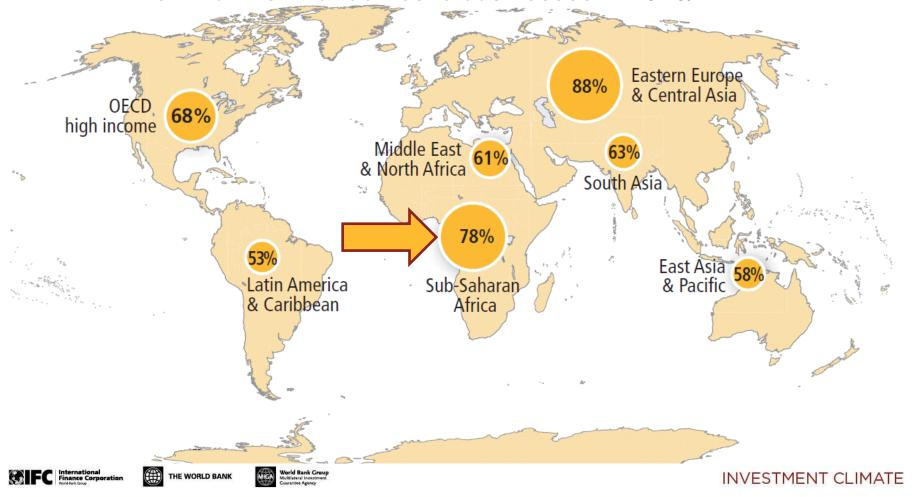






### A record number of economies in Sub-Saharan Africa reformed business regulations in 2010/11

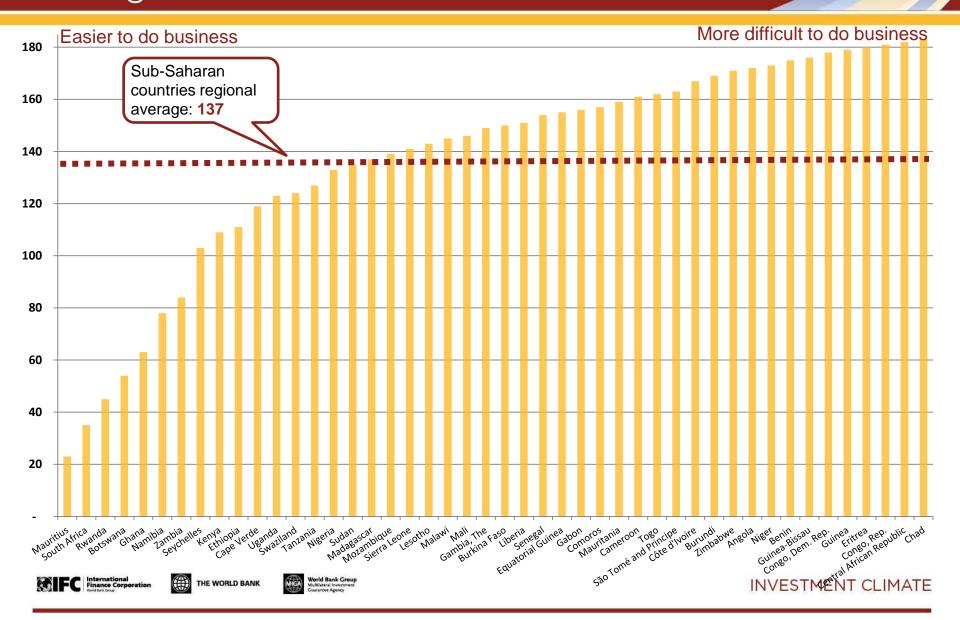
36 out of 46 governments in the region improved their economy's regulatory environment for domestic businesses in 2010/11



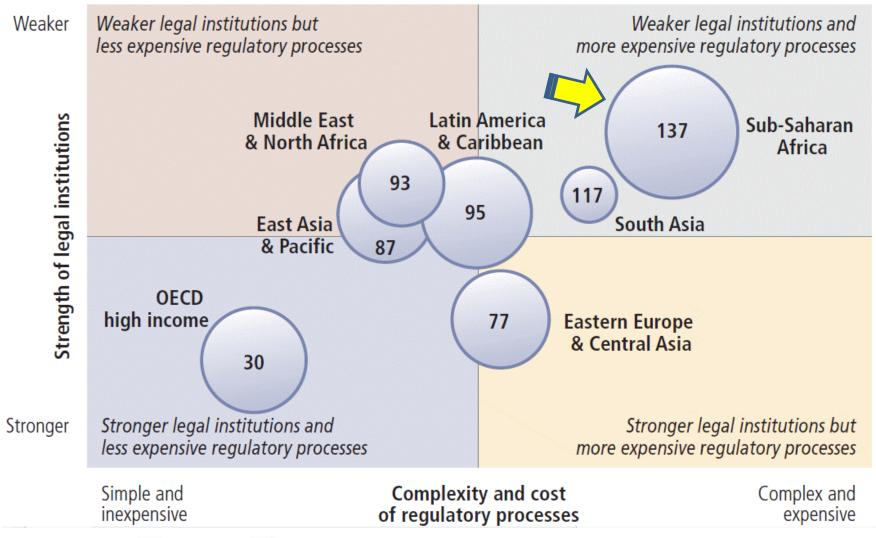
# 4 of the economies improving the most in the ease of doing business in 2010/11 are from Sub-Saharan Africa

|                          | Change in<br>ranking DB11<br>to DB12 | Starting a<br>Business | Dealing with construction permits                               | Getting<br>electricity | Registerin<br>g property | Getting<br>credit | Protecting investors | Paying<br>taxes | Trading<br>across<br>borders | Enforcing contracts | Resolving<br>insolvenc<br>y |
|--------------------------|--------------------------------------|------------------------|---|------------------------|--------------------------|-------------------|----------------------|-----------------|------------------------------|---------------------|-----------------------------|
| Morocco                  | 115 → 94 (-21)                       |                        | √   |                        |                          |                   | √                    | √               |                              |                     |                             |
| Moldova                  | 99 → 81 (-18)                        | √                      |   |                        |                          | √                 |                      |                 |                              | √                   | √                           |
| Macedonia, FYR           | 34 → 22 (-12)                        |                        | √   |                        | √                        | √                 |                      |                 |                              |                     | √                           |
| São Tomé and<br>Principe | 174 <b>→</b> 163<br>(-11)            | √                      | √   |                        | √                        |                   |                      |                 | √                            |                     |                             |
| Latvia                   | 31 → 21 (-10)                        | √                      |   | √                      | √                        |                   |                      |                 |                              |                     | √                           |
| Cape Verde               | 129 <del>→</del> 119<br>(-10)        |                        |   |                        | √                        | √                 |                      |                 |                              |                     | V                           |
| Sierra Leone             | 150 → 141 (-9)                       |                        |   |                        |                          | √                 |                      |                 | $\checkmark$                 | √                   | √                           |
| Burundi                  | 177 → 169 (-8)                       |                        | √   |                        |                          |                   | √                    | V               |                              |                     | √                           |
| Solomon<br>islands       | 81 → 74 (-7)                         | √                      |   |                        | √                        |                   | √                    |                 |                              |                     | √                           |
| Korea, Rep.              | 15 🔿 8 (-7)                          | √                      |   |                        |                          |                   |                      | √               |                              | √                   |                             |
| Armenia                  | 61 <del>→</del> 55 (-6)              | √                      | √   |                        |                          | √                 |                      | √               |                              |                     | $\checkmark$                |
| Colombia                 | 47 → 42 (-5) THE WORLD               | ) BANK                 | World Bank Group<br>Multilateral Investment<br>Guarantee Agency |                        |                          |                   |                      | √               | INVESTI                      | MENT CL             | √<br>IMATE                  |

# Sub-Saharan Africa rankings on the ease of Doing Business 2010/11



# Economies in Sub-Saharan Africa on average have weaker legal institutions and more expensive regulatory processes than other regions









### Change in EAC economies' rank according to Doing Business 2012

| EAC<br>countrie<br>s | DB 2012<br>rank | DB 2011<br>rank | DB 2010<br>rank | Change in<br>DB rank                         |
|----------------------|-----------------|-----------------|-----------------|--|
| Rwanda               | 45              | 58              | 70              | Steady, significant improvements             |
| Kenya                | 109             | 98              | 94              | Continued drop – others are reforming faster |
| Uganda               | 123             | 122             | 129             | Slight improvement                           |
| Tanzania             | 127             | 128             | 125             | Slight drop                                  |
| Burundi              | 169             | 181             | 181             | Rapid improvements from low base             |

Analysis of a five-year DB change score in Doing Business indicators between DB2006 and DB2011 shows positive scores for all EAC

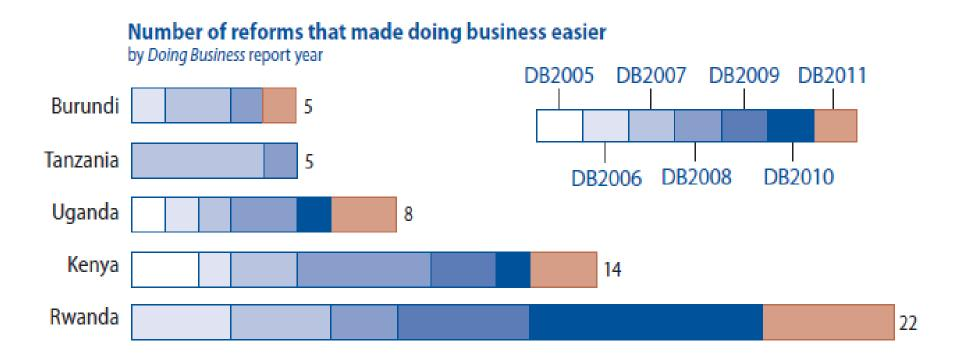




economies.



# 54 Reforms among countries in the East African Community since Doing Business 2005

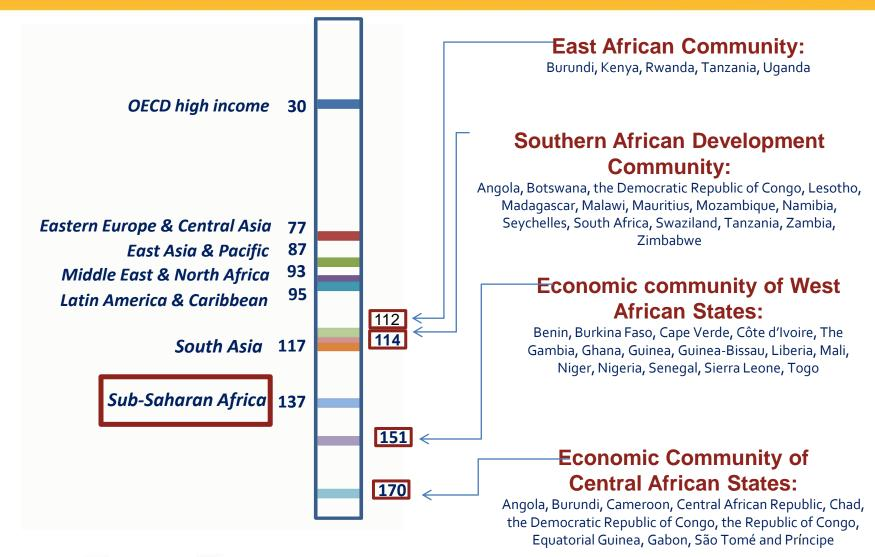








# East and Southern African economies rank on average higher than the regional average on the ease of doing business

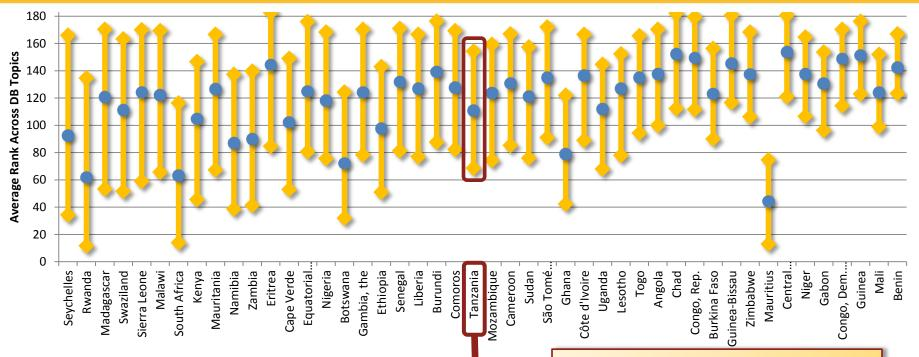








# Most Sub-Saharan African countries have a high degree of variability among the different areas of regulation



The average rank in 10 areas of business regulation in <u>Tanzania</u> is 111, but in fact performance varies significantly across indicators

#### Tanzania TOP 3 rankings

- •Enforcing contracts: 36
- Getting electricity: 78
- •Trading across borders: 92

#### Tanzania BOTTOM 3 rankings:

- •Paying taxes :129
- •Registering property: 158
- •Dealing with construction permits: 176







#### Several Sub-Saharan African economies rank highly in numerous areas of business regulations

| Indicator                         | World's top ranked                    | Sub-Saharan Africa's top                |  |
|-----------------------------------|---------------------------------------|---|--|
|                                   |                                       | ranked                                  |  |
| Starting a business               | New Zealand                           | <b>Rwanda (8)</b><br>Mauritius (15)     |  |
| Dealing with construction permits | Hong Kong SAR, China                  | South Africa (31)<br><b>Kenya (37)</b>  |  |
| Getting electricity               | Iceland                               | Mauritius (44)<br><b>Rwanda (50)</b>    |  |
| Registering property              | Georgia / Saudi Arabia                | Ghana (36)<br>Sudan (36-41)             |  |
| Getting credit                    | Malaysia <b>/ South Africa /</b> U.K. | South Africa (1) <b>Rwanda (8)</b>      |  |
| Protecting investors              | New Zealand                           | South Africa (10)<br>Mauritius (13)     |  |
| Paying taxes                      | Maldives                              | Mauritius (9)<br>Botswana (25)          |  |
| Trading across borders            | Singapore                             | Mauritius (21)<br>Seychelles (33)       |  |
| Enforcing contracts               | Luxembourg                            | <b>Tanzania (36)</b><br>Cape Verde (37) |  |
| Resolving Insolvency              | Japan                                 | Botswana (28)<br>Namibia (56)           |  |







### The EAC business environment can be comparable to that in Japan

| Topic                             | East African Community best practice according DB 2011 |
|-----------------------------------|--|
| Starting a business               | Rwanda (9)   |
| Dealing with construction permits | Kenya (35)   |
| Registering property              | Rwanda (41)  |
| Getting credit                    | Kenya (6)  |
| Protecting investors              | Rwanda (28)  |
| Paying taxes                      | Rwanda(43)   |
| Trading across borders            | Tanzania (109)   |
| Enforcing contracts               | Tanzania (32)  |
| Closing a business                | Uganda (56)  |

If each East African country were to adopt the region's best practice for each Doing Business indicator, East Africa would rank 18<sup>th</sup> instead of 117<sup>th</sup> bringing the community closer to the global top performers such as Japan.









### Business Regulation in the EAC: A Scorecard for monitoring implementation of the Common Market Scorecard

- <u>Purpose:</u> Strengthen the implementation and monitoring process of the EAC Common Market Protocol by scoring Member States' commitments against actual delivery.
- Approach: Tracking the degree of finalization of the EAC Common Market Protocol and tracking the level of implementation of decisions reached by state parties to the protocol.
- Main Data points: The EAC Common Market Protocol and associated documents (Annexes); EAC Council of Ministers decisions; Economic indicators on regional integration.
- Governance: Independent publication of the WBG authored in close collaboration with the EAC Secretariat.







#### The EAC Investment Climate Program Supported by IFC, TMEA and the EU

#### Impact:

Increased trade and investment opportunities leading to faster growth and higher poverty reduction.

Outcome: Improvement of the legal and regulatory framework for trade and investment in the EAC.

Activity 1:

Harmonization of Commercial Laws.

Activity 2:

Tax

Harmonization

and

Simplification.

Pillar One:

Streamlining and Harmonization of Commercial Laws Activity 3:

Common Market Scorecard.

Activity 4:

Network of

Reformers.

Activity 5:

Annual EAC

**Doing Business** 

Pillar Two:

Benchmarking and Peer-to-peer Networks Activity 6:

**EAC Business** 

Registry.

Activity 7:

Regulatory

Capacity

Building of the

**EAC Secretariat.** 

Pillar Three:

Regulatory Management and

Transparency

#### Thank you

Pladegaard@ifc.org www.WBGInvestmemtclimate.org





