

THE EAST AFRICAN COMMUNITY SECRETARIAT

THE EAST AFRICAN COMMUNITY TRADE REPORT 2006

DRAFT

FEBRUARY, 2008

Table of Contents

| List of Table | es | iv |
|--------------------|---|--------|
| | ts | |
| List of Acro | nyms | iv |
| Definitions | | iv |
| Appendices. | | iv |
| Foreword | | iv |
| | ement | |
| EXECUTIV | E SUMMARY | iv |
| | 1: INTRODUCTION ON EAST AFRICAN COMMUNITY | |
| | TON PROCESS | |
| | ekground | |
| | tent of Implementation of the Customs Union | |
| 1.3 Pui | pose of the Report | 5 |
| | 2: MACROECONOMIC DEVELOPMENTS | |
| | cent Economic Developments on the World Scene and the EAC | |
| | obal Level | |
| | AC Level | |
| | Developments | |
| | obal Level | |
| | AC Level | |
| | 3: EAC TRADE DEVELOPMENTS | |
| 3.1 Tot | tal Intra-EAC Trade | |
| 3.1.1 | Imports | |
| 3.1.2 | Exports | 16 |
| | C Trade with the Rest of the World | |
| 3.2.1 | Imports | |
| 3.2.2 | Exports | |
| | randa's Trade with the EAC | |
| 3.3.1 | Imports | |
| 3.3.2 | Exports | |
| 3.4 Bu | rundi's Trade with the EAC | 20 |
| 3.4.1 | 1 | |
| 3.4.2 | Exports | |
| CHAPTER 4 | 4: TRADE DEVELOPMENTS IN THE EAC PARTNER STA | ATES25 |
| 4.1 Ke | nya's International Trade | |
| 4.1.1 | Imports | |
| 4.1.2 | Domestic Exports | 27 |
| 4.1.3 | Re-Exports | |
| 4.1.4 | Intra – EAC Trade | |
| 4.2 Tai | nzania's International Trade | |
| 4.2.1 | Imports | 33 |
| 4.2.2 | Domestic Exports | |
| 4.2.3 | Re-exports | |
| 4.2.4 | Intra-EAC Trade | 36 |
| C | anda's international trade | |
| 4.3.1 | Imports | 40 |
| 132 | Exports | 11 |

| 4.3 | .3 Re-Exports | 42 |
|--|---|---|
| 4.3 | .4 Intra EAC Trade | 43 |
| 4.4 | Rwanda's International Trade | 45 |
| 4.4 | .1 Imports | 46 |
| 4.4 | 2 Exports | 47 |
| 4.4 | .3 Re-exports | 48 |
| 4.4 | .4 Rwanda's Trade with EAC Partner States | 49 |
| 4.5 | Burundi's International Trade | 52 |
| 4.5 | .1 Imports | 55 |
| 4.5 | 2 Domestic Exports | 55 |
| | .3 Re-Exports | 55 |
| CHAPT | ER 5: SPECIAL CATEGORY CONSIDERATIONS WITHIN EAC | |
| CUSTO | MS UNION | 56 |
| COSTO | | |
| 5.1 | Exemptions and Remissions | 56 |
| | Exemptions and Remissions Sensitive Goods | 56 57 |
| 5.1 | Exemptions and Remissions Sensitive Goods Excisable Products | 56 57 58 |
| 5.1 5.2 | Exemptions and Remissions Sensitive Goods Excisable Products Tariff Reduction Schedule | 56 57 58 |
| 5.1 5.2 5.3 5.4 5.5 | Exemptions and Remissions Sensitive Goods Excisable Products Tariff Reduction Schedule. Tariff Bands. | 56 57 58 59 |
| 5.1 5.2 5.3 5.4 5.5 | Exemptions and Remissions Sensitive Goods Excisable Products Tariff Reduction Schedule. Tariff Bands TER 6: CUSTOMS REVENUE PERFORMANCE IN EAC | 56 57 58 59 60 |
| 5.1 5.2 5.3 5.4 5.5 CHAPT 6.1 | Exemptions and Remissions Sensitive Goods Excisable Products Tariff Reduction Schedule. Tariff Bands TER 6: CUSTOMS REVENUE PERFORMANCE IN EAC General Performance of Customs Revenue | 56 57 58 59 60 63 |
| 5.1 5.2 5.3 5.4 5.5 CHAPT 6.1 | Exemptions and Remissions Sensitive Goods Excisable Products Tariff Reduction Schedule. Tariff Bands TER 6: CUSTOMS REVENUE PERFORMANCE IN EAC | 56 57 58 59 60 63 |
| 5.1 5.2 5.3 5.4 5.5 CHAPT 6.1 | Exemptions and Remissions Sensitive Goods Excisable Products Tariff Reduction Schedule. Tariff Bands ER 6: CUSTOMS REVENUE PERFORMANCE IN EAC General Performance of Customs Revenue ER 7: INVESTMENT FLOWS IN THE COMMUNITY | 56 57 58 59 60 63 63 |
| 5.1 5.2 5.3 5.4 5.5 CHAPT 6.1 CHAPT | Exemptions and Remissions Sensitive Goods Excisable Products Tariff Reduction Schedule. Tariff Bands. PER 6: CUSTOMS REVENUE PERFORMANCE IN EAC General Performance of Customs Revenue PER 7: INVESTMENT FLOWS IN THE COMMUNITY Policy Framework. Inward Investment Flows | 56 57 58 59 60 63 63 |
| 5.1 5.2 5.3 5.4 5.5 CHAPT 6.1 CHAPT 7.1 7.2 | Exemptions and Remissions Sensitive Goods Excisable Products Tariff Reduction Schedule. Tariff Bands ER 6: CUSTOMS REVENUE PERFORMANCE IN EAC General Performance of Customs Revenue ER 7: INVESTMENT FLOWS IN THE COMMUNITY Policy Framework Inward Investment Flows 1 Value of Planned Investment | 56 57 58 59 60 63 67 67 |

EAC TRADE REPORT 2006

List of Tables

List of Charts

List of Acronyms

BOT Bank of Tanzania
BOU Bank of Uganda
CBK Central Bank of Kenya
CET Common External Tariff
CIF Cost Insurance and Freight

COMESA Common Market for East and Southern Africa

EAC East African Community

ECOWAS Economic Community of West African States

EPZ Export Processing Zone
EU European Union
FOB Free on Board

HS Harmonized Commodity Coding and Descriptive System

KenInvest Kenya Investment Authority

KNBS Kenya National Bureau of Statistics

KRA Kenya Revenue Authority

NBS National Bureau of Statistics Tanzania

PAYE Pay As You Earn

RIEPA Rwanda Investment and Export Promotion Agency

ROA Rest of Africa ROW Rest of the World

RRA Rwanda Revenue Authority

SADC Southern Africa Development Community

TIC Tanzania Investment Centre
TRA Tanzania Revenue Authority
UAE United Arab Emirates

UBOS Uganda Bureau of Statistics
UIA Uganda Investment Authority

UK United Kingdom

URA Uganda Revenue Authority
USA United States of America

VAT Value Added Tax WHT Withholding Tax

Definitions

Appendices

Foreword

Acknowledgement

EXECUTIVE SUMMARY

CHAPTER 1: INTRODUCTION ON EAST AFRICAN COMMUNITY INTEGRATION PROCESS

1.1 Background

The East African Community (EAC) is an intergovernmental regional body comprising of Kenya, Tanzania and Uganda whose agenda is to attain economic, social and political integration of East Africa. Following the collapse of the first East African Community in 1977, the desire for close cooperation among the people of East Africa finally resulted in an agreement establishing the Permanent Tripartite Commission for East African Cooperation that was signed by the Heads of State in November 1993. The Heads of States agreed to transform the Cooperation Agreement into a Treaty and the negotiations commenced in earnest resulting into a Treaty for the Establishment of the East African Community which was signed on 30^t November 1999 and entered into force on 7th July 2000 following its ratification by the Partner States of, Kenya, Tanzania and Uganda.

The mandate and framework for cooperation by the Partner States is set forth in the Treaty. Article 5 (1) of The Treaty states that "The objectives of the Community shall be to develop policies and programmes aimed at widening and deepening cooperation among the Partner States in political, economic, social and cultural fields, research and technology, defence, security and legal and judicial affairs for the mutual benefit."

The key building blocks towards economic, social and political integration of the East African Community are clearly articulated in the Article 5 (2) of the Treaty which states that the ".... the Partner States undertake to establish among themselves and in accordance with the provisions of this Treaty, a Customs Union, a Common Market, subsequently a Monetary Union and ultimately a Political Federation in order to strengthen and regulate the industrial, commercial, infrastructural, cultural, social, political and other relations of the Partner States to the end that there shall be accelerated, harmonious and balanced development and sustained expansion of economic activities, the benefit of which shall be equally shared."

The Treaty under Article 2(2) sets the Customs Union as the first transitional stage (entry point) of the integration process and as an integral part of the Community. The Treaty further provides under Article 75 for a Protocol on the Establishment of the East African Community Customs Union which was negotiated in four years and concluded in March

2004. The negotiations on the protocol to establish a common market by 2010 have commenced.

The EAC participates in the tripartite meetings with COMESA and SADC in pursuit of harmonising their policies to foster closer integration.

1.2 Extent of Implementation of the Customs Union

The main purpose of the customs union is to deepen the integration process through liberalization and promotion of intra-regional trade that is mutually beneficial to all Partner States, promotion of efficiency in production, enhancement of domestic, cross border and foreign investment and promote industry diversification and economic development. Implementation of the EAC Customs Union commenced on 1st January 2005. The basic elements of the customs union under implementation are:

(i) Common External Tariff

The duty structure is according to category of goods with raw material and capital goods at 0 percent, intermediate goods at 10 percent and finished goods at 25 percent. Exceptional rates above maximum rate of 25 percent are applied on selected items in order to protect production of such goods in the region. The sensitive list includes such goods as maize, rice, cement, cotton fabrics, and sugar, milk and dairy products.

(ii) Programme for Elimination of Internal Tariff.

One of the main features of a Customs Union is the dismantling of the internal tariff. In this context EAC adopted an asymmetrical tariff reduction programme for a transitional period of five years. The first round of tariff reduction was attained with effect from January 2006.

Tariff rates on Kenyan goods into Uganda have reduced to 8 percent in 2006 from 10 percent in 2005 on 413 products (which is 7.5 percent of the total tradable goods). Tariff rates reductions on Kenyan goods into Tanzania are reported in Table 1.1.

Table 1.1: Tariff Rates Reductions on Kenyan Goods into Tanzania

| No. of Tariff lines | 2005 | 2006 |
|---------------------|------|------|
| 146 | 25% | 20% |
| 15 | 20% | 15% |
| 20 | 15% | 12% |
| 513 | 10% | 8% |
| 112 | 5% | 4% |
| 54 | 3% | 2% |

(iii) EAC Rules of Origin (RoO).

Instruments for EAC RoO were developed. These include the Certificate of Origin, and the Simplified Certificate of Origin whose implementation, is expected to commence on 1st July 2007.

(iv) EAC Customs Management Act 2004

The above Act forms one of the Customs laws of the community. It provides the institutional, operational and enforcement framework of customs.

(v) Elimination of non tariff barriers and trade facilitation

Partner States undertook to remove all forms of Non Tariff Barriers (NTBs) to trade. These range from system based and infrastructural barriers. To attain this objective, EAC has developed a mechanism for elimination of NTBs. Partner States are in the process of constituting national monitoring committees to make the mechanism operational.

(vi) Harmonisation and development of EAC standards

As of 2006, about 600 standards had been harmonized and gazetted for uniform application in EAC. In addition the Bureaux of Standards of Partner States recognize national quality marks and do not subject goods to further analysis.

(vii) Competition policy and law

To ensure fair competition the EAC adopted a competition policy in order to prohibit any practice that adversely affects free trade. An EAC Competition Act was enacted in 2006. In

the context of subsidiary, the national competition laws and institutions will remain in effect while the EAC Competition law will take care of the intra regional trade.

(viii) Multilateral trade negotiations

EAC is gradually evolving a harmonized framework in multilateral trade negotiations particularly under World Trade Organization (WTO) and European Union.

The implementation of the EAC Customs Union is faced with challenges both of policy and operational nature. However, it suffices to mention that these challenges are not insurmountable as they were anticipated and will not block the integration path. The challenges include:

- (i). Prior to the commencement of the Customs Union and because of the negotiation process which took most of the time, no adequate public awareness was carried out. Stakeholders were not sensitized on the mechanisms and benefits of Customs Union so that they position themselves to immediately take advantage of the benefits.
- (ii). Inadequate Capacity: There was no comprehensive training of customs officers, clearing agents and other officials involved in clearance of goods prior to the commencement of the Customs Union which hindered smooth application of the EAC Customs regime.
- (iii). Resource Constraints: There were no adequate resources (both human and financial) specifically programmed for the preparatory stages of Customs Union at the regional level and this further compounded the inadequacy in publicity and capacity development. A lot of effort was directed on negotiations leaving little time for pre launch preparations.
- (iv). National sovereignty: In nascent stages of integration the sovereignty issue is a common phenomenon. EAC is no exception in this aspect. The gradual change from national orientation to regional orientation is a challenge which manifests in form of non-compliance with regional laws, duplication of national activities which would be rationally handled at regional level such as training, transit management and exchange of information.
- (v). Structural rigidities: The institutional framework of Customs Union left the customs administration in Partner States with a national character rather than a regional character. Customs in Partner States is a creation of the Partner State legislation while the Directorate of Customs and Trade is a creation of regional

- legislation. These disconnect between the centre and the national customs may lead to differing strategic focus by the two centres.
- (vi). Overlapping membership: The issue of multiple memberships although still latent is a reality that has to be addressed. It is a policy decision which the three Partner States have to take sooner than later in order to consolidate the gains of the customs union.

The implementation of the Customs Union has progressed well so far and the challenge is for stakeholders to position themselves proactively to reap the benefits of integration.

1.3Purpose of the Report

The purpose of this report is to provide a second assessment of progress made by the Community since the Customs Union Protocol came into effect on 1st January 2005.

The 2006 report also include Burundi and Rwanda which were admitted into EAC in November 2006 and become full members after signing the accession treaty in June 2007.

The report is structured in 7 chapters starting with an introduction, chapter 1 followed by macroeconomic developments, chapter 2 and chapter 3 discusses EAC trade developments. Chapter 4 deals with trade developments in the EAC Partner States while special category consideration within EAC Customs Union is discussed in chapter 5.

Chapter 6 is a review of customs revenue performance in the Partner States. Chapter 7 reviews the performance of investment flows in the region.

CHAPTER 2: MACROECONOMIC DEVELOPMENTS

2.1 Recent Economic Developments on the World Scene and the EAC

2.1.1 Global Level

The World economy recorded a real Gross Domestic Product (GDP) growth rate of 3.9 percent in 2006 compared to 3.4 percent in 2005 due to vigorous trade expansion. Economic growth in the least developed countries continued to exceed 6 percent.

On the international level, GDP in USA stood at 3.3 percent, Japan 2.2 percent, Western Europe 2.7 percent, 7.5 percent for the economies in transition, 5 percent for southern Europe countries, and 6percent for developing countries including Africa, and 8 percent for East Asia. Least developed countries recorded a 6.6 percent growth with Angola and Equatorial Guinea being the highest contributors to the growth. This performance is attributed to oil exports and increased public spending.

Overall, exchange rate developments in 2006 had a moderate impact on the dollar price level of internationally traded goods. Contrary to developments between 2002 and 2004, the average annual exchange rate change between the US dollar and the Euro and the British Pound had been rather moderate as divergent developments in the course of 2005 and 2006 balanced each other out. While a weaker yen might have contributed to weaker dollar export prices of Japan, the appreciation of the Canadian dollar and the currencies of several Asian traders had the opposite effect.

Table 2.1 Indicators of the international economic environment 2002 - 2006

| | 2002 | 2003 | 2004 | 2005 | 2006 |
|---|-------|-------|-------|-------|-------|
| World Trade Merchandise | | | | | |
| Growth of Volume of world exports | 4.6 | 6.2 | 11.4 | 7.5 | 9.3 |
| (Percentage) | | | | | |
| World Prices | | | | | |
| Oil (Brent) dollars per barrel | 25 | 28.9 | 38.3 | 54.4 | 65.4 |
| Agricultural commodities (index:2000=100) | 101 | 108 | 122 | 129 | 150 |
| Minerals commodities (index: 2000=100) | 87 | 98 | 137 | 173 | 278 |
| Manufacturers (index 2000=100) | 99 | 108 | 117 | 120 | 123 |
| Exchange rate of the United States dollar | | | | | |
| Euros per dollar | 1.063 | 0.886 | 0.805 | 0.804 | 0.797 |
| Yen per dollar | 125.4 | 115.9 | 108.2 | 110.2 | 116.3 |
| Global interest rates (percentage) | | | | | |
| LIBOR interest rate | 1.8 | 1.2 | 1.6 | 3.6 | 5.2 |
| US 10-year Treasury bill yield | 4.6 | 4.0 | 4.3 | 4.3 | 4.8 |
| Spread on developing country bonds | 7.8 | 5.6 | 4.4 | 3.2 | 2.0 |
| | | | | | |

Source: Department of Economic and Social Affairs of the United nations Secretariat, based on Project LINK and international sources.

LIBOR = London Interbank Offered Rate (three month)

2.1.2 EAC Level

Below is a brief review of the macroeconomic performance in the region.

- **i. Economic Growth:** For the year 2006, real GDP growth was above 5 percent in all countries. The growth rates of Rwanda and Burundi have not been consistent, though high in 2006. The problem facing the two countries is high reliance on the agricultural sector that is subject to climatic fluctuations. Table 2.2 provides the details of the growth rates over a five year period.
- **ii. Annual average Inflation rates:** Tanzania was able to maintain single digit inflation in 2006; Burundi had a remarkable annual inflation rate of 2.7 percent in 2006. Prices were however moderate in all the countries.
- **iii. Current Account Deficits:** All the countries recorded high currents account deficits with Burundi having the highest deficit at 36.8 percent of GDP.

- **iv.Budget Deficits:** All the countries recorded budget deficits with Kenya showing the best performance.
- **v.National Savings:** Savings are generally very low in all the countries. All the countries therefore require concerted policy actions to boost savings rates because of the key role savings play in national development.
- vi.External Debt: All countries recorded a decline in external debt stock. Rwanda performed well, because the country is a full beneficiary of Highly Indebted Poor Countries (HIPC) debt relief. Burundi faces the highest debt burden, but there is consistent decline in the ratio since 2003. This is a result of the increase in the grant element in Overseas Development Assistance (ODA) from 2002 and the disbursements of HIPC debt relief that began in August 2005 when the country reached the HIPC decision point.
- vii.Reserves in Months of Imports: Tanzania, Rwanda and Uganda had reserves for six months of imports cover in 2006. This is largely because of large foreign exchange inflows associated with ODA; and to some extent increased inflows of Foreign Direct Investment (FDI) in the case of Tanzania and Uganda. Burundi and Kenya reserves are below six months of import cover.
- viii.Other Macroeconomic Variables: the other important objectives in economic and monetary co-operation are to ensure low and market determined interest rates, stable and market determined exchange rates, and stable financial systems.

In all the five EAC states, interest rates are market determined. But the lending rates are quite high; and particularly the spread between the savings and lending rates are also high in all the countries without exception.

The exchange rate regimes in all the countries are flexible, with the rates determined by market forces. The nominal exchange rates are stable in all the countries, but the Kenya Shilling has experienced substantial appreciation since 2005. On the basis of real effective exchange rates, Tanzania and Uganda exchange rates have been stable, while Rwanda and Burundi have experienced appreciating trends with some element of stability and Kenya's currency has markedly appreciated since 2004.

The financial markets in all the countries are developing,; with Kenya having the strongest market. To develop and deepen these markets requires strong cooperation by governments, regulators and other stakeholders in the sector. Among the areas in which cooperation is ongoing include: sharing of information and experiences by the regulators; moves toward consolidation of financial services regulations; coordination of policies on licensing of banks, other financial institutions and representative offices; harmonization of taxation on debt instruments and dividend income; convertibility of the capital account; and, coordination of formulation and implementation of monetary policy by the central banks.

Table 2.2: Macroeconomic Indicators in EAC

| | EAC State | 1997/2001 | 2002 | 2003 | 2004 | 2005 | 2006 |
|-------------|-----------|-----------|-------|-------|-------|-------|-------|
| Real GDP | Burundi | 1.1 | 4.4 | 4.4 | 4.8 | 0.9 | 5.1 |
| Growth | Kenya | 2.3 | 0.3 | 2.8 | 4.5 | 5.8 | 6.0 |
| | Rwanda | 8.6 | 9.4 | 0.9 | 4.0 | 6.0 | 6.5 |
| | Tanzania | 4.4 | 7.2 | 5.7 | 6.7 | 6.8 | 6.2 |
| | Uganda | 5.5 | 6.9 | 4.4 | 5.7 | 6.7 | 6.2 |
| Inflation | Burundi | 16.1 | -1.3 | 10.3 | 8.0 | 13.4 | 2.7 |
| Annual | Kenya | 8.0 | 2.0 | 9.8 | 11.6 | 10.3 | 15.6 |
| Average | Rwanda | 4.7 | 2.0 | 7.4 | 12.0 | 9.2 | 11.9 |
| | Tanzania | 9.8 | 4.6 | 4.4 | 4.1 | 4.4 | 6.7 |
| | Uganda | 4.8 | -2.0 | 5.7 | 5.0 | 8.0 | 11.3 |
| Current | Burundi | -10.3 | -17.5 | -21.1 | -25.5 | -34.2 | -36.8 |
| Account as | Kenya | -3.2 | 2.2 | -0.6 | -1.4 | -3.0 | -4.3 |
| % of GDP | Rwanda | -16.8 | -16.6 | -19.2 | -18.2 | -19.4 | -18.8 |
| (excl. | Tanzania | -12.3 | -9.4 | -8.2 | -7.5 | -9.7 | -16.1 |
| Grants) | Uganda | -12.8 | -13.2 | -13.5 | -11.0 | -10.6 | -6.7 |
| Budget | Burundi | -7.1 | -5.7 | -13.8 | -19.7 | -16.8 | -21.5 |
| Deficit | Kenya | -1.8 | -3.9 | -3.6 | -1.3 | -3.0 | -4.0 |
| (excl. | Rwanda | -9.1 | -9.1 | -10.5 | -12.3 | -13.4 | -10.5 |
| Grants) as | Tanzania | -4.5 | -5.1 | -7.2 | -8.6 | -10.4 | -12.0 |
| % of GDP | Uganda | -8.7 | -12.3 | -10.9 | -10.7 | -8.5 | -9.0 |
| Domestic | Burundi | -3.3 | -11.4 | -8.2 | -8.4 | -23.1 | -20.1 |
| Savings as | Kenya | 6.2 | 8.4 | 10.6 | 13.0 | 15.3 | 17.1 |
| % of GDP | Rwanda | -0.6 | 0.0 | -0.8 | 2.4 | 2.3 | 0.5 |
| | Tanzania | 5.8 | 11.8 | 14.5 | 13.6 | 11.7 | 10.5 |
| | Uganda | 7.5 | 4.8 | 5.9 | 8.7 | 7.2 | 8.6 |
| Debt to | Burundi | 139.1 | 179.9 | 224.0 | 207.3 | 177.3 | 158.8 |
| Official | Kenya | 38.0 | 35.1 | 31.7 | 29.5 | 25.4 | 20.6 |
| Creditors | Rwanda | 67.3 | 85.3 | 93.4 | 91.7 | 70.1 | 14.8 |
| as % of | Tanzania | 83.4 | 54.2 | 53.1 | 50.9 | 48.1 | 48.4 |
| GDP | Uganda | 57.4 | 62.1 | 63.1 | 63.2 | 44.4 | 41.4 |
| Reserves in | Burundi | 4.9 | 5.0 | 4.9 | 3.5 | 3.3 | 3.2 |
| Months of | Kenya | 2.8 | 3.8 | 4.2 | 3.3 | 3.1 | 3.6 |
| Imports | Rwanda | 4.8 | 6.9 | 5.6 | 7.2 | 7.3 | 7.6 |
| | Tanzania | 4.6 | 8.3 | 10.1 | 9.3 | 6.4 | 5.3 |
| | Uganda | 6.9 | 7.2 | 7.8 | 8.3 | 6.8 | 6.8 |

Source: Regional Economic outlook, Sub-Saharan Africa. International Monetary Fund, 2007

2.2 Trade Developments

2.2.1 Global Level

The strong global macroeconomic situation in 2006 provided a favourable framework for the expansion of international trade. In 2006, world merchandise exports grew in real terms (i.e. at constant prices) by 8.0 percent, compared to 6.5 percent in the preceding year. A large part of this trade acceleration can be attributed to the marked recovery in Europe's export and import growth. Higher prices of fuels and metals led to a moderate increase in the quantity of mining products traded internationally but the higher export earnings of oil exporters resulted in import growth in excess of the world average. High energy prices also invigorated demand for mining equipment and investment in machinery with high energy efficiency.

In 2006, the variation in regional real trade increased even through economic growth by region differed less than in the preceding year. This is so because the terms of trade were in favour of fuel-exporting countries and regions.

The USA recorded a growth of 12.5 percent in 2006 while Canada's merchandise export slowed due to lower US demand and depreciation of the Canadian dollar. Mexican Merchandise trade expanded with both imports and exports up by double digit rates as the economy recorded its best growth since 2000.

Asia's real merchandise exports remained the most buoyant recording a growth of 13.5 percent. Its imports rose faster than the preceding year but continued to lag behind its exports growth. The growth could be attributed to region major traders, China and Japan.

Europe's real merchandise exports recorded 7 percent growth. Double – digit export growth was recorded by countries at eastern border, Finland and Baltic States to Turkey in the South. All countries benefited from further integration with the European Union (EU) and the strength of import demand from the Commonwealth of Independent States (CIS) region.

CIS, Middle East, Africa and South/Central America and the Caribbean recorded 2 percent growth of export trade while their import rose faster than global trade in 2006. CIS recorded the most buoyant imports at 20 percent in 2006.

Africa's merchandise exports rose by 21 percent, again faster than imports, which are estimated to have increased by nearly 16 percent. The share of Africa in world merchandise exports reached its highest level since 1990. Although most of Africa's export growth can be attributed to the rise in oil exports, it is a noticeable development that non-oil exporting African countries increased their exports by about 16 percent. It is estimated that about one in ten African countries experienced a decline in their exports, while half of them recorded an export expansion which exceeded the global average. South Africa, the region's largest merchandise trader, reported a rise in its imports of 24 percent while exports advanced by 13 percent.

2.2.2 EAC Level

EAC trade has remained negligible registering negative trade balances at the global level. Tanzania and Uganda are categorised as least developed countries while Kenya is categorised as a developing country. The region's exports are mainly traditional agricultural products constituting mainly of Coffee, Cotton, flowers, Tea and Fish while the main imports are finished manufactured goods.

EAC countries are all original WTO Members. They are neither signatories nor observers to any of the WTO plurilateral agreements. All EAC countries accord at least MFN treatment to all their trading partners. During the Uruguay Round, the EAC members bound their tariffs individually. Bindings cover 14 percent on average of all tariff lines for the three partner states. These tariff binding commitments leave ample margins for discretionary increases in applied rates.

In January 2005, the EAC Common External Tariff (CET) came in force, with a few provisional exemptions. The move from national tariffs to the CET reduced average tariff protection in Kenya and Tanzania but increased in Uganda. The overall average applied rate of the CET is 12.9 percent. The average tariff on agricultural goods is 19.7 percent and 11.9 percent on non-agricultural products. Using the ISIC definition of sectors the average tariff on agriculture, hunting, forestry, and fishing is 17.3 percent, manufacturing is 12.8 percent, and mining and quarrying is 5.8 percent. About 99 percent of all tariff lines carry rates of 0

percent, 10 percent, or 25 percent. Some 58 tariff lines carry higher rates, mainly on dairy goods, wheat, and sugar.

In aggregate, the EAC's tariff shows a pattern of mixed escalation, negative from the first stage of processing (with an average tariff of 13.5 percent), to semi-finished products (with an average of 10.1 percent), and then positive to fully processed goods, on which tariffs average 14.4 percent.

Agriculture provides livelihood and employment to the majority of the EAC population. Food insecurity in the EAC has increased recently due to several factors, including unfavourable weather conditions (drought or floods), making emergency food aid necessary. Tariffs are the main trade policy instrument in the sector, although some non-tariff measures are still in force.

Mining and quarrying is the fastest growing sector in Tanzania and an important foreign exchange source and a magnet for foreign investment while in Kenya and Uganda, the sector remains of minor importance. Private investment is being encouraged in the sector. Tariff protection for the sector is relatively low at 5.8 percent on average.

The manufacturing sector in the EAC produces largely for the domestic market, with part of the production exported to regional markets. It continues to be relatively small and based mainly on the processing of agricultural goods in Tanzania and Uganda, and decreasing in Kenya, the most industrialized EAC country. EAC members have various programmes to promote industrial development and exports. The general development of the sector, however, has largely been hampered by supply-side constraints (e.g. high production costs, limited access to financing, and low quality of products).

The potential of the services sector remains largely unexploited in the EAC. In tourism, for example, where the EAC's attractions are among the best in Africa, inadequacies in infrastructure and marketing/promotion, financial constraints, security issues, and lack of skilled labour have limited its development. Further liberalization and commitments under the GATS could contribute to attracting investment in services, in general, and improve the efficiency of other economic activities and the competitiveness of EAC's exports, especially by reducing costs related to, inter alia, telecommunications, transport, and energy.

CHAPTER 3: EAC TRADE DEVELOPMENTS

3.1 Total Intra-EAC Trade

In 2006, total intra-EAC¹ trade decreased by 12.5 percent to stand at US\$ 1,617.1 million. The decline was occasioned by decreases in both Intra-EAC imports and exports during the year compared to the previous year. Kenya² accounted for the highest share of total trade at 44.4 percent while Uganda and Tanzania accounted for 32.9 percent and 22.8 percent respectively. Table 3.1 presents details on intra-EAC trade for the period 2003 to 2006.

Table 3.1: Total Intra-EAC Trade 2003-2006, (Value in US\$ million)

| | | Imp | orts | Perce | ntage Chan | iges | |
|----------|----------|--------------|----------|----------|------------|------------|--------|
| | 2003 | 2004 | 2005 | 2006 | 2004 | 2005 | 2006 |
| Uganda | 368.12 | 414.98 | 550.78 | 429.67 | 12.73 | 32.72 | -21.99 |
| Tanzania | 126.10 | 135.63 | 175.92 | 220.63 | 7.56 | 29.71 | 25.41 |
| Kenya | 32.52 | 40.71 | 59.46 | 76.69 | 25.17 | 46.05 | 28.98 |
| TOTAL | 526.74 | 591.32 | 786.16 | 726.99 | 12.26 | 32.95 | -7.53 |
| | | Exp | orts | | Perce | ntage Chan | iges |
| | 2003 | 2004 | 2005 | 2006 | 2004 | 2005 | 2006 |
| Uganda | 84.26 | 89.06 | 87.88 | 101.75 | 5.70 | -1.32 | 15.78 |
| Tanzania | 133.24 | 145.67 | 141.97 | 147.41 | 9.33 | -2.54 | 3.83 |
| Kenya | 598.35 | 700.31 | 831.20 | 640.97 | 17.04 | 18.69 | -22.89 |
| TOTAL | 815.86 | 935.04 | 1,061.05 | 890.13 | 14.61 | 13.48 | -16.11 |
| | 7 | Total Intra- | EAC Trad | e | Perce | ntage Chan | iges |
| | 2003 | 2004 | 2005 | 2006 | 2004 | 2005 | 2006 |
| Uganda | 452.38 | 504.04 | 638.66 | 531.42 | 11.42 | 26.71 | -16.79 |
| Tanzania | 259.34 | 281.3 | 317.89 | 368.04 | 8.47 | 13.01 | 15.78 |
| Kenya | 630.88 | 741.02 | 890.66 | 717.66 | 17.46 | 20.19 | -19.42 |
| TOTAL | 1,342.60 | 1,526.36 | 1,847.21 | 1,617.12 | 13.69 | 21.02 | -12.46 |

Source: Partner States Revenue Authorities, Central Banks and National Statistics Offices

 1 Intra-EAC trade considers the Partner States that were EAC members as at 2006 2 In this EAC Trade Report, Kenya's data includes data from the EPZ, unlike the 2005 EAC Trade Report.

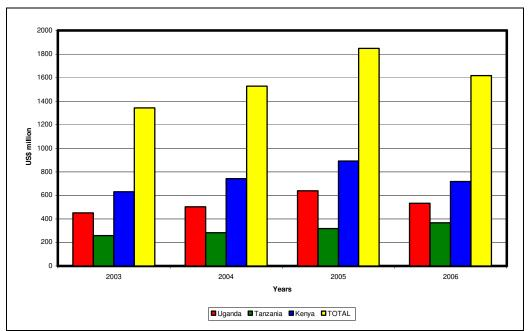


Figure 3.1: Total Intra-EAC Trade (US\$ million)

Source: Partner States Revenue Authorities, Central Banks and National Statistics Offices

3.1.1 Imports

Total intra-EAC imports decreased by 7.5 percent in 2006 compared to increases of 12.3 percent and 33.0 percent in 2004 and 2005 respectively. Uganda's share in intra-EAC imports reduced from an average of 70.0 percent recorded in 2003 to 2005, to 59.1 percent in 2006. Over the same period, Kenya's share in intra-EAC imports have been increasing gradually and reached double digit in 2006 at 10.6 percent, while Tanzania share in intra-EAC imports averaged 23.1 percent over the same period compared to 30.3 percent in 2006.

3.1.2 Exports

Total intra-EAC exports decreased by 16.1 percent in 2006 compared to increases of 14.6 percent and 13.5 percent in 2004 and 2005, respectively. Uganda's share in intra-EAC exports rose from 8.3 percent in 2005 to 11.4 percent in 2006. However, it remained stable at about 10 percent in 2003 and 2004. Kenya's intra-EAC exports declined marginally from 78.3 percent in 2005 to 72.0 percent in 2006. On the other hand, Tanzania's share in intra-EAC exports rose from 13.4 percent in 2005 to 16.6 percent in 2006.

3.2EAC Trade with the Rest of the World

During 2006, the total EAC trade volume increased by 22.8 percent to US\$ 20,663.0 million. The increase was largely explained by the upsurge in imports by 30.5 percent to US\$ 14,326.7 million, accounting for about 70 percent of total EAC trade in the year under review. The huge increase in imports relative to exports resulted in widening of the EAC trade deficit from US\$ 5,117.8 million in 2005 to US\$ 7,990.3 million in 2006.

The share of total intra-EAC trade in total trade declined marginally to 7.8 percent in 2006 compared to 11.0 percent in the previous year. EU still takes the largest share of EAC trade with the rest of the World, averaging 22.0 percent for the period 2003 to 2006 (Refer to Table 3.2).

Table 3. 2: Trade flow for EAC, 2003-2006 (US\$ million)

| Table 3. 2: Trade flow | Dire; | 2000 200 | σο (ουφ 1 | | | | |
|---|-----------|-----------|----------------------|-----------|--------|------------|--------|
| | | | 1 | | | entage cha | 0 |
| Regional Trade | 2003 | 2004 | 2005 | 2006 | 2004 | 2005 | 2006 |
| Exports | 047.06 | 225 24 | 4 0 6 4 0 7 | 000.42 | 4 4 64 | 42.40 | |
| Intra-EAC total Exports | 815.86 | 935.04 | 1,061.05 | 890.13 | 14.61 | 13.48 | -16.11 |
| COMESA | 589.51 | 704.31 | 949.39 | 1,042.61 | 19.47 | 34.80 | 9.82 |
| o/w Burundi | 105.54 | 110.76 | 124.17 | 102.25 | 4.95 | 12.10 | -17.66 |
| Rwanda | 54.82 | 69.04 | 97.89 | 88.84 | 25.94 | 41.78 | -9.25 |
| SADC | 328.68 | 449.84 | 734.17 | 723.92 | 36.86 | 63.21 | -1.40 |
| Rest of Africa | 103.65 | 106.02 | 137.80 | 258.34 | 2.28 | 29.98 | 87.47 |
| EU | 1,214.20 | 1,289.37 | 1,200.83 | 1,191.89 | 6.19 | -6.87 | -0.74 |
| USA | 61.03 | 254.40 | 262.66 | 328.14 | 316.81 | 3.25 | 24.93 |
| Total Exports to Rest of the World | 1,027.31 | 1,276.19 | 1,584.13 | 1,958.95 | 24.23 | 24.13 | 23.66 |
| Total EAC Exports | 4,182.10 | 4,991.95 | 5,856.79 | 6,336.34 | 19.36 | 17.32 | 8.19 |
| Percentage Share | | · | | | | | |
| % Intra-EAC to Total Exports | 19.51 | 18.73 | 18.12 | 14.05 | | | |
| % COMESA | 14.10 | 14.11 | 16.21 | 16.45 | | | |
| o/w Burundi | 2.52 | 2.22 | 2.12 | 1.61 | | | |
| Rwanda | 1.31 | 1.38 | 1.67 | 1.40 | | | |
| % SADC | 7.86 | 9.01 | 12.54 | 11.42 | | | |
| % Rest of Africa | 2.48 | 2.12 | 2.35 | 4.08 | | | |
| % EU | 29.03 | 25.83 | 20.50 | 18.81 | | | |
| % USA | 1.46 | 5.10 | 4.48 | 5.18 | | | |
| % Total exports to ROW | 24.56 | 25.57 | 27.05 | 30.92 | | | |
| , | | | _,,,,, | | | | |
| Imports | | | | | | | |
| Intra-EAC Total Imports | 526.74 | 591.31 | 786.15 | 726.99 | 12.26 | 32.95 | -7.52 |
| COMESA | 202.06 | 260.59 | 287.48 | 375.19 | 28.96 | 10.32 | 30.51 |
| o/w Burundi | 1.41 | 0.96 | 2.06 | 3.56 | -31.78 | 113.98 | 73.02 |
| Rwanda | 0.38 | 0.12 | 0.73 | 4.72 | -67.71 | 491.64 | 544.15 |
| SADC | 834.56 | 1,059.35 | 1,252.61 | 1,409.74 | 26.94 | 18.24 | 12.54 |
| Rest of Africa | 14.32 | 22.95 | 14.35 | 121.96 | 60.33 | -37.50 | 750.15 |
| EU | 1,354.17 | 1,581.19 | 1,881.87 | 2,496.84 | 16.76 | 19.02 | 32.68 |
| USA | 348.93 | 364.60 | 741.68 | 556.77 | 4.49 | 103.42 | -24.93 |
| Total Imports to Rest of the World | 4,033.86 | 4,847.10 | 5,788.07 | 8,390.14 | 20.16 | 19.41 | 44.96 |
| Total EAC Imports | 7,474.01 | 8,960.85 | 10,974.62 | 14,326.67 | 19.89 | 22.47 | 30.54 |
| Total Erre Imports | 7,17 1.01 | 0,200.00 | 10,571102 | 11,020107 | 15.05 | 22.17 | 20.21 |
| Total intra EACTrade | 1342.60 | 1526.35 | 1847.20 | 1617.12 | 13.69 | 21.02 | -12.46 |
| Total Trade | 11656.11 | 13952.80 | 16831.41 | 20663.01 | 19.70 | 20.63 | 22.76 |
| Percentage Share | | | | | -,,,, | | |
| % Intra-EAC to Total Imports | 7.05 | 6.60 | 7.16 | 5.07 | | | |
| % COMESA | 2.70 | 2.91 | 2.62 | 2.62 | | | |
| o/w Burundi | 0.02 | 0.01 | 0.02 | 0.02 | | | |
| Rwanda | 0.01 | 0.00 | 0.01 | 0.03 | | | |
| % SADC | 11.17 | 11.82 | 11.41 | 9.84 | | | |
| % Rest of Africa | 0.19 | 0.26 | 0.13 | 0.85 | | | |
| % EU | 18.12 | 17.65 | 17.15 | 17.43 | | | |
| % USA | 4.67 | 4.07 | 6.76 | 3.89 | | | |
| % Total imports to ROW | | 54.09 | | 58.56 | | | |
| % Total imports to ROW % intra-EAC to Total Trade | 53.97 | | 52.74 | 7.83 | | | |
| | 11.52 | 10.94 | 10.97 | | 20.57 | 28.95 | EC 12 |
| EAC Trade Balance | -3,291.91 | -3,968.90 | -5,117.83 | -7,990.33 | 20.57 | 28.95 | 56.13 |

Source: Partner States Revenue Authorities, Central Banks and National Statistics Offices **Note:** COMESA excludes Kenya and Uganda while SADC excludes Tanzania

3.2.1 Imports

Demand for imports in the community has been on the increase during the period under review following increase in economic activities. The continued rise in oil prices in world market has further pushed up the imports bill with oil imports accounting for about 20 percent of total EAC imports. The share of total intra-EAC imports in total EAC imports declined from an average of 7.2 percent in 2003 to 2005 to 5.1 percent in 2006.

3.2.2 Exports

Total EAC exports recorded an increase of 8.2 percent to US\$ 6,336.3 million. The increase was much lower compared to the growth rate of 17.3 percent that was registered in the previous year partly due to unfavorable weather condition that affected production and hence export of agricultural products particularly for Tanzania. The share of total intra-EAC exports in total EAC exports declined from an average of 18.8 percent in 2003 to 2005 to 14.1 percent in 2006.

3.3 Rwanda's Trade with the EAC

Rwanda's external trade is characterized by low levels of exports compared to imports as summarized in Table 3.3. The country's EAC total trade was US\$ 131.5 million in 2005 compared to US\$ 172.0 million in 2006.

Table 3.3: Rwanda's Trade with the EAC (US\$ Million)

| Trade Flows | 2005 | 2006 | % change |
|------------------------|--------|---------|----------|
| Total Imports from EAC | 96.94 | 139.40 | 43.80 |
| Total Exports to EAC | 34.60 | 32.62 | -5.71 |
| Total EAC Trade | 131.54 | 172.02 | 30.78 |
| EAC Trade Balance | -62.34 | -106.78 | 71.27 |
| Rwanda total trade | 573.16 | 629.46 | 9.82 |
| EAC share (percent) | 22.95 | 27.33 | |

Source: Rwanda Revenue Authority

3.3.1 Imports

Rwanda's imports from EAC have been increasing over time. Imports amounted to US\$ 49.1 million, US\$ 67.4 million, US\$ 96.4 million and US\$ 139.4 million in 2003, 2004, 2005 and 2006 respectively. Imports from EAC accounted for 16.9 percent and 22.1 percent of total

trade in 2005 and 2006 respectively. Food products, salts and mineral fuels dominated imports from EAC.

3.3.2 Exports

Except for the year 2004, exports to EAC region have been decreasing as evidenced from the export values of US\$ 38.4 million, US\$ 74.3 million, US\$ 34.6 million and US\$ 32.6 million in 2003, 2004, 2005 and 2006 respectively. The high value of exports in 2004 was as a result of increased exports to Uganda in particular amounting to 51.7 percent of Rwanda's exports to EAC mainly on account of increased exports of tin ores, tea, coffee and tantalum. Exports to EAC represented 26.3 percent and 19.0 percent of Rwanda's total trade with EAC in 2005 and 2006 respectively. Rwanda's exports to Kenya include coffee and tea on transit to Mombasa for auction.

3.4 Burundi's Trade with the EAC

Burundi's external trade with EAC increased by 3.2 percent from US\$ 63.3 million in 2005 to US\$ 65.2 million in 2006, see Table 3.4.

EAC imports totalled US\$ 59.2 million in 2005 against US\$ 61.0 million in 2006 while the exports to EAC were about US\$ 4.1 million in 2005 and US\$ 4.3 million in 2006 with an increase of 3 percent and 5.7 percent respectively.

Burundi's exports exclude gold because it is not a domestic product.

Table 3.4: Burundi's Trade with EAC (US\$ million)

| | 2003 | 2004 | 2005 | 2006 | 2004 | 2005 | 2006 |
|-------------------|--------|--------|--------------|--------|----------|--------|-------|
| | | | % change | | | | |
| Kenya | 22.51 | 27.50 | 34.05 | 35.44 | 22.2 | 23.8 | 4.1 |
| Uganda | 9.25 | 11.04 | 11.37 | 16.92 | 19.4 | 3.0 | 48.8 |
| Tanzania | 18.38 | 14.90 | 12.88 | 7.58 | -18.9 | -13.5 | -41.1 |
| Rwanda | 0.73 | 0.73 | 0.90 | 1.03 | -0.3 | 22.4 | 14.9 |
| Total | 50.87 | 54.17 | 59.20 | 60.97 | 6.5 | 9.3 | 3.0 |
| | | | exports | | | % cł | nange |
| Kenya | 0.03 | 0.36 | 0.37 | 0.85 | 1100.0 | 2.6 | 129.7 |
| Uganda | 0.75 | 0.69 | 0.92 | 0.78 | -8.0 | 32.6 | -15.7 |
| Tanzania | 0.03 | 0.16 | 0.00 | 0.00 | 433.3 | -100.0 | |
| Rwanda | 2.14 | 4.20 | 2.76 | 2.64 | 96.3 | -34.4 | -4.1 |
| Total | 2.95 | 5.42 | 4.05 | 4.28 | 83.7 | -25.2 | 5.7 |
| | | Tota | l intra-EACT | rade | % change | | |
| Kenya | 22.54 | 27.86 | 34.42 | 36.29 | 23.6 | 23.5 | 5.4 |
| Uganda | 9.99 | 11.74 | 12.29 | 17.69 | 17.5 | 4.7 | 43.9 |
| Tanzania | 18.41 | 15.05 | 12.88 | 7.59 | -18.2 | -14.4 | -41.1 |
| Rwanda | 2.87 | 4.94 | 3.65 | 3.67 | 71.8 | -26.0 | 0.5 |
| EAC Total Trade | 53.82 | 59.59 | 63.25 | 65.24 | 10.7 | 6.1 | 3.2 |
| | | _ | | _ | | | _ |
| EAC Trade balance | -47.92 | -48.76 | -55.14 | -56.69 | 1.7 | 13.1 | 2.8 |
| | | | | | | | |

Source: Central Bank of Burundi

As a share of Burundi's total trade, EAC accounted for 19.5 percent in 2005 and 12 percent in 2006. The share of EAC Imports is about 22.2 percent in 2005 and 14 percent in 2006 while exports represent 7.1 percent in 2005 and 3.8 percent in 2006.

Table 3.5: Burundi's Total Trade with EAC

| | 2003 | 2004 | 2005 | 2006 | 2003 | 2004 | 2005 | 2006 |
|--------------------|------|----------|------------|------|------------------------|------|------|------|
| | Valu | es in US | \$ million | | Share of EAC Trade (%) | | | |
| Trade Flows | | | | | | | | |
| Total Trade | 53.8 | 59.6 | 63.25 | 65.2 | 28 | 27.0 | 19.5 | 12.0 |
| Imports from | | | | | | | | |
| EAC | 50.9 | 54.2 | 59.2 | 61 | 33 | 31.0 | 22.2 | 14.0 |
| Exports to | | | | | | | | |
| EAC | 2.95 | 5.42 | 4.05 | 4.28 | 7.86 | 11.3 | 7.1 | 3.8 |

Source: Central Bank of Burundi

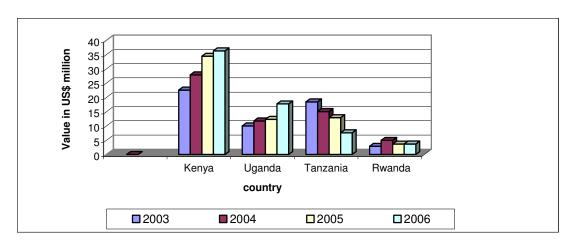


Figure 3.2: Burundi's Total Trade with EAC

3.4.1 Imports

Imports from EAC partner states increased by 3.0 percent in 2006 compared to the rise of 6.5 percent and 9.3 percent registered in 2004 and 2005 respectively. The imports from Uganda increased by 48.8 percent while those from Tanzania decreased by 41.1 percent in 2006. On the other hand, Burundi imported more from Kenya with 58 percent of the total Burundi intra EAC imports in 2006. The major imports from Kenya are: Iron and steel, Glass and Glassware, Rubber and articles thereof, plastic and articles thereof, sugar, aluminum and articles thereof, soap, zink and articles thereof, milk and cream.

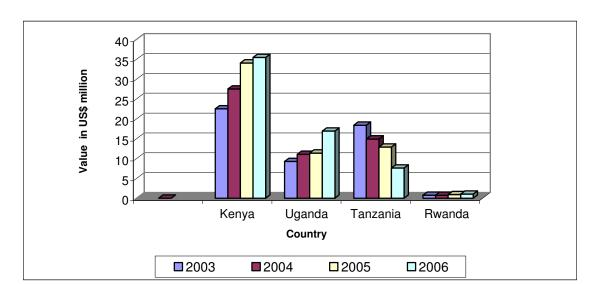


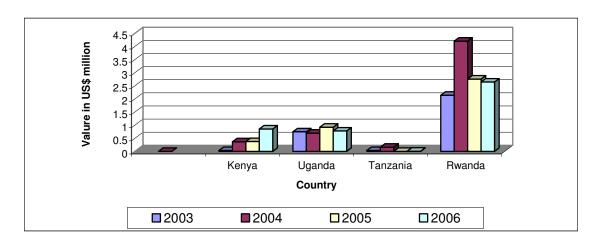
Figure 3.3: Burundi's Imports from EAC

3.4.2 Exports

Burundi's exports in EAC partner state amounted to US\$ 4.3 million in 2006 with an increase of 5.7 percent due to the growth in exports to Kenya of 129.7 percent.

In general, Burundi exported more to Rwanda compared to the other EAC country members with 62 percent of the total Burundi intra EAC exports in 2006. Burundi exports to Tanzania decrease year after year. The major items exported to Rwanda include sugar, in solid form niobium, vanadium, woven cotton fabrics with man-made fibres, cigarettes, palm oil, Beer made from malt and soap.

Figure 3.4: Burundi's Exports to EAC



CHAPTER 4: TRADE DEVELOPMENTS IN THE EAC PARTNER STATES

4.1 Kenya's International Trade

Kenya's total trade increased by 15.4 percent from US\$ 9,299.3 million in 2005 to US\$ 10,734.1 million in 2006. In 2004 and 2005, the growth in the volume of trade averaged 21.52 percent. The deceleration in the rate of growth of total trade between 2005 and 2006 is attributed to deterioration in growth of exports to 2.4 percent compared with 18.7 percent in 2005 as imports grew by 23.0 percent in 2006 compared with 22.1 percent in the previous year. However, the decline in exports may be attributed to proper classification of transit goods which were included as part of exports.

EU still remains Kenya's major trading partner accounting for an average of 24.0 percent over the period 2003 to 2006. Share of Kenya's trade with COMESA accounts for an average of 8.6 percent over the period 2003 to 2006.

Kenya's total trade with Burundi declined by 29.2 percent from US\$ 49.4 million in 2005 to US\$ 35 million in 2006 compared to growth of 3.0 percent and 31.6 percent in 2004 and 2005, respectively. Similarly, total trade with Rwanda declined by 29.5 percent from US\$ 98 million in 2005 to US\$ 69.1 million in 2006. Kenya's trade balance with Burundi and Rwanda remained in surplus in favour of Kenya since 2003.

The balance of trade with the Rest of the World remained in deficit over the period 2003 to 2006. The trade deficit widened significantly by 51.9 percent between 2005 and 2006, after averaging about 30.0 percent in the previous two years due to deterioration in growth in exports which remained steady. Figure 4.1 depicts Kenya's trade balance

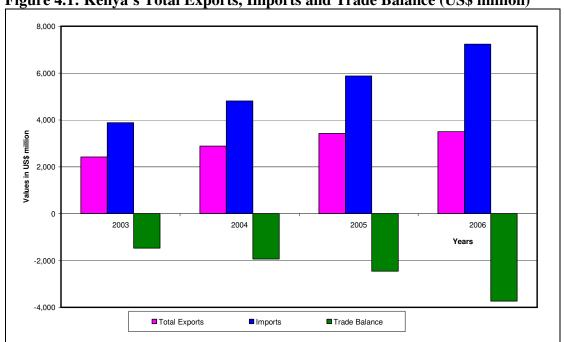


Figure 4.1: Kenya's Total Exports, Imports and Trade Balance (US\$ million)

Source: Kenya Revenue Authority, Central Bank of Kenya and Kenya National Bureau of Statistics

4.1.1 Imports

Over the period 2004 to 2006, total imports grew by an average of 23.0 percent and amounted to US\$ 7,231.05 million in 2006 (see Table 3 in the Appendix). A list of twenty major import goods categories is presented in Table 6c. These include, among others, mineral fuels and products thereof; vehicles other than railway and parts and accessories thereof; boilers, machinery and mechanical appliances; aircraft, spacecraft; and electrical machinery and equipment. All the items listed registered increases in value between 2005 and 2006, with the exception of the aircraft category which declined by 2.3 percent.

The European Union remained the major source of Kenya's imports, contributing an average of about 22.7 percent of total imports over the last four years, followed by SADC at an average of 10.1 percent. The proportion of imports from Japan, China and India ranged from 5 to 7 percent during the four year period. Imports from the USA accounted for less than 5 percent of total imports, except for 2005 when its' share recorded 9.6 percent on account of new aircrafts.

Kenya's imports from Burundi and Rwanda have risen steadily since 2003. Imports from Burundi rose from US\$ 0.3 million in 2005 to US\$ 4.7 million in 2006 while imports from Rwanda rose from US\$ 1.5 million in 2005 to US\$ 2.9 million in 2006.

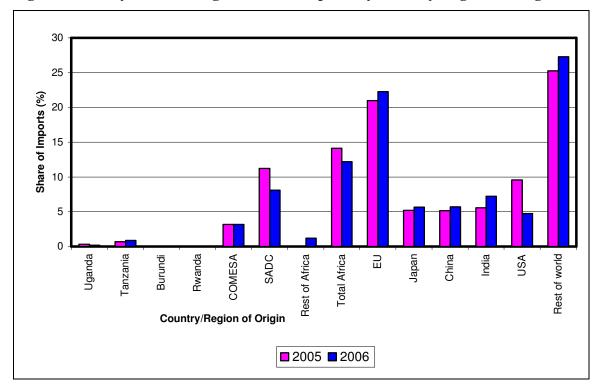


Figure 4.2: Kenya's Percentage Shares of Imports by Country/Region of Origin

Source: Kenya Revenue Authority, Central Bank of Kenya and Kenya National Bureau of Statistics

4.1.2 Domestic Exports

Domestic exports in 2006 amounted to US\$ 2,917.1 million, representing an increase of 14.3 percent over the 2005 level of US\$ 2,552.4 million. While exports to all the other destinations recorded increases in 2006, those to India and Japan declined. The European Union still remained the main export destination, accounting for an average of 6.2 percent of all Kenya's exports. The proportion of exports to the USA has risen steadily over the period from 7.7 percent in 2004 to 8.3 percent in 2006 on account of increased of textile exports. Kenya's major domestic exports include coffee, tea, live trees and other plants thereof, edible vegetables, tabacco, iron and steel, mineral fuels, plastics and articles thereof.

Domestic exports to Burundi declined from US\$ 28.1 million in 2005 to US\$ 26.8 million in 2006 while the share of total domestic exports declined from 1.1 percent to 0.9 percent. However, domestic exports to Rwanda have been on the increase, rising from 31.4 percent from US\$ 42.7 million in 2005 to US\$ 57.7 million in 2006.

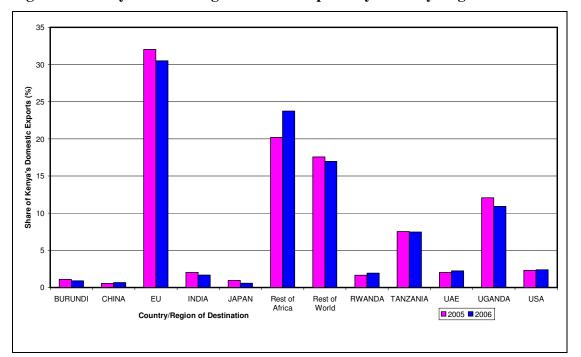


Figure 4.3: Kenya's Percentage Shares of Exports by Country/Region of Destination

Source: Kenya Revenue Authority, Central Bank of Kenya and Kenya National Bureau of Statistics

4.1.3 Re-Exports

Over the last two years, the share of re-exports in total exports has declined from 30.8 percent in 2004 to 16.7 percent in 2006. After an increase of 44.8 percent in 2004, re-exports declined by 2.1 percent and 32.6 percent in 2005 and 2006 respectively. Notable decreases were in re-exports to Uganda, Rwanda and Burundi.

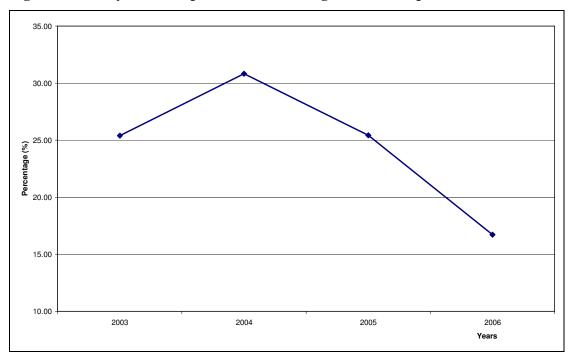


Figure 4.4: Kenya's Re-Exports as a Percentage of Total Exports

Source: Kenya Revenue Authority, Central Bank and Kenya National Bureau of Statistics

4.1.4 Intra – EAC Trade

Kenya's total trade with the EAC partner states declined by 19.4 percent to stand at US\$ 717.7 million in 2006 from US\$ 890.7 million in 2005, after increasing steadily and significantly in the previous three years. Imports from the partner states increased by 29.0 percent in 2006 against a decline of 22.9 percent in exports.

Kenya's trade balance with the EAC partner states remained positive and increased steadily between 2002 and 2005. In 2006, however, it declined by 26.9 percent, but was still positive. This replicates the pattern of movements in trade balances between both Uganda and Tanzania over a similar period. In the year 2006, the trade balance with Uganda declined by 31.9 percent, while the trade balance with Tanzania went down by 14.5 percent.

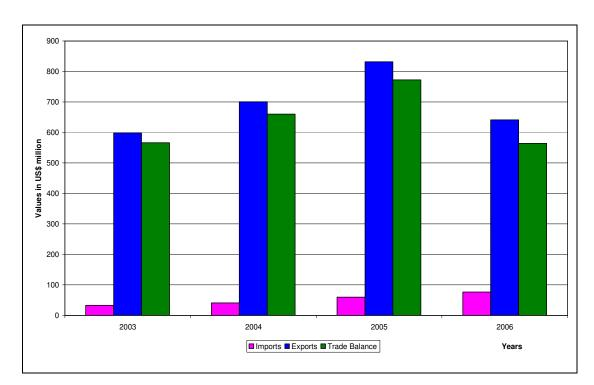


Figure 4.5: Kenya's Trade with EAC Partner States (US\$ million)

Source: Kenya Revenue Authority, Central Bank of Kenya and Kenya National Bureau of Statistics

4.1.4.1 Imports

Total imports from the EAC partner states have been on the increase since 2004. However, the rate of increase has generally been decelerating registering 29.0 percent in 2006 down from 46.1 percent in 2005. Thus, total imports from EAC amounted to US\$ 76.7 million in 2006 compared with US\$ 59.5 million in 2005.

Country's imports from Uganda declined by 24.5 percent in 2006, after a steep rise of 74.5 percent in 2003. In 2006, Kenya imported goods worth US\$ 14.0 million from Uganda compared with US\$ 18.5 million in the previous year. However, imports from Uganda accounted for less than one percent of total imports from 2003 to 2006. The major imports from Uganda included animal and vegetable fats; cereals; cotton; oil seeds and oleaginous fruits; furniture and wood and wood products (see Table 5c).

Imports from Tanzania have, on the other hand, been on the increase, rising by 53.4 percent and 53.1 percent in 2005 and 2006 respectively. Kenya's imports from Tanzania in 2006

amounted to US\$ 62.7 million compared with US\$ 41.0 million in 2005. Imports from Tanzania also accounted for less than one percent of total imports. Among the major imports from Tanzania included wood and articles of wood; paper and paper products; cotton; copper and articles thereof and plastics and articles thereof.

4.1.4.2 Domestic Exports

Domestic exports to the EAC partner states amounted to US\$ 536.4 million in 2006 compared with US\$ 500.7 million in 2005, an increase of 7.1 percent. The growth in domestic exports was moderate compared with 25.8 percent and 47.6 percent growth in 2004 and 2005, respectively.

Domestic exports to Uganda rose by 3.3 percent in 2006 following steady increases between 2003 and 2005. In 2006, Kenya's domestic exports to Uganda amounted to US\$ 318.6 million compared with US\$ 308.4 million in 2005. The share of domestic exports to Uganda declined from 12.1 percent in 2005 to 10.9 percent in 2006. Major exports to Uganda included mineral fuels, mineral oils and related products; Salt; sulphur; earths and stone and plastering materials; paper and paperboard; plastics and articles thereof; iron and steel; beverages, spirits and vinegar; and pharmaceutical products (see Table 5c).

Kenya's domestic exports to Tanzania rose by 13.3 percent in 2006, also following steady increases in 2004 and 2005. Total domestic exports to Tanzania in 2006 amounted to US\$ 217.8 million compared with US\$ 192.3 million. However, share of Kenya's domestic exports to Tanzania has remained fairly stable at 7.5 percent. Exports to Tanzania were composed largely of similar items as those exported to Uganda.

4.1.4.3 Re-Exports

Kenya's intra-EAC re-exports declined drastically by 68.4 percent from US\$ 330.5 million in 2005 to US\$ 104.6 million in 2006. Thus, the share of re-exports to total exports declined from 25.4 percent in 2005 to 16.7 percent in 2006.

The re-exports to Uganda declined by 73.5 percent from US\$ 258.2 million in 2005 to US\$ 68.5 million in 2006 mainly on account of decreased re-exports of mineral fuels and oils. Share of re-exports to Uganda to total re-exports also declined from 29.7 percent in 2005 to 11.7 percent in 2006.

Similarly, re-exports to Tanzania declined by 50.1 percent from US\$ 72.3 million in 2005 to US\$ 36.1 million in 2006 following decreased re-exports of mineral fuels and oils. The share of total re-exports to Tanzania decreased from 8.3 percent to 6.2 percent.

Table 4.1: Kenya's Intra-EAC exports, 2003 – 2006 (US\$ million)

| Intra-export flows | 2003 | 2004 | 2005 | 2006 |
|------------------------|--------|--------|--------|--------|
| Intra-Domestic Exports | 269.62 | 339.26 | 500.70 | 536.41 |
| Intra-Re-exports | 328.73 | 361.05 | 330.51 | 104.56 |
| Total Intra-Exports | 598.35 | 700.31 | 831.20 | 640.97 |
| % Share of Intra-Re- | | | | |
| exports | 54.94 | 51.56 | 39.76 | 16.31 |

Source: KRA

4.2 Tanzania's International Trade

Tanzania's total trade grew by 37.4 percent to a total of US\$ 6,409.4 million in 2006 compared to the level that was recorded in 2005. Much of the increase in total trade is attributed to a significant upsurge in imports that went up by 49.1 percent while exports recorded an increase of 15.4 percent, leading to a widening of the trade deficit by almost double to US\$ 2,667.2 million in 2006 (refer to figure 4.6). The development is evidenced by the decline in import cover ratio to 41.2 percent compared to the ratio of 60.2 percent and 53.3 percent in 2004 and 2005 respectively. European Union remained to be a single trading bloc that enjoyed a lion's share by accounting about 18.2 percent of Tanzania's total trade in 2006.

The trade volume between Tanzania and Burundi recorded a positive trend with an annual average growth rate of 32.1 percent reaching at a total trade volume of US\$ 38.0 million in 2006 compared to a total trade volume of US\$ 13.0 million in the previous year. Much of the increase in trade volume with Burundi is attributed to the surge in exports from Tanzania to Burundi as imports from Burundi have remained low. There has been no significant change in trade between Tanzania and Rwanda in the past three years. In 2006, the total volume of trade between Tanzania and Rwanda reached at US\$ 5.7 million compared to US\$7.0 million in the previous year. The export volume from Tanzania to Rwanda accounted for over 90.0 percent of the trade volumes between the two countries.

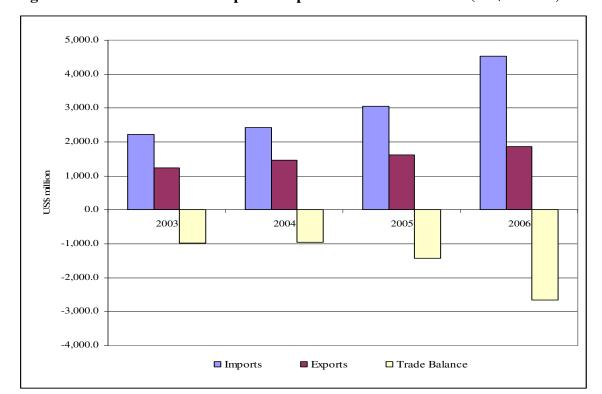


Figure 4.6: Tanzania's Total Exports. Imports and Trade Balance (US\$ million)

4.2.1 Imports

In 2006, Tanzania's total imports increased to US\$ 4,538.3 million, representing an increase of about 49.1 percent compared to the level that was recorded in the previous year. Much of the increase in total imports was attributed to the surge in oil and food imports. During the review period, the share of oil to total imports increased to over 25 percent compared to a total share of about 12 percent in 2005. High oil prices in the world market and increase in oil demand mainly for power generation in the country following a prolonged drought weather attributed to the significant increase in oil import in the review year. In addition, low level of domestic production amid the unfavourable weather conditions explains the surge in importation of food and foodstuffs in 2006. Major origins of Tanzanian imports in 2006 were SADC (mainly South Africa), Middle East, China, Japan, India, EU bloc and Kenya. The first seven countries of origins accounted for a total of over 80 percent of total country's imports.

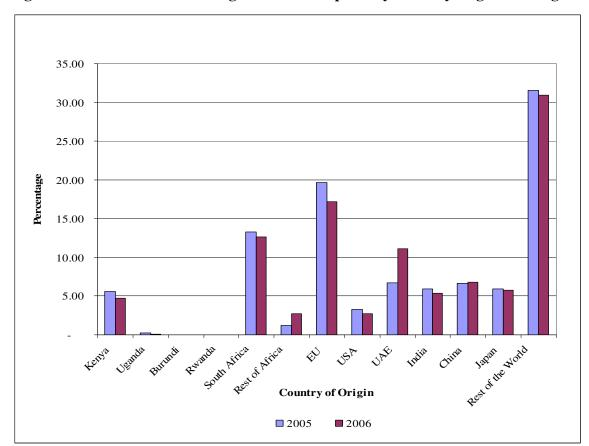


Figure 4.7: Tanzania's Percentage Shares of Imports by Country/Region of Origin

4.2.2 Domestic Exports

Tanzania has maintained its positive export growth rate in recent years as it grew by 15.5 percent, reaching at US\$ 1,871.1million in 2006. Gold continued to dominate the country's exports by recording a marginal increase in its share to total exports by accounting for 45.7 percent of total exports in 2006. Conversely, the share of traditional exports (which are mainly major agricultural cash crops) to total exports declined to 15.5 percent from 23.8 percent in 2005. The traditional exports include coffee, cotton, sisal, tea, tobacco, cashew nuts and clove. The decline in performance of traditional exports was largely attributed to the unfavourable weather conditions in 2005/06 that adversely affected domestic production of the crops hence their exports. Major destinations of Tanzania exports during 2006 were European Union, South Africa, China, Kenya, Japan and India which in total accounted for over 75 percent of total exports.

25.00
20.00
25.00
10.00
5.00
10.00
Eccuri pende Burnit Regulation frica this pend pende the Country of Destination

2005
2006

Figure 4.8: Tanzania's Percentage Shares of Exports by Country/Region of Destination (in US\$ million)

4.2.3 Re-exports

Tanzania's re-exports increased to US\$ 151.3 million in 2006 from US\$ 132.4 million in the previous year, with wheat and petroleum products taking the lead. The increase of Tanzania's re-exports is partly attributed to the country's strategic geographical location which makes it easier to import goods in bulk and re-export the same to the neighbouring land-locked countries in the region. However, the share of re-exports to total exports has remained below 10 percent in last three years.

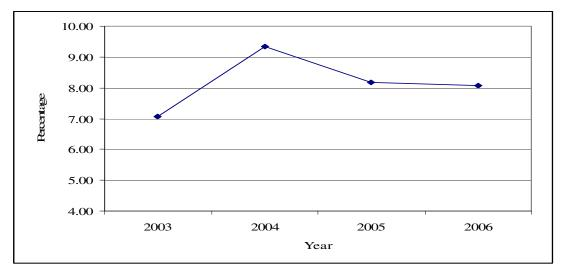


Figure 4.9: Tanzania's Percentage Shares of Re-Exports to Total Exports

4.2.4 Intra-EAC Trade

During 2006, Tanzania's trade with its EAC partner states increased to US\$ 368.0 million, representing an increase of 15.8 percent to the amount that was recorded a year earlier. Much of the increase in total trade was attributed to imports which recorded an increase of 24.5 percent to a total of US\$ 220.6 million. On the other hand, exports remained virtually unchanged by recording a small increase of 3.8 percent reaching at US\$ 147.4 million. The huge increase in imports compared to exports led to widening of trade deficit with other EAC partner states. In 2006, a total deficit of US\$ 73.2 million was recorded compared to a deficit of US\$ 33.9 million a year ago.

Tanzania's trade balance with Kenya deteriorated to a deficit of US\$ 111. 5 million in 2006 compared to a deficit US\$ 76.2 million recorded in the previous year. The development is largely attributed to a much higher increase in imports, particularly imports of building materials that offset the marginal increase in exports. On the other hand, trade balance with Uganda remained positive though it declined to a surplus of US\$ 38.3 million compared to a trade surplus of US\$ 42.3 million in 2005.

Figure 4.10: Tanzania's Intra EAC Imports, Exports and Trade Balance (in US\$ million)

4.2.4.1 Imports

Total imports from EAC partner states have been increasing steadily amounting to US\$ 220.6 million in 2006 compared to US\$ 175.9 million in the previous year. The increase in imports from EAC partner states was partly attributed to the implementation of the Customs Union which came into effect in January 2005. Much of intra-EAC imports originated from Kenya which accounted for 97.6 percent worth US\$ 215.2 million. The major items that were imported from Kenya included ceramic products, petroleum products, motor vehicles, machinery parts, iron and steel, pharmaceutical products. In 2006, total imports valued at US\$ 5.4 million were imported from Uganda with cereals and cement taking the major shares of items imported.

4.2.4.2 Domestic Exports

Tanzania's exports to EAC partner states recorded a growth rate of 17.9 percent to stand at US\$ 119.4 million in 2006 compared to the levels that were recorded in the previous year. Most of the increase was attributed to the surge in exports to Kenya as the level of exports to

Uganda remained almost unchanged during the review period. Tanzania's exports to Kenya increased by 22.8 percent to US\$ 98.8 million when compared to the amount reported in 2005. The major exports to Kenya included tea, cotton, fish and fish products as well as paper products. However, it is worth noting that tea exports to Kenya were mostly for the Mombasa auction and fish and fish products in transit to the European markets. Conversely, exports to Uganda recorded a marginal decline to US\$ 20.6 million from US\$ 20.8 million in 2005. Major items exported to Uganda included iron and steel products, palm oil, electric transformers, plastic items and sacks and bags.

4.2.4.3 Re-exports

During 2006, Tanzania's re-exports to other EAC partner states recorded a decline of 31.1 percent to US\$ 28.0 million from US\$ 40.7 million in the previous year largely on account of a decline in re-exports of petroleum products, wheat and iron and steel products. Re-exports to Kenya recorded significant declined from US\$ 12.8 million in 2005 to US\$ 4.9 million in the review period. Likewise, re-exports to Uganda declined from US\$ 27.9 million to US\$ 23.1 million in 2006 largely following a decline of wheat which accounted for more than 70 percent of Tanzania's re-exports to Uganda.

Table 4.2: Tanzania's Intra-EAC exports, 2003 – 2006 (US\$ million)

| Intra-export flows | 2003 | 2004 | 2005 | 2006 |
|-----------------------------|--------|--------|--------|--------|
| Intra-Domestic Exports | 89.3 | 96.3 | 101.3 | 119.4 |
| Intra-Re-exports | 43.90 | 49.33 | 40.69 | 28.02 |
| Total Intra-Exports | 133.24 | 145.67 | 141.97 | 147.41 |
| % Share of Intra-Re-exports | 32.95 | 33.87 | 28.66 | 19.01 |

Source: TRA and NBS

4.3 Uganda's international trade

Uganda's total trade increased by 22.8 percent to US\$ 3,519.5 million in 2006, a continuation of the positive growth path of 20.5 percent and 24.6 percent registered in 2005 and 2004 respectively. The overall trade comprised of exports, which grew at 18.4 percent in 2006 compared to a growth of 24.4 percent and 22.4 percent in 2005 and 2004 respectively. Total imports also rose by 24.5 percent to US\$ 2,557.3 million in 2006 compared to the rise of 19.0 percent and 25.5 percent registered in 2005 and 2004, respectively. The increase in total trade was on account of the rise in exports of 18.4 percent to US\$ 962.2 million in 2006 arising

from improved export prices and volumes. Exports to COMESA, UAE and EU increased by 10.7 percent, 120.8 percent and 2.3 percent in 2006, respectively.

Favourable macro economic conditions as well as the easing of the exogenous shocks like weather that had impended growth in 2005 explain the growth in total trade values in 2006. The Ugandan economy continued to reap from the macro-economic recovery and stabilisation policies undertaken by government during the last decades. Uganda's trade growth was in line with the global economy that continued to register robust growth in 2006 despite bouts of financial volatility.

Uganda's trade balance deteriorated by 28.5 percent from a deficit of US\$ 1,241.3 million in 2005 compared with a deficit of US\$ 1,595.1 in 2006. Apart from COMESA and the rest of Africa where Uganda registered a trade surplus, a trade deficit with the other trading regional blocks continued to be observed.

The worsening trade balance was on account of deterioration in the trade balance with the EU, SADC, and UAE of 67.6 percent, 35.4 percent and 165.6 percent to a deficit of US\$ 217.5 million, US\$ 130.7 million and US\$ 138.9 million in 2006 respectively. However, Uganda's trade balance with COMESA improved by 10.6 percent to a trade surplus of US\$ 146.7 million from a surplus of US\$ 132.3 million in 2005. The continued export of raw materials compared to import of highly priced manufactured goods as well as the limited penetration and access to the new markets especially the Asian countries explains the deteriorating trade balance. Figure 4.11 summarises the developments in Uganda's international trade.

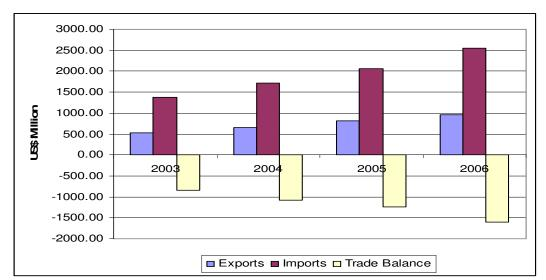


Figure 4.11: Uganda's Total Exports, Imports and Trade Balance (US\$ million)

Source: UBOS and URA

4.3.1 Imports

Uganda's total Imports increased by 24.5 percent to US\$ 2,557.3 million in 2006 compared to the rise of 19.0 percent and 25.5 percent registered in 2005 and 2004 respectively. The rise in total imports was on account of the increased imports from COMESA, SADC and EU of 11.2 percent. 10.1 percent and 24.4 percent respectively. The increase was primarily on account of growth in private sector imports for capital and consumer goods. The petroleum products' import bill increased on account of the increase in local demand for oil arising from hydro electricity power shortage and rising international oil prices.

Uganda's imports from Rwanda and Burundi remained low at US\$ 0.5 million and US\$ 0.02 million in 2006, respectively.

Regarding trade with non-EAC countries, the bulk of Uganda's imports originated from the EU, UAE and the Rest of Africa contributing 18.8 percent. 12.7 percent and 8.2 percent of total imports respectively in 2006. Imports from India, China and Japan collectively constituted 20.4 percent of the total import bill in 2006. Most of the imports were inputs into the productive processes in Uganda's economy. Figure 4.12 below shows the origin of Uganda's imports by percentage share.

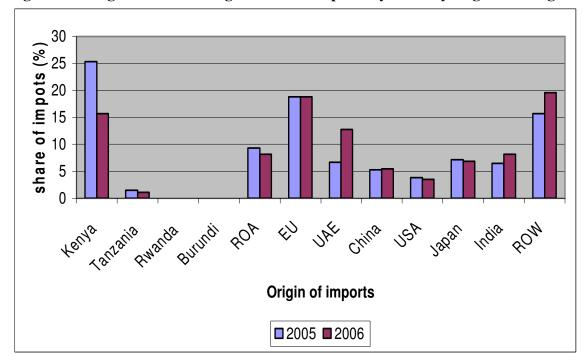


Figure 4.12: Uganda's Percentage Shares of Imports by Country/Region of Origin

Source: UBOS, BOU and URA

4.3.2 Exports

Uganda's domestic exports amounted to US\$ 842.2 million in 2006, representing a 20.5 percent rise from US\$ 699.0 million realised in 2005. The growth in domestic exports in 2006 was in line with the general growth trend witnessed in earlier years of 22.8 percent and 21.9 percent in 2005 and 2004 respectively.

Uganda's total exports outside the EAC partner states were destined to the EU, UAE, Rest of Africa and ROW with a share of 27.4 percent. 19.4 percent. 16.4 percent and 18.2 percent to total exports in 2006 respectively.

Exports to Rwanda and Burundi amounted to US\$ 30.5 million and US\$ 20.6 million in 2006, accounting for 3.2 percent and 2.1 percent of Uganda's total exports respectively.

There was an increase in Uganda's exports to COMESA, EU and UAE of 10.7 percent. 2.3 percent and 120.8 percent respectively in 2006. The increase in exports to COMESA could be attributed to improved peace and security in the region where exports to Sudan increased substantially from US\$ 50.5 million in 2005 to US\$ 91.7 million in 2006. Exports to India,

China and Japan collectively amounted to only 1.3 percent share of Uganda's total exports in 2006. Improvements in international commodity prices as well as increased export volumes of some products explain the growth in exports. Figure 4.13 summarizes Uganda's exports by country or region of destination

Septends and a position of exports

Destination of exports

20

20

15

10

5

Destination of exports

Figure 4.13: Uganda's Percentage Shares of exports by Country/Region of Destination

Source: UBOS, BOU and URA

4.3.3 Re-Exports

Uganda registered a modest increase of 5.4 percent in the value of re-exports in 2006 compared to 35.3 percent and 25.7 percent in 2005 and 2004, respectively. The levels of re-exports amounted to US\$ 120.0 million in 2006, accounting for 12.5 percent of Uganda's total exports while domestic exports amounted to US\$ 842.2 million in 2006. Figure 4.14 shows the proportion of re-exports to total exports.

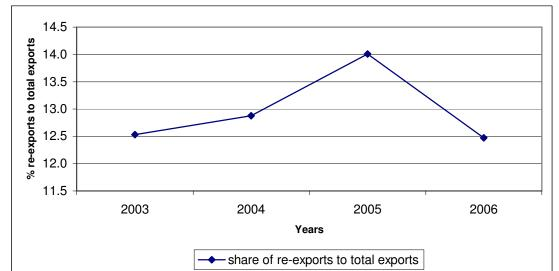


Figure 4.14: Uganda's Re-Exports as a Percentage of Total Exports

Source: UBOS. BOU and URA

4.3.4 Intra EAC Trade

Uganda's total trade with other EAC partner states declined by 16.8 percent in 2006 compared to the growth of 26.7 percent and 11.4 percent in 2005 and 2004 respectively. The decline in intra EAC trade in 2006 was on account of the decline of 22.0 percent in Uganda's imports originating from partner states that offset the increase of 15.8 percent in exports to partner states. Improvements in the declaration and recording of petroleum imports which were previously assumed to be originating from Kenya could explain the decline in imports from Kenya.

The trade balance with EAC partner states narrowed from a deficit of US\$ 462.9 million in 2005 to a deficit of US\$ 327.9 million in 2006. Figure 4.15 summarises the trend of Uganda's intra EAC exports, imports and trade balance.

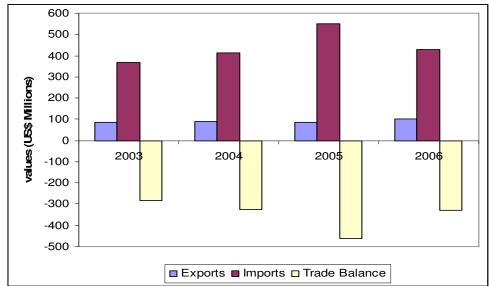


Figure 4.15: Uganda's intra EAC Trade (US\$ Million)

Source: UBOS, BOU and URA

4.3.4.1 Imports

Intra-EAC imports declined by 22.0 percent to US\$ 429.7 million in 2006 from US\$ 550.8 million in 2005 The decrease in intra EAC imports is attributed to the rebound in industrial production in Uganda and increased importation from outside the Community. The imports originating from partner states represented a share of 16.8 percent of Uganda's total imports, of which 93.3 percent of the intra EAC imports originated from Kenya while only 9.7 percent originated from Tanzania.

The value of Uganda's twenty major imports from Kenya declined by 27.0 percent to US\$ 339.9 million in 2006. The main items obtained from Kenya were mineral fuels, oils and products, paper and its products, iron and steel, plastics and pharmaceutical products. The twenty major imports from Tanzania declined in value by 5.5 percent from US\$ 29.1 million in 2005 to US\$ 27.5 million in 2006. The top most imported items from Tanzania were iron and steel, animal fats and oils, sugars, electrical equipments and glass and glassware.

4.3.4.2 Exports

Domestic exports of Uganda to partner states rose by 24.1 percent to US\$ 96.5 million in 2006, a rebound from the 2.4 percent decline registered in 2005.

An increase of 15.8 percent was registered in Uganda's total exports to the EAC partner states in 2006 compared to the decline of 1.3 percent that had been observed in 2005. The rise in exports to partner states was largely on account of the increase in exports to Kenya of 21.0 percent that surpassed the decline of 11.0 percent that was observed in exports to Tanzania in 2006. Exports of coffee and spices, cereals, tobacco, furniture and oil seeds and products increased by 47.8 percent, 46.1 percent, 63.0 percent, 65.7 percent and 59.5 percent to US\$ 52.4 million, US\$ 9.6 million, US\$ 3.0 million, US\$ 0.4 million and US\$ 1.3 million in 2006 respectively. The value of the top twenty exports to the EAC partner states increased by 31.8 percent to US\$ 89.0 million in 2006.

The value of Uganda's twenty major exports to Tanzania rose by 7.5 percent to US\$ 12.3 million in 2006. The main commodities exported to Tanzania were mineral fuels, salt, cereals, iron and steels and animal fats and products amounting to US\$ 2.6 million, US\$ 2.1 million, US\$ 1.3 million, US\$ 1.3 million and US\$ 1.1 million.

4.3.4.3 Re-Exports

Uganda's re-exports to EAC Partner states amounted to US\$ 5.3 million in 2006. a decline of 47.9 percent from US\$ 10.1 million realised in 2005. The decline in intra EAC re-exports was on account of the decline in re-exports to both Kenya and Tanzania of 47.5 percent and 49.2 percent respectively. The major re-exports to Kenya were nuclear reactors and boilers, vehicles and accessories, textile articles, electrical machinery and equipment and plastics and articles. The main re-exports to Tanzania were pharmaceutical products, nuclear reactors and boilers, vehicles and accessories and electrical machinery equipment.

Table 4.3: Uganda's Intra-EAC Exports (US\$ million)

| Intra-EAC flows | 2003 | 2004 | 2005 | 2006 |
|--------------------------------------|-------|-------|-------|--------|
| Domestic exports | 77.13 | 79.65 | 77.77 | 96.48 |
| Re-Exports | 7.13 | 9.41 | 10.11 | 5.27 |
| Total Exports | 84.26 | 89.06 | 87.88 | 101.75 |
| Share of re-exports in total exports | 8.46 | 10.57 | 11.51 | 5.18 |

Source: UBOS, BOU and URA

4.4 Rwanda's International Trade

Rwanda's total trade has been increasing over the years, especially in 2004 and 2005 with a growth of more than 30 percent. From US\$ 310.1 million in 2003, the total trade reached a level of US\$ 409.4 million in 2004 and US\$ 573.2 million in 2005. The level attained in

2005 was almost the same in 2006 with an increase of only 0.1 percent. The increase in total trade was mainly attributed to higher level of imports as exports remained lower throughout the review period. The low performance in exports was largely explained by low diversification, low volume and price volatility in the international market. Nevertheless, a lot of effort is being put in to increase the value of exports through quality improvements and identification of new export products.

In order to reduce the growth rate of imports, efforts are also being made by domestic production of products such as rice and sugar to substitute imports. However, level of consumption remains very high due to a population growth of around 3 percent per year. Figure 4.16 summarizes trade developments in Rwanda over the period 2003 to 2006.

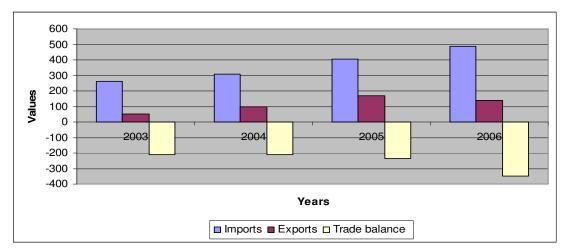


Figure 4.16: Rwanda's Total Trade (US\$ million)

Source: RRA

4.4.1 Imports

Rwanda's imports have been increasing over the years. The total imports amounted to US\$ 404.4 million in 2005 and US\$ 488.6 million in 2006, representing an increase of 20.8 percent. During 2005-2006, on average 43.5 percent of Rwanda's imports comprised of minerals, fuel oils, electric machinery equipments, vehicles and pharmaceutical products.

COMESA and European Union remained the main source of Rwanda's imports. Imports from COMESA region mainly originated from Kenya and Uganda accounting for 66.8 percent and 74.2 percent in 2005 and 2006 respectively. Imports from African countries

increased from US\$ 133.7 million to US\$ 176 million accounting for 32.9 percent and 36.2 percent of total imports in 2005 and 2006 respectively.

Rwanda imported 26.9 percent and 23.3 percent of its total imports from European Union in 2005 and 2006; with a value of US\$ 108.7 million and US\$ 114.0 million respectively. Figure 4.17 summarizes the trend of Rwanda imports in 2005 and 2006.

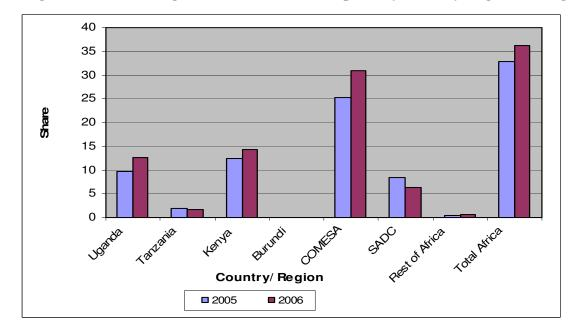


Figure 4.17: Percentage Share of Rwanda's Imports by Country/Region of Origin

Source: RRA

4.4.2 Exports

The total exports amounted to US\$ 168.8 million in 2005 and US\$ 140.9 million in 2006, representing a decrease of 16.5 percent. Due to sound policies on export promotion, Rwanda's exports are becoming more diversified. Exports were mainly composed of coffee, tea and some minerals that cover 81.2 percent of the total exports.

The coffee sector is benefiting from the emphasis that is being put on improving the quality of coffee through the use of coffee stations and establishment of standards of exports so as to gain high prices on the international market. From the average price of 1\$/kg in 2003 and 2004, the price of coffee reached 2\$/kg in 2005 and 2006. Despite coffee and tea being the

main exports, their level of production is highly affected by weather changes and product cycles as many other agricultural products.

Rwanda's exports were mainly destined to European Union followed by COMESA region. The sale of Rwanda's coffee and tea on the Kenya auction market has exhibited Kenya as the main African destination of Rwanda exports. Figure 4.18 summarizes the trend of Rwanda exports in 2005 and 2006.

Country/ Region

Figure 4.18: Percentage Share of Rwanda's Exports by Country/Region of Destination

Source: RRA

4.4.3 Re-exports

Beside the domestic exports, Rwanda re-exported products such as minerals, fuel, medicaments, machines, vehicles and second hand clothes. The re-exports amounted to US\$ 17.6 million and US\$ 18.2 million in 2005 and 2006, respectively. The high level of re-exports in 2005 and 2006 was due to re-exports of machines used in road construction after the end of the work.

20
15
10
2003
2004
2005
2006

Years

Percentage of Re-exports to Total Exports

Figure 4.19: Percentage of Rwanda's Re-Exports to Total Exports

Source: RRA

4.4.4 Rwanda's Trade with EAC Partner States

Between 2005 and 2006, Rwanda's total trade with EAC grew from the total amount of US\$ 131.53 millions in 2005 to US\$ 172.02 millions in 2006. Kenya is the main country of destination for Rwanda's coffee and tea in transit to Mombasa auction. Figure 4.20 summarizes Rwanda's trade with EAC over the period 2003 to 2006.

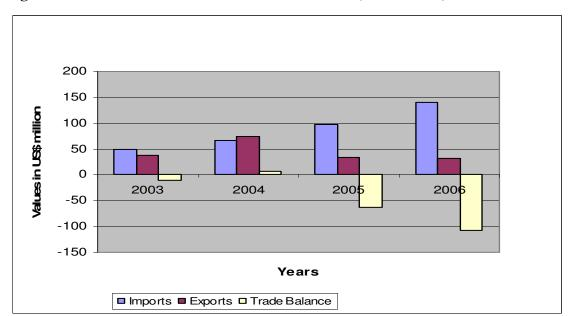


Figure 4.20: Rwanda's Trade with EAC 2003-2006 (US\$ million)

Source: RRA

4.4.4.1 Rwanda's Trade with Kenya

Kenya continued to be Rwanda's major trading partner within the EAC contributing 62.7 percent and 57.8 percent of total EAC trade in 2005 and 2006 respectively. Kenya's dominance was observed in imports as well as exports transactions with Rwanda. Nevertheless, the current figures included sales of coffee and tea on Kenya auction market. The bias is also reflected in the imports records of petroleum which are qualified as originating from Kenya while may not be the case.

4.4.4.1.1 Imports

Rwanda imports from Kenya averaged 50.6 percent of total EAC imports for the period 2005-2006. In 2005, the major imports from Kenya were palm oil and its fractions with a value of US\$ 6.6 million, accounting for 13.1 percent of total imports from Kenya during 2005. Some other products like salt and petroleum products were also imported having a value of around US\$ 4 million each.

In 2006, the highest import was that of petroleum oils amounting to US\$ 9.9 million, equivalent to 14.2 percent of Rwanda's imports from Kenya. In the case of petroleum products, there is a possibility of wrong declaration of the country of origin.

Other products like palm oil, sugar and salt were imported having an average value of US\$ 3.6 million each in 2006.

4.4.4.1.2 **Exports**

Rwanda exports to Kenya totalled US\$ 32.6 million in 2005 and US\$ 29.9 million in 2006. On account of the auction market effect, the values of tea and coffee reported as exported to Kenya were 72.3 percent and 84.5 percent in 2005 and 2006 of total exports to Kenya respectively. The two agricultural products and minerals constituted the majority of the country's exports.

4.4.4.1.3 Re-exports

The amount of Rwanda re-exports however remained very low. To Kenya in 2005 and 2006, the biggest amount of re-exports was that of petroleum products amounting to US\$ 2.26 million in 2005 and US\$ 0.42 million in 2006.

4.4.4.2 Rwanda's Trade with Tanzania

Rwanda's trade with Tanzania was the lowest out of the EAC countries and was almost 100 percent composed of imports. It contributed only 6.3 percent and 5.3 percent to the EAC total trade in 2005 and 2006 respectively.

4.4.4.2.1 Imports

The two major products were wheat or meslin flour with a value of US\$ 3.3 million and tubes, pipes and hollow profiles of iron or steel with a value of US\$ 1.1 million. These two products had a share of 53.7 percent of the Rwanda imports from Tanzania.

4.4.4.2.2 Exports

Rwanda's exports to Tanzania continued to be below US\$ 1 million. The total annual exports amount was US\$ 0.2 million and US\$ 0.9 million for 2005 and 2006 respectively.

4.4.4.2.3 Re-exports

Just like Rwanda's total trade with Tanzania, re-exports continued to be very low. The major re-export were vehicles accounting for 72.2 percent of the total re-exports of US\$ 0.2 in 2005 and 67.4 percent of US\$ 0.4 million in 2006.

4.4.4.3 Rwanda's trade with Uganda

Uganda continues to be the second highest EAC trade partner with Rwanda, accounting for 31.0 percent in 2005 and 36.9 percent in 2006 of total trade with EAC countries. It was dominated by imports such as food products and building materials.

4.4.4.3.1 Imports

Rwanda's trade with Uganda was dominated by imports of manufactured products such as cement, oil, wheat and rolled iron or steel. Out of a total trade of US\$ 40.8 million in 2005 and US\$ 63.5 million in 2006, imports were US\$ 39.1 million and US\$ 61.6 million respectively.

4.4.4.3.2 Exports

Compared to imports, the level of Rwanda exports to Uganda continued to be very low accounting for less than 0.1 percent of total trade in 2005 and 2006.

4.4.4.3.3 Re-exports

Just like the case was for the exports, the re-exports values were extremely low. The total re-exports value was less than 1.2 million US\$ in 2005 and 0.6 million US\$ in 2006.

4.5 Burundi's International Trade

Burundi's total Trade increased by 67.8 percent, from US\$ 324.2 million in 2005 to 544.1 in 2006. In 2004 and 2005, the growth in the volume of trade averaged 44.9 percent with US\$ 324.2 million in 2005 compared to the value of US\$ 223.7 million in 2004.

The rate of growth of total trade accelerated between 2005 and 2006, which was attributed to a higher increase in exports and imports which grew by 97.2 and 61.6 percent respectively.

Table 4.4: Burundi's Trade, 2003 to 2006 (US\$ million)

| Table 4.4. Bululu | | | | | | 0005 | 0000 |
|---------------------------|--------|----------|--------|--------|--------|----------|-------|
| | 2003 | 2004 | 2005 | 2006 | 2004 | 2005 | 2006 |
| I/a | 00.51 | Total ii | | 05.44 | 00.0 | % change | |
| Kenya | 22.51 | 27.50 | 34.05 | 35.44 | 22.2 | 23.8 | 4.1 |
| Uganda | 9.25 | 11.04 | 11.37 | 16.92 | 19.4 | 3.0 | 48.8 |
| Tanzania | 18.38 | 14.90 | 12.88 | 7.58 | -18.9 | -13.5 | -41.1 |
| Rwanda | 0.73 | 0.73 | 0.90 | 1.03 | -0.3 | 22.4 | 14.9 |
| Rest of Africa | 18.11 | 17.58 | 29.01 | 32.50 | -2.9 | 65.0 | 12.0 |
| EU | 49.84 | 58.14 | 96.46 | 134.86 | 16.7 | 65.9 | 39.8 |
| UAE | 1.45 | 0.42 | 9.92 | 54.29 | -70.7 | 2242.4 | 447.5 |
| China | 6.53 | 6.35 | 11.83 | 18.77 | -2.8 | 86.4 | 58.7 |
| USA | 3.32 | 1.90 | 6.89 | 9.96 | -42.8 | 262.4 | 44.6 |
| Japan | 6.81 | 10.54 | 18.31 | 33.37 | 54.7 | 73.8 | 82.3 |
| India | 6.86 | 9.15 | 10.46 | 14.81 | 33.5 | 14.4 | 41.6 |
| Rest of the world | 28.55 | 34.56 | 53.62 | 104.30 | 21.0 | 55.1 | 94.5 |
| Total | 154.87 | 175.86 | 267.32 | 432.00 | 13.6 | 52.0 | 61.6 |
| | | Total e | | | | % change | |
| Kenya | 0.03 | 0.36 | 0.37 | 0.85 | 1040.7 | 2.6 | 128.7 |
| Uganda | 0.75 | 0.69 | 0.92 | 0.78 | -6.9 | 32.6 | -15.7 |
| Tanzania | 0.03 | 0.16 | 0.00 | 0.00 | 386.9 | -100.0 | |
| Rwanda | 2.14 | 4.20 | 2.76 | 2.64 | 96.6 | -34.4 | -4.1 |
| Rest of Africa | 0.00 | 2.76 | 2.61 | 1.07 | | -5.4 | -59.2 |
| EU | 9.06 | 9.33 | 20.98 | 21.39 | 2.9 | 124.9 | 2.0 |
| UAE | 0.00 | 0.00 | 0.00 | 0.20 | -100.0 | | |
| China | 0.00 | 0.00 | 0.00 | 0.02 | | | |
| USA | 0.61 | 0.25 | 0.32 | 0.32 | -59.8 | 30.1 | -0.9 |
| Japan | 0.02 | 0.22 | 0.30 | 0.30 | 837.5 | 37.3 | -2.1 |
| India | 0.00 | 0.00 | 0.00 | 0.00 | -36.4 | -100.0 | |
| Rest of the world | 24.87 | 29.89 | 28.59 | 84.52 | 20.1 | -4.3 | 195.7 |
| Total | 37.52 | 47.86 | 56.85 | 112.09 | 27.5 | 18.8 | 97.2 |
| | | Total | Trade | | | % chang | е |
| Kenya | 22.54 | 27.86 | 34.42 | 36.29 | 23.6 | 23.5 | 5.4 |
| Uganda | 9.99 | 11.74 | 12.29 | 17.69 | 17.5 | 4.7 | 43.9 |
| Tanzania | 18.41 | 15.05 | 12.88 | 7.59 | -18.2 | -14.4 | -41.1 |
| Rwanda | 2.87 | 4.94 | 3.65 | 3.67 | 71.8 | -26.0 | 0.5 |
| Rest of Africa | 18.11 | 20.34 | 31.62 | 33.57 | 12.3 | 55.5 | 6.2 |
| EU | 58.90 | 67.47 | 117.44 | 156.25 | 14.5 | 74.1 | 33.0 |
| UAE | 1.45 | 0.42 | 9.92 | 54.49 | -70.7 | 2242.4 | 449.5 |
| China | 6.53 | 6.35 | 11.83 | 18.79 | -2.8 | 86.4 | 58.8 |
| USA | 3.94 | 2.15 | 7.21 | 10.28 | -45.4 | 235.8 | 42.6 |
| Japan | 6.84 | 10.76 | 18.61 | 33.67 | 57.4 | 73.0 | 80.9 |
| India | 6.86 | 9.15 | 10.46 | 14.81 | 33.4 | 14.3 | 41.6 |
| Rest of the world | 53.43 | 64.45 | 82.20 | 188.82 | 20.6 | 27.6 | 129.7 |
| Total Trade | 192.39 | 223.72 | 324.17 | 544.09 | 16.3 | 44.9 | 67.8 |
| Source: Central Bank of B | | | | | | | |

Source: Central Bank of Burundi

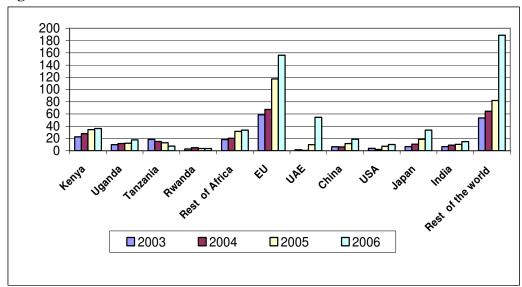


Figure 4.21: Burundi's Total International Trade

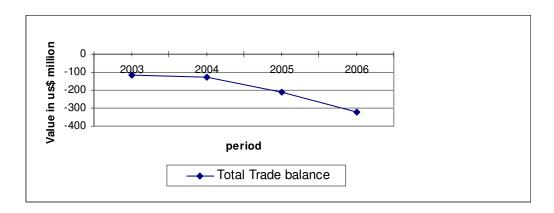
Burundi's total trade with the rest of the world remained in deficit over the period 2003 – 2006. The trade deficit widened from US\$ 210.5 million in 2005 to US\$ 319.9 million in 2006.

Table 4.5: Burundi's international Trade balance

| Trade Flows | 2003 | 2004 | 2005 | 2006 |
|---------------|---------|---------|----------|----------|
| Total imports | 154.87 | 175.86 | 267.32 | 432.00 |
| Total exports | 37.52 | 47.86 | 56.85 | 112.09 |
| Trade balance | -117.34 | -128.00 | - 210.47 | - 319.90 |

Source: Central Bank of Burundi

Figure 4.22: Burundi's international Trade balance



4.5.1 Imports

Over the last two years, total imports grew by an average of 61.6 percent to US\$ 432.0 million in 2006 from US\$ 267.3 million in 2005. The major imported goods includes; articles of iron or steel articles of iron or steel, glass and glassware, mineral fuels, oils & product of their distillation; rubber and articles thereof, plastics and articles thereof.

4.5.2 Domestic Exports

Burundi's exports amounted to US\$ 112.1 million in 2006 representing a increase of 97.2 percent compared to US\$ 56.9 million registered in 2005 largely due to 128.7 percent increase in exports to Kenya and 195.7 percent increase to the rest of the world.

4.5.3 Re-Exports

In 2006 Burundi re-exported about US\$ 0.7 million in value of goods. The items re-exported include among others; zinc and articles thereof, miscellaneous manufactured articles, iron and steel, electrical equipment parts thereof; sound recorder, other made up textile articles, sets; worn clothing etc. furniture; bedding, mattress, matt support, cushion etc.

Table 4.6: Burundi's Re-exports to EAC (US\$ million)

| Intra-EAC flows | 2005 | 2006 |
|-----------------------------|-------|-------|
| Intra-domestic Exports | 63.25 | 65.24 |
| Intra-Re-exports | 0.18 | 0.69 |
| Total total intra-Exports | 63.43 | 65.93 |
| % share of Intra-Re-exports | 0.28 | 1.05 |

Source: Customs department

CHAPTER 5: SPECIAL CATEGORY CONSIDERATIONS WITHIN EAC CUSTOMS UNION

5.1 Exemptions and Remissions

The Customs management Act of 2005 provides guidance on the modalities of handling of remission and exemption of import duty. There was a general agreement that in the long run, countries should work towards reduction of exemptions and remissions.

Kenya

The value of goods that qualified for exemptions and remissions increased by 71.2 percent to US\$ 1,370.8 million in 2006 from US\$ 800.9 million and 588.9 million in 2005 and 2004, respectively. The revenue foregone also rose to US\$ 289.5 million up from US\$ 201.4 million in 2005, an increase of 14.3 percent.

Table 5.1: Total Exemptions and Remissions granted by EAC partner states for 2006 compared to 2005, US\$ Millions

| | | | | | Annual %age |
|----------------|---------------------|----------|----------|----------|-------------|
| Partner states | Heading | 2004 | 2005 | 2006 | change |
| Uganda | | | | | |
| | Value of Exemptions | 109.76 | 178.8 | 173.99 | -2.69% |
| | Revenue Foregone | 27.24 | 33.08 | 36.36 | 9.92% |
| | Total Trade taxes | 503.75 | 585.98 | 682.07 | 16.40% |
| | %age Foregone | 5.13% | 5.34% | 5.06% | |
| Tanzania | | | | | |
| | Value of Exemptions | 798.0 | 901.6 | 1,225.9 | 35.97% |
| | Revenue Foregone | 179.2 | 204.2 | 405.4 | 98.51% |
| | Total Trade taxes | 643.8 | 730.47 | 822.1 | 12.54% |
| | %age Foregone | 21.77% | 21.85% | 33.03% | |
| Kenya | | | | | |
| | Value of Exemptions | 588.86 | 800.88 | 1,370.84 | 71.17% |
| | Revenue Foregone | 214.12 | 201.40 | 289.47 | 43.73% |
| | Total Trade taxes | 1,535.32 | 1,529.66 | 1,748.98 | 14.34% |
| | %age Foregone | 12.24% | 11.63% | 14.20% | |

Source: Partner States Revenue Authorities

Note:

- 1. Percentage of Tax foregone is calculated from Tax exempted over Gross Tax collection. Gross Tax collection = actual collection + Tax exemptions
- 2. Monthly revenue collections and tax exemptions are aggregated into calendar year
- 3. Annual average exchange rate have been applied to convert into US\$

Tanzania

In 2006, Tanzania's value of imports eligible for exemptions increased to US\$ 1,225.9 million compared to US\$ 901.6 recorded in the previous year. Likewise, the revenue forgone increased to US\$ 405.4 million in 2006, representing an increase of 36.0 percent when compared to the amount that was granted in the previous year. The amount of exemptions covers all duties and taxes charged on imported goods which include VAT and excise duties. The amount of exemption granted in 2006 represented an equivalent of 33.0 percent of tax foregone by the Government. Notable beneficiaries of exemptions include parastatal organizations, religious bodies, non-government organizations, local and foreign investment projects. Exemptions on investment related imports accounted for about 60 percent of total exemptions granted during the year 2006.

Uganda

As regards Uganda, the value of products subject to exemptions from tariffs declined by 2.7 percent to US\$ 174.0 million in 2006. Revenue foregone however rose by 9.9 percent to US\$ 36.4 percent from US\$ 33.1 million in 2005 and US\$ 27.2 million in 2004. The revenue foregone represented a 5.1 percent share of total revenue collections down from 5.3 percent in 2005. The decline in percentage of the revenue foregone was on account of the increased collections in other non-customs related taxes arising from improved operational efficiency and tax public education and awareness initiatives of the Uganda revenue authority.

5.2 Sensitive Goods

EAC region agreed on a list of commodities that requires extra protection from importation outside the region. The measure was agreed upon with objective of protecting local production under assumption that the region had adequate capacity to meet the demand for the selected commodities. Among the most protected products that were identified included sugar, milk, wheat flour, maize, rice, palm oil and worn clothing.

Kenya

Imports of sensitive goods from EAC declined by 54.1 percent to US\$ 1.8 million in 2006 following decreased imports of maize (corn), rice, cereal floors (excluding wheat or meslin) and beer made from malt. However, imports of sensitive goods from non-EAC countries

increased by 22.2 percent to US\$ 316.1 million. This follows increase imports of wheat and meslin, rice, sugar and sucrose, worn clothing and maize corn.

Tanzania

The country's imports of sensitive good from non EAC partner states has remained higher recording an increase of 62.9 percent to US\$ 240.1 million in 2006 compared to the amount that was imported during the corresponding period in the previous year. Wheat, maize, sugar and worn clothing and other worn articles were the major items accounting for about 84 percent of sensitive goods that was imported in the review year. Maize imports recorded significant increase to US\$ 48.9 million from US\$ 2.8 million following cereal deficits in the country amid drought weather that affected domestic production in 2005.

Likewise, there was an increase in imports of sensitive goods originating from other EAC partners states. During the review year, the imports of sensitive goods increased to US\$ 4.7 million compared to US\$ 2.7 million in the previous year. Maize was the major item attributing about 48 percent of intra EAC sensitive goods trade in 2006. It is worthy noting that the EAC partner states are far from meeting the demand of items under the category of the sensitive goods in the region especially that of wheat which accounted for over 40 percent of total sensitive good imports.

Uganda

Uganda registered a decline of 4.6 percent from US\$ 49.3 million in the value of imported sensitive products originating from EAC partner states in 2006. However imports of these sensitive products from outside the EAC registered an increase of 19.9 percent to US\$ 232.7 million in 2006. The increased imports from outside the EAC demands that the partner states need to address more critically the impediments to increased production and productivity of the local industries. Uganda sourced 66.7 percent of sensitive products from within the EAC while 33.3 percent were sourced from the rest of the world in the year under review.

5.3 Excisable Products

In principal excise duty is charged on commodities that are considered hazardous for either human beings or the environment, although in some cases it has been charged for purposes of revenue collection. Within EAC, the duty has been applied for both revenue and protection against dangerous products.

Kenya

The value of imported excisable products rose by 36.8 percent from US\$ 836.0 million in 2005 to US\$ 1,143.71 million in 2006. This was mainly attributed to increased imports of mineral fuels, mineral oils and products thereof, vehicles and beverages, spirits and vinegar.

Tanzania

The value of Tanzania's excisable goods increased to US\$ 816.9 million in 2006 compared to US\$ 671.1 million recorded in 2005. Much of the excisable goods were attributed to the imports of petroleum products and vehicles. The increase in value of petroleum products is largely associated with the surge in oil prices in the world market. In 2006, the petroleum products accounted for 90 percent of all imported excisable goods.

Uganda

Uganda registered a 93.6 percent decline in the value of excisable products in 2006 largely on account of marked reduction in the excise duty values associated with petroleum products. The main exercisable products during 2006 were sugars and sugar confectionary, beverages, spirits and vinegar and tobacco and manufactured tobacco products.

5.4 Tariff Reduction Schedule

Under the Customs Union agreement, Kenya was to immediately eliminate all tariffs on goods originating from partner states. For Uganda and Tanzania, they were to also eliminate tariffs on goods falling with Category A immediately and gradually phase out tariffs on goods falling within Category B.

Tanzania

Tanzania continued to implement the EAC Customs Protocol on tariff reduction for category B goods originating from Kenya. During the second year of the EAC Customs Protocol, the tariff for category B imports declined to 4 percent and 20 percent from 5 percent and 25 percent in 2006 and 2005, respectively. Consequently, the volumes of trade for the affected goods recorded a significant increase to US\$ 95.1 million compared to US\$ 47.7 million in 2005. Some of the items that have recorded a significant increase during the review period

are ceramic products and medicaments that accounted for over 60 percent of the category B items imported from Kenya.

Uganda

An evaluation of the second year of performance of the EAC Customs Union Protocol indicates that Uganda's total volume of imports subjected to an 8 percent tariff as approved by the Uganda budget for the fiscal year 2006/07 were valued at US\$ 36 million.

5.5 Tariff Bands

Kenva

Kenya fully implemented the agreed three tariff band structure in 2006 (with the exception of sensitive products). Under the zero tariffs Kenya imported goods worth US\$ 4,602.2 million in 2006 up from US\$ 3,871.1 million in 2005, an increase of 18.9 percent. The zero tariff imports accounted for 63.6 percent of the total imports in 2006.

Table 5.2: Tariff band status, 2006 compared to 2005 (in US dollar million)

| Tariff band | | _ | | |
|-------------|---------|---------|----------|-----------|
| status | 2005 | 2006 | % change | Share (%) |
| 0 | 3871.11 | 4602.15 | 18.88 | 63.61 |
| 10 | 770.96 | 1074.84 | 39.42 | 14.86 |
| 25 | 966.77 | 1239.64 | 28.23 | 17.14 |
| >25 | 261.53 | 317.86 | 21.54 | 4.39 |
| Other | 6.64 | 0.00 | -300.00 | 0.00 |
| TOTAL | 5877.01 | 7234.49 | 23.10 | 100.00 |

Source: KRA

Tanzania

Tanzania is implementing the EAC Common External Tariff (CET) with three import tariff band structure of 25%, 10% and 0%. During 2006, the total imports under CET increased to US\$ 4.160.6 million from US\$ 2.802.3 million recorded in 2005, accounting for about 96 percent of total imports. The remaining 4 percent of total imports represents imports that are administered by non EAC CET which is basically SADC tariff bands (excluding those accommodated in EAC CET). About 57.3 percent of EAC CET imports were under the tariff band of 0% and these were mostly industrial raw materials and capital goods. The surge of imports of such goods is partly in line with the on going macroeconomic reforms which have continued to attract huge investment in the areas of manufacturing, mining, communication, tourism and transportation. In addition, this is in conformity with the one of the objectives of

the establishment of EAC which is to encourage investments and industrial activities in the Community.

Table: 5.3 Tanzania's Tariff Bands Status. 2005 – 2006 (US\$ million)

| TARIFF BAND | CIF VALUE_2005 | CIF VALUE_2006 | % CHANGE | SHARE (%) |
|-------------|----------------|----------------|----------|-----------|
| EAC CET | | | | |
| >25 | 55.49 | 69.29 | 24.86 | 1.60 |
| 25 | 568.27 | 800.31 | 40.83 | 18.54 |
| 10 | 494.59 | 815.63 | 64.91 | 18.89 |
| 0 | 1.683.97 | 2.475.31 | 46.99 | 57.33 |
| NON EAC CET | 65.23 | 157.13 | 140.90 | 3.64 |
| TOTAL | 2.867.56 | 4.317.68 | 50.57 | 100.00 |

Source: Tanzania Revenue Authority

Uganda

During 2006, Uganda continued to implement the three tier external tariff band (0%. 10% and 25%) as per the arrangement under the Customs Union of the East African Community. The value of goods imported under the 0% band accounted for 67.9 percent and increased by 24.9 percent compared to import values of 2005. The top three imports in the 0% band were Medicaments, Radio/TV transmission apparatus and palm olein and these were mainly imported from India South Africa, United States, United Kingdom, Japan, Netherlands, Germany and Malaysia. The Import value of the 10% band decreased by 1.7 percent and its contribution to total import value was 9.8 percent. The top three imports in the 10% band were new pneumatic tyres for buses and lorries, vehicle parts and rolled iron & steel and were mainly imported from India, South Africa and China, The 25% tariff band accounted for 19.3 percent of the total import value and increased by 5.0 percent in 2006. The top three imports in the 25% band were vehicles of cylinder capacity exceeding 2250cc but below 3000cc. Import value of sensitive products from non EAC countries increased by 96.5 percent. The top three imported items under sensitive schedule were worn clothing, Primary cells and Rice.

Table 5.4: Table: 5.3 Uganda's Tariff Bands Status. 2005 – 2006 (US\$ million)

| IDR | 2005 | 2006 | %age change | 2005 %age Share | 2006 %age Share |
|-------|----------|----------|----------------|--------------------|--------------------|
| 0% | 893.28 | 1.115.69 | 24.90% | 64.34% | 67.94% |
| 10% | 164.12 | 161.37 | -1.68% | 11.82% | 9.83% |
| 25% | 301.67 | 316.67 | 4.97% | 21.73% | 19.28% |
| >25% | 21.24 | 41.73 | 96.46% | 1.53% | 2.54% |
| Other | 8.00 | 6.75 | -15.63% | 0.58% | 0.41% |
| Total | 1.388.32 | 1.642.20 | 18.29% | 100.00% | 100.00% |

Source: Uganda Revenue Authority

CHAPTER 6: CUSTOMS REVENUE PERFORMANCE IN EAC

6.1 General Performance of Customs Revenue

Table 6.1: Customs Revenue collected by EAC Partner states, 2005-2006, Values in US\$ millions

| Partner state | Tax head | 2005 | | 20 | 06 | 2005 | 2006 | 200 |
|---------------|--------------------------------------|----------|----------|----------|----------|---------|---------------|-----------|
| | | Target | Actual | Target | Actual | Perform | ance rate (%) | Change (% |
| Uganda | | | | | | | | |
| | Import | 103.53 | 120.25 | 132.08 | 131.62 | 116.15 | 99.65 | 9.46 |
| | VAT (18%) | 231.39 | 225.82 | 248.93 | 255.62 | 97.59 | 102.69 | 13.19 |
| | Excise Duty | 203.77 | 205.41 | 223.97 | 254.55 | 100.81 | 113.65 | 23.92 |
| | Other | 24.58 | 34.50 | 39.11 | 40.27 | 140.33 | 102.97 | 16.74 |
| | Total Trade taxes | 563.28 | 585.98 | 644.09 | 682.07 | 104.03 | 105.90 | 16.40 |
| | Total Revenue | 1,122.15 | 1,176.14 | 1,355.96 | 1,368.17 | 104.81 | 100.90 | 16.33 |
| | %age of Trade taxes to Total Revenue | | 49.82 | | 49.85 | | | |
| Kenya | | | | | | | | |
| | Import Duty | 333.87 | 286.44 | 380.74 | 342.57 | 85.79 | 89.98 | 19.60 |
| | Excise Duty | 514.96 | 493.84 | 485.12 | 435.91 | 95.90 | 89.86 | -11.73 |
| | VAT Imports | 432.94 | 426.33 | 516.75 | 539.61 | 98.47 | 104.42 | 26.57 |
| | Other | 319.64 | 323.05 | 415.01 | 447.53 | 101.07 | 107.84 | 38.53 |
| | Total Trade taxes | 1,601.41 | 1,529.66 | 1,797.62 | 1,748.98 | 95.52 | 97.29 | 14.34 |
| | Total Revenue | 3,628.52 | 3,728.16 | 4,599.43 | 4,471.81 | 0.00 | 0.00 | 19.95 |
| | %age of Trade taxes to Total Revenue | | 41.03 | | 39.11 | 0.00 | 0.00 | 0.00 |
| Tanzania | | | | | | | | |
| | Import Duty | 133.5 | 115.0 | 132.3 | 184.5 | 86.14 | 139.41 | 60.39 |
| | Excise Duty | 132.9 | 115.3 | 210.2 | 163.9 | 86.76 | 77.98 | 42.20 |
| _ | VAT | 399.3 | 429.1 | 383.7 | 397.4 | 107.46 | 103.57 | -7.39 |
| | Other | 65.4 | 65.9 | 72.7 | 76.3 | 100.90 | 104.93 | 15.67 |
| | Total Trade taxes | 739.58 | 730.47 | 798.94 | 822.10 | 98.77 | 102.90 | 12.54 |
| | Total Revenue | 1,631.60 | 1,639.93 | 1,752.48 | 1,855.14 | 100.51 | 105.86 | 13.12 |
| | %age of Trade taxes to Total Revenue | | 44.54 | | 44.31 | | | |

Source: Partner States Revenue Authorities

Note:

- 1. Monthly revenue collections and tax exemptions are aggregated into calendar year
- 2. Annual average exchange rate have been applied to convert into US\$

Kenya

The total customs revenue collected on international trade increased by 14.3 percent from US\$ 1,529.7 million in 2005 to US\$ 1,749.0 million in 2006 but this was below the target of US\$ 1,797.6 million. This represent a performance rate of 97.3 percent up from 95.5 percent realized in the previous year. Increased revenue collection during the year 2006 is attributed

to improved tax collection administration measures undertaken by the Kenya Revenue Authority.

Revenue collection from various customs tax heads recorded improved performance in 2006 except the excise duty. Revenue collection on import duty rose by 19.6 percent from US\$ 286.4 million in 2005 to US\$ 342.6 million in 2006. The revenue collection on VAT imports, import declaration fees and agency revenue rose by 26.6 percent, 25.5 percent and 47.1 percent respectively while revenue on excise duty declined by 11.7 percent. The revenue realised on VAT imports, import declaration fees and agency revenues were above the target while the revenue realised on import duty and excise duty were below the target. VAT on imports remains the dominant tax head.

The contribution of the custom revenue in total revenue declined marginally from 41.0 percent in 2005 to 39.1 percent in 2006.

Tanzania

There has been improvement in customs revenue collection in Tanzania, surpassing the targeted revenue collection by 2.9 percent to a total of US\$ 822.1 million compared to a target of US\$ 798.9 million. The development is largely attributed to enhanced tax administrative measures coupled with a substantial increase in imports. Much of the revenue was collected through VAT, about 48.3 percent of total customs revenue followed by import and excise duties. The customs as a percentage of total revenue by the Tanzania Revenue Authority remained unchanged at about 45 percent, leaving no significant adverse effect on revenue collection following the country's implementation of the EAC Customs Union since January 2005.

Uganda

Uganda registered an increase of 16.3 percent in total customs revenue between 2005 and 2006. Improvements of 9.5 percent, 13.2 percent, 23.9 percent and 16.7 percent were observed in Import tax, VAT, Excise duty and other customs related duties respectively. The improvement arose from the increased real economic activity that was evident in the real economic growth patterns between 2005 and 2006 as well as from the enhanced administrative efficiencies in Uganda Revenue Authority. Collections on all the customs revenue categories surpassed their targets in 2006.

Rwanda

In 2006, total customs revenue amounted to US\$ 145.6 million which was 9.7 percent above the target and 1.3 percent above the realized level in 2005. In 2005, the targeted amount of US\$ 122.9 million was exceeded by 17.0 percent. This was among other reasons caused by the importation of vehicles for government officials who were previously using government vehicles.

Customs revenue was composed of VAT, import duty, excise duty, withholding tax and other taxes which respectively contributed 39.3 percent. 28.9 percent. 9.7 percent. 3.6 percent and 18.6 percent in 2006; and 34.4 percent. 26.9 percent. 10.4 percent. 3.6 percent and 24.6 percent in 2005, representing an almost identical composition over the two years. Comparing 2004, 2005 and 2006 customs revenue collections, VAT and import duty increased by 15.6 percent and 8.6 percent respectively between 2005 and 2006 while the increase was 30.8 percent and 15.6 percent for the same tax types over 2004 and 2006.

However, the proportion of customs revenue to total tax revenue was on a downward trend over the years 2003 to 2006. The decline was on account of a large portion of the imports that benefit the 0 percent rate of import duty tariff most of which originate from COMESA region and others are capital goods in nature. The domestic taxes which include direct taxes and taxes on goods and services were increasing as a proportion of tax revenue; the major ones being domestic VAT, PAYE and other income taxes.

Table 6.2: Rwanda Customs revenue collected 2005-2006 (US\$ million)

| | 20 | 2005 | | 2006 | | 2006 | Percentage |
|------------------------------|--------|--------|--------|--------|----------|-----------|------------|
| TAX HEAD | Target | Actual | Target | Actual | Performa | ance rate | change |
| WHT 5% | 5.54 | 5.23 | 4.91 | 5.21 | 94.39% | 106.24% | -0.28 |
| VAT on Imports | 48.71 | 49.50 | 52.70 | 57.21 | 101.62% | 108.57% | 15.59 |
| EXCISE DUTY | 15.47 | 14.98 | 16.90 | 14.08 | 96.83% | 83.32% | -5.96 |
| IMPORT DUTY | 38.82 | 38.70 | 37.07 | 42.01 | 99.68% | 113.31% | 8.55 |
| OTHER | 14.37 | 35.35 | 21.11 | 27.09 | 246.06% | 128.32% | -23.38 |
| TOTAL CUSTOMS REVENUE | 122.90 | 143.75 | 132.69 | 145.60 | 116.96% | 109.73% | 1.29 |
| Share of Customs Revenue (%) | 41.38 | 44.57 | 40.42 | 39.48 | 107.69 | ı | - |
| TOTAL TAX REVENUE | 296.98 | 322.54 | 328.24 | 368.77 | 108.61% | 112.35% | 14.33 |

Source: RRA

Burundi

In 2005, Burundi's total customs revenue amounted to US\$ 87.6 million in 2005 while in 2006, total customs collected was US\$ 96.5 million.

In 2006, much of the revenue was collected through Import duty and VAT with an increase of 42.1 percent and 53.0 percent respectively while in 2005 excise duty and VAT were the equally important source of such revenue with US\$ 23.6 million and US\$ 22.4 million respectively.

Compared to the total tax revenue, the customs revenue represented 55.0 percent in 2005 and 55.5 percent in 2006.

Table 6.3: Burundi Customs revenue collection 2005-2006 (US\$ million)

| | 2005 | | 2006 | | 2005 | 2006 | 2006 |
|---------------------------------------|--------|--------|--------|--------|---------|------------|--------|
| | | | | | | | % |
| Tax Head | Target | Actual | Target | Actual | Perforn | nance rate | Change |
| Import Duty | 14.28 | 17.07 | 32.59 | 24.26 | 119.53 | 190.95 | -12.3 |
| VAT (17%) | 36.45 | 22.36 | 33.45 | 34.21 | 61.35 | 149.58 | 28.3 |
| Excise Duty | 19.71 | 23.63 | 31.13 | 29.03 | 114.78 | 137.57 | 53.0 |
| Other | 24.70 | 25.58 | 8.35 | 9.02 | 103.56 | 32.62 | -77.4 |
| Total trade taxes | 95.15 | 87.64 | 105.52 | 96.52 | 92.11 | 120.39 | 5.1 |
| Total revenue | | 159.25 | | 173.78 | | | |
| % age of trade taxes to total revenue | | 55.04 | | 55.54 | | | |

Source: Customs Department

CHAPTER 7: INVESTMENT FLOWS IN THE COMMUNITY

7.1 Policy Framework

The EAC partner states including Rwanda have national statutory agencies that promote and facilitate investment in their respective countries. The agencies are the Kenya Investment Authority (KenInvest), Tanzania Investment Centre (TIC), Zanzibar Investment Promotion Authority, Uganda Investment Authority and Rwanda Investment and Export Promotion Agency (RIEPA). These Investment Promotion Agencies (IPAs) were established by respective Acts of Parliament in each Partner State and follow similar basic requirements for approval of investments. These comprise of filling in an application form attaching; a business proposal, Certificate of Incorporation and Memorandum and Articles of Association. Furthermore, all proposed investment projects have to comply with the necessary conditions concerned with the environment, health and security matters as provided for by each Partner State.

The harmonisation of investment policies, incentives and laws of the Partner States has been going on for some time under the auspices of the EAC Secretariat. However, although many aspects of these matters have been harmonised such as the investment approval requirements, export processing zones and free zones regulations, corporation tax and some other incentives, there still exist some variations for example, on the minimum capital threshold requirement among the Partner States. In Kenya, the minimum threshold is US\$ 100,000 for foreign investors and US\$ 15,000 for domestic investors. In Tanzania, the minimum threshold is US\$ 300,000 for foreign investors and US\$ 100,000 for domestic investors while in Uganda; the minimum threshold is US\$ 100,000 for foreign investors and US\$ 50,000 for domestic investors. On the other hand, Zanzibar maintains a different approach that focuses on sectoral thresholds for investment capital per project for example; investment in hotels requires a minimum capital of US\$ 4 million for foreign investors and US\$ 300,000 for local investors. In Rwanda, the minimum threshold is US\$ 250,000 for foreign investors and US\$ 100,000 for domestic investors. These and other variations should be identified and further harmonised to bring about a more favourable investment climate in the EAC region.

7.2 Inward Investment Flows

Investments flows are shown in Table 7.1. The data on inward investment from within and outside the EAC region shows that from 2005 to 2006, the total investment flows among Partner States increased in terms of the number of projects and value of planned investment. The total approved projects during the period rose from 699 to 1,239 representing an increase of 77.3 percent while the value of planned investments increased from US\$ 1,998 million to US\$ 8,925 reflecting an increase of 348.9 percent.

The cross-border investment within the EAC region is represented by the number of projects from the Partner States that are approved by each Partner State. In Kenya, the total number of approved projects from Partner States decreased from 3 to 2. In Tanzania, the total number of projects moved up from 36 to 38 while for Uganda increased from 24 to 35. Concerning Rwanda, the total number of approved projects from EAC member states increased from 1 in 2004 to 2 and 4 in 2005 and 2006, respectively.

The overall number of projects attracted by each Partner State was significant. In Kenya, the number of projects decreased from 107 to 96 while in Tanzania increased from 299 to 715. In Uganda, the number of projects increased from 293 to 428. In Rwanda, the overall number of planned projects attracted by the country was 10 in 2004. 9 in 2005 and 13 in 2006.

7.2.1 Value of Planned Investment

The approved projects are required to indicate the level of investment in terms of value they intend to commit to the projects. In Kenya, the value of investment decreased from US\$ 62 million to US\$ 29 million. In Tanzania, the total value of planned investments rose from US\$ 32 million to US\$ 566 million while Uganda registered an increase from US\$5 million to \$150 million in 2006.

The value of planned investment from the rest of the world also showed positive increase from US\$ 1,842 million to US\$ 8,179 million. In Kenya, the value of planned investment for the rest of the world increased from US \$77 million to US \$1210.8 million while in Tanzania the value of planned investment for the rest of the world increased from US \$885 million to US \$ 5,419 million. In Uganda, the value of planned investment for the rest of the world increased from US \$880 million to US \$1,550 million.

In Rwanda, total value of planned investments with EAC partner states greatly increased from US\$ 1.2 million in 2005 to US\$ 14.7 million in 2006.

The value of planned investments from the rest of the world was US\$ 10.5 million in 2004. US\$ 91.0 million in 2005 and US\$ 26.7 million in 2006.

The overall investments in the country totalled US\$ 10.5 million in 2004. US\$ 92.2 million in 2005 and US\$ 41.5 million in 2006

7.3 Sectoral Investment Focus

Although the region has abundant investment opportunities, the investments attracted by the Partner States are concentrated on a few sectors. In Kenya, for example, the investments are mainly in manufacturing and trade sectors. In Tanzania, they are dominantly in manufacturing, tourism and transport sectors while in Uganda the investments are in the manufacturing, agriculture and tourism sectors.

The good outturn in performance was mainly as a result of the improved investment climate in the EAC region including macro-economic policies, political stability in the Great Lakes Region, improved infrastructure, reduction in bureaucracy, the implementation of the customs union and joint outward investment promotion missions by the investment promotion agencies (IPAs).

For the case of Rwanda, even if the level of effective investment remains low, FDI are diversified in many sectors such as manufacturing, information communication technology (ICT), hotels, mining, construction, financial and banking and tourism.

Table 7.1: Investments flows, 2004-2006 (Values in US\$ Million)

| | | 200 | 4 | 200 | 15 | 2006 | | % Change (20 | 05-2006) |
|----------|---------------|----------------|---------|----------------|---------|----------------|----------|----------------|----------|
| | | No of Projects | Values | No of Projects | Values | No of Projects | Values | No of Projects | Values |
| KENYA | Tanzania | | | 2 | 50.30 | 2 | 29.13 | 0.0 | -42.1 |
| | Uganda | 3 | 10.55 | 1 | 11.44 | | | -100.0 | -100.0 |
| | Total EAC | 3 | 10.55 | 3 | 61.74 | 2 | 29.13 | -33.3 | -52.8 |
| | Rwanda | - | - | - | - | - | - | - | - |
| | Burundi | - | - | - | - | - | - | - | - |
| | Rest of World | 124 | 56.39 | 104 | 77.24 | 94 | 1210.82 | -9.6 | 1467.6 |
| | Total | 127 | 66.94 | 107.00 | 138.98 | 96 | 1239.95 | -10.3 | 792.2 |
| TANZANIA | Kenya | 27 | 18.24 | 33 | 23.95 | 36 | 563.34 | 9.1 | 2252.2 |
| | Uganda | 2 | 6.71 | 3 | 8.04 | 2 | 2.95 | -33.3 | -63.3 |
| | Total EAC | 29 | 24.95 | 36 | 31.99 | 38 | 566.29 | 5.6 | 1670.2 |
| | Rwanda | - | - | - | - | - | - | - | - |
| | Burundi | - | - | - | - | - | - | - | - |
| | Rest of World | 223 | 1173.3 | 263 | 885.27 | 677 | 5418.71 | 157.4 | 512.1 |
| | Total | 252 | 1198.25 | 299 | 917.26 | 715 | 5985 | 139.1 | 552.5 |
| UGANDA | Tanzania | 1 | 0.18 | 4 | 12.02 | 2 | 2.17 | -50.0 | -82.0 |
| | Kenya | 10 | 17.92 | 20 | 39.80 | 33 | 148.05 | 65.0 | 272.0 |
| | Total EAC | 11 | 18.1 | 24 | 51.82 | 35 | 150.218 | 45.8 | 189.9 |
| | Rwanda | 1 | 0.62 | - | - | - | - | - | - |
| | Burundi | - | - | - | - | - | - | - | - |
| | Rest of World | 176 | 409.58 | 269 | 879.96 | 393 | 1549.742 | 46.1 | 76.1 |
| | Total | 188 | 428.3 | 293 | 931.78 | 428 | 1,699.96 | 46.1 | 82.4 |
| EAC | Grand Total | 567 | 1693.49 | 699 | 1988.02 | 1239 | 8,924.91 | 77.25 | 348.93 |
| RWANDA | Tanzania | - | - | - | - | - | - | - | - |
| | Uganda | 1 | 0.5 | 1 | 0.68 | 1 | 2.54 | 0.0 | 273.5 |
| | Kenya | 0 | 0 | 1 | 0.48 | 3 | 12.19 | 200.0 | 2439.6 |
| | Total EAC | 1 | 0.5 | 2 | 1.16 | 4 | 14.73 | 100.0 | 1169.8 |
| | Burundi | - | - | - | - | | - | - | - |
| | Rest of World | 9 | 10.04 | 7 | 90.99 | 9 | 26.72 | 28.57 | -70.63 |
| | Total | 10 | 10.54 | 9 | 92.15 | 13 | 41.45 | 44.44 | -55.02 |

Source: Partner States Investment Authorities

APPENDICES

Table 1a: Individual EAC Country's total Trade with the rest of the world, 2003-2006 (US\$ million)

| | iaiviadai E/10 00dii | ay o total ii | | | | | (| -/ |
|---------------|----------------------|---------------|---------|---------|----------|-------|----------|--------|
| | | | | | | | % change | |
| Partner State | Country/Region | 2003 | 2004 | 2005 | 2006 | 2004 | 2005 | 2006 |
| Uganda | Kenya | 435.76 | 476.10 | 593.12 | 488.97 | 9.26 | 24.58 | -17.56 |
| | Tanzania | 16.62 | 27.93 | 45.54 | 42.46 | 68.06 | 63.02 | -6.76 |
| | Rwanda | 21.34 | 25.32 | 36.59 | 31.01 | 18.66 | 44.50 | -15.23 |
| | Burundi | 10.10 | 18.18 | 20.97 | 20.57 | 80.03 | 15.29 | -1.88 |
| | Rest of Africa | 200.61 | 262.60 | 334.89 | 377.77 | 30.90 | 27.53 | 12.81 |
| | EU | 404.46 | 498.33 | 644.79 | 744.96 | 23.21 | 29.39 | 15.54 |
| | UAE | 92.94 | 118.34 | 221.09 | 511.57 | 27.32 | 86.83 | 131.38 |
| | China | 71.07 | 107.83 | 114.93 | 145.15 | 51.73 | 6.58 | 26.30 |
| | USA | 90.82 | 118.57 | 94.56 | 103.93 | 30.55 | -20.25 | 9.91 |
| | Japan | 100.37 | 127.96 | 151.77 | 178.41 | 27.49 | 18.61 | 17.55 |
| | India | 103.29 | 122.88 | 132.50 | 210.74 | 18.96 | 7.83 | 59.05 |
| | Rest of the World | 361.82 | 475.73 | 476.26 | 663.96 | 31.48 | 0.11 | 39.41 |
| | Total Trade | 1909.21 | 2379.78 | 2866.99 | 3519.50 | 24.65 | 20.47 | 22.76 |
| Tanzania | Kenya | 202.30 | 217.90 | 262.71 | 318.96 | 7.71 | 20.56 | 21.41 |
| | Uganda | 57.04 | 63.39 | 55.18 | 49.09 | 11.13 | -12.95 | -11.04 |
| | Rwanda | 6.38 | 7.84 | 6.95 | 5.71 | 22.82 | -11.25 | -17.84 |
| | Burundi | 8.83 | 13.40 | 12.93 | 37.99 | 51.75 | -3.54 | 193.79 |
| | Rest of Africa | 489.74 | 609.86 | 881.23 | 1155.19 | 24.53 | 44.50 | 31.09 |
| | EU | 1093.76 | 1152.90 | 1022.71 | 1167.74 | 5.41 | -11.29 | 14.18 |
| | UAE | 165.26 | 205.56 | 240.11 | 551.94 | 24.38 | 16.81 | 129.87 |
| | China | 121.78 | 234.07 | 302.32 | 460.27 | 92.20 | 29.16 | 52.25 |
| | USA | 91.45 | 91.76 | 118.29 | 146.60 | 0.34 | 28.90 | 23.94 |
| | Japan | 261.67 | 240.54 | 253.24 | 341.60 | -8.07 | 5.28 | 34.89 |
| | India | 244.96 | 303.47 | 244.01 | 305.63 | 23.88 | -19.59 | 25.25 |
| | Rest of the World | 706.55 | 736.26 | 1265.64 | 1868.71 | 4.20 | 71.90 | 47.65 |
| | Total Trade | 3449.73 | 3876.94 | 4665.32 | 6409.43 | 12.38 | 20.33 | 37.38 |
| Kenya | Uganda | 418.50 | 486.70 | 585.07 | 401.06 | 16.30 | 20.21 | -31.45 |
| | Tanzania | 212.38 | 254.33 | 305.59 | 316.60 | 19.75 | 20.16 | 3.60 |
| | Rwanda | 79.23 | 78.57 | 97.97 | 69.08 | -0.84 | 24.70 | -29.49 |
| | Burundi | 36.27 | 37.58 | 49.44 | 35.00 | 3.60 | 31.56 | -29.20 |
| | Rest of Africa | 869.97 | 1111.54 | 1394.60 | 1567.19 | 27.77 | 25.47 | 12.38 |
| | EU | 1622.45 | 1867.16 | 2065.83 | 2531.65 | 15.08 | 10.64 | 22.55 |
| | UAE | 464.59 | 611.41 | 885.03 | 1144.51 | 31.60 | 44.75 | 29.32 |
| | China | 135.25 | 216.99 | 320.99 | 433.78 | 60.44 | 47.93 | 35.14 |
| | USA | 227.69 | 408.66 | 791.49 | 634.38 | 79.48 | 93.68 | -19.85 |
| | JAPAN | 263.45 | 325.31 | 330.32 | 425.35 | 23.48 | 1.54 | 28.77 |
| | INDIA | 236.02 | 346.58 | 379.15 | 576.24 | 46.85 | 9.40 | 51.98 |
| | Rest of World | 1731.98 | 1953.27 | 2093.82 | 2599.24 | 12.78 | 7.20 | 24.14 |
| | Total Trade | 6297.78 | 7698.09 | 9299.30 | 10734.08 | 22.23 | 20.80 | 15.43 |

Table 1b: Total Trade of Rwanda and Burundi with the rest of the world, 2003-2006 (US\$ million)

| | | | | | | | % change | |
|---------------|----------------------|--------|--------|--------|--------|--------|----------|--------|
| Partner State | Country/Region | 2003 | 2004 | 2005 | 2006 | 2004 | 2005 | 2006 |
| Rwanda | Burundi | 1.44 | 2.06 | 2.42 | 4.39 | 43.12 | 17.63 | 81.55 |
| | Kenya | 50.18 | 62.57 | 82.50 | 99.34 | 24.70 | 31.86 | 20.41 |
| | Tanzania | 9.57 | 17.31 | 8.25 | 9.18 | 80.89 | -52.36 | 11.25 |
| | Uganda | 27.72 | 61.82 | 40.78 | 63.50 | 123.00 | -34.02 | 55.70 |
| | Rest of Africa | 23.74 | 30.23 | 42.18 | 44.54 | 27.37 | 39.50 | 5.60 |
| | EU | 74.95 | 86.67 | 200.27 | 170.03 | 15.64 | 131.08 | -15.10 |
| | United Arab Emerates | 12.44 | 17.88 | 28.00 | 33.67 | 43.71 | 56.58 | 20.23 |
| | China | 10.87 | 13.39 | 20.12 | 25.44 | 23.18 | 50.34 | 26.42 |
| | USA | 2.82 | 17.36 | 17.21 | 21.23 | 515.81 | -0.91 | 23.38 |
| | Japan | 23.71 | 18.37 | 19.85 | 20.30 | -22.51 | 8.06 | 2.24 |
| | India | 11.65 | 12.97 | 19.29 | 23.77 | 11.29 | 48.77 | 23.23 |
| | Rest of the World | 61.01 | 68.79 | 92.29 | 114.07 | 12.76 | 34.15 | 23.60 |
| | Total Trade | 310.09 | 409.42 | 573.16 | 629.46 | 32.03 | 39.99 | 9.82 |
| Burundi | Kenya | 22.51 | 27.50 | 34.05 | 35.44 | 22.18 | 23.80 | 4.08 |
| | Uganda | 9.25 | 11.04 | 11.37 | 16.92 | 19.41 | 2.97 | 48.78 |
| | Tanzania | 18.38 | 14.90 | 12.88 | 7.58 | -18.95 | -13.52 | -41.14 |
| | Rwanda | 0.73 | 0.73 | 0.90 | 1.03 | -0.26 | 22.40 | 14.90 |
| | Rest of Africa | 18.11 | 17.58 | 29.01 | 32.50 | -2.95 | 65.03 | 12.04 |
| | EU | 49.84 | 58.14 | 96.46 | 134.86 | 16.65 | 65.91 | 39.81 |
| | UAE | 1.45 | 0.42 | 9.92 | 54.29 | -70.72 | 2242.43 | 447.53 |
| | China | 6.53 | 6.35 | 11.83 | 18.77 | -2.76 | 86.38 | 58.65 |
| | USA | 3.32 | 1.90 | 6.89 | 9.96 | -42.79 | 262.42 | 44.61 |
| | Japan | 6.81 | 10.54 | 18.31 | 33.37 | 54.69 | 73.76 | 82.27 |
| | India | 6.86 | 9.15 | 10.46 | 14.81 | 33.46 | 14.36 | 41.57 |
| | Rest of the world | 28.55 | 32.50 | 49.53 | 79.49 | 13.81 | 52.42 | 60.47 |
| | Total Trade | 154.87 | 173.80 | 263.23 | 407.19 | 12.22 | 51.46 | 54.69 |

Table 2a: Total EAC Trade by country and Regional blocs, 2003-2006 (US \$ Million)

| SADC 544.74 725.23 907.99 840.68 33.13 25.20 -7.41 Rest Of Africa 57.83 64.32 78.38 206.72 11.23 21.87 163.73 EU 1071.00 1218.79 1415.20 1776.02 13.80 16.12 25.50 o/w United Kingdom 551.45 648.37 650.63 755.63 17.57 0.35 16.14 USA 227.69 408.66 791.49 634.38 79.48 93.68 -19.85 | | | | | | | | % Change | |
|--|----------|--------------------|---------|---------|---------|---------|--------|----------|--------|
| Tanzania | | Country/Region | 2003 | 2004 | 2005 | 2006 | 2004 | 2005 | 2006 |
| Total EAC | Uganda | Kenya | 435.76 | 476.10 | 593.12 | 488.97 | 9.26 | 24.58 | -17.56 |
| COMESA | | Tanzania | 16.62 | 27.93 | 45.54 | 42.46 | 68.06 | 63.02 | -6.76 |
| Olw Rwanda 21.34 25.32 21.30 31.01 18.66 -15.88 45.60 Olw Burundi 10.10 18.18 36.25 20.57 80.03 99.36 43.26 ECOWAS 1.51 2.20 3.10 2.04 45.60 40.55 34.16 SADC 158.13 208.12 248.41 248.97 31.61 19.36 0.23 Rest Of Africa 16.31 16.62 13.36 12.85 1.92 -19.63 -3.82 EU 404.46 498.33 644.79 744.96 23.21 29.39 15.54 olw United Kingdom 120.29 1113.66 126.24 153.98 -5.35 10.87 21.98 USA 90.82 118.57 94.56 103.93 30.55 -20.25 9.91 10.54 10.55 | | Total EAC | 452.38 | 504.03 | 638.66 | 531.42 | 11.42 | 26.71 | -16.79 |
| O/W Burundi | | COMESA | 85.06 | 136.20 | 221.52 | 245.48 | 60.11 | 62.65 | 10.82 |
| ECOWAS | | o/w Rwanda | 21.34 | 25.32 | 21.30 | 31.01 | 18.66 | -15.88 | 45.60 |
| SADC 158.13 208.12 248.41 248.97 31.61 19.36 0.23 | | o/w Burundi | 10.10 | 18.18 | 36.25 | 20.57 | 80.03 | 99.36 | -43.26 |
| Rest Of Africa | | ECOWAS | 1.51 | 2.20 | 3.10 | 2.04 | 45.60 | 40.55 | -34.16 |
| EU | | SADC | 158.13 | 208.12 | 248.41 | 248.97 | 31.61 | 19.36 | 0.23 |
| o/w United Kingdom 120.29 113.86 126.24 153.98 -5.35 10.87 21.98 USA 90.82 118.57 94.56 103.93 30.55 -20.25 9.91 Rest of the World 729.50 907.46 1096.55 1724.04 24.40 20.84 57.22 Tanzania Kenya 202.30 217.90 262.71 318.96 7.71 20.56 21.41 Uganda 57.04 63.39 55.18 49.99 11.13 -12.95 -1.10 Total EAC 259.34 281.29 317.89 368.04 8.46 13.01 15.78 COMESA 141.05 175.22 201.96 277.38 24.22 15.26 37.34 o/w Rwanda 6.38 7.84 6.95 5.71 22.82 -11.25 -17.84 o/w Burundi 8.83 13.40 12.93 37.99 51.75 -3.54 193.79 ECOWAS 8.20 7.74 5.73 29.75 | | Rest Of Africa | 16.31 | 16.62 | 13.36 | 12.85 | 1.92 | -19.63 | -3.82 |
| USA | | EU | 404.46 | 498.33 | 644.79 | 744.96 | 23.21 | 29.39 | 15.54 |
| Rest of the World 729.50 907.46 1096.55 1724.04 24.40 20.84 57.22 | | o/w United Kingdom | 120.29 | 113.86 | 126.24 | 153.98 | -5.35 | 10.87 | 21.98 |
| Tanzania Kenya | | USA | 90.82 | 118.57 | 94.56 | 103.93 | 30.55 | -20.25 | 9.91 |
| Uganda | | Rest of the World | 729.50 | 907.46 | 1096.55 | 1724.04 | 24.40 | 20.84 | 57.22 |
| Total EAC 259.34 281.29 317.89 368.04 8.46 13.01 15.78 COMESA 141.05 175.22 201.96 277.38 24.22 15.26 37.34 o/w Rwanda 6.38 7.84 6.95 5.71 22.82 -11.25 -17.84 o/w Burundi 8.83 13.40 12.93 37.99 51.75 -3.54 193.79 ECOWAS 8.20 7.74 5.73 29.75 -5.53 -25.93 418.82 SADC 460.40 575.85 830.40 1044.01 25.08 44.21 25.72 Rest of Africa 4.30 3.01 14.18 34.34 -30.09 371.45 142.14 EU 1093.76 1152.90 1022.71 1167.74 5.41 -111.29 14.18 o/w United Kingdom 501.45 588.84 257.67 228.16 17.43 -56.24 -11.45 USA 91.45 91.76 118.29 146.60 0.34 28.90 23.94 23.94 Rest of the World 1500.22 1719.89 2305.31 3528.15 14.64 34.04 53.04 Sa.04 Sa.04 | Tanzania | Kenya | 202.30 | 217.90 | 262.71 | 318.96 | 7.71 | 20.56 | 21.41 |
| COMESA | | Uganda | 57.04 | 63.39 | 55.18 | 49.09 | 11.13 | -12.95 | -11.04 |
| o/w Rwanda 6.38 7.84 6.95 5.71 22.82 -11.25 -17.84 o/w Burundi 8.83 13.40 12.93 37.99 51.75 -3.54 193.79 ECOWAS 8.20 7.74 5.73 29.75 -5.53 -25.93 418.82 SADC 460.40 575.85 830.40 1044.01 25.08 44.21 25.72 Rest of Africa 4.30 3.01 14.18 34.34 -30.09 371.45 142.14 EU 1093.76 1152.90 1022.71 1167.74 5.41 -11.29 14.18 o/w United Kingdom 501.45 588.84 257.67 228.16 17.43 -56.24 -11.45 USA 91.45 91.76 118.29 146.60 0.34 28.90 23.94 Rest of the World 1500.22 1719.89 2305.31 3528.15 14.64 34.04 53.04 Tanzania 212.38 254.33 305.59 316.60 19.75 <td></td> <td>Total EAC</td> <td>259.34</td> <td>281.29</td> <td>317.89</td> <td>368.04</td> <td>8.46</td> <td>13.01</td> <td>15.78</td> | | Total EAC | 259.34 | 281.29 | 317.89 | 368.04 | 8.46 | 13.01 | 15.78 |
| No Burundi 8.83 13.40 12.93 37.99 51.75 -3.54 193.79 | | COMESA | 141.05 | 175.22 | 201.96 | 277.38 | 24.22 | 15.26 | 37.34 |
| ECOWAS 8.20 7.74 5.73 29.75 -5.53 -25.93 418.82 SADC 460.40 575.85 830.40 1044.01 25.08 44.21 25.72 Rest of Africa 4.30 3.01 14.18 34.34 -30.09 371.45 142.14 EU 1093.76 1152.90 1022.71 1167.74 5.41 -11.29 14.18 O/w United Kingdom 501.45 588.84 257.67 228.16 17.43 -56.24 -11.45 USA 91.45 91.76 118.29 146.60 0.34 28.90 23.94 Rest of the World 1500.22 1719.89 2305.31 3528.15 14.64 34.04 53.04 Kenya Uganda 418.50 486.70 585.07 401.06 16.30 20.21 -31.45 Tanzania 212.38 254.33 305.59 316.60 19.75 20.16 3.60 Total EAC 598.35 700.31 831.20 640.9 | | o/w Rwanda | 6.38 | 7.84 | 6.95 | 5.71 | 22.82 | -11.25 | -17.84 |
| SADC 460.40 575.85 830.40 1044.01 25.08 44.21 25.72 Rest of Africa 4.30 3.01 14.18 34.34 -30.09 371.45 142.14 EU 1093.76 1152.90 1022.71 1167.74 5.41 -11.29 14.18 o/w United Kingdom 501.45 588.84 257.67 228.16 17.43 -56.24 -11.45 USA 91.45 91.76 118.29 146.60 0.34 28.90 23.94 Rest of the World 1500.22 1719.89 2305.31 3528.15 14.64 34.04 53.04 Kenya Uganda 418.50 486.70 585.07 401.06 16.30 20.21 -31.45 Tanzania 212.38 254.33 305.59 316.60 19.75 20.16 3.60 Total EAC 598.35 700.31 831.20 640.97 17.04 18.69 -22.89 COMESA 565.45 653.48 813.38 | | o/w Burundi | 8.83 | 13.40 | 12.93 | 37.99 | 51.75 | -3.54 | 193.79 |
| Rest of Africa 4.30 3.01 14.18 34.34 -30.09 371.45 142.14 EU 1093.76 1152.90 1022.71 1167.74 5.41 -11.29 14.18 o/w United Kingdom 501.45 588.84 257.67 228.16 17.43 -56.24 -11.45 USA 91.45 91.76 118.29 146.60 0.34 28.90 23.94 Rest of the World 1500.22 1719.89 2305.31 3528.15 14.64 34.04 53.04 Kenya Uganda 418.50 486.70 585.07 401.06 16.30 20.21 -31.45 Tanzania 212.38 254.33 305.59 316.60 19.75 20.16 3.60 Total EAC 598.35 700.31 831.20 640.97 17.04 18.69 -22.89 COMESA 565.45 653.48 813.38 894.94 15.57 24.47 10.03 o/w Burundi 36.27 37.58 49.44 </td <td></td> <td>ECOWAS</td> <td>8.20</td> <td>7.74</td> <td>5.73</td> <td>29.75</td> <td>-5.53</td> <td>-25.93</td> <td>418.82</td> | | ECOWAS | 8.20 | 7.74 | 5.73 | 29.75 | -5.53 | -25.93 | 418.82 |
| EU 1093.76 1152.90 1022.71 1167.74 5.41 -11.29 14.18 o/w United Kingdom 501.45 588.84 257.67 228.16 17.43 -56.24 -11.45 USA 91.45 91.76 118.29 146.60 0.34 28.90 23.94 Rest of the World 1500.22 1719.89 2305.31 3528.15 14.64 34.04 53.04 Kenya Uganda 418.50 486.70 585.07 401.06 16.30 20.21 -31.45 Tanzania 212.38 254.33 305.59 316.60 19.75 20.16 3.60 Total EAC 598.35 700.31 831.20 640.97 17.04 18.69 -22.89 COMESA 565.45 653.48 813.38 894.94 15.57 24.47 10.03 o/w Burundi 36.27 37.58 49.44 35.00 3.60 31.56 -29.20 ECOWAS 29.83 35.07 37.39 | | SADC | 460.40 | 575.85 | 830.40 | 1044.01 | 25.08 | 44.21 | 25.72 |
| o/w United Kingdom 501.45 588.84 257.67 228.16 17.43 -56.24 -11.45 USA 91.45 91.76 118.29 146.60 0.34 28.90 23.94 Rest of the World 1500.22 1719.89 2305.31 3528.15 14.64 34.04 53.04 Kenya Uganda 418.50 486.70 585.07 401.06 16.30 20.21 -31.45 Tanzania 212.38 254.33 305.59 316.60 19.75 20.16 3.60 Total EAC 598.35 700.31 831.20 640.97 17.04 18.69 -22.89 COMESA 565.45 653.48 813.38 894.94 15.57 24.47 10.03 o/w Rwanda 79.23 78.57 97.97 69.08 -0.84 24.70 -29.49 o/w Burundi 36.27 37.58 49.44 35.00 3.60 31.56 -29.20 ECOWAS 29.83 35.07 37.39 | | Rest of Africa | 4.30 | 3.01 | 14.18 | 34.34 | -30.09 | 371.45 | 142.14 |
| Wish 91.45 91.76 118.29 146.60 0.34 28.90 23.94 Rest of the World 1500.22 1719.89 2305.31 3528.15 14.64 34.04 53.04 Kenya Uganda 418.50 486.70 585.07 401.06 16.30 20.21 -31.45 Tanzania 212.38 254.33 305.59 316.60 19.75 20.16 3.60 Total EAC 598.35 700.31 831.20 640.97 17.04 18.69 -22.89 COMESA 565.45 653.48 813.38 894.94 15.57 24.47 10.03 o/w Rwanda 79.23 78.57 97.97 69.08 -0.84 24.70 -29.49 o/w Burundi 36.27 37.58 49.44 35.00 3.60 31.56 -29.20 ECOWAS 29.83 35.07 37.39 47.38 17.57 6.61 26.73 SADC 544.74 725.23 907.99 840.68 < | | EU | 1093.76 | 1152.90 | 1022.71 | 1167.74 | 5.41 | -11.29 | 14.18 |
| Kenya Rest of the World 1500.22 1719.89 2305.31 3528.15 14.64 34.04 53.04 Kenya Uganda 418.50 486.70 585.07 401.06 16.30 20.21 -31.45 Tanzania 212.38 254.33 305.59 316.60 19.75 20.16 3.60 Total EAC 598.35 700.31 831.20 640.97 17.04 18.69 -22.89 COMESA 565.45 653.48 813.38 894.94 15.57 24.47 10.03 o/w Rwanda 79.23 78.57 97.97 69.08 -0.84 24.70 -29.49 o/w Burundi 36.27 37.58 49.44 35.00 3.60 31.56 -29.20 ECOWAS 29.83 35.07 37.39 47.38 17.57 6.61 26.73 SADC 544.74 725.23 907.99 840.68 33.13 25.20 -7.41 Rest Of Africa 57.83 64.32 78.38 | | o/w United Kingdom | 501.45 | 588.84 | 257.67 | 228.16 | 17.43 | -56.24 | -11.45 |
| Kenya Uganda 418.50 486.70 585.07 401.06 16.30 20.21 -31.45 Tanzania 212.38 254.33 305.59 316.60 19.75 20.16 3.60 Total EAC 598.35 700.31 831.20 640.97 17.04 18.69 -22.89 COMESA 565.45 653.48 813.38 894.94 15.57 24.47 10.03 o/w Rwanda 79.23 78.57 97.97 69.08 -0.84 24.70 -29.49 o/w Burundi 36.27 37.58 49.44 35.00 3.60 31.56 -29.20 ECOWAS 29.83 35.07 37.39 47.38 17.57 6.61 26.73 SADC 544.74 725.23 907.99 840.68 33.13 25.20 -7.41 Rest Of Africa 57.83 64.32 78.38 206.72 11.23 21.87 163.73 EU 1071.00 1218.79 1415.20 1776.02 1 | | USA | 91.45 | 91.76 | 118.29 | 146.60 | 0.34 | 28.90 | 23.94 |
| Tanzania 212.38 254.33 305.59 316.60 19.75 20.16 3.60 Total EAC 598.35 700.31 831.20 640.97 17.04 18.69 -22.89 COMESA 565.45 653.48 813.38 894.94 15.57 24.47 10.03 o/w Rwanda 79.23 78.57 97.97 69.08 -0.84 24.70 -29.49 o/w Burundi 36.27 37.58 49.44 35.00 3.60 31.56 -29.20 ECOWAS 29.83 35.07 37.39 47.38 17.57 6.61 26.73 SADC 544.74 725.23 907.99 840.68 33.13 25.20 -7.41 Rest Of Africa 57.83 64.32 78.38 206.72 11.23 21.87 163.73 EU 1071.00 1218.79 1415.20 1776.02 13.80 16.12 25.50 o/w United Kingdom 551.45 648.37 650.63 755.63 17.57 | | Rest of the World | 1500.22 | 1719.89 | 2305.31 | 3528.15 | 14.64 | 34.04 | 53.04 |
| Total EAC 598.35 700.31 831.20 640.97 17.04 18.69 -22.89 COMESA 565.45 653.48 813.38 894.94 15.57 24.47 10.03 o/w Rwanda 79.23 78.57 97.97 69.08 -0.84 24.70 -29.49 o/w Burundi 36.27 37.58 49.44 35.00 3.60 31.56 -29.20 ECOWAS 29.83 35.07 37.39 47.38 17.57 6.61 26.73 SADC 544.74 725.23 907.99 840.68 33.13 25.20 -7.41 Rest Of Africa 57.83 64.32 78.38 206.72 11.23 21.87 163.73 EU 1071.00 1218.79 1415.20 1776.02 13.80 16.12 25.50 o/w United Kingdom 551.45 648.37 650.63 755.63 17.57 0.35 16.14 USA 227.69 408.66 791.49 634.38 79.48 | Kenya | Uganda | 418.50 | 486.70 | 585.07 | 401.06 | 16.30 | 20.21 | -31.45 |
| COMESA 565.45 653.48 813.38 894.94 15.57 24.47 10.03 o/w Rwanda 79.23 78.57 97.97 69.08 -0.84 24.70 -29.49 o/w Burundi 36.27 37.58 49.44 35.00 3.60 31.56 -29.20 ECOWAS 29.83 35.07 37.39 47.38 17.57 6.61 26.73 SADC 544.74 725.23 907.99 840.68 33.13 25.20 -7.41 Rest Of Africa 57.83 64.32 78.38 206.72 11.23 21.87 163.73 EU 1071.00 1218.79 1415.20 1776.02 13.80 16.12 25.50 o/w United Kingdom 551.45 648.37 650.63 755.63 17.57 0.35 16.14 USA 227.69 408.66 791.49 634.38 79.48 93.68 -19.85 | | Tanzania | 212.38 | 254.33 | 305.59 | 316.60 | 19.75 | 20.16 | 3.60 |
| o/w Rwanda 79.23 78.57 97.97 69.08 -0.84 24.70 -29.49 o/w Burundi 36.27 37.58 49.44 35.00 3.60 31.56 -29.20 ECOWAS 29.83 35.07 37.39 47.38 17.57 6.61 26.73 SADC 544.74 725.23 907.99 840.68 33.13 25.20 -7.41 Rest Of Africa 57.83 64.32 78.38 206.72 11.23 21.87 163.73 EU 1071.00 1218.79 1415.20 1776.02 13.80 16.12 25.50 o/w United Kingdom 551.45 648.37 650.63 755.63 17.57 0.35 16.14 USA 227.69 408.66 791.49 634.38 79.48 93.68 -19.85 | | Total EAC | 598.35 | 700.31 | 831.20 | 640.97 | 17.04 | 18.69 | -22.89 |
| o/w Burundi 36.27 37.58 49.44 35.00 3.60 31.56 -29.20 ECOWAS 29.83 35.07 37.39 47.38 17.57 6.61 26.73 SADC 544.74 725.23 907.99 840.68 33.13 25.20 -7.41 Rest Of Africa 57.83 64.32 78.38 206.72 11.23 21.87 163.73 EU 1071.00 1218.79 1415.20 1776.02 13.80 16.12 25.50 o/w United Kingdom 551.45 648.37 650.63 755.63 17.57 0.35 16.14 USA 227.69 408.66 791.49 634.38 79.48 93.68 -19.85 | | COMESA | 565.45 | 653.48 | 813.38 | 894.94 | 15.57 | 24.47 | 10.03 |
| ECOWAS 29.83 35.07 37.39 47.38 17.57 6.61 26.73 SADC 544.74 725.23 907.99 840.68 33.13 25.20 -7.41 Rest Of Africa 57.83 64.32 78.38 206.72 11.23 21.87 163.73 EU 1071.00 1218.79 1415.20 1776.02 13.80 16.12 25.50 o/w United Kingdom 551.45 648.37 650.63 755.63 17.57 0.35 16.14 USA 227.69 408.66 791.49 634.38 79.48 93.68 -19.85 | | o/w Rwanda | 79.23 | 78.57 | 97.97 | 69.08 | -0.84 | 24.70 | -29.49 |
| ECOWAS 29.83 35.07 37.39 47.38 17.57 6.61 26.73 SADC 544.74 725.23 907.99 840.68 33.13 25.20 -7.41 Rest Of Africa 57.83 64.32 78.38 206.72 11.23 21.87 163.73 EU 1071.00 1218.79 1415.20 1776.02 13.80 16.12 25.50 o/w United Kingdom 551.45 648.37 650.63 755.63 17.57 0.35 16.14 USA 227.69 408.66 791.49 634.38 79.48 93.68 -19.85 | | o/w Burundi | 36.27 | 37.58 | 49.44 | 35.00 | 3.60 | 31.56 | -29.20 |
| SADC 544.74 725.23 907.99 840.68 33.13 25.20 -7.41 Rest Of Africa 57.83 64.32 78.38 206.72 11.23 21.87 163.73 EU 1071.00 1218.79 1415.20 1776.02 13.80 16.12 25.50 o/w United Kingdom 551.45 648.37 650.63 755.63 17.57 0.35 16.14 USA 227.69 408.66 791.49 634.38 79.48 93.68 -19.85 | | ECOWAS | 29.83 | 35.07 | 37.39 | 47.38 | 17.57 | 6.61 | 26.73 |
| Rest Of Africa 57.83 64.32 78.38 206.72 11.23 21.87 163.73 EU 1071.00 1218.79 1415.20 1776.02 13.80 16.12 25.50 o/w United Kingdom 551.45 648.37 650.63 755.63 17.57 0.35 16.14 USA 227.69 408.66 791.49 634.38 79.48 93.68 -19.85 | | | 1 | | | | | | -7.41 |
| EU 1071.00 1218.79 1415.20 1776.02 13.80 16.12 25.50 o/w United Kingdom 551.45 648.37 650.63 755.63 17.57 0.35 16.14 USA 227.69 408.66 791.49 634.38 79.48 93.68 -19.85 | | Rest Of Africa | -1 | | | | | | |
| o/w United Kingdom 551.45 648.37 650.63 755.63 17.57 0.35 16.14 USA 227.69 408.66 791.49 634.38 79.48 93.68 -19.85 | | EU | | • | | | | | |
| USA 227.69 408.66 791.49 634.38 79.48 93.68 -19.85 | | o/w United Kingdom | -1 | • | | | | | |
| | | | | | | | | | |
| | | Rest of the World | 2831.29 | 3484.05 | 4009.31 | 5179.12 | 23.06 | 15.08 | 29.18 |

Notes:
(1) COMESA excludes Kenya and Uganda
(2) SADC excludes Tanzania
(3) COMESA and SADC have overlapping membership

Table 2b: Total Trade of Rwanda and Burundi by country and Regional blocs, 2003-2006 (US\$ Million)

| | | | | | | | % Change | |
|---------------|--------------------|-------|--------|--------|--------|--------|----------|--------|
| Partner State | Country/Region | 2003 | 2004 | 2005 | 2006 | 2004 | 2005 | 2006 |
| Rwanda | Kenya | 50.18 | 62.57 | 82.50 | 99.34 | 24.70 | 31.86 | 20.41 |
| | Tanzania | 9.57 | 17.31 | 8.25 | 9.18 | 80.89 | -52.36 | 11.25 |
| | Uganda | 27.72 | 61.82 | 40.78 | 63.50 | 123.00 | -34.02 | 55.70 |
| | Total EAC | 87.47 | 141.70 | 131.53 | 172.02 | 62.00 | -7.17 | 30.78 |
| | COMESA | 10.50 | 16.51 | 20.86 | 30.96 | 57.17 | 26.36 | 48.39 |
| | o/w Burundi | 1.44 | 2.06 | 2.42 | 4.39 | 43.12 | 17.63 | 81.55 |
| | ECOWAS | 0.63 | 0.80 | 1.06 | 2.28 | 27.85 | 32.14 | 114.46 |
| | SADC | 20.17 | 20.97 | 31.59 | 29.32 | 3.97 | 50.63 | -7.20 |
| | Rest of Africa | 0.38 | 0.50 | 1.59 | 0.62 | 31.40 | 216.61 | -60.83 |
| | EU | 66.38 | 72.86 | 200.27 | 170.04 | 9.75 | 174.88 | -15.09 |
| | o/w United Kingdom | 8.56 | 13.81 | 39.28 | 37.70 | 61.31 | 184.43 | -4.03 |
| | USA | 2.82 | 17.36 | 17.21 | 21.23 | 515.81 | -0.91 | 23.38 |
| | Rest of the World | 61.27 | 69.02 | 179.56 | 217.23 | 12.65 | 160.16 | 20.98 |
| Burundi | Kenya | 22.51 | 27.50 | 34.05 | 35.44 | 22.18 | 23.80 | 4.08 |
| | Uganda | 9.25 | 11.04 | 11.37 | 16.92 | 19.41 | 2.97 | 48.78 |
| | Tanzania | 18.38 | 14.90 | 12.88 | 7.58 | -18.95 | -13.52 | -41.14 |
| | Total EAC | 50.87 | 54.17 | 59.20 | 60.97 | 6.49 | 9.27 | 2.99 |
| | COMESA | 2.92 | 7.79 | 6.28 | 4.35 | 167.25 | -19.47 | -30.66 |
| | o/w Rwanda | 0.73 | 0.73 | 0.90 | 1.03 | -0.26 | 22.40 | 14.90 |
| | ECOWAS | 0.00 | 0.00 | 0.00 | 0.00 | - | - | - |
| | SADC | 14.70 | 13.67 | 26.10 | 23.47 | -7.04 | 90.93 | -10.06 |
| | Rest of Africa | 3.41 | 3.91 | 2.91 | 9.01 | 14.70 | -25.58 | 209.49 |
| | EU | 49.84 | 58.14 | 96.46 | 134.86 | 16.65 | 65.91 | 39.81 |
| | o/w United Kingdom | 1.21 | 1.62 | 6.28 | 19.79 | 33.26 | 288.93 | 215.06 |
| | USA | 3.32 | 1.90 | 6.89 | 9.96 | -42.79 | 262.42 | 44.61 |
| | Rest of the world | 34.64 | 44.07 | 75.76 | 191.76 | 27.21 | 71.92 | 153.12 |

Source: National Statistical Offices, Central Banks and Revenue Authorities of Partner States Notes:

⁽¹⁾ COMESA excludes Kenya and Uganda

⁽²⁾ SADC excludes Tanzania

⁽³⁾ COMESA and SADC have overlapping membership

Table 3a: Imports by Country /Region of origin, 2003-2006 (US \$ Million)

| | | | | | | | % change | |
|---------------|---|---------|---------|---------|---------|--------|----------|---------|
| Partner State | Country/Region | 2003 | 2004 | 2005 | 2006 | 2004 | 2005 | 2006 |
| Uganda | Kenya | 357.33 | 399.20 | 520.69 | 400.96 | 11.72 | 30.43 | -22.99 |
| | Tanzania | 10.79 | 15.78 | 30.09 | 28.71 | 46.25 | 90.71 | -4.60 |
| | Total EAC | 368.12 | 414.98 | 550.78 | 429.67 | 12.73 | 32.73 | -21.99 |
| | COMESA | 21.51 | 35.08 | 44.61 | 49.62 | 63.09 | 27.18 | 11.22 |
| | o/w Rwanda | 0.54 | 0.64 | 0.50 | 0.49 | 18.92 | -21.78 | -2.04 |
| | o/w Burundi | 0.03 | 0.07 | 0.16 | 0.02 | 179.63 | 130.17 | -89.45 |
| | ECOWAS | 0.98 | 1.50 | 1.84 | 1.06 | 53.65 | 22.42 | -42.36 |
| | SADC | 113.72 | 166.80 | 172.48 | 189.82 | 46.68 | 3.40 | 10.06 |
| | Rest Of Africa | 0.72 | 0.95 | 1.34 | 0.91 | 32.37 | 41.99 | -32.24 |
| | EU | 258.24 | 314.03 | 386.90 | 481.21 | 21.60 | 23.20 | 24.38 |
| | o/w United Kingdom | 86.41 | 84.42 | 99.41 | 124.02 | -2.30 | 17.75 | 24.76 |
| | USA | 78.13 | 103.39 | 78.14 | 89.72 | 32.33 | -24.42 | 14.81 |
| | UAE | 80.42 | 84.88 | 136.70 | 325.25 | 5.55 | 61.05 | 137.93 |
| | India | 102.16 | 121.77 | 131.81 | 208.99 | 19.20 | 8.25 | 58.55 |
| | China | 70.25 | 103.09 | 109.22 | 138.26 | 46.75 | 5.94 | 26.59 |
| | Japan | 90.36 | 121.98 | 146.55 | 174.47 | 35.00 | 20.14 | 19.05 |
| | Rest of world | 204.87 | 282.76 | 321.98 | 500.14 | 38.02 | 13.87 | 55.33 |
| Tanzania | Kenya | 117.79 | 127.82 | 169.46 | 215.23 | 8.52 | 32.57 | 27.01 |
| | Uganda | 8.31 | 7.80 | 6.46 | 5.40 | -6.17 | -17.23 | -16.32 |
| | Total EAC | 126.10 | 135.62 | 175.92 | 220.63 | 7.55 | 29.71 | 25.42 |
| | COMESA | 34.06 | 51.79 | 56.98 | 94.74 | 52.04 | 10.02 | 66.28 |
| | o/w Rwanda | 0.81 | 0.12 | 0.03 | 0.15 | -85.51 | -75.09 | 424.77 |
| | o/w Burundi | 0.33 | 0.02 | 0.31 | 0.01 | -95.04 | 1791.90 | -97.59 |
| | ECOWAS | 3.91 | 6.10 | 2.56 | 4.27 | 55.88 | -58.02 | 66.81 |
| | SADC | 332.30 | 359.65 | 419.94 | 633.14 | 8.23 | 16.76 | 50.77 |
| | Rest Of Africa | 0.78 | 0.41 | 0.48 | 22.91 | -47.32 | 17.57 | 4645.13 |
| | EU | 439.85 | 485.79 | 598.39 | 778.98 | 10.44 | 23.18 | 30.18 |
| | o/w United Kingdom | 109.60 | 115.68 | 125.38 | 159.51 | 5.55 | 8.38 | 27.23 |
| | USA | 79.93 | 76.52 | 100.22 | 124.04 | -4.27 | 30.97 | 23.76 |
| | UAE | 148.44 | 186.84 | 204.35 | 502.41 | 25.87 | 9.37 | 145.86 |
| | India | 169.60 | 199.29 | 179.70 | 241.35 | 17.50 | -9.83 | 34.31 |
| | China | 117.64 | 162.74 | 203.06 | 309.77 | 38.33 | 24.78 | 52.55 |
| | Japan | 171.89 | 175.56 | 180.90 | 259.36 | 2.14 | 3.04 | 43.37 |
| | Rest of world | 613.12 | 615.28 | 961.27 | 1404.30 | 0.35 | 56.23 | 46.09 |
| Kenya | Uganda | 14.51 | 14.00 | 18.48 | 13.95 | -3.55 | 31.97 | -24.52 |
| y | Tanzania | 18.01 | 26.71 | 40.98 | 62.74 | 48.31 | 53.43 | 53.10 |
| | TOTAL EAC | 32.52 | 40.71 | 59.46 | 76.69 | 25.17 | 46.05 | 28.98 |
| | COMESA | 146.48 | 173.72 | 185.88 | 230.84 | 18.60 | 7.00 | 24.19 |
| | o/w Rwanda | 0.06 | 0.21 | 1.53 | 2.92 | 234.43 | 640.59 | 90.74 |
| | o/w Burundi | 0.03 | 0.04 | 0.26 | 4.70 | 13.67 | 623.49 | 1687.46 |
| | ECOWAS | 4.43 | 4.89 | 5.20 | 5.12 | 10.50 | 6.41 | -1.57 |
| | SADC | 388.54 | 532.90 | 660.21 | 586.78 | 37.15 | 23.89 | -11.12 |
| | Rest of Africa | 3.52 | 9.11 | 2.91 | 87.68 | 158.81 | -68.01 | 2910.25 |
| | EU | 656.93 | 781.27 | 896.59 | 1236.65 | 18.93 | 14.76 | 37.93 |
| | o/w United Kingdom | 267.99 | 360.69 | 335.85 | 375.06 | 34.59 | -6.89 | 11.68 |
| | USA | 190.86 | 184.68 | 563.31 | 343.01 | -3.24 | 205.02 | -39.11 |
| | UAE | 437.05 | 580.47 | 831.14 | 1075.27 | 32.82 | 43.18 | 29.37 |
| | India | 203.01 | 293.93 | 326.01 | 524.00 | 44.79 | 10.91 | 60.73 |
| | | | | | | | | |
| | China | 128.51 | 205.41 | 304.03 | 412.22 | 59.85 | 48.01 | 35.59 |
| | Japan Deat of World | 247.45 | 305.11 | 305.34 | 407.87 | 23.30 | 0.08 | 33.58 |
| | Rest of World ratistical Offices and Revenue Authoriti | 1248.94 | 1440.93 | 1484.98 | 1974.48 | 15.37 | 3.06 | 32.96 |

Source: National Statistical Offices and Revenue Authorities of Partner States Notes:

1) COMESA excludes Kenya and Uganda
(2) SADC excludes Tanzania
(3) COMESA and SADC have overlapping membership

Table 3b: Imports of Rwanda and Burundi by Country /Region of origin, 2003-2006 (US\$ million)

| | | | | | | | % change | |
|---------------|----------------------|-------|-------|--------|--------|--------|----------|--------|
| Partner State | Country/Region | 2003 | 2004 | 2005 | 2006 | 2004 | 2005 | 2006 |
| Rwanda | Kenya | 29.51 | 38.85 | 49.92 | 69.45 | 31.64 | 28.49 | 39.13 |
| | Tanzania | 5.51 | 5.15 | 8.01 | 8.31 | -6.58 | 55.60 | 3.74 |
| | Uganda | 14.08 | 23.36 | 39.01 | 61.64 | 65.84 | 67.01 | 58.00 |
| | COMESA | 6.56 | 12.78 | 13.59 | 19.71 | 94.89 | 6.34 | 45.04 |
| | o/w Burundi | 0.20 | 0.50 | 0.26 | 0.37 | 145.80 | -47.30 | 39.23 |
| | ECOWAS | 0.62 | 0.75 | 0.78 | 2.23 | 20.25 | 4.87 | 185.67 |
| | SADC | 17.37 | 17.80 | 26.21 | 22.44 | 2.49 | 47.24 | -14.41 |
| | Rest of Africa | 0.24 | 0.35 | 1.31 | 0.48 | 50.02 | 268.77 | -62.96 |
| | EU | 65.04 | 68.52 | 108.70 | 113.97 | 5.35 | 58.65 | 4.84 |
| | o/w United Kingdom | 5.48 | 6.34 | 10.75 | 8.37 | 15.69 | 69.55 | -22.16 |
| | USA | 2.76 | 16.79 | 14.33 | 16.10 | 509.27 | -14.64 | 12.30 |
| | United Arab Emirates | 12.41 | 17.70 | 27.97 | 33.51 | 42.56 | 58.06 | 19.81 |
| | India | 11.65 | 12.82 | 19.09 | 23.11 | 10.01 | 48.89 | 21.08 |
| | China | 10.23 | 13.20 | 17.94 | 22.77 | 29.05 | 35.98 | 26.91 |
| | ROW | 24.16 | 18.07 | 77.53 | 94.89 | -25.20 | 329.07 | 22.39 |
| Burundi | Kenya | 22.51 | 27.50 | 34.05 | 35.44 | 22.18 | 23.80 | 4.08 |
| | Tanzania | 9.25 | 11.04 | 11.37 | 16.92 | 19.41 | 2.97 | 48.78 |
| | Uganda | 18.38 | 14.90 | 12.88 | 7.58 | -18.95 | -13.52 | -41.14 |
| | COMESA | 2.92 | 7.79 | 6.28 | 4.35 | 167.25 | -19.47 | -30.66 |
| | o/w Rwanda | 0.73 | 0.73 | 0.90 | 1.03 | -0.26 | 22.40 | 14.90 |
| | ECOWAS | 0.00 | 0.00 | 0.00 | 0.00 | - | - | - |
| | SADC | 14.70 | 13.67 | 26.10 | 23.47 | -7.04 | 90.93 | -10.06 |
| | Rest of Africa | 3.41 | 3.91 | 2.91 | 9.01 | 14.70 | -25.58 | 209.49 |
| | EU | 49.84 | 58.14 | 96.46 | 134.86 | 16.65 | 65.91 | 39.81 |
| | o/w United kingdom | 1.21 | 1.62 | 6.28 | 19.79 | 33.26 | 288.93 | 215.06 |
| | USA | 3.32 | 1.90 | 6.89 | 9.96 | -42.79 | 262.42 | 44.61 |
| | United Arab Emirates | 1.45 | 0.42 | 9.92 | 54.29 | -70.72 | 2242.43 | 447.53 |
| | India | 6.86 | 9.15 | 10.46 | 14.81 | 33.46 | 14.36 | 41.57 |
| | China | 6.53 | 6.35 | 11.83 | 18.77 | -2.76 | 86.38 | 58.65 |
| | | | | | | | | 138.56 |
| | Rest of the world | 19.81 | 28.14 | 43.55 | 103.89 | 42.07 | 54.74 | 138. |

Source: National Statistical Offices, Central Banks and Revenue Authorities of Partner States Notes:

⁽¹⁾ COMESA excludes Kenya and Uganda (2) SADC excludes Tanzania

⁽³⁾ COMESA and SADC have overlapping membership

Table 4a: Exports by Country /Region of Destination, 2003-2006 (US\$ million)

| | | | | | | | % Change | |
|---------------|---|--------|--------|--------|--------|---------|----------|--------|
| Partner State | Country/Region | 2003 | 2004 | 2005 | 2006 | 2004 | 2005 | 2006 |
| Uganda | Kenya | 78.43 | 76.90 | 72.44 | 88.00 | -1.95 | -5.81 | 21.49 |
| | Tanzania | 5.83 | 12.16 | 15.44 | 13.75 | 108.42 | 27.06 | -10.98 |
| | Total EAC | 84.26 | 89.06 | 87.88 | 101.75 | 5.69 | -1.32 | 15.78 |
| | COMESA | 63.56 | 101.12 | 176.91 | 195.87 | 59.10 | 74.95 | 10.72 |
| | o/w Rwanda | 20.80 | 24.68 | 20.80 | 30.52 | 18.65 | -15.73 | 46.74 |
| | o/w Burundi | 10.08 | 18.11 | 36.09 | 20.55 | 79.77 | 99.24 | -43.05 |
| | ECOWAS | 0.53 | 0.70 | 1.26 | 0.98 | 30.87 | 79.52 | -22.15 |
| | SADC | 44.42 | 41.31 | 75.93 | 59.15 | -6.98 | 83.79 | -22.10 |
| | Rest Of Africa | 15.60 | 15.68 | 12.02 | 11.94 | 0.53 | -23.35 | -0.64 |
| | EU | 146.22 | 184.30 | 257.89 | 263.75 | 26.05 | 39.93 | 2.27 |
| | o/w United Kingdom | 33.88 | 29.44 | 26.83 | 29.96 | -13.12 | -8.86 | 11.66 |
| | USA | 12.69 | 15.18 | 16.42 | 14.21 | 19.61 | 8.13 | -13.43 |
| | UAE | 12.53 | 33.46 | 84.39 | 186.31 | 167.08 | 152.23 | 120.78 |
| | India | 1.13 | 1.10 | 0.69 | 1.75 | -2.73 | -37.89 | 155.91 |
| | China | 0.82 | 4.74 | 5.71 | 6.89 | 479.02 | 20.41 | 20.68 |
| | Japan | 10.01 | 5.97 | 5.22 | 3.94 | -40.29 | -12.63 | -24.45 |
| | Rest of World | 156.95 | 192.97 | 154.28 | 163.82 | 22.94 | -20.05 | 6.18 |
| Tanzania | Kenya | 84.52 | 90.08 | 93.25 | 103.73 | 6.58 | 3.52 | 11.24 |
| | Uganda | 48.73 | 55.59 | 48.72 | 43.68 | 14.08 | -12.35 | -10.34 |
| | Total EAC | 133.24 | 145.67 | 141.97 | 147.41 | 9.32 | -2.54 | 3.83 |
| | COMESA | 106.99 | 123.43 | 144.99 | 182.64 | 15.37 | 17.47 | 25.97 |
| | o/w Rwanda | 5.57 | 7.72 | 6.92 | 5.56 | 38.60 | -10.28 | -19.71 |
| | o/w Burundi | 8.51 | 13.39 | 12.62 | 37.98 | 57.38 | -5.71 | 200.85 |
| | ECOWAS | 4.29 | 1.65 | 3.18 | 25.49 | -61.55 | 92.74 | 702.44 |
| | SADC | 128.07 | 216.19 | 410.47 | 410.87 | 68.81 | 89.86 | 0.10 |
| | Rest of Africa | 3.52 | 2.60 | 13.70 | 11.43 | -26.28 | 427.39 | -16.54 |
| | EU | 653.91 | 667.11 | 424.32 | 388.76 | 2.02 | -36.39 | -8.38 |
| | o/w United Kingdom | 391.85 | 473.16 | 132.29 | 68.64 | 20.75 | -72.04 | -48.11 |
| | USA | 11.52 | 15.24 | 18.07 | 22.56 | 32.31 | 18.54 | 24.90 |
| | UAE | 16.82 | 18.72 | 35.76 | 49.53 | 11.27 | 91.03 | 38.51 |
| | India | 75.36 | 104.18 | 64.31 | 64.28 | 38.25 | -38.27 | -0.05 |
| | China | 4.14 | 71.33 | 99.26 | 150.50 | 1621.34 | 39.16 | 51.62 |
| | Japan | 89.78 | 64.98 | 72.34 | 82.24 | -27.63 | 11.33 | 13.69 |
| | Rest of World | 93.43 | 120.98 | 304.37 | 464.41 | 29.49 | 151.58 | 52.58 |
| Kenya | Uganda | 403.99 | 472.70 | 566.59 | 387.11 | 17.01 | 19.86 | -31.68 |
| | Tanzania | 194.37 | 227.62 | 264.61 | 253.86 | 17.11 | 16.25 | -4.06 |
| | Total EAC | 598.35 | 700.31 | 831.20 | 640.97 | 17.04 | 18.69 | -22.89 |
| | COMESA | 418.97 | 479.77 | 627.50 | 664.10 | 14.51 | 30.79 | 5.83 |
| | o/w Rwanda | 79.17 | 78.36 | 96.44 | 66.16 | -1.02 | 23.08 | -31.40 |
| | o/w Burundi | 36.24 | 37.54 | 49.18 | 30.30 | 3.59 | 30.99 | -38.38 |
| | ECOWAS | 25.40 | 30.18 | 32.18 | 42.26 | 18.80 | 6.65 | 31.31 |
| | SADC | 156.20 | 192.33 | 247.78 | 253.90 | 23.13 | 28.83 | 2.47 |
| | Rest of Africa | 54.31 | 55.21 | 75.47 | 119.03 | 1.67 | 36.69 | 57.73 |
| | EU | 414.07 | 437.52 | 518.62 | 539.38 | 5.66 | 18.53 | 4.00 |
| | o/w United Kingdom | 283.47 | 287.68 | 314.78 | 380.56 | 1.49 | 9.42 | 20.90 |
| | USA | 36.82 | 223.97 | 228.18 | 291.37 | 508.25 | 1.88 | 27.69 |
| | UAE | 27.54 | 30.94 | 53.89 | 69.23 | 12.33 | 74.19 | 28.46 |
| | India | 33.00 | 52.65 | 53.14 | 52.24 | 59.52 | 0.94 | -1.70 |
| | China | 6.75 | 11.58 | 16.97 | 21.56 | 71.63 | 46.54 | 27.08 |
| | Japan | 16.00 | 20.21 | 24.98 | 17.49 | 26.29 | 23.61 | -29.99 |
| | Rest of World I Statistical Offices and Re | 483.04 | 542.82 | 608.84 | 624.76 | 12.38 | 12.16 | 2.61 |

Notes:
(1) COMESA excludes Kenya and Uganda
(2) SADC excludes Tanzania
(3) COMESA and SADC have overlapping membership

Table 4b: Exports Rwanda and Burundi by Country /Region of Destination, 2003-2006 (US\$ million)

| | | | | | | 0 | % Change | |
|---------------|-------------------------|-------|-------|-------|-------|----------|----------|--------|
| Partner State | Country/Region | 2003 | 2004 | 2005 | 2006 | 2004 | 2005 | 2006 |
| Rwanda | Kenya | 20.66 | 23.72 | 32.59 | 29.89 | 14.79 | 37.37 | -8.27 |
| | Tanzania | 4.06 | 12.17 | 0.24 | 0.87 | 199.61 | -98.05 | 264.90 |
| | Uganda | 13.64 | 38.46 | 1.77 | 1.86 | 182.03 | -95.39 | 5.03 |
| | COMESA | 3.95 | 3.73 | 7.28 | 11.25 | -5.45 | 94.86 | 54.67 |
| | o/w Burundi ECOWAS | | 1.56 | 2.16 | 4.03 | 26.26 | 38.38 | 86.70 |
| | | | 0.06 | 0.28 | 0.04 | 602.86 | 385.21 | -84.76 |
| | SADC | 2.80 | 3.17 | 5.37 | 6.88 | 13.12 | 69.69 | 27.98 |
| | Rest of Africa | 0.14 | 0.15 | 0.28 | 0.14 | 0.96 | 89.96 | -50.78 |
| | EU | 1.35 | 4.34 | 91.57 | 56.08 | 222.54 | 2009.47 | -38.76 |
| | o/w United Kingdom | 3.08 | 7.47 | 28.53 | 29.33 | 142.41 | 281.90 | 2.80 |
| | USA | 0.06 | 0.57 | 2.87 | 5.13 | 801.46 | 404.23 | 78.69 |
| | United Arab Emirates | 0.03 | 0.19 | 0.03 | 0.15 | 493.96 | -83.61 | 402.32 |
| | India | 0.00 | 0.15 | 0.21 | 0.67 | 80137.11 | 38.44 | 222.37 |
| | China | 0.64 | 0.19 | 2.18 | 2.67 | -70.46 | 1050.74 | 22.33 |
| | ROW | 2.15 | 6.71 | 24.10 | 25.22 | 212.47 | 259.17 | 4.64 |
| Burundi | Kenya | 0.03 | 0.36 | 0.37 | 0.85 | 1040.74 | 2.63 | 128.75 |
| | Uganda | 0.75 | 0.69 | 0.92 | 0.78 | -6.85 | 32.60 | -15.66 |
| | Tanzania | 0.03 | 0.16 | 0.00 | 0.00 | 386.87 | -100.00 | - |
| | COMESA | 2.92 | 7.82 | 6.28 | 4.35 | 168.01 | -19.70 | -30.66 |
| | o/w Rwanda | 2.14 | 4.20 | 2.76 | 2.64 | 96.55 | -34.40 | -4.13 |
| | ECOWAS | 0.00 | 0.00 | 0.00 | 0.00 | - | - | - |
| | SADC | 0.00 | 0.00 | 0.01 | 0.14 | - | - | 907.68 |
| | Rest of Africa | 0.00 | 0.00 | 0.00 | 0.00 | - | - | - |
| | EU | 0.00 | 0.00 | 0.00 | 9.47 | - | - | - |
| | o/w United Kingdom | 0.00 | 0.00 | 0.00 | 0.00 | - | - | - |
| | USA | 0.00 | 0.00 | 0.00 | 0.00 | - | - | |
| | United Arab Emirates | 0.00 | 0.00 | 0.00 | 0.00 | - | - | - |
| | India | 0.00 | 0.00 | 0.00 | 0.00 | - | - | - |
| | China | 0.00 | 0.00 | 0.00 | 0.00 | - | - | |
| | Rest of World | | | | | - | - | - |

Notes:
(1) COMESA excludes Kenya and Uganda
(2) SADC excludes Tanzania
(3) COMESA and SADC have overlapping membership

Table 5a: Intra EAC Trade of the Twenty major Imports, 2005 (US\$ millions)

| Partner state | Ctry of Origin | HS level | Description of Goods | CIF Values |
|---------------|-------------------|--------------|--|---------------|
| Uganda | Kenya | 2 digits | | |
| | | 27 | Mineral Fuels, Oils & Product Of Their Distillation; Etc | 278.45 |
| | | 25 | Salt; Sulphur; Earth & Ston; Plastering Mat; Lime & Cem | 38.54 |
| | | 72 | Iron And Steel | 29.12 |
| | | 48 | Paper & Paperboard; Art Of Paper Pulp, Paper/Paperboard | 18.94 |
| | | 87 | Vehicles O/T Railw/Tramw Roll-Stock, Pts & Accessories | 14.95 |
| | | 39 | Plastics And Articles Thereof | 13.02 |
| | | 30 | Pharmaceutical Products | 11.60 |
| | | 15 | | 8.85 |
| | | | Animal/Veg Fats & Oils & Their Cleavage Products; Etc | |
| | | 34 | Soap, Organic Surface-Active Agents, Washing Prep, Etc | 8.77 |
| | | 84 | Nuclear Reactors, Boiliers, Mchy & Mech Appliance; Parts | 6.74 |
| | | 22 | Beverages, Spirits And Vinegar | 5.70 |
| | | 31 | Fertilisers | 5.28 |
| | | 63 | Other Made Up Textile Articles; Sets; Worn Clothing Etc | 5.03 |
| | | 76 | Aluminium And Articles Thereof | 4.65 |
| | | 10 | Cereals | 4.53 |
| | | 17 | Sugars And Sugar Confectionery | 4.35 |
| | | 73 | Articles Of Iron Or Steel | 4.14 |
| | | 83 | Miscellaneous Articles Of Basee Metal | 3.97 |
| | | 64 | Footwear, Gaiters And The Like; Parts Of Such Articles | 3.80 |
| | | 85 | Electrical Mchy Equip Parts Thereof; Sound Recorder Etc | 3.74 |
| | | 4 digits | | |
| | | 2710 | Petroleum Oils, Etc, (Excl. Crude); Preparations Thereof, Nes | 274.02 |
| | | 2523 | Portland Cement, Aluminous Cement, Persulphate Cement, Etc | 30.13 |
| | | 7210 7209 | Rolled Iron Or Non-Alloy Steel, >=600Mm Wide, Clad, Plated Or Coated | 13.88 |
| | | 3004 | Cold-Rolled Iron Or Non-Alloy Steel, >=600Mm Wide Medicaments Of Mixed Or Unmixed Products, For Retail Sale | 11.59 9.79 |
| | | 4819 | Cartons, Boxes, Etc; Box Files, Etc, Of Paper, Paperboard, Etc | 7.52 |
| | | 2501 | Salt And Pure Sodium Chloride; Sea Water | 6.06 |
| | | 8716 | Trailers And Semi-Trailers; Other Vehicles, Not Machanically Propelled | 5.08 |
| | | 8702 | Public-Transport Type Passenger Motor Vehicles | 4.69 |
| | | 1517 | Margarine; Edible Preparations Of Animal Or Vegetable Fats Or Oils, Nes | 4.49 |
| | | 3105 | Mineral Or Chemical Fertilizers, Nes; Other Fertilizers; Goods =<10Kg | 4.34 |
| | | 3401 | Soap; Organic Surface-Active Products In Bars, Etc; Paper With Soap,Etc | 4.27 |
| | | 6301 | Blanketsand Travelling Rugs | 3.67 |
| | | 2207 | Ethyl Alcohol, Undenatured Of >=80% Alcohol, Denatured Spirits | 3.64 |
| | | 8309 | Stoppers, Caps And Lids, Capsules For Bottles Of Base Metal | 3.60 |
| | | 4804 | Uncoated Kraft Paper And Paperboard, In Rolls Or Sheets (Excl. 48.02+03) | 3.54 |
| | | 3923 | Articles For The Of Goods, Of Plastics; Stopers, Etc, Of Plastics | 3.47 |
| | | 1511 | Palm Oil And Its Fractions Other Feetings With Outer Sales And Union Of Bubbes Of Blating | 3.46 |
| | | 6402 | Other Footwear With Outer Soles And Uppers Of Rubber Or Plastics | 3.01 |
| | Tanzania | 1704 | Sugar Confectionery (Incl. White Chocolate), Not Containing Cocoa | 3.00 |
| | · unzuma | 2 digits | | |
| | | 72 | Iron And Steel | 6.76 |

| Partner state | Ctry of Origin | HS level | Description of Goods | CIF Values |
|---------------|-------------------|--------------|---|---------------|
| | | 17 | Sugars And Sugar Confectionery | 5.46 |
| | | 10 | Cereals | 4.57 |
| | | 27 | Mineral Fuels, Oils & Product Of Their Distillation; Etc | 2.65 |
| | | 70 | Glass And Glassware | 2.27 |
| | | 15 | Animal/Veg Fats & Oils & Their Cleavage Products; Etc | 1.40 |
| | | 63 | Other Made Up Textile Articles; Sets; Wom Clothing Etc | 1.28 |
| | | 44 | Wood And Articles Of Wood; Wood Charcoal | 0.89 |
| | | 85 | Electrical Mchy Equip Parts Thereof; Sound Recorder Etc | 0.79 |
| | | 22 | Beverages, Spirits And Vinegar | 0.77 |
| | | 39 | Plastics And Articles Thereof | 0.75 |
| | | 84 | Nuclear Reactors, Boiliers, Mchy & Mech Appliance; Parts | 0.61 |
| | | 11 | Prod Mill Indust; Malt; Starches; Inulin; Wheat Gluten | 0.34 |
| | | 05 | Products Of Animal Origin, Nes Or Included. | 0.22 |
| | | 56 | Wadding, Felt & Nonwoven; Yarns; Twine, Cordage, Etc | 0.19 |
| | | 34 | Soap, Organic Surface-Active Agents, Washing Prep, Etc | 0.18 |
| | | 31 | Fertilisers | 0.15 |
| | | 48 | Paper & Paperboard; Art Of Paper Pulp, Paper/Paperboard | 0.14 |
| | | 23 | Residues & Waste From The Food Indust; Prepr Ani Fodder | 0.13 |
| | | 64 | Footwear, Gaiters And The Like; Parts Of Such Articles | 0.13 |
| | | 4 digits | 1 content, Callets Alla The Line, 1 and Of Guerratudes | 1 0.11 |
| | | 7209 | Cold-Rolled Iron Or Non-Alloy Steel, >=600Mm Wide | 6.75 |
| | | 1701 | Cane Or Beet Sugar And Chemically Pure Sucrose, In Solid Form | 5.41 |
| | | 1001 | Wheat And Meslin | 3.56 |
| | | 2710 | Petroleum Oils, Etc, (Excl. Crude); Preparations Thereof, Nes | 2.65 |
| | | 7010 | | 2.03 |
| | | 6304 | Carboys, Bottles, Flasks Ampoules, Etc; Stoppers, Lids, Of Glass | |
| | | | Other Furnishing Articles, Nes (Excl. Of 94.04) | 1.05 |
| | | 4403 | Wood In The Rough Or Roughly Squared | 0.86 |
| | | 1006 1512 | Rice Sunflower-Seed, Safflower Or Cotton-Seed Oil And Their Fractions | 0.82 0.73 |
| | | 8504 | Electrical Transformers, Static Converters And Inductors | 0.73 |
| | | 1511 | Palm Oil And Its Fractions | 0.61 |
| | | 2203 | Beer Made From Malt | 0.40 |
| | | 2201 | Waters, (Incl. Mineral Waters And Aerated Waters); Ice And Snow | 0.37 |
| | | 3925 0511 | Builders' Ware Of Plastics, Nes Animal Products, Nes; Dead Of Chapters 1 And 3, Unfit For Human Consum. | 0.26 0.22 |
| | | 1102 | Cereal Flours, (Excl. Wheat Or Meslin) | 0.20 |
| | | 3907 | Polyethers And Epoxide Resins; Polyesters, In Primary Forms | 0.20 |
| | | 1005 | Maize(Corn) | 0.19 |
| | | 8469 | Typewriters And Word-Processing Machines | 0.17 |
| | | 8471 | Automatic Data Processing Machines; Magnetic Readers, Nes | 0.16 |
| Kenya | Uganda | 2 digits | | 44.00 |
| | | 24 84 | Tobacco And Manufactured Tobacco Substitutes. Nuclear Reactors, Boilers, Machinery And Mechanical Appliances; Parts Thereof. | 11.90 0.95 |
| | | 34 | Soap, Organic Surface-Active Agents, Washing Preparations, Lubricating Preparations, | 0.95 |

| Partner state | Ctry of Origin | HS level | Description of Goods | CIF Values |
|---------------|-------------------|----------|---|---------------|
| | | 52 | Cotton. | 0.72 |
| | | | Animal Or Vegetable Fats And Oils And Their Cleavage Products; Prepared Edible Fats; | |
| | | 15 | Waxes. | 0.55 |
| | | 94 | Furniture; Bedding, Mattresses, Mattress Supports, Cushions And Similar Stuffed Furnishings; | 0.36 |
| | | 87 | Vehicles Other Than Railway Or Tramway Rolling-Stock, And Parts And Accessories Thereof. | 0.35 |
| | | 33 | Essential Oils And Resinoids; Perfumery, Cosmetic Or Toilet Preparations. | 0.33 |
| | | 41 | Raw Hides And Skins (Other Than Furskins) And Leather. | 0.25 |
| | | 39 | Plastics And Articles Thereof. | 0.24 |
| | | | Electrical Machinery; Sound Recorders And Reproducers, Television Image And Sound | |
| | | 85 | Recorders | 0.23 |
| | | 10 | Cereals. | 0.22 |
| | | 12 | Oil Seeds And Oleaginous Fruits; Miscellaneous Grains, Seeds And Fruit; Industrial Or Medicinal Plants; | 0.19 |
| | | 23 | Residues And Waste From The Food Industries; Prepared Animal Fodder. | 0.16 |
| | | 55 | Man-Made Staple Fibres. | 0.11 |
| | | 09 | Coffee, Tea, Maté And Spices. | 0.10 |
| | | 68 | Articles Of Stone, Plaster, Cement, Asbestos, Mica Or Similar Materials. | 0.10 |
| | | | Dairy Produce; Birds' Eggs; Natural Honey; Edible Products Of Animal, Not specifiedOr | 0.10 |
| | | 04 | Included. | 0.07 |
| | | 20 | Preparations Of Vegetables, Fruit, Nuts Or Other Parts Of Plants. | 0.07 |
| | | 29 | Organic Chemicals. | 0.06 |
| | | 4 digits | Organic Orientedis. | 0.00 |
| | | 2401 | Soon: Organia Surface Active Braducts In Born Etc. Boner With Soon Etc. | 11.89 |
| | | 5201 | Soap; Organic Surface-Active Products In Bars, Etc; Paper With Soap,Etc | 0.66 |
| | | | Animal Or Vegetable Fats And Oils And Fractions, Hydrogenated, Etc | |
| | | 3401 | Other Furniture And Parts Thereof | 0.65 |
| | | 1516 | Self-Propelled Bulldozers, Angledozers, Graders, Levellers, Etc | 0.40 |
| | | 9403 | Non-Soap Surface-Active Agents; Washing Preparations In Powder, Liquid Etc | 0.36 |
| | | 8429 | Beauty, Make-Up, Skin-Care (Incl. Suntan), Manicure Preparations | 0.34 |
| | | 3402 | Tractors (Excl. Tractors Of 87.09) | 0.19 |
| | | 3304 | Other Raw Hides And Skins, Fresh Or Preserved, Not Tanned, Nes | 0.19 |
| | | 8701 | Machines And Mechanical Appliances, Having Individual Functions, Nes | 0.17 |
| | | 4103 | Parts Suitable For Use With The Apparatus Of 85.25 To 85.28 | 0.17 |
| | | 8479 | Margarine; Edible Preparations Of Animal Or Vegetable Fats Or Oils, Nes | 0.17 |
| | | 8529 | Machinery For Sorting, Agglomerating Earth, Stone, Ores, Etc | 0.15 |
| | | 1517 | Motor Cars And Other Motor Vehicles For The Transport Of Persons | 0.15 |
| | | 8474 | Other Oil Seeds And Oleaginous Fruits | 0.14 |
| | | 8703 | Brans, Sharps And Other Residues, Derived From Working Of Ceareals, Etc | 0.14 |
| | | 1207 | Rice | 0.13 |
| | | 2302 | Yam Of Synthetic Staple Fibres, Not Put Up For Retail Sale | 0.13 |
| | | 1006 | Preparations For Use On The Hair | 0.13 |
| | | 5509 | Yam Of Synthetic Staple Fibres, Not Put Up For Retail Sale | 0.12 |
| | | | | |
| | T' | 3305 | Preparations For Use On The Hair | 0.10 |
| | Tanzania | 2 digits | Other Medical List To the Addison Only Many Other Addison To the Addison Delivery | 0.44 |
| | | 63 | Other Made Up Textile Articles; Sets; Worn Clothing And Worn Textile Articles; Rags. | 6.11 |
| | | 52 | Cotton. | 4.28 |
| | | 39 | Plastics And Articles Thereof. | 3.68 |
| | | 10 | Cereals. | 3.42 |
| | | 22 | Beverages, Spirits And Vinegar. | 2.28 |
| | | 48 | Paper And Paperboard; Articles Of Paper Pulp, Of Paper Or Of Paperboard. | 2.06 |
| | | 72 | Iron And Steel. | 1.95 |
| | | 23 | Residues And Waste From The Food Industries; Prepared Animal Fodder. | 1.54 |
| | | 84 | Nuclear Reactors, Boilers, Machinery And Mechanical Appliances; Parts Thereof. | 1.46 |
| | | | Wadding, Felt And Nonwovens; Special Yarns; Twine, Cordage, Ropes And Cables And | |
| | | 56 | Articles Thereof. | 1.42 |
| | | 05 | Products Of Animal Origin, Not Elsewhere Specified Or Included. | 1.35 |

| Partner state | Ctry of Origin | HS level | Description of Goods | CIF Values |
|---------------|-------------------|----------|--|---------------|
| | | 70 | Glass And Glassware. | 1.19 |
| | | | Electrical Machinery And Equipment And Parts Thereof; Sound Recorders And Reproducers, Television Image And Sound Recorders And Reproducers, And Parts And Accessories Of | |
| | | 85 | Such Articles. | 1.12 |
| | | 60 | Knitted Or Crocheted Fabrics. | 0.70 |
| | | 74 | Copper And Articles Thereof. | 0.70 |
| | | 34 | Soap, Organic Surface-Active Agents, Washing Preparations, Lubricating Preparations, Artificial Waxes, Prepared Waxes, Polishing Or Scouring Preparations, Candles And Similar Articles, Modelling Pastes, "Dental Waxes" And Dental Preparations With A Basis | 0.66 |
| | | | Edible Vegetables And Certain Roots And Tubers. | 0.66 |
| | | 07 | , v | 0.56 |
| | | 27 | Mineral Fuels, Mineral Oils And Products Of Their Distillation; Bituminous Substances; Mineral Waxes. | 0.55 |
| | | 55 | Man-Made Staple Fibres. | 0.55 |
| | | 76 | Aluminium And Articles Thereof. | 0.31 |
| | | | Autilinium And Anticles Thereor. | 0.47 |
| | | 4 digits | Other Furnishing Articles New (First Of 04 04) | 2.04 |
| | | 6304 | Other Furnishing Articles, Nes (Excl. Of 94.04) | 3.91 |
| | | 3923 | Articles For Conveyance Or Packing Of Goods, Of Plastics | 3.51 |
| | | 1005 | Maize(Com) | 2.38 |
| | | 4804 | Uncoated Kraft Paper And Paperboard, In Rolls Or Sheets (Excl. 48.02+03) | 2.00 |
| | | 2306 | Oil-Cake And Other Solid Residues, Of Vegetable Fats | 1.52 |
| | | 7206 | Iron And Non-Alloy Steel In Ingots Or Other Primary Forms, Nes | 1.49 |
| | | 6305 | Sacks And Bags, Used For Packing Goods | 1.47 |
| | | 5608 | Knotted Netting Of Twine, Cordage Or Rope; Made Up Fishing Nets, Etc | 1.42 |
| | | 0511 | Animal Products, Nes; Dead Of Chapters 1 And 3, Unfit For Human Consum. | 1.35 |
| | | 5203 | Cotton, Carded Or Combed | 1.29 |
| | | 5201 | Cotton,Not Carded Or Combed | 1.26 |
| | | 2203 | Beer Made From Malt | 1.25 |
| | | 7010 | Carboys, Bottles, Flasks Ampoules, Etc; Stoppers, Lids, Of Glass | 1.19 |
| | | 5205 | Cotton Yarn, With >=85% Cotton, Not Put Up For Retail Sale | 1.13 |
| | | 2206 | Other Fermented Beverages | 0.99 |
| | | 8504 | Electrical Transformers, Static Converters And Inductors | 0.99 |
| | | 8430 | Earth Moving Machinery, Nes; Pile-Drvers/Extractors; Snow-Ploughs | 0.92 |
| | | 1008 | Buckwheat, Millet And Canary Seed And Other Cereals, Nes | 0.79 |
| | | 7408 | Copper Wire | 0.70 |
| | | 6006 | Other Knitted Or Crocheted Fabrics. | 0.56 |
| Tanzania | Kenya | 2 digits | | |
| | | 27 | Mineral Fuels, Oils & Product Of Their Distillation; Etc | 63.42 |
| | | 84 | Nuclear Reactors, Boilers, Mchy & Mech Appliance; Parts | 14.97 |
| | | 72 | Iron And Steel | 9.83 |
| | | 87 | Vehicles O/T Railw/Tranw Rool-Stock, Pts & Accessories | 8.60 |
| | | 30 | Pharmaceutical Products | 6.95 |
| | | 39 | Plastics And Articles Thereof | 6.25 |
| | | 34 | Soap, Organic Surface-Active Agents, Washing Prep, Etc | 4.78 |
| | | 38 | Miscellaneous Chemical Products | 4.71 |
| | | 48 | Paper & Paperboard; Art Of Paper Pulp, Paper/Paperboard | 4.29 |
| | | 40 | Rubber And Articles Thereof | 4.29 |
| | | 28 | Inorgn Chem; Compds Of Prec Met, Radioact Elements Etc | 3.70 |
| | | 85 | Electrical Mchy Equip Parts Thereof; Sound Recorder Etc | 3.23 |
| | | 15 | Animal/Veg Fats & Oil & Their Cleavage Products; Etc | 3.20 |
| | | 73 | Articles Of Iron And Steel | 3.08 |
| | | 76 | Aluminium And Articles Thereof | 2.94 |
| | | 11 | Prod Mill Indust; Malt; Starches; Insulin; Wheat Gluten | 2.94 |
| | | 94 | | |
| | | | Furniture; Bedding, Mattress, Matt Support, Cushion Etc | 1.71 |
| ı | | 70 | Glass And Glassware | 1.64 |
| | | 49 | Printed Books, Newspapers, Pictures & Other Product Etc | 1.52 |

| Partner state | Ctry of Origin | HS level | Description of Goods | CIF Values |
|---------------|-------------------|----------|---|---------------|
| | | 25 | Salt; Sulphur; Earth & Ston; Plastering Mat; Lime & Cem | 1.49 |
| | | 4 digits | | |
| | | 2710 | Petroleum Oils And Oils Obtained From Bituminous Minerals, Other Than Crude | 62.93 |
| | | 8430 | Earth Moving Machinery, Nes; Pile-Drvers/Extractors; Snow-Ploughs | 7.14 |
| | | 3004 | Medicaments Of Mixed Or Unmixed Products, For Retail Sale | 6.19 |
| | | 7210 | Rolled Iron Or Non-Alloy Steel, >=600Mm Wide, Clad, Plated Or Coated | 4.68 |
| | | 3402 | Non-Soap Surface-Active Agents; Washing Preparations In Powder, Liquid Etc | 4.09 |
| | | 4011 | New Pneumatic Tyres, Of Rubber | 3.55 |
| | | 8704 | Motor Vehicles For The Transport Of Goods | 3.47 |
| | | 3808 | Insecticides, Rodenticides And Similar Products, For Retail Sale | 2.76 |
| | | 4819 | Cartons, Boxes, Etc; Box Files, Etc, Of Paper, Paperboard, Etc | 2.74 |
| | | 1517 | Margarine; Edible Preparations Of Animal Or Vegetable Fats Or Oils, Nes | 2.46 |
| | | 3923 | | 2.40 |
| | | | Articles For Conveyance Or Packing Of Goods, Of Plastics | |
| | | 7606 | Aluminium Plates, Sheets And Strip, >0.2Mm Thick | 2.34 |
| | | 7209 | Cold-Rolled Iron Or Non-Alloy Steel, >=600Mm Wide | 2.29 |
| | | 8716 | Trailers And Semi-Trailers; Other Vehicles, Not Machanically Propelled | 2.18 |
| | | 1108 | Starches And Inulin | 2.16 |
| | | 8431 | Parts Suitable For Use With The Machinery Of 84.25 To 84.30 | 2.06 |
| | | 7212 | Rolled Iron Or Non-Alloy Steel, <600Mm Wide, Clad, Plated Or Coated | 1.66 |
| | | 7010 | Carboys, Bottles, Flasks Ampoules, Etc; Stoppers, Lids, Of Glass | 1.35 |
| | | 3823 | Prepared Binders; Chemical Products, Nes; Residual Products, Nes | 1.26 |
| | | 2836 | Carbonates; Peroxocarbonates; Commercial Ammonium Carbonate | 1.25 |
| | Uganda | 2 digits | | |
| | | 24 | Tobacco And Manufactured Tobacco Substitutes | 2.92 |
| | | 84 | Nuclear Reactors, Boilers, Mchy & Mech Appliance; Parts | 0.79 |
| | | 10 | Cereals | 0.55 |
| | | 07 | Edible Vegetables And Certain Roots And Tubers | 0.54 |
| | | 39 | Plastics And Articles Thereof | 0.26 |
| | | 34 | Soap, Organic Surface-Active Agents, Washing Prep, Etc | 0.20 |
| | | | | |
| | | 85 | Electrical Mchy Equip Parts Thereof; Sound Recorder Etc | 0.13 |
| | | 87 | Vehicles O/T Railw/Tranw Rool-Stock, Pts & Accessories | 0.13 |
| | | 94 | Furniture; Bedding, Mattress, Matt Support, Cushion Etc | 0.11 |
| | | 25 | Salt; Sulphur; Earth & Ston; Plastering Mat; Lime & Cem | 0.11 |
| | | 48 | Paper & Paperboard; Art Of Paper Pulp, Paper/Paperboard | 0.10 |
| | | 62 | Art Of Apparel & Clothing Access, Not Knitted/Crocheted | 0.08 |
| | | 63 | Other Made Up Textile Articles; Sets; Worn Clothing Etc | 0.07 |
| | | 73 | Articles Of Iron And Steel | 0.06 |
| | | 22 | Beverages, Spirits And Vinegar | 0.06 |
| | | 82 | Tool, Implement, Cutlery, Spoon & Fork, Of Base Met Etc | 0.05 |
| | | 90 | Optical, Photo, Cine, Meas, Checking, Precision, Etc | 0.04 |
| | | 72 | Iron And Steel | 0.04 |
| | | 04 | Dairy Prod; Birds' Eggs; Natural Honey; Edible Prod Nes | 0.03 |
| | | 49 | Printed Books, Newspapers, Pictures & Other Product Etc | 0.03 |
| | | 4 digits | | |
| | | 2401 | Unmanufactured Tobacco; Tobacco Refuse | 2.92 |
| | | 1005 | Maize(Corn) | 0.54 |
| | | 0713 | Dried Leguminous Vegetables, Shelled | 0.52 |
| | | 8438 | Machinery, Nes, For The Industrial Preparation Of Food Or Drink | 0.31 |
| | | 8429 | Self-Propelled Bulldozers, Angledozers, Graders, Levellers, Etc | 0.31 |
| | | 3402 | Non-Soap Surface-Active Agents; Washing Preparations In Powder, Liquid Etc | 0.20 |
| | | 3924 | Tableware, Kitchenware And Toilet Articles, Of Plastics | 0.13 |
| | | 2523 | Portland Cement, Aluminous Cement, Persulphate Cement, Etc | 0.13 |
| | | 2020 | i ordana coment, Adminicus coment, i orsalphate cement, Ltc | 0.11 |

| Partner state | Ctry of Origin | HS level | Description of Goods | CIF Values |
|---------------|-------------------|----------|---|---------------|
| | | 8529 | Parts Suitable For Use With The Apparatus Of 85.25 To 85.28 | 0.08 |
| | | 9401 | Seats, Other Thanthose Of 94.02, And Parts Thereof | 0.08 |
| | | 6202 | Woman'S Or Girls' Overcoats, And Similar Articles | 0.07 |
| | | 3901 | Polymers Of Ethylene, In Primary Forms | 0.06 |
| | | 8428 | Other Lifting, Handling, Loading Or Unloading Machinery | 0.06 |
| | | 2201 | Waters, (Incl. Mineral Waters And Aerated Waters); Ice And Snow | 0.05 |
| | | 8705 | Special Purpose Motor Vehicles (Eg Crane, Fire-Fighting, Etc, Vehicles) | 0.05 |
| | | 8205 | Hand Tools, Nes; Blow Lamps; Vices, Clamps, Etc; Anvils, Etc | 0.05 |
| | | 8504 | Electrical Transformers, Static Converters And Inductors | 0.05 |
| | | 6305 | Sacks And Bags, Used For Packing Goods | 0.04 |
| | | 8709 | Works Trucks, Self-Propelled, Not Fitted With Lifting Equipment | 0.04 |

Source: Revenue Authorities and National Statistical offices of Partner states

| Partner state | Ctry of Origin | HS level | Description of Goods | CIF Value |
|---------------|-------------------|----------|--|----------------|
| Jganda | Kenya | 2 digits | | |
| | | 27 | Mineral fuels, oils & product of their distillation; etc | 130.90 |
| | | 25 48 | Salt; sculpture; earth & stone; plastering mat; lime & cem Paper & paperboard; art of paper pulp, paper/paperboard | 35.20 21.53 |
| | | 72 | Iron and steel | 19.08 |
| | | 39 | Plastics and articles thereof | 16.55 |
| | | 30 | Pharmaceutical products | 13.73 |
| | | 87 | Vehicles o/t railw/tramw roll-stock, pts & accessories | 12.83 |
| | | 22 | Beverages, spirits and vinegar | 11.26 |
| | | 70 | Glass and glassware | 9.59 |
| | | 34 17 | Soap, organic surface-active agents, washing prep, etc Sugars and sugar confectionery | 9.15 7.17 |
| | | 31 | Fertilisers | 7.05 |
| | | 84 | Nuclear reactors, boiliers, mchy & mech appliance; parts | 6.78 |
| | | 63 | Other made up textile articles; sets; worn clothing etc | 6.02 |
| | | 73 | Articles of iron or steel | 5.89 |
| | | 15 24 | Animal/veg fats & oils & their cleavage products; etc Tobacco and manufactured tobacco substitutes | 5.78 |
| | | 38 | Miscellaneous chemical products | 5.37 |
| | | 83 | Miscellaneous articles of base metal | 5.31 |
| | | 64 | Footwear, gaiters and the like; parts of such articles | 5.19 |
| | | 4 digits | | 0.00 |
| | | 2710 | Petroleum oils, etc, (excl. crude); preparations thereof, nes | 119.9 |
| | | 2523 | Portland cement, aluminous cement, persulphate cement, etc | 26.63 |
| | | 7210 | Rolled iron or non-alloy steel, >=600mm wide, clad, plated or coated | 12.95 |
| | | 3004 | Medicaments of mixed or unmixed products, for retail sale | 10.99 |
| | | 4819 | Cartons, boxes, etc; box files, etc, of paper, paperboard, etc | 10.99 |
| | | 7010 | Carboys, bottles, flasks ampoules, etc; stoppers, lids, of glass | 8.65 |
| | | 3923 | Articles for the of goods, of plastics; stopers, etc, of plastics | 6.63 |
| | | 2501 | Salt and pure sodium chloride; sea water | 6.30 |
| | | 3401 | Soap; organic surface-active products in bars, etc; paper with soap,etc | 6.04 |
| | | 2402 | Cigars, cigarillos, cigarettes, etc, of tobacco or tobacco substitutes | 5.52 |
| | | 8309 | Stoppers, caps and lids, capsules for bottles of base metal | 4.98 |
| | | 3105 | Mineral or chemical fertilizers, nes; other fertilizers; goods =<10kg | 4.80 |
| | | 2207 | Ethyl alcohol, undenatured of >=80% alcohol, denatured spirits | 4.73 |
| | | 8716 | Trailers and semi-trailers; other vehicles, not machanically propelled | 4.51 |
| | | 2716 | Electrical energy | 4.43 |
| | | 8702 | Public-transport type passenger motor vehicles | 4.33 |
| | | 1704 | Sugar confectionery (incl. white chocolate), not containing cocoa | 4.30 |
| | | 7209 | Cold-rolled iron or non-alloy steel, >=600mm wide | 4.30 |
| | | 6301 | Blanketsand travelling rugs | 3.84 |

| Partner state | Ctry of Origin | HS level | Description of Goods | CIF Value |
|------------------|-------------------|----------|--|--------------|
| | | 72 | Iron and steel | 6.07 |
| | | 15 | Animal/veg fats & oils & their cleavage products; etc | 5.22 |
| | | 17 | Sugars and sugar confectionery | 3.46 |
| | | 63 | Other made up textile articles; sets; worn clothing etc | 2.41 |
| | | 85 | Electrical mchy equip parts thereof; sound recorder etc | 1.94 |
| | | 70 | Glass and glassware | 1.25 |
| | | 39 | Plastics and articles thereof | 1.15 |
| | | 27 | Mineral fuels, oils & product of their distillation; etc | 1.13 |
| | | 87 | Vehicles o/t railw/tramw roll-stock, pts & accessories | 0.95 |
| | | 84 | Nuclear reactors, boiliers, mchy & mech appliance; parts | 0.68 |
| | | 22 | Beverages, spirits and vinegar | 0.68 |
| | | 09 | Coffee, tea, mate and spices | 0.64 |
| | | 56 | Wadding, felt & nonwoven; yarns; twine, cordage, etc | 0.30 |
| | | 64 | Footwear, gaiters and the like; parts of such articles | 0.29 |
| | | 31 | Fertilisers | 0.29 |
| | | 40 | Rubber and articles thereof | 0.26 |
| | | 34 | Soap, organic surface-active agents, washing prep, etc | 0.2 |
| | | 48 | Paper & paperboard; art of paper pulp, paper/paperboard | 0.2 |
| | | 44 | Wood and articles of wood; wood charcoal | 0.17 |
| | | 10 | Cereals | 0.15 |
| | | 05 | Products of animal origin, nes or included. | 0.14 |
| | | 4 digits | | 0.00 |
| | | 7209 | Cold-rolled iron or non-alloy steel, >=600mm wide | 5.71 |
| | | 1511 | Palm oil and its fractions | 5.22 |
| | | 1701 | Cane or beet sugar and chemically pure sucrose, in solid form | 3.32 |
| | | 6304 | Other furnishing articles, nes (excl. of 94.04) | 1.96 |
| | | 8504 | Electrical transformers, static converters and inductors | 1.55 |
| | | 7010 | Carboys, bottles, flasks ampoules, etc; stoppers, lids, of glass | 1.25 |
| | | 2710 | Petroleum oils, etc, (excl. crude); preparations thereof, nes | 1.13 |
| | | 8716 | Trailers and semi-trailers; other vehicles, not machanically propelled | 0.90 |
| | | 0901 | Coffee; coffee husks and skins; coffee substitutes containing coffee | 0.63 |
| | | 2201 | Waters, (incl. mineral waters and aerated waters); ice and snow | 0.42 |
| | | 7208 | Hot-rolled iron or non-alloy steel, >=600mm wide | 0.36 |
| | | 6305 | Sacks and bags, used for packing goods | 0.33 |
| | | 3901 | Polymers of ethylene, in primary forms | 0.3 |
| | | 3908 | Polyamides in primary forms | 0.28 |
| | | 5607 | Twine, cordage, rope and cables | 0.27 |
| | | 8474 | Machinery for sorting, agglomerating earth, stone, ores, etc | 0.26 |
| | | 6402 | Other footwear with outer soles and uppers of rubber or plastics | 0.24 |
| | | 2203 | Beer made from malt | 0.24 |

| Partner state | Ctry of Origin | HS level | Description of Goods | CIF Values |
|---------------|-------------------|----------|--|---------------|
| | | 4011 | New pneumatic tyres, of rubber | 0.24 |
| | | 3907 | Polyethers and epoxide resins; polyesters, in primary forms | 0.20 |
| | | 3102 | Mineral or chemical fertilizers, nitrogenous | 0.16 |
| Kenya | Uganda | 2 digits | | |
| | | 15 | Animal or vegetable fats and oils and their cleavage products; prepared edible fats; animal or vegetable waxes. | 2.37 |
| | | 24 | Tobacco and manufactured tobacco substitutes. | 2.21 |
| | | 10 | Cereals. | 2.19 |
| | | 52 | Cotton. | 1.91 |
| | | 34 | Soap, organic surface-active agents, washing preparations, lubricating preparations, artificial waxes, prepared waxes, polishing or scouring preparations, candles and similar articles, modelling pastes, "dental waxes" and dental preparations with a basis | 1.10 |
| | | 12 | Oil seeds and oleaginous fruits; miscellaneous grains, seeds and fruit; industrial or medicinal plants; straw and fodder. | 0.73 |
| | | 94 | Furniture; bedding, mattresses, mattress supports, cushions and similar stuffed furnishings; lamps and lighting fittings, not elsewhere specified or included; illuminated signs, illuminated name-plates and the like; prefabricated buildings. | 0.52 |
| | | 44 | Wood and articles of wood; wood charcoal. | 0.35 |
| | | 41 | Raw hides and skins (other than furskins) and leather. | 0.34 |
| | | 90 | Optical, photographic, cinematographic, measuring, checking, precision, medical or surgical instruments and apparatus; parts and accessories thereof. | 0.28 |
| | | 79 | Zinc and articles thereof. | 0.28 |
| | | 33 | Essential oils and resinoids; perfumery, cosmetic or toilet preparations. | 0.27 |
| | | 84 | Nuclear reactors, boilers, machinery and mechanical appliances; parts thereof. | 0.16 |
| | | 04 | Dairy produce; birds' eggs; natural honey; edible products of animal origin, not elsewhere specified or included. | 0.15 |
| | | 23 | Residues and waste from the food industries; prepared animal fodder. | 0.12 |
| | | 20 | Preparations of vegetables, fruit, nuts or other parts of plants. | 0.09 |
| | | 73 | Articles of iron or steel. | 0.09 |
| | | 03 | Fish and crustaceans, molluscs and other aquatic invertebrates. | 0.07 |
| | | 30 | Pharmaceutical products. | 0.07 |
| | | 87 | Vehicles other than railway or tramway rolling-stock, and parts and accessories thereof. | 0.06 |
| | | 4 digits | | |
| | | 2401 | Unmanufactured Tobacco; Tobacco Refuse | 2.21 |
| | | 1005 | Maize(Corn) | 1.98 |
| | | 5201 | Cotton,Not Carded Or Combed | 1.86 |
| | | 1516 | Animal Or Vegetable Fats And Oils And Fractions, Hydrogenated, Etc | 1.16 |
| | | 1511 | Palm Oil And Its Fractions Wheather Or Not Refined Not Chemically Modified | 0.75 |
| | | 3401 | Soap; Organic Surface-Active Products In Bars, Etc; Paper With Soap,Etc | 0.63 |
| | | 9403 | Other Furniture And Parts Thereof | 0.52 |
| | | 3402 | Non-Soap Surface-Active Agents; Washing Preparations In Powder, Liquid Etc | 0.47 |
| | | 1512 | Sunflower-Seed, Safflower Or Cotton-Seed Oil And Their Fractions | 0.46 |
| | | 4403 | Wood In The Rough Or Roughly Squared | 0.33 |
| | | 9015 | Surveying, Hydrographic, Oceanographic Instruments/Appliances, Nes | 0.28 |
| | | 1211 | Plants And Parts Of Plants, Of A Kind Used In Perfumery, PharmacyEtc | 0.2 |

| Partner state | Ctry of Origin | HS level | Description of Goods | CIF Values |
|---------------|-------------------|----------|--|---------------|
| | | 7901 | Unwrought Zinc | 0.25 |
| | | 3304 | Beauty, Make-Up, Skin-Care (Incl. Suntan), Manicure Preparations | 0.22 |
| | | 1207 | Other Oil Seeds And Oleaginous Fruits | 0.19 |
| | | 4103 | Other Raw Hides And Skins, Fresh Or Preserved, Not Tanned, Nes | 0.18 |
| | | 1201 | Soya Beans | 0.15 |
| | | 4101 | Raw Hides And Skins Of Bovine Or Equine Animals, Not Tanned | 0.15 |
| | | 0401 | Milk And Cream, Not Concentrated Or Sweetened | 0.14 |
| | | 1003 | Barley | 0.13 |
| | Tanzania | 2 digits | | |
| | | 44 | Wood and articles of wood; wood charcoal. | 11.91 |
| | | 48 | Paper and paperboard; articles of paper pulp, of paper or of paperboard. | 7.59 |
| | | 52 | Cotton. | 5.74 |
| | | 74 | Copper and articles thereof. | 5.61 |
| | | 63 | Other made up textile articles; sets; worn clothing and worn textile articles; rags. | 5.44 |
| | | 39 | Plastics and articles thereof. | 2.45 |
| | | 22 | Beverages, spirits and vinegar. | 2.38 |
| | | 23 | Residues and waste from the food industries; prepared animal fodder. | 2.01 |
| | | 05 | Products of animal origin, not elsewhere specified or included. | 1.94 |
| | | 72 | Iron and steel. | 1.52 |
| | | 10 | Cereals. | 1.16 |
| | | 07 | Edible vegetables and certain roots and tubers. | 1.15 |
| | | 70 | Glass and glassware. | 1.05 |
| | | 12 | Oil seeds and oleaginous fruits; miscellaneous grains, seeds and fruit; industrial or medicinal plants; straw and fodder. | 0.97 |
| | | 60 | Knitted or crocheted fabrics. | 0.91 |
| | | 84 | Nuclear reactors, boilers, machinery and mechanical appliances; parts thereof. | 0.83 |
| | | 85 | Electrical machinery and equipment and parts thereof; sound recorders and reproducers, television image and sound recorders and reproducers, and parts and accessories of such articles. | 0.75 |
| | | 76 | Aluminium and articles thereof. | 0.73 |
| | | 27 | Mineral fuels, mineral oils and products of their distillation; bituminous substances; mineral waxes. | 0.71 |
| | | 31 | Fertilisers. | 0.65 |
| | | 17 | Sugars and sugar confectionery. | 0.61 |
| | | 4 digits | | |
| | | 4403 | Wood In The Rough Or Roughly Squared | 11.34 |
| | | 4804 | Uncoated Kraft Paper And Paperboard, In Rolls Or Sheets (Excl. 48.02+03) | 7.20 |
| | | 7408 | Copper Wire | 5.61 |
| | | 5203 | Cotton, Carded Or Combed | 3.32 |
| | | 6305 | Sacks And Bags, Used For Packing Goods | 2.70 |
| | | 3923 | Articles For Conveyance Or Packing Of Goods, Of Plastics | 2.08 |
| | | 2306 | Oil-Cake And Other Solid Residues, Of Vegetable Fats | 1.97 |
| | | 0511 | Animal Products, Nes; Dead Of Chapters 1 And 3, Unfit For Human Consum. | 1.94 |

| Partner state | Ctry of Origin | HS level | Description of Goods | CIF Value |
|------------------|-------------------|----------|---|--------------|
| | | 6304 | Other Furnishing Articles, Nes (Excl. Of 94.04) | 1.92 |
| | | 5205 | Cotton Yarn, With >=85% Cotton, Not Put Up For Retail Sale | 1.22 |
| | | 7010 | Carboys, Bottles, Flasks Ampoules, Etc; Stoppers, Lids, Of Glass | 1.04 |
| | | 2203 | Beer Made From Malt | 1.00 |
| | | 2206 | Other Fermented Beverages | 0.93 |
| | | 1005 | Maize(Corn) | 0.93 |
| | | 7206 | Iron And Non-Alloy Steel In Ingots Or Other Primary Forms, Nes | 0.80 |
| | | 7601 | Unwrought Aluminium | 0.72 |
| | | 6006 | Other Knitted Or Crocheted Fabrics. | 0.67 |
| | | 0703 | Onions, Shallots, Garlic, LeeksEtc, Fresh Or Chilled | 0.64 |
| | | 2711 | Petroleum Gases And Other Gaseous Hydrocarbons | 0.57 |
| | | 4407 | Wood Sawn Or Chipped Lengthwise, Sliced Or Peeled, >6Mm Thick | 0.54 |
| | | 1209 | Seeds, Fruits And Spores, Of A Kind Used For Sowing | 0.53 |
| anzania | Kenya | 2 digits | | |
| | | 69 | Ceramic Products | 58.93 |
| | | 27 | Mineral Fuels, Oils & Product Of Their Distillation; Etc | 23.7 |
| | | 87 | Vehicles O/T Railw/Tramw Roll-Stock, Pts & Accessories | 8.21 |
| | | 84 | Nuclear Reactors, Boiliers, Mchy & Mech Appliance; Parts | 7.62 |
| | | 73 | Articles Of Iron Or Steel | 5.48 |
| | | 72 | Iron And Steel | 5.35 |
| | | 30 | Pharmaceutical Products | 4.72 |
| | | 38 | Miscellaneous Chemical Products | 4.38 |
| | | 39 | Plastics And Articles Thereof | 4.29 |
| | | 49 | Printed Books, Newspapers, Pictures & Other Product Etc | 3.64 |
| | | 76 | Aluminium And Articles Thereof | 3.39 |
| | | 48 | Paper & Paperboard; Art Of Paper Pulp, Paper/Paperboard | 3.09 |
| | | 34 | Soap, Organic Surface-Active Agents, Washing Prep, Etc | 3.04 |
| | | 40 | Rubber And Articles Thereof | 2.85 |
| | | 85 | Electrical Mchy Equip Parts Thereof; Sound Recorder Etc | 2.63 |
| | | 11 | Prod Mill Indust; Malt; Starches; Inulin; Wheat Gluten | 2.57 |
| | | 15 | Animal/Veg Fats & Oils & Their Cleavage Products; Etc | 2.47 |
| | | 28 | Inorgn Chem; Compds Of Prec Met, Radioact Elements Etc | 2.45 |
| | | 25 | Salt; Sulphur; Earth & Ston; Plastering Mat; Lime & Cem | 1.20 |
| | | 10 | Cereals | 1.18 |
| | | 02 | Meat And Edible Meat Offal | 1.17 |
| | | 24 | Tobacco And Manufactured Tobacco Substitutes | 1.16 |
| | | 4 digits | | |
| | | 6908 | Glazed Ceramic Flags, Paving, Hearth Or Wall Tiles; Mozaic Cubes, Etc | 58.8 |
| | | 2710 | Petroleum Oils And Oils Obtained From Bituminous Minerals, Other Than Crude | 23.1 |
| | | 3004 | Medicaments Of Mixed Or Unmixed Products, For Retail Sale | 4.30 |

| Partner state | Ctry of Origin | HS level | Description of Goods | CIF Values |
|---------------|-------------------|----------|--|---------------|
| | | 3808 | Insecticides, Rodenticides And Similar Products, For Retail Sale | 3.84 |
| | | 7210 | Rolled Iron Or Non-Alloy Steel, >=600Mm Wide, Clad, Plated Or Coated | 3.76 |
| | | 8716 | Trailers And Semi-Trailers; Other Vehicles, Not Machanically Propelled | 3.43 |
| | | 4911 | Other Printed Matter, Including Printed Pictures And Photographs | 3.37 |
| | | 7606 | Aluminium Plates, Sheets And Strip, >0.2Mm Thick | 2.76 |
| | | 8431 | Parts Suitable For Use With The Machinery Of 84.25 To 84.30 | 2.69 |
| | | 3402 | Non-Soap Surface-Active Agents; Washing Preparations In Powder, Liquid Etc | 2.55 |
| | | 8704 | Motor Vehicles For The Transport Of Goods | 2.54 |
| | | 1108 | Starches And Inulin | 2.49 |
| | | 4011 | New Pneumatic Tyres, Of Rubber | 2.46 |
| | | 7306 | Other Tubes, Pipes And Hollow Profiles Of Iron Or Steel, Welded, Nes | 2.12 |
| | | 4819 | Cartons, Boxes, Etc; Box Files, Etc, Of Paper, Paperboard, Etc | 1.76 |
| | | 1517 | Margarine; Edible Preparations Of Animal Or Vegetable Fats Or Oils, Nes | 1.70 |
| | | 8702 | Public-Transport Type Passenger Motor Vehicles | 1.39 |
| | | 3923 | Articles For Conveyance Or Packing Of Goods, Of Plastics | 1.31 |
| | | 7308 | Iron/Steel Structures And Parts Thereof; Plates, Rods Therefor | 1.27 |
| | | 1005 | Maize(Corn) | 1.11 |
| | Uganda | 2 digits | | |
| | | 24 | Tobacco And Manufactured Tobacco Substitutes | 1.35 |
| | | 10 | Cereals | 1.08 |
| | | 25 | Salt; Sulphur; Earth & Ston; Plastering Mat; Lime & Cem | 0.51 |
| | | 87 | Vehicles O/T Railw/Tramw Roll-Stock, Pts & Accessories | 0.45 |
| | | 63 | Other Made Up Textile Articles; Sets; Worn Clothing Etc | 0.37 |
| | | 85 | Electrical Mchy Equip Parts Thereof; Sound Recorder Etc | 0.24 |
| | | 07 | Edible Vegetables And Certain Roots And Tubers | 0.18 |
| | | 94 | Furniture; Bedding, Mattress, Matt Support, Cushion Etc | 0.13 |
| | | 72 | Iron And Steel | 0.13 |
| | | 84 | Nuclear Reactors, Boiliers, Mchy & Mech Appliance; Parts | 0.11 |
| | | 34 | Soap, Organic Surface-Active Agents, Washing Prep, Etc | 0.10 |
| | | 90 | Optical, Photo, Cine, Meas, Checking, Precision, Etc | 0.09 |
| | | 39 | Plastics And Articles Thereof | 0.09 |
| | | 40 | O'll Out of Oliver's Ferting Missell Out of Oct. 15, 1151 | 0.07 |
| | | 12 | Oil Seed, Oleagi Fruits; Miscell Grain, Seed, Fruit Etc | 0.07 |
| | | 22 | Beverages, Spirits And Vinegar | 0.07 |
| | | 73 | Articles Of Iron Or Steel | 0.05 |
| | | 30 | Pharmaceutical Products | 0.05 |
| | | 44 | Wood And Articles Of Wood; Wood Charcoal | 0.04 |
| | | 48 | Paper & Paperboard; Art Of Paper Pulp, Paper/Paperboard | 0.04 |
| | 1 | 76 | Aluminium And Articles Thereof | 0.02 |

| Table 5b | : Intra-EA | C Trade of | the Major twenty imports, 2006 (Values in US\$ million) | |
|------------------|-------------------|------------|--|---------------|
| Partner state | Ctry of Origin | HS level | Description of Goods | CIF Values |
| | | 4 digits | | |
| | | 2401 | Unmanufactured Tobacco; Tobacco Refuse | 1.35 |
| | | 1005 | Maize(Corn) | 1.08 |
| | | 2523 | Portland Cement, Aluminous Cement, Persulphate Cement, Etc | 0.51 |
| | | 8703 | Motor Cars And Other Motor Vehicles For The Transport Of Persons | 0.41 |
| | | 6309 | Worn Clothing | 0.35 |
| | | 8537 | Boards Equipped With Two Or More Apparatus Of 85.35 Or 85.36 | 0.20 |
| | | 0713 | Dried Leguminous Vegetables, Shelled | 0.18 |
| | | 9403 | Other Furniture And Parts Thereof | 0.13 |
| | | 7210 | Rolled Iron Or Non-Alloy Steel, >=600Mm Wide, Clad, Plated Or Coated | 0.11 |
| | | 3402 | Non-Soap Surface-Active Agents; Washing Preparations In Powder, Liquid Etc | 0.09 |
| | | 1209 | Seeds, Fruits And Spores, Of A Kind Used For Sowing | 0.07 |
| | | 3925 | Builders' Ware Of Plastics, Nes | 0.05 |
| | | 2201 | Waters, (Incl. Mineral Waters And Aerated Waters); Ice And Snow | 0.04 |
| | | 3004 | Medicaments Of Mixed Or Unmixed Products, For Retail Sale | 0.04 |
| | | 8480 | Moulding Boxes For Metal Foundry; Mould Bases/Patterns For Metal, Etc | 0.04 |
| | | 7306 | Other Tubes, Pipes And Hollow Profiles Of Iron Or Steel, Welded, Nes | 0.04 |
| | | 8441 | Other Machinery For Making Up Paper Pulp, Paper Or Paperboard, Nes | 0.03 |
| | | 9004 | Spectacles, Goggles And The Like, Corrective, Protective Or Other | 0.03 |
| | | 9009 | Photocopying Apparatus | 0.03 |
| | | 4419 | Tableware And Kitchen wear, Of Wood | 0.03 |
| | | 8504 | Electrical Transformers, Static Converters And Inductors | 0.03 |

Source: Revenue Authorities and National Statistical Offices of Partner States

| | Country of | _ | | | | _ |
|---------------|------------|----------|--|--------|--------|----------|
| Partner State | origin | Hs level | Description | 2005 | 2006 | % change |
| Uganda | Kenya | 2 digits | | | | |
| | | 27 | Mineral fuels, oils & product of their distillation; etc | 278.45 | 130.90 | -52.99 |
| | | 25 | Salt; sculpture; earth & stone; plastering mat; lime & cem | 38.54 | 35.20 | -8.67 |
| | | 48 | Paper & paperboard; art of paper pulp, paper/paperboard | 18.94 | 21.53 | 13.66 |
| | | 72 | Iron and steel | 29.12 | 19.08 | -34.49 |
| | | 39 | Plastics and articles thereof | 13.02 | 16.55 | 27.09 |
| | | 30 | Pharmaceutical products | 11.60 | 13.73 | 18.31 |
| | | 87 | Vehicles o/t railw/tramw roll-stock, pts & accessories | 14.95 | 12.83 | -14.20 |
| | | 22 | Beverages, spirits and vinegar | 5.70 | 11.26 | 97.37 |
| | | 70 | Glass and glassware | 3.73 | 9.59 | 157.12 |
| | | 34 | Soap, organic surface-active agents, washing prep, etc | 8.77 | 9.15 | 4.31 |
| | | 17 | Sugars and sugar confectionery | 4.35 | 7.17 | 64.63 |
| | | 31 | Fertilisers | 5.28 | 7.05 | 33.42 |
| | | 84 | Nuclear reactors, boiliers, mchy & mech appliance; parts | 6.74 | 6.78 | 0.57 |
| | | 63 | Other made up textile articles; sets; worn clothing etc | 5.03 | 6.02 | 19.55 |
| | | 73 | Articles of iron or steel | 4.14 | 5.89 | 42.15 |
| | | 15 | Animal/veg fats & oils & their cleavage products; etc | 8.85 | 5.78 | -34.71 |
| | | 24 | Tobacco and manufactured tobacco substitutes | 0.82 | 5.52 | 575.25 |
| | | 38 | Miscellaneous chemical products | 0.06 | 5.37 | 9254.74 |
| | | 83 | Miscellaneous articles of base metal | 3.97 | 5.31 | 33.83 |
| | | 64 | Footwear, gaiters and the like; parts of such articles | 3.80 | 5.19 | 36.46 |
| | | 4 digits | | | | 0.00 |
| | | 2710 | Petroleum oils, etc, (excl. crude); preparations thereof, nes | 274.02 | 119.94 | -56.23 |
| | | 2523 | Portland cement, aluminous cement, persulphate cement, etc | 30.13 | 26.63 | -11.59 |
| | | 7210 | Rolled iron or non-alloy steel, >=600mm wide, clad, plated or coated | 13.88 | 12.95 | -6.67 |
| | | 3004 | Medicaments of mixed or unmixed products, for retail sale | 9.79 | 10.99 | 12.27 |
| | | 4819 | Cartons, boxes, etc; box files, etc, of paper, paperboard, etc | 7.52 | 10.99 | 46.08 |
| | | 7010 | Carboys, bottles, flasks ampoules, etc; stoppers, lids, of glass | 2.94 | 8.65 | 194.36 |

| | Country of | | | | | |
|---------------|------------|----------|---|-------|------|----------|
| Partner State | origin | Hs level | Description | 2005 | 2006 | % change |
| | | 3923 | Articles for the of goods, of plastics; stopers, etc, of plastics | 3.47 | 6.63 | 91.12 |
| | | 2501 | Salt and pure sodium chloride; sea water | 6.06 | 6.30 | 3.98 |
| | | 3401 | Soap; organic surface-active products in bars, etc; paper with soap,etc | 4.27 | 6.04 | 41.48 |
| | | 2402 | Cigars, cigarillos, cigarettes, etc, of tobacco or tobacco substitutes | 0.82 | 5.52 | 575.21 |
| | | 8309 | Stoppers, caps and lids, capsules for bottles of base metal | 3.60 | 4.98 | 38.07 |
| | | 3105 | Mineral or chemical fertilizers, nes; other fertilizers; goods =<10kg | 4.34 | 4.80 | 10.50 |
| | | 2207 | Ethyl alcohol, undenatured of >=80% alcohol, denatured spirits | 3.64 | 4.73 | 29.93 |
| | | 8716 | Trailers and semi-trailers; other vehicles, not machanically propelled | 5.08 | 4.51 | -11.18 |
| | | 2716 | Electrical energy | 0.00 | 4.43 | - |
| | | 8702 | Public-transport type passenger motor vehicles | 4.69 | 4.33 | -7.65 |
| | | 1704 | Sugar confectionery (incl. white chocolate), not containing cocoa | 3.00 | 4.30 | 43.59 |
| | | 7209 | Cold-rolled iron or non-alloy steel, >=600mm wide | 11.59 | 4.30 | -62.90 |
| | | 6301 | Blanketsand travelling rugs | 3.67 | 3.84 | 4.71 |
| | Tanzania | 2 digits | | | 0.00 | 0.00 |
| | | 72 | Iron and steel | 6.76 | 6.07 | -10.21 |
| | | 15 | Animal/veg fats & oils & their cleavage products; etc | 1.40 | 5.22 | 273.43 |
| | | 17 | Sugars and sugar confectionery | 5.46 | 3.46 | -36.72 |
| | | 63 | Other made up textile articles; sets; worn clothing etc | 1.28 | 2.41 | 87.88 |
| | | 85 | Electrical mchy equip parts thereof; sound recorder etc | 0.79 | 1.94 | 144.06 |
| | | 70 | Glass and glassware | 2.27 | 1.25 | -44.77 |
| | | 39 | Plastics and articles thereof | 0.75 | 1.15 | 52.80 |
| | | 27 | Mineral fuels, oils & product of their distillation; etc | 2.65 | 1.13 | -57.46 |
| | | 87 | Vehicles o/t railw/tramw roll-stock, pts & accessories | 0.05 | 0.95 | 1739.68 |
| | | 84 | Nuclear reactors, boiliers, mchy & mech appliance; parts | 0.61 | 0.68 | 12.79 |
| | | 22 | Beverages, spirits and vinegar | 0.77 | 0.68 | -11.13 |
| | | 09 | Coffee, tea, mate and spices | 0.00 | 0.64 | 15872.20 |
| | | 56 | Wadding, felt & nonwoven; yarns; twine, cordage, etc | 0.19 | 0.30 | 57.42 |
| | | 64 | Footwear, gaiters and the like; parts of such articles | 0.11 | 0.29 | 170.44 |

| | Country of | | | | | |
|---------------|------------|----------|--|------|------|----------|
| Partner State | origin | Hs level | Description | 2005 | 2006 | % change |
| | | 31 | Fertilisers | 0.15 | 0.29 | 85.42 |
| | | 40 | Rubber and articles thereof | 0.02 | 0.26 | 1286.87 |
| | | 34 | Soap, organic surface-active agents, washing prep, etc | 0.18 | 0.21 | 14.03 |
| | | 48 | Paper & paperboard; art of paper pulp, paper/paperboard | 0.14 | 0.21 | 45.16 |
| | | 44 | Wood and articles of wood; wood charcoal | 0.89 | 0.17 | -80.51 |
| | | 10 | Cereals | 4.57 | 0.15 | -96.74 |
| | | 4 digits | | | | 0.00 |
| | | 7209 | Cold-rolled iron or non-alloy steel, >=600mm wide | 6.75 | 5.71 | -15.43 |
| | | 1511 | Palm oil and its fractions | 0.61 | 5.22 | 755.59 |
| | | 1701 | Cane or beet sugar and chemically pure sucrose, in solid form | 5.41 | 3.32 | -38.64 |
| | | 6304 | Other furnishing articles, nes (excl. of 94.04) | 1.05 | 1.96 | 87.34 |
| | | 8504 | Electrical transformers, static converters and inductors | 0.68 | 1.55 | 130.02 |
| | | 7010 | Carboys, bottles, flasks ampoules, etc; stoppers, lids, of glass | 2.27 | 1.25 | -44.77 |
| | | 2710 | Petroleum oils, etc, (excl. crude); preparations thereof, nes | 2.65 | 1.13 | -57.49 |
| | | 8716 | Trailers and semi-trailers; other vehicles, not machanically propelled | 0.00 | 0.90 | - |
| | | 0901 | Coffee; coffee husks and skins; coffee substitutes containing coffee | 0.00 | 0.63 | 16123.4 |
| | | 2201 | Waters, (incl. mineral waters and aerated waters); ice and snow | 0.37 | 0.42 | 15.36 |
| | | 7208 | Hot-rolled iron or non-alloy steel, >=600mm wide | 0.00 | 0.36 | - |
| | | 6305 | Sacks and bags, used for packing goods | 0.16 | 0.33 | 108.66 |
| | | 3901 | Polymers of ethylene, in primary forms | 0.03 | 0.31 | 804.54 |
| | | 3908 | Polyamides in primary forms | 0.00 | 0.28 | - |
| | | 5607 | Twine, cordage, rope and cables | 0.04 | 0.27 | 537.74 |
| | | 8474 | Machinery for sorting, agglomerating earth, stone, ores, etc | 0.00 | 0.26 | 9194.38 |
| | | 6402 | Other footwear with outer soles and uppers of rubber or plastics | 0.06 | 0.24 | 282.06 |
| | | 2203 | Beer made from malt | 0.40 | 0.24 | -38.92 |
| | | 4011 | New pneumatic tyres, of rubber | 0.02 | 0.24 | 1215.30 |
| | | 3907 | Polyethers and epoxide resins; polyesters, in primary forms | 0.20 | 0.20 | 0.10 |
| Kenya | Uganda | 2 digits | | | | 0.00 |

| | Country of | | | | | |
|---------------|------------|----------|--|-------|------|----------|
| Partner State | origin | Hs level | Description | 2005 | 2006 | % change |
| | | | Animal or vegetable fats and oils and their cleavage products; prepared edible fats; animal or | | | |
| | | 15 | vegetable waxes. | 0.55 | 2.37 | 331.99 |
| | | 24 | Tobacco and manufactured tobacco substitutes. | 11.90 | 2.21 | -81.40 |
| | | 10 | Cereals. | 0.22 | 2.19 | 885.25 |
| | | 52 | Cotton. | 0.72 | 1.91 | 166.01 |
| | | 34 | Soap, organic surface-active agents, washing preparations, lubricating preparations, artificial waxes, prepared waxes, polishing or scouring preparations, candles and similar articles, modelling pastes, "dental waxes" and dental preparations with a basis | 0.85 | 1.10 | 30.46 |
| | | 12 | Oil seeds and oleaginous fruits; miscellaneous grains, seeds and fruit; industrial or medicinal plants; straw and fodder. | 0.19 | 0.73 | 275.82 |
| | | 94 | Furniture; bedding, mattresses, mattress supports, cushions and similar stuffed furnishings; lamps and lighting fittings, not elsewhere specified or included; illuminated signs, illuminated name-plates and the like; prefabricated buildings. | 0.36 | 0.52 | 42.23 |
| | | 44 | Wood and articles of wood; wood charcoal. | 0.05 | 0.35 | 564.68 |
| | | 41 | Raw hides and skins (other than furskins) and leather. | 0.25 | 0.34 | 35.43 |
| | | 90 | Optical, photographic, cinematographic, measuring, checking, precision, medical or surgical instruments and apparatus; parts and accessories thereof. | 0.01 | 0.28 | 2036.29 |
| | | 79 | Zinc and articles thereof. | 0.01 | 0.28 | 3370.58 |
| | | 33 | Essential oils and resinoids; perfumery, cosmetic or toilet preparations. | 0.33 | 0.27 | -16.56 |
| | | 84 | Nuclear reactors, boilers, machinery and mechanical appliances; parts thereof. | 0.95 | 0.16 | -83.43 |
| | | 04 | Dairy produce; birds' eggs; natural honey; edible products of animal origin, not elsewhere specified or included. | 0.07 | 0.15 | 114.39 |
| | | 23 | Residues and waste from the food industries; prepared animal fodder. | 0.16 | 0.12 | -29.27 |
| | | 20 | Preparations of vegetables, fruit, nuts or other parts of plants. | 0.07 | 0.09 | 42.68 |
| | | 73 | Articles of iron or steel. | 0.03 | 0.09 | 220.78 |
| | | 03 | Fish and crustaceans, molluscs and other aquatic invertebrates. | 0.04 | 0.07 | 62.11 |
| | | 30 | Pharmaceutical products. | 0.01 | 0.07 | 390.70 |
| | | 87 | Vehicles other than railway or tramway rolling-stock, and parts and accessories thereof. | 0.35 | 0.06 | -82.22 |
| | | 4 digits | | | | 0.00 |
| | | 2401 | Unmanufactured Tobacco; Tobacco Refuse | 11.89 | 2.21 | -81.40 |

| | Country of | | | | | |
|---------------|------------|----------|--|------|-------|-----------|
| Partner State | origin | Hs level | Description | 2005 | 2006 | % change |
| | | 1005 | Maize(Corn) | 0.03 | 1.98 | 6718.17 |
| | | 5201 | Cotton,Not Carded Or Combed | 0.66 | 1.86 | 180.18 |
| | | 1516 | Animal Or Vegetable Fats And Oils And Fractions, Hydrogenated, Etc | 0.40 | 1.16 | 193.60 |
| | | 1511 | Palm Oil And Its Fractions Wheather Or Not Refined Not Chemically Modified | 0.00 | 0.75 | - |
| | | 3401 | Soap; Organic Surface-Active Products In Bars, Etc; Paper With Soap,Etc | 0.65 | 0.63 | -2.69 |
| | | 9403 | Other Furniture And Parts Thereof | 0.36 | 0.52 | 42.23 |
| | | 3402 | Non-Soap Surface-Active Agents; Washing Preparations In Powder, Liquid Etc | 0.19 | 0.47 | 141.29 |
| | | 1512 | Sunflower-Seed, Safflower Or Cotton-Seed Oil And Their Fractions | 0.00 | 0.46 | - |
| | | 4403 | Wood In The Rough Or Roughly Squared | 0.00 | 0.33 | - |
| | | 9015 | Surveying, Hydrographic, Oceanographic Instruments/Appliances, Nes | 0.00 | 0.28 | 289098.14 |
| | | 1211 | Plants And Parts Of Plants, Of A Kind Used In Perfumery, PharmacyEtc | 0.00 | 0.27 | - |
| | | 7901 | Unwrought Zinc | 0.00 | 0.25 | - |
| | | 3304 | Beauty, Make-Up, Skin-Care (Incl. Suntan), Manicure Preparations | 0.19 | 0.22 | 17.23 |
| | | 1207 | Other Oil Seeds And Oleaginous Fruits | 0.13 | 0.19 | 47.40 |
| | | 4103 | Other Raw Hides And Skins, Fresh Or Preserved, Not Tanned, Nes | 0.17 | 0.18 | 4.59 |
| | | 1201 | Soya Beans | 0.00 | 0.15 | 3689.71 |
| | | 4101 | Raw Hides And Skins Of Bovine Or Equine Animals, Not Tanned | 0.03 | 0.15 | 477.35 |
| | | 0401 | Milk And Cream, Not Concentrated Or Sweetened | 0.07 | 0.14 | 118.82 |
| | | 1003 | Barley | 0.00 | 0.13 | - |
| | Tanzania | 2 digits | | | | 0.00 |
| | | 44 | Wood and articles of wood; wood charcoal. | 0.39 | 11.91 | 2942.32 |
| | | 48 | Paper and paperboard; articles of paper pulp, of paper or of paperboard. | 2.06 | 7.59 | 268.95 |
| | | 52 | Cotton. | 4.28 | 5.74 | 34.00 |
| | | 74 | Copper and articles thereof. | 0.70 | 5.61 | 706.03 |
| | | 63 | Other made up textile articles; sets; worn clothing and worn textile articles; rags. | 6.11 | 5.44 | -10.95 |
| | | 39 | Plastics and articles thereof. | 3.68 | 2.45 | -33.46 |
| | | 22 | Beverages, spirits and vinegar. | 2.28 | 2.38 | 4.70 |
| | | 23 | Residues and waste from the food industries; prepared animal fodder. | 1.54 | 2.01 | 30.36 |

| | Country of | | | | | |
|---------------|------------|----------|--|------|-------|-----------|
| Partner State | origin | Hs level | Description | 2005 | 2006 | % change |
| | | 05 | Products of animal origin, not elsewhere specified or included. | 1.35 | 1.94 | 43.15 |
| | | 72 | Iron and steel. | 1.95 | 1.52 | -21.75 |
| | | 10 | Cereals. | 3.42 | 1.16 | -66.20 |
| | | 07 | Edible vegetables and certain roots and tubers. | 0.58 | 1.15 | 98.99 |
| | | 70 | Glass and glassware. | 1.19 | 1.05 | -11.89 |
| | | 12 | Oil seeds and oleaginous fruits; miscellaneous grains, seeds and fruit; industrial or medicinal plants; straw and fodder. | 0.31 | 0.97 | 211.40 |
| | | 60 | Knitted or crocheted fabrics. | 0.70 | 0.91 | 29.44 |
| | | 84 | Nuclear reactors, boilers, machinery and mechanical appliances; parts thereof. | 1.46 | 0.83 | -43.22 |
| | | 85 | Electrical machinery and equipment and parts thereof; sound recorders and reproducers, television image and sound recorders and reproducers, and parts and accessories of such articles. | 1.12 | 0.75 | -32.92 |
| | | 76 | Aluminium and articles thereof. | 0.47 | 0.73 | 56.24 |
| | | 27 | Mineral fuels, mineral oils and products of their distillation; bituminous substances; mineral waxes. | 0.55 | 0.71 | 28.79 |
| | | 31 | Fertilisers. | 0.00 | 0.65 | 152618.65 |
| | | 17 | Sugars and sugar confectionery. | 0.40 | 0.61 | 52.34 |
| | | 4 digits | | | | 0.00 |
| | | 4403 | Wood In The Rough Or Roughly Squared | 0.00 | 11.34 | - |
| | | 4804 | Uncoated Kraft Paper And Paperboard, In Rolls Or Sheets (Excl. 48.02+03) | 2.00 | 7.20 | 259.11 |
| | | 7408 | Copper Wire | 0.70 | 5.61 | 706.03 |
| | | 5203 | Cotton, Carded Or Combed | 1.29 | 3.32 | 157.11 |
| | | 6305 | Sacks And Bags, Used For Packing Goods | 1.47 | 2.70 | 83.84 |
| | | 3923 | Articles For Conveyance Or Packing Of Goods, Of Plastics | 3.51 | 2.08 | -40.78 |
| | | 2306 | Oil-Cake And Other Solid Residues, Of Vegetable Fats | 1.52 | 1.97 | 29.22 |
| | | 0511 | Animal Products, Nes; Dead Of Chapters 1 And 3, Unfit For Human Consum. | 1.35 | 1.94 | 43.15 |
| | | 6304 | Other Furnishing Articles, Nes (Excl. Of 94.04) | 3.91 | 1.92 | -50.92 |
| | | 5205 | Cotton Yarn, With >=85% Cotton, Not Put Up For Retail Sale | 1.13 | 1.22 | 8.04 |
| | | 7010 | Carboys, Bottles, Flasks Ampoules, Etc; Stoppers, Lids, Of Glass | 1.19 | 1.04 | -12.44 |
| |] | 2203 | Beer Made From Malt | 1.25 | 1.00 | -20.00 |

| Table 5c: Intra- | | the Major tv | venty imports of 2006 compared to 2005(Values in US \$ Million) | T | | T |
|------------------|-------------------|--------------|---|-------|-------|----------|
| Partner State | Country of origin | Hs level | Description | 2005 | 2006 | % change |
| railliei State | Origin | 2206 | Other Fermented Beverages | 0.99 | 0.93 | -5.70 |
| | | 1005 | Maize(Corn) | 2.38 | 0.93 | -61.10 |
| | | 7206 | Iron And Non-Alloy Steel In Ingots Or Other Primary Forms, Nes | 1.49 | 0.80 | -46.42 |
| | | 7601 | Unwrought Aluminium | 0.46 | 0.72 | 56.60 |
| | | 6006 | Other Knitted Or Crocheted Fabrics. | 0.56 | 0.67 | 20.69 |
| | | 0703 | Onions, Shallots, Garlic, LeeksEtc, Fresh Or Chilled | 0.29 | 0.64 | 121.01 |
| | | 2711 | Petroleum Gases And Other Gaseous Hydrocarbons | 0.01 | 0.57 | 8789.95 |
| | | 4407 | Wood Sawn Or Chipped Lengthwise, Sliced Or Peeled, >6Mm Thick | 0.15 | 0.54 | 261.76 |
| | | 1209 | Seeds, Fruits And Spores, Of A Kind Used For Sowing | 0.00 | 0.53 | |
| Tanzania | Kenya | 2 digits | Social, France and Sporos, Strating Social Streeting | 0.00 | 0.00 | 0.00 |
| | Ronya | 27 | Mineral Fuels, Oils & Product Of Their Distillation; Etc | 63.42 | 59.68 | -5.90 |
| | | 69 | Ceramic Products | 0.78 | 59.00 | 7479.92 |
| | | 84 | Nuclear Reactors, Boilers, Mchy & Mech Appliance; Parts | 14.97 | 9.78 | -34.65 |
| | | 87 | Vehicles O/T Railw/Tranw Rool-Stock, Pts & Accessories | 8.60 | 8.58 | -0.32 |
| | | 72 | Iron And Steel | 9.83 | 6.02 | -38.74 |
| | | 73 | Articles Of Iron And Steel | 3.08 | 5.88 | 91.12 |
| | | 30 | Pharmaceutical Products | 6.95 | 5.75 | -17.26 |
| | | 38 | Miscellaneous Chemical Products | 4.71 | 4.77 | 1.30 |
| | | 39 | Plastics And Articles Thereof | 6.25 | 4.66 | -25.44 |
| | | 49 | Printed Books, Newspapers, Pictures & Other Product Etc | 1.52 | 3.64 | 140.13 |
| | | 76 | Aluminium And Articles Thereof | 2.94 | 3.48 | 18.15 |
| | | 40 | Rubber And Articles Thereof | 4.29 | 3.36 | -21.75 |
| | | 34 | Soap, Organic Surface-Active Agents, Washing Prep, Etc | 4.78 | 3.35 | -29.94 |
| | | 48 | Paper & Paperboard; Art Of Paper Pulp, Paper/Paperboard | 4.29 | 3.33 | -22.36 |
| | | 85 | Electrical Mchy Equip Parts Thereof; Sound Recorder Etc | 3.23 | 3.23 | -0.17 |
| | | 15 | Animal/Veg Fats & Oil & Their Cleavage Products; Etc | 3.20 | 2.93 | -8.52 |
| | | 28 | Inorgn Chem; Compds Of Prec Met, Radioact Elements Etc | 3.70 | 2.83 | -23.58 |
| | | 11 | Prod Mill Indust; Malt; Starches; Insulin; Wheat Gluten | 2.21 | 2.60 | 17.72 |

| Partner State | Country of origin | Hs level | Description | 2005 | 2006 | % chang |
|---------------|-------------------|----------|---|-------|-------|---------|
| | | 25 | Salt; Sulphur; Earth & Ston; Plastering Mat; Lime & Cem | 1.49 | 1.43 | -4.13 |
| | | 02 | Meat And Edible Meat Offal | 1.24 | 1.27 | 2.88 |
| | | 4 digits | | | | 0.00 |
| | | 2710 | Petroleum Oils And Oils Obtained From Bituminous Minerals, Other Than Crude | 62.93 | 59.13 | -6.02 |
| | | 6908 | Glazed Ceramic Flags, Paving, Hearth Or Wall Tiles; Mozaic Cubes, Etc | 0.53 | 58.85 | 10925. |
| | | 3004 | Medicaments Of Mixed Or Unmixed Products, For Retail Sale | 6.19 | 5.26 | -14.89 |
| | | 8431 | Parts Suitable For Use With The Machinery Of 84.25 To 84.30 | 2.06 | 4.21 | 104.0 |
| | | 3808 | Insecticides, Rodenticides And Similar Products, For Retail Sale | 2.76 | 4.21 | 52.28 |
| | | 7210 | Rolled Iron Or Non-Alloy Steel, >=600Mm Wide, Clad, Plated Or Coated | 4.68 | 4.17 | -11.0 |
| | | 8716 | Trailers And Semi-Trailers; Other Vehicles, Not Machanically Propelled | 2.18 | 3.74 | 72.1 |
| | | 4911 | Other Printed Matter, Including Printed Pictures And Photographs | 1.13 | 3.37 | 197.0 |
| | | 4011 | New Pneumatic Tyres, Of Rubber | 3.55 | 2.93 | -17.5 |
| | | 3402 | Non-Soap Surface-Active Agents; Washing Preparations In Powder, Liquid Etc | 4.09 | 2.83 | -30.9 |
| | | 7606 | Aluminium Plates, Sheets And Strip, >0.2Mm Thick | 2.34 | 2.76 | 18.20 |
| | | 8704 | Motor Vehicles For The Transport Of Goods | 3.47 | 2.54 | -26.5 |
| | | 1108 | Starches And Inulin | 2.16 | 2.52 | 16.3 |
| | | 7306 | Other Tubes, Pipes And Hollow Profiles Of Iron Or Steel, Welded, Nes | 0.97 | 2.32 | 139.4 |
| | | 1517 | Margarine; Edible Preparations Of Animal Or Vegetable Fats Or Oils, Nes | 2.46 | 2.04 | -17.1 |
| | | 4819 | Cartons, Boxes, Etc; Box Files, Etc, Of Paper, Paperboard, Etc | 2.74 | 1.88 | -31.6 |
| | | 8430 | Earth Moving Machinery, Nes; Pile-Drvers/Extractors; Snow-Ploughs | 7.14 | 1.44 | -79.7 |
| | | 3923 | Articles For Conveyance Or Packing Of Goods, Of Plastics | 2.44 | 1.44 | -40.9 |
| | | 7308 | Iron/Steel Structures And Parts Thereof; Plates, Rods Therefor | 0.82 | 1.43 | 73.5 |
| | | 8702 | Public-Transport Type Passenger Motor Vehicles | 0.97 | 1.39 | 43.79 |
| | Uganda | 2 digits | | | | 0.00 |
| | | 24 | Tobacco And Manufactured Tobacco Substitutes | 2.92 | 1.35 | -53.9 |
| | | 10 | Cereals | 0.55 | 1.08 | 98.3 |
| | | 25 | Salt; Sulphur; Earth & Ston; Plastering Mat; Lime & Cem | 0.11 | 0.57 | 423.6 |
| | | 87 | Vehicles O/T Railw/Tranw Rool-Stock, Pts & Accessories | 0.13 | 0.45 | 258.6 |

| | Country of | • | wenty imports of 2006 compared to 2005(Values in US \$ Million) | | | |
|---------------|------------|----------|--|------|------|----------|
| Partner State | origin | Hs level | Description | 2005 | 2006 | % change |
| | | 63 | Other Made Up Textile Articles; Sets; Worn Clothing Etc | 0.07 | 0.39 | 471.99 |
| | | 85 | Electrical Mchy Equip Parts Thereof; Sound Recorder Etc | 0.13 | 0.24 | 76.01 |
| | | 07 | Edible Vegetables And Certain Roots And Tubers | 0.54 | 0.18 | -67.30 |
| | | 94 | Furniture; Bedding, Mattress, Matt Support, Cushion Etc | 0.11 | 0.13 | 14.47 |
| | | 72 | Iron And Steel | 0.04 | 0.13 | 265.80 |
| | | 34 | Soap, Organic Surface-Active Agents, Washing Prep, Etc | 0.20 | 0.12 | -41.45 |
| | | 84 | Nuclear Reactors, Boilers, Mchy & Mech Appliance; Parts | 0.79 | 0.11 | -86.05 |
| | | 39 | Plastics And Articles Thereof | 0.26 | 0.10 | -61.78 |
| | | 90 | Optical, Photo, Cine, Meas, Checking, Precision, Etc | 0.04 | 0.09 | 121.27 |
| | | 12 | Oil Seed, Oleagi Fruits; Miscell Grain, Seed, Fruit Etc | 0.01 | 0.07 | 1212.04 |
| | | 22 | Beverages, Spirits And Vinegar | 0.06 | 0.07 | 16.81 |
| | | 73 | Articles Of Iron And Steel | 0.06 | 0.06 | -6.55 |
| | | 30 | Pharmaceutical Products | 0.02 | 0.05 | 151.30 |
| | | 44 | Wood And Articles Of Wood; Wood Charcoal | 0.01 | 0.04 | 191.69 |
| | | 48 | Paper & Paperboard; Art Of Paper Pulp, Paper/Paperboard | 0.10 | 0.04 | -64.94 |
| | | 76 | Aluminium And Articles Thereof | 0.01 | 0.02 | 219.18 |
| | | 4 digits | | | | 0.00 |
| | | 2401 | Unmanufactured Tobacco; Tobacco Refuse | 2.92 | 1.35 | -53.92 |
| | | 1005 | Maize(Corn) | 0.54 | 1.08 | 99.85 |
| | | 2523 | Portland Cement, Aluminous Cement, Persulphate Cement, Etc | 0.11 | 0.57 | 425.26 |
| | | 8703 | Motor Cars And Other Motor Vehicles For The Transport Of Persons | 0.01 | 0.41 | 3623.75 |
| | | 6309 | Worn Clothing | 0.03 | 0.35 | 1241.59 |
| | | 8537 | Boards Equipped With Two Or More Apparatus Of 85.35 Or 85.36 | 0.00 | 0.20 | - |
| | | 0713 | Dried Leguminous Vegetables, Shelled | 0.52 | 0.18 | -66.54 |
| | | 9403 | Other Furniture And Parts Thereof | 0.04 | 0.13 | 270.71 |
| | | 3402 | Non-Soap Surface-Active Agents; Washing Preparations In Powder, Liquid Etc | 0.20 | 0.11 | -46.73 |
| | | 7210 | Rolled Iron Or Non-Alloy Steel, >=600Mm Wide, Clad, Plated Or Coated | 0.00 | 0.11 | 17326.3 |
| | | 1209 | Seeds, Fruits And Spores, Of A Kind Used For Sowing | 0.00 | 0.07 | - |

| Table 5c: Intra- | EAC Trade of | the Major tv | wenty imports of 2006 compared to 2005(Values in US \$ Million) | | | |
|------------------|--------------|--------------|---|------|------|----------|
| | Country of | | | | | |
| Partner State | origin | Hs level | Description | 2005 | 2006 | % change |
| | | 3925 | Builders' Ware Of Plastics, Nes | 0.00 | 0.05 | 24443.69 |
| | | 7306 | Other Tubes, Pipes And Hollow Profiles Of Iron Or Steel, Welded, Nes | 0.02 | 0.04 | 98.98 |
| | | 2201 | Waters, (Incl. Mineral Waters And Aerated Waters); Ice And Snow | 0.05 | 0.04 | -21.94 |
| | | 3004 | Medicaments Of Mixed Or Unmixed Products, For Retail Sale | 0.02 | 0.04 | 96.83 |
| | | 8480 | Moulding Boxes For Metal Foundry; Mould Bases/Patterns For Metal, Etc | 0.02 | 0.04 | 116.87 |
| | | 8441 | Other Machinery For Making Up Paper Pulp, Paper Or Paperboard, Nes | 0.00 | 0.03 | - |
| | | 9004 | Spectacles, Goggles And The Like, Corrective, Protective Or Other | 0.00 | 0.03 | - |
| | | 9009 | Photocopying Apparatus | 0.04 | 0.03 | -14.39 |
| | | 4419 | Tableware And Kitchenwear, Of Wood | 0.01 | 0.03 | 288.99 |

Source: Revenue Authorities Na National statistical offices of Partner States

| try | Ctry of Origin | HS level | Hs Description | CIF Value |
|-------|----------------|-------------|---|-----------|
| wanda | Kenya | 2 digits | | |
| | | 07 | Edible Vegetables And Certain Roots And Tubers | 1.4 |
| | | 15 | Animal/Veg Fats & Oils & Their Cleavage Products; Etc | 7. |
| | | 17 | Sugars And Sugar Confectionery | 1.5 |
| | | 25 | Salt; Sulphur; Earth & Ston; Plastering Mat; Lime & Cem | 4.6 |
| | | 27 | Mineral Fuels, Oils & Product Of Their Distillation; Etc | 5. |
| | | 28 | Inorgn Chem; Compds Of Prec Met, Radioact Elements Etc | 0. |
| | | 30 | Pharmaceutical Products | 1. |
| | | 31 | Fertilisers | 0. |
| | | 33 | Essential Oils & Resinoids; Perf, Cosmetic/Toilet Prep | 1. |
| | | 34 | Soap, Organic Surface-Active Agents, Washing Prep, Etc | 1. |
| | | 39 | Plastics And Articles Thereof | 2 |
| | | 48 | Paper & Paperboard; Art Of Paper Pulp, Paper/Paperboard | 2 |
| | | 63 | Other Made Up Textile Articles; Sets; Worn Clothing Etc | 0 |
| | | 64 | Footwear, Gaiters And The Like; Parts Of Such Articles | 2 |
| | | 70 | Glass And Glassware | 0 |
| | | 72 | Iron And Steel | 1 |
| | | 73 | Articles Of Iron Or Steel | 1 |
| | | 84 | Nuclear Reactors, Boiliers, Mchy & Mech Appliance; Parts | 1 |
| | | 85 | Electrical Mchy Equip Parts Thereof; Sound Recorder Etc | 1 |
| | | 94 | Furniture; Bedding, Mattress, Matt Support, Cushion Etc | 1 |
| | | 4 digits | | |
| | | 0713 | Dried Leguminous Vegetables, Shelled | 1. |
| | | 1511 | Palm Oil And Its Fractions | 6 |
| | | 1704 | Sugar Confectionery (Incl. White Chocolate), Not Containing Cocoa | 1 |
| | | 2501 | Salt And Pure Sodium Chloride; Sea Water | 4 |
| | | 2710 | Petroleum Oils, Etc, (Excl. Crude); Preparations Thereof, Nes | 3 |
| | | 2712 | Petroleum Jelly; Paraffin Wax And Other Mineral Waxes, Etc | 0 |
| | | 3004 | Medicaments Of Mixed Or Unmixed Products. For Retail Sale | 0 |
| | | 3105 | Mineral Or Chemical Fertilizers, Nes; Other Fertilizers; Goods =<10Kg | 0 |
| | | 3306 | Preparations For Oral Or Dental Hygiene (Incl. Denture Fixative) | 0 |
| | | 3401 | Soap: Organic Surface-Active Products In Bars. Etc: Paper With Soap.Etc | 0 |
| | | 3405 | Polishes And Creams, Etc, For Footwear, Etc, Excluding Waxes Of 34.04 | 0 |
| | | 3923 | Articles For The Of Goods, Of Plastics; Stopers, Etc., Of Plastics | 0 |
| | | 3924 | Tableware, Kitchenware And Toilet Articles, Of Plastics | 1. |
| | | 4011 | New Pneumatic Tyres, Of Rubber | 0 |
| | | 6301 | Blanketsand Travelling Rugs | 0 |
| | | 6402 | Other Footwear With Outer Soles And Uppers Of Rubber Or Plastics | 1. |
| | | 7010 | Table 1 Table 4 That Sale 50.00 Table 5 Photo Strike 5000 Strike 5000 | 0. |

| try | Ctry of Origin | HS level | Hs Description | CIF Value |
|-----|----------------|-------------|--|-----------|
| | | 8716 | Trailers And Semi-Trailers; Other Vehicles, Not Machanically Propelled | 0.5 |
| | | 9404 | Mattress Supports; Articles Of Bedding, Sprung, Stuffed, Etc | 0.90 |
| | Tanzania | 2 digits | | |
| | | 10 | Cereals | 1.20 |
| | | 11 | Prod Mill Indust; Malt; Starches; Inulin; Wheat Gluten | 3.39 |
| | | 17 | Sugars And Sugar Confectionery | 0.0 |
| | | 25 | Salt; Sulphur; Earth & Ston; Plastering Mat; Lime & Cem | 0.4 |
| | | 30 | Pharmaceutical Products | 0.4 |
| | | 31 | Fertilisers | 0.0 |
| | | 33 | Essential Oils & Resinoids; Perf, Cosmetic/Toilet Prep | 0.0 |
| | | 36 | Explosives; Pyrotechnic Prod; Matches; Pyrop Alloy; Etc | 0.0 |
| | | 39 | Plastics And Articles Thereof | 0.3 |
| | | 40 | Rubber And Articles Thereof | 0.0 |
| | | 48 | Paper & Paperboard; Art Of Paper Pulp, Paper/Paperboard | 0.0 |
| | | 52 | Cotton | 0.0 |
| | | 63 | Other Made Up Textile Articles; Sets; Worn Clothing Etc | 0.4 |
| | | 64 | Footwear, Gaiters And The Like; Parts Of Such Articles | 0.0 |
| | | 70 | Glass And Glassware | 0.0 |
| | | 72 | Iron And Steel | 0.4 |
| | | 82 | Tool, Implement, Cutlery, Spoon & Fork, Of Base Met Etc | 0.5 |
| | | 84 | | 0.3 |
| | | | Nuclear Reactors, Boiliers, Mchy & Mech Appliance; Parts | |
| | | 87 | Vehicles O/T Railw/Tramw Roll-Stock, Pts & Accessories | 0.0 |
| | | 94 | Furniture; Bedding, Mattress, Matt Support, Cushion Etc | 0.0 |
| | | 4 digits | | |
| | | 1006 | Rice | 1.1 |
| | | 1101 | Wheat Or Meslin Flour | 3.3 |
| | | 1701 | Cane Or Beet Sugar And Chemically Pure Sucrose, In Solid Form | 0.0 |
| | | 2501 | Salt And Pure Sodium Chloride; Sea Water | 0.0 |
| | | 2520 | Gypsum; Anhydrite; Plasters | 0.4 |
| | | 3004 | Medicaments Of Mixed Or Unmixed Products, For Retail Sale | 0.4 |
| | | 3304 | Beauty, Make-Up, Skin-Care (Incl. Suntan), Manicure Preparations | 0.0 |
| | | 3904 | Polymers Of Vinyl Chloride And Halogenated Olefins, In Primary Forms | 0.0 |
| | | 3920 | Other Plates, Of Plastics, Not Reinforced, Etc | 0.0 |
| | | 3923 | Articles For The Of Goods, Of Plastics; Stopers, Etc, Of Plastics | 0.0 |
| | | 3926 | Other Articles Of Plastics, Nes | 0.0 |
| | | 4011 | New Pneumatic Tyres, Of Rubber | 0.0 |
| | | 5201 | Cotton, Not Carded Or Combed | 0.0 |
| | | 6309 | Worn Clothing And Other Worn Articles | 0.4 |
| | | 7208 | Hot-Rolled Iron Or Non-Alloy Steel, >=600Mm Wide | 0.2 |

| try | Ctry of Origin | HS level | Hs Description | CIF Value |
|-----|----------------|-------------|---|-----------|
| - | | 7210 | Rolled Iron Or Non-Alloy Steel, >=600Mm Wide, Clad, Plated Or Coated | 0.1 |
| | | 7222 | Other Bars And Rods Of Stainless Steel; Angles, Shapes And Sections | 0.1 |
| | | 8201 | Hand Tools (Eg. Spades, Shovels, Mattocks, Picks, Hoes, Forks, Etc) | 0.3 |
| | | 8437 | Machines For Cleaning Seed; Milling Machinery | 0.3 |
| | | 9404 | Mattress Supports; Articles Of Bedding, Sprung, Stuffed, Etc | 0.0 |
| | Uganda | 2 digits | | |
| | | 11 | Prod Mill Indust; Malt; Starches; Inulin; Wheat Gluten | 3.3 |
| | | 15 | Animal/Veg Fats & Oils & Their Cleavage Products; Etc | 3.3 |
| | | 17 | Sugars And Sugar Confectionery | 0.5 |
| | | 19 | Prep Of Cereal, Flour, Starch/Milk; Pastrycooks' Prod | 0.0 |
| | | 22 | Beverages, Spirits And Vinegar | 0.0 |
| | | 24 | Tobacco And Manufactured Tobacco Substitutes | 3.0 |
| | | 25 | Salt; Sulphur; Earth & Ston; Plastering Mat; Lime & Cem | 6.9 |
| | | 30 | Pharmaceutical Products | 0. |
| | | 32 | Tanning/Dyeing Extract; Tannins & Derivs; Pigm Etc | 0. |
| | | 34 | Soap, Organic Surface-Active Agents, Washing Prep, Etc | 2. |
| | | 39 | Plastics And Articles Thereof | 0. |
| | | 44 | Wood And Articles Of Wood; Wood Charcoal | 1. |
| | | 48 | Paper & Paperboard; Art Of Paper Pulp, Paper/Paperboard | 1. |
| | | 52 | Cotton | 0. |
| | | 72 | Iron And Steel | 8. |
| | | 73 | Articles Of Iron Or Steel | 0 |
| | | 74 | Copper And Articles Thereof | 0 |
| | | 76 | Aluminium And Articles Thereof | 0 |
| | | 84 | Nuclear Reactors, Boiliers, Mchy & Mech Appliance; Parts | 0 |
| | | 85 | Electrical Mchy Equip Parts Thereof; Sound Recorder Etc | 0 |
| | | 4 digits | Electrical worly Equip Faits Thereof, Count Necoluci Ele | <u> </u> |
| | | 1101 | Wheat Or Meslin Flour | 3 |
| | | 1511 | Palm Oil And Its Fractions | 2 |
| | | 1905 | Bread, Pastry, Cakes, Etc; Communion Wafers, Rice Paper, Etc | 0 |
| | | 2203 | Beer Made From Malt | 0 |
| | | 2208 | Undenatured Ethyl Alcohol Of An Alcoholic Strength <80%; Spirits, Etc | 0 |
| | | 2403 | Other Manufactured Tobacco And Substitutes; Homogenized Tobacco, Etc | 0 |
| | | 2523 | Portland Cement, Aluminous Cement, Persulphate Cement, Etc | 6 |
| | | 3004 | Medicaments Of Mixed Or Unmixed Products, For Retail Sale | 0 |
| | | 3208 | Paints And Varnishes Based On Polymers In A Non-Aqueous Medium | 0 |
| | | 3401 | Soap; Organic Surface-Active Products In Bars, Etc; Paper With Soap,Etc | 2. |
| | | 3402 | Non-Soap Surface-Active Agents; Washing Preparations, Nes | 0. |
| | | 4412 | Plywood, Veneered Panels And Similar Laminated Wood | 1. |

| Ctry | Ctry of Origin | HS level | Hs Description | CIF Value |
|---------|----------------|-------------|---|-----------|
| | | 4820 | Registers, Account Books, Etc; Albums For Samples, Of Paper, Paperboard | 0.60 |
| | | 5208 | Woven Fabrics Of Cotton, With >=85% Cotton, But <200G/M2 | 0.34 |
| | | 7208 | Hot-Rolled Iron Or Non-Alloy Steel, >=600Mm Wide | 0.73 |
| | | 7210 | Rolled Iron Or Non-Alloy Steel, >=600Mm Wide, Clad, Plated Or Coated | 3.91 |
| | | 7214 | Iron/Steel Bars And Rods, Forged, Etc (Incl. Twisted), Uncoiled | 1.70 |
| | | 7216 | Angles, Shapes And Sections Of Iron Or Non-Alloy Steel | 0.70 |
| | | 7306 | Other Tubes, Pipes And Hollow Profiles Of Iron Or Steel, Welded, Nes | 0.4 |
| Burundi | 1,4 | 7606 | Aluminium Plates, Sheets And Strip, >0.2Mm Thick | 0.3 |
| | Kenya | 2 digits | | 0.5 |
| | | 70 | Glass And Glassware | 0.5 |
| | | 72 | Iron And Steel | 0.4 |
| | | 87 | Parts And Accessories, Nes, For Vehicles Of 87.01 To 87.05 | 0.4 |
| | | 84 | Dryers For Agricultural Products | 0.2 |
| | | 38 | Rodenticides And Similar Products, Put Up For Retail Sale, Nes | 0.1 |
| | | 39 | Other Tubes, Pipes And Hoses, Nes | 0.0 |
| | | 63 | Other Made Up Textile Articles; Sets; Worn Clothing Etc | 0.0 |
| | | 60 | Fabrics, Warp Knit, Nes, >30Cm Wide | 0.0 |
| | | 32 | Paints And Vamishes, In An Aqueous Medium, Nes | 0.0 |
| | | 73 | Tubes/Pipes/Profiles, Welded, Of Iron/Steel, Nes | 0.0 |
| | | 4 digits | | |
| | | 7010 | Carboys, Bottles, Flasks Ampoules, Etc; Stoppers, Lids, Of Glass | 0.0 |
| | | 8708 | Parts And Accessories, Nes, For Vehicles Of 87.01 To 87.05 | 0.3 |
| | | 7210 | Rolled Iron Or Non-Alloy Steel, >=600Mm Wide, Clad, Plated Or Coated | 0.2 |
| | | 8419 | Dryers For Agricultural Products | 0.1 |
| | | 7215 | Bars And Rods Of Iron Or Non-Alloy Steel, Nes | 0.1 |
| | | 8438 | Parts Of Industrial Machinery For Food And Drink Manufacture, Nes | 0.1 |
| | | 7214 | Iron/Steel Bars And Rods, Forged, Etc (Incl. Twisted), Uncoiled | 0.1 |
| | | 7216 | Angles, Shapes And Sections Of Iron Or Non-Alloy Steel | 0.1 |
| | | 3808 | Rodenticides And Similar Products, Put Up For Retail Sale, Nes | 0.1 |
| | | 3917 | Other Tubes, Pipes And Hoses, Nes | 0.0 |
| | | 6301 | Blanketsand Travelling Rugs | 0.0 |
| | | 6002 | Fabrics, Warp Knit, Nes, >30Cm Wide | 0.0 |
| | | 8702 | Vehicles Of A Seating Capacity Exceeding 30 Persons | 0.0 |
| | | 3209 | Paints And Varnishes, In An Aqueous Medium, Nes | 0.0 |
| | | 7306 | Tubes/Pipes/Profiles, Welded, Of Iron/Steel, Nes | 0.0 |
| | | 3209 | Paints And Vamishes, In An Aqueous Medium | 0.0 |

| Ctry | Ctry of Origin | HS level | Hs Description | CIF Value |
|------|----------------|-------------|---|-----------|
| | | 7306 | Galvanised Water Pipes Or Tubes | 0.06 |
| | | 7211 | Rolled Iron Or Non-Alloy Steel, <600Mm Wide, Not Clad, Plated Or Coated | 0.06 |
| | | 8424 | Machinery For Projecting Liquids/Powders For Agriculture | 0.06 |
| | Uganda | 2 digits | | |
| | | 25 | Portland Cement (Excl. White) | 1.2 |
| | | 10 | Cereals | 1.0 |
| | | 07 | Dried Beans, Shelled, Nes | 0.2 |
| | | 11 | Prod Mill Indust; Malt; Starches; Inulin; Wheat Gluten | 0.2 |
| | | 71 | Natural/Cultured Pearls, Prec Stones & Metals, Coin Etc | 0.2 |
| | | 82 | Tool, Implement, Cutlery, Spoon & Fork, Of Base Met Etc | 0.1 |
| | | 87 | Goods Vehicles, With Diesel Or Semi-Diesel Engines, Gvw >20Tonnes | 0.1 |
| | | 15 | Maize (Corn) Oil (Excl. Crude) And Fractions | 0.0 |
| | | 73 | Articles Of Iron Or Steel | 0,1 |
| | | 15 | Animal/Veg Fats & Oils & Their Cleavage Products; Etc | 0.0 |
| | | 07 | Dried Peas, Shelled | 0.0 |
| | | 4 digits | | |
| | | 2523 | Portland Cement (Excl. White) | 1.2 |
| | | 1005 | Other Maize (Not Seeds), And Corn | 1.0 |
| | | 7210 | Rolled Iron Or Non-Alloy Steel, >=600Mm Wide, Clad, Plated Or Coated | 0.3 |
| | | 0713 | Dried Beans, Shelled, Nes | 0.2 |
| | | 1102 | Other Cereal Flour, Nes | 0.2 |
| | | 7131 | | 0.2 |
| | | 8201 | Hand Tools (Eg. Spades, Shovels, Mattocks, Picks, Hoes, Forks, Etc) | 0.1 |
| | | 1515 | Maize (Corn) Oil (Excl. Crude) And Fractions | 0.1 |
| | | 8704 | Goods Vehicles, With Diesel Or Semi-Diesel Engines, Gvw >20Tonnes | 0.1 |
| | | 7215 | Bars And Rods Of Iron Or Non-Alloy Steel, Nes | 0.1 |
| | | 7308 | Iron/Steel Structures And Parts Thereof; Plates, Rods Therefor | 0.0 |
| | | 7211 | Hot-Rolled Iron/Steel, <600Mm By <4.75Mm, 355Mpa | 0.0 |
| | | 0713 | Dried Peas, Shelled | 0.0 |
| | | 7317 | Nails, Tacks, Drawing Pins, Corrugated Nails Of Iron Or Steel | 0.0 |
| | | 7133 | | 0.0 |
| | | 1905 | Sweet Biscuits; Waffles And Wafers | 0.0 |
| | | 7306 | Other Tubes, Pipes And Hollow Profiles Of Iron Or Steel, Welded, Nes | 0.0 |
| | | 7211 | Rolled Iron Or Non-Alloy Steel, <600Mm Wide, Not Clad, Plated Or Coated | 0.0 |
| | | 3923 | Articles For The Of Goods, Of Plastics; Stopers, Etc, Of Plastics | 0.0 |

| Table 50 | d: Major 20 Import | s of Rwan | da and Burundi from EAC countries for 2005, (US\$ million) | |
|----------|--------------------|-------------|---|-----------|
| Ctry | Ctry of Origin | HS level | Hs Description | CIF Value |
| | | 7214 | Iron/Steel Bars And Rods, Forged | 0.04 |
| | | 0402 | Milk And Cream In Solid Forms Of =<1.5% Fat | 0.04 |
| | Tanzania | 2 digits | | |
| | | 25 | Portland Cement (Excl. White) | 1.33 |
| | | 10 | Cereals | 0.74 |
| | | 63 | Other Made Up Textile Articles; Sets; Worn Clothing Etc | 0.20 |
| | | 11 | Prod Mill Indust; Malt; Starches; Inulin; Wheat Gluten | 0.17 |
| | | 10 | Other Maize (Not Seeds), And Corn | 0.15 |
| | | 30 | Pharmaceutical Products | 0.12 |
| | | 87 | Vehicles O/T Railw/Tramw Roll-Stock, Pts & Accessories | 0.10 |
| | | 39 | Plastics And Articles Thereof | 0.06 |
| | | 48 | Paper, Paperboard, Coated Surface-Decorated Or Printed, Nes | 0.06 |
| | | 76 | Aluminium And Articles Thereof | 0.06 |
| | | 72 | Iron And Steel | 0.05 |
| | | 85 | Electrical Mchy Equip Parts Thereof; Sound Recorder Etc | 0.04 |
| | | 94 | Furniture (Excl. Seats) Of Plastics | 0.02 |
| | | 28 | Inorgn Chem; Compds Of Prec Met, Radioact Elements Etc | 0.02 |
| | | 4 digits | | |
| | | 2523 | Portland Cement (Excl. White) | 0.97 |
| | | 1005 | Other Maize (Not Seeds), And Corn | 0.66 |
| | | 2501 | Other Salt & Pure Sodiumchloride; Sea Water | 0.28 |
| | | 1006 | Rice | 0.23 |
| | | 6304 | Other Furnishing Articles, Nes (Excl. Of 94.04) | 0.20 |
| | | 1102 | Cereal Flours, (Excl. Wheat Or Meslin) | 0.17 |
| | | 3004 | Medicaments Of Mixed Or Unmixed Products, For Retail Sale | 0.12 |
| | | 8716 | Trailers And Semi-Trailers For The Transport Of Goods, Nes | 0,10 |
| | | 4811 | Paper, Paperboard, Coated Surface-Decorated Or Printed, Nes | 0.06 |
| | | 7615 | Table, Kitchen, Household And Sanitary Articles Of Aluminium | 0.06 |
| | | 7215 | Bars And Rods Of Iron Or Non-Alloy Steel, Nes | 0,17 |
| | | 2501 | Salt And Pure Sodium Chloride; Sea Water | 0,08 |
| | | 3923 | Articles For The Of Goods, Of Plastics; Stopers, Etc, Of Plastics | 0,06 |
| | | 8506 | Primary Cells And Primary Batteries | 0.04 |
| | | 3904 | Polyvinyl Chloride, Not Mixed With Other Substances, In Primary Forms | 0.02 |

Source: Revenue Authorities and National Statistical Offices of Partner states

| ountry | EAC country | HS level | Hs Description | CIF Values |
|--------|-------------|--------------|--|--------------|
| wanda | Kenya | 2 digits | | |
| | | 27 | Mineral Fuels, Oils & Product Of Their Distillation; Etc | 11.29 |
| | | 25 | Salt; Sulphur; Earth & Ston; Plastering Mat; Lime & Cem | 5.55 |
| | | 15 | Animal/Veg Fats & Oils & Their Cleavage Products; Etc | 5.25 |
| | | 17 | Sugars And Sugar Confectionery | 3.64 |
| | | 39 | Plastics And Articles Thereof | 3.51 |
| | | 73 | Articles Of Iron Or Steel | 3.36 |
| | | 72 | Iron And Steel | 3.11 |
| | | 48 64 | Paper & Paperboard; Art Of Paper Pulp, Paper/Paperboard Footwear, Gaiters And The Like; Parts Of Such Articles | 3.03 2.52 |
| | | 70 | Glass And Glassware | 2.44 |
| | | 31 | Fertilisers | 2.28 |
| | | 34 | Soap, Organic Surface-Active Agents, Washing Prep, Etc | 1.87 |
| | | 85 | Electrical Mchy Equip Parts Thereof; Sound Recorder Etc | 1.86 |
| | | 28 | Inorgn Chem; Compds Of Prec Met, Radioact Elements Etc | 1.83 |
| | | 24 | Tobacco And Manufactured Tobacco Substitutes | 1.82 |
| | | 30 | Pharmaceutical Products | 1.73 |
| | | 94 | Furniture; Bedding, Mattress, Matt Support, Cushion Etc | 1.67 |
| | | 33 | Essential Oils & Resinoids; Perf, Cosmetic/Toilet Prep | 1.27 |
| | | 87 | Vehicles O/T Railw/Tramw Roll-Stock, Pts & Accessories | 1.09 |
| | | 76 | Aluminium And Articles Thereof | 1.00 |
| | | 4 digits | | |
| | | 2710 | Petroleum Oils, Etc, (Excl. Crude); Preparations Thereof, Nes | 9.90 |
| | | 2501 | Salt And Pure Sodium Chloride; Sea Water | 4.16 |
| | | 1511 | Palm Oil And Its Fractions | 3.72 |
| | | 1704 | Sugar Confectionery (Incl. White Chocolate), Not Containing Cocoa | 3.04 |
| | | 7010 | Carboys, Bottles, Flasks Ampoules, Etc; Stoppers, Lids, Of Glass | 2.34 |
| | | 7306 | Other Tubes, Pipes And Hollow Profiles Of Iron Or Steel, Welded, Nes | 2.23 |
| | | 3105 | Mineral Or Chemical Fertilizers, Nes; Other Fertilizers; Goods =<10Kg | 2.21 |
| | | 2402 | Cigars, Cigarillos, Cigarettes, Etc, Of Tobacco Or Tobacco Substitutes | 1.82 |
| | | 7214 | Iron/Steel Bars And Rods, Forged, Etc (Incl. Twisted), Uncoiled | 1.64 |
| | | 6402 | Other Footwear With Outer Soles And Uppers Of Rubber Or Plastics | 1.58 |
| | | 3004 | Medicaments Of Mixed Or Unmixed Products, For Retail Sale | 1.30 |
| | | 2833 9404 | Sulphates; Alums; Peroxosulphates (Persulphates) | 1.21 |
| | | 1517 | Mattress Supports; Articles Of Bedding, Sprung, Stuffed, Etc Margarine; Edible Preparations Of Animal Or Vegetable Fats Or Oils, Nes | 1.16 1.04 |
| | | 3924 | Tableware, Kitchenware And Toilet Articles, Of Plastics | 0.88 |
| | | 7610 3917 | Aluminium Structures And Parts Of Structures; Plates, Rods Therefor Tubes, Pipes And Hoses, And Fittings Therefor, Of Plastics | 0.87 0.84 |
| | | 8716 | Trailers And Semi-Trailers; Other Vehicles, Not Machanically Propelled | 0.83 |
| | | 8544 | | 0.83 |
| | | 9018 | Insulated Wire, Cable, Etc; Optical Fibre Cables Instruments And Appliances Used In Medical, Surgical, Dental Sciences | 0.83 |

| ountry | EAC country | HS level | Hs Description | CIF Value |
|--------|-------------|----------|--|-----------|
| | Tanzania | 2 digits | | |
| | | 11 | Prod Mill Indust; Malt; Starches; Inulin; Wheat Gluten | 3.32 |
| | | 73 | Articles Of Iron Or Steel | 1.14 |
| | | 72 | Iron And Steel | 0.68 |
| | | 63 | Other Made Up Textile Articles; Sets; Worn Clothing Etc | 0.55 |
| | | 39 | Plastics And Articles Thereof | 0.43 |
| | | 84 | Nuclear Reactors, Boiliers, Mchy & Mech Appliance; Parts | 0.39 |
| | | 82 | Tool, Implement, Cutlery, Spoon & Fork, Of Base Met Etc | 0.24 |
| | | 33 | Essential Oils & Resinoids; Perf, Cosmetic/Toilet Prep | 0.22 |
| | | 30 | Pharmaceutical Products | 0.18 |
| | | 76 | Aluminium And Articles Thereof | 0.12 |
| | | 10 | Cereals | 0.11 |
| | | 48 | Paper & Paperboard; Art Of Paper Pulp, Paper/Paperboard | 0.11 |
| | | 52 | Cotton | 0.10 |
| | | 32 | Tanning/Dyeing Extract; Tannins & Derivs; Pigm Etc | 0.10 |
| | | 87 | Vehicles O/T Railw/Tramw Roll-Stock, Pts & Accessories | 0.10 |
| | | 94 | Furniture; Bedding, Mattress, Matt Support, Cushion Etc | 0.08 |
| | | 85 | Electrical Mchy Equip Parts Thereof; Sound Recorder Etc | 0.08 |
| | | 38 | Miscellaneous Chemical Products | 0.06 |
| | | 03 | Fish & Crustacean, Mollusc & Other Aquatic Invertebrate | 0.04 |
| | | 34 | Soap, Organic Surface-Active Agents, Washing Prep, Etc | 0.04 |
| | | 4 digits | | |
| | | 1101 | Wheat Or Meslin Flour | 3.32 |
| | | 7306 | Other Tubes, Pipes And Hollow Profiles Of Iron Or Steel, Welded, Nes | 1.14 |
| | | 6309 | Worn Clothing And Other Worn Articles | 0.43 |
| | | 7214 | Iron/Steel Bars And Rods, Forged, Etc (Incl. Twisted), Uncoiled | 0.42 |
| | | 8201 | Hand Tools (Eg. Spades, Shovels, Mattocks, Picks, Hoes, Forks, Etc) | 0.24 |
| | | 8437 | Machines For Cleaning Seed; Milling Machinery | 0.22 |
| | | 3004 | Medicaments Of Mixed Or Unmixed Products, For Retail Sale | 0.18 |
| | | 3304 | Beauty, Make-Up, Skin-Care (Incl. Suntan), Manicure Preparations | 0.14 |
| | | 3901 | Polymers Of Ethylene, In Primary Forms | 0.13 |
| | | 6301 | Blanketsand Travelling Rugs | 0.13 |
| | | 7615 | Table, Kitchen, Household And Sanitary Articles Of Aluminium | 0.12 |
| | | 8418 | Refrigerators, Freezers, Etc; Heat Pumps (Excl. Air Conditioners) | 0.12 |
| | | 1006 | Rice | 0.11 |
| | | 3920 | Other Plates, Of Plastics, Not Reinforced, Etc | 0.11 |
| | | 3204 | Synthetic Organic Colouring Matter And Preparations And Products | 0.10 |
| | | 5201 | Cotton, Not Carded Or Combed | 0.10 |
| | | 8704 | Motor Vehicles For The Transport Of Goods | 0.09 |
| | | 3305 | Preparations For Use On The Hair | 0.07 |

| Country | EAC country | HS level | Hs Description | CIF Values |
|---------|-------------|----------|---|------------|
| | | 3808 | Insecticides, Rodenticides And Similar Products, For Retail Sale | 0.06 |
| | | 7215 | Other Bars And Rods Of Iron Or Non-Alloy Steel | 0.06 |
| | Uganda | 2 digits | | |
| | | 72 | Iron And Steel | 11.74 |
| | | 25 | Salt; Sulphur; Earth & Ston; Plastering Mat; Lime & Cem | 11.54 |
| | | 15 | Animal/Veg Fats & Oils & Their Cleavage Products; Etc | 8.22 |
| | | 11 | Prod Mill Indust; Malt; Starches; Inulin; Wheat Gluten | 6.04 |
| | | 34 | Soap, Organic Surface-Active Agents, Washing Prep, Etc | 4.31 |
| | | 10 | Cereals | 3.26 |
| | | 39 | Plastics And Articles Thereof | 2.14 |
| | | 73 | Articles Of Iron Or Steel | 1.73 |
| | | 44 | Wood And Articles Of Wood; Wood Charcoal | 1.54 |
| | | 52 | Cotton | 1.11 |
| | | 22 | Beverages, Spirits And Vinegar | 1.05 |
| | | 19 | Prep Of Cereal, Flour, Starch/Milk; Pastrycooks' Prod | 0.85 |
| | | 32 | Tanning/Dyeing Extract; Tannins & Derivs; Pigm Etc | 0.81 |
| | | 48 | Paper & Paperboard; Art Of Paper Pulp, Paper/Paperboard | 0.80 |
| | | 30 | Pharmaceutical Products | 0.74 |
| | | 76 | Aluminium And Articles Thereof | 0.66 |
| | | 84 | Nuclear Reactors, Boiliers, Mchy & Mech Appliance; Parts | 0.62 |
| | | 33 | Essential Oils & Resinoids; Perf, Cosmetic/Toilet Prep | 0.56 |
| | | 55 | Man-Made Staple Fibres | 0.50 |
| | | 03 | Fish & Crustacean, Mollusc & Other Aquatic Invertebrate | 0.35 |
| | | 4 digits | | |
| | | 2523 | Portland Cement, Aluminous Cement, Persulphate Cement, Etc | 11.47 |
| | | 1511 | Palm Oil And Its Fractions | 7.06 |
| | | 1101 | Wheat Or Meslin Flour | 5.90 |
| | | 7210 | Rolled Iron Or Non-Alloy Steel, >=600Mm Wide, Clad, Plated Or Coated | 5.78 |
| | | 3401 | Soap; Organic Surface-Active Products In Bars, Etc; Paper With Soap,Etc | 3.72 |
| | | 7214 | Iron/Steel Bars And Rods, Forged, Etc (Incl. Twisted), Uncoiled | 2.89 |
| | | 1005 | Maize(Corn) | 2.42 |
| | | 4412 | Plywood, Veneered Panels And Similar Laminated Wood | 1.47 |
| | | 7216 | Angles, Shapes And Sections Of Iron Or Non-Alloy Steel | 1.38 |
| | | 7306 | Other Tubes, Pipes And Hollow Profiles Of Iron Or Steel, Welded, Nes | 1.27 |
| | | 3917 | Tubes, Pipes And Hoses, And Fittings Therefor, Of Plastics | 1.12 |
| | | 5208 | Woven Fabrics Of Cotton, With >=85% Cotton, But <200G/M2 | 0.98 |
| | | 1905 | Bread, Pastry, Cakes, Etc; Communion Wafers, Rice Paper, Etc | 0.84 |
| | | 3208 | Paints And Varnishes Based On Polymers In A Non-Aqueous Medium | 0.77 |
| | | 3004 | Medicaments Of Mixed Or Unmixed Products, For Retail Sale | 0.74 |
| | | 1006 | Rice | 0.71 |

| Country | EAC country | HS level | Hs Description | CIF Values |
|---------|-------------|----------|--|------------|
| | | 2208 | Undenatured Ethyl Alcohol Of An Alcoholic Strength <80%; Spirits, Etc | 0.70 |
| | | 7208 | Hot-Rolled Iron Or Non-Alloy Steel, >=600Mm Wide | 0.54 |
| | | 7606 | Aluminium Plates, Sheets And Strip, >0.2Mm Thick | 0.54 |
| | | 3402 | Non-Soap Surface-Active Agents; Washing Preparations, Nes | 0.54 |
| Burundi | Kenya | 2 digits | | |
| | | 93 | Arms And Ammunition; Parts And Accessories Thereof | 9.88 |
| | | 72 | Articles Of Iron Or Steel | 4.52 |
| | | 70 | Glass And Glassware | 3.43 |
| | | 27 | Mineral Fuels, Oils & Product Of Their Distillation; Etc | 2.90 |
| | | 40 | Rubber And Articles Thereof | 1.24 |
| | | 39 | Plastics And Articles Thereof | 1.12 |
| | | 73 | Articles Of Iron Or Steel | 0.86 |
| | | 76 | Aluminium And Articles Thereof | 0.83 |
| | | 85 | Electrical Mchy Equip Parts Thereof; Sound Recorder Etc | 0.81 |
| | | 94 | Furniture; Bedding, Mattress, Matt Support, Cushion Etc | 0.73 |
| | | 87 | Vehicles O/T Railw/Tramw Roll-Stock, Pts & Accessories | 0.67 |
| | | 63 | Other Made Up Textile Articles; Sets; Wom Clothing Etc | 0.67 |
| | | 34 | Soap, Organic Surface-Active Agents, Washing Prep, Etc | 0.59 |
| | | 49 | Printed Books, Newspapers, Pictures & Other Product Etc | 0.59 |
| | | 48 | Paper & Paperboard; Art Of Paper Pulp, Paper/Paperboard | 0.46 |
| | | 96 | Miscellaneous Manufactured Articles | 0.46 |
| | | 17 | Sugars And Sugar Confectionery | 0.43 |
| | | 79 | Zinc And Articles Thereof | 0.42 |
| | | 15 | Animal/Veg Fats & Oils & Their Cleavage Products; Etc | 0.35 |
| | | 44 | Wood And Articles Of Wood; Wood Charcoal | 0.33 |
| | | 4 digits | | |
| | | 9303 | Other Firearms Which Operate By Firing An Explosive Charge, Nes | 8.36 |
| | | 7010 | Carboys, Bottles, Flasks Ampoules, Etc; Stoppers, Lids, Of Glass | 3.35 |
| | | 7210 | Rolled Iron Or Non-Alloy Steel, >=600Mm Wide, Clad, Plated Or Coated | 3.05 |
| | | 2710 | Petroleum Oils, Etc, (Excl. Crude); Preparations Thereof, Nes | 2.61 |
| | | 9306 | Bombs, Grenades, Etc; Cartridges Andother Ammunition And Parts Thereof | 1.52 |
| | | 9403 | Other Furniture And Parts Thereof | 0.71 |
| | | 8530 | Electrical Signalling Equipment For Railways, Tramways, Roads | 0.63 |
| | | 6301 | Blanketsand Travelling Rugs | 0.57 |
| | | 3923 | Articles For The Of Goods, Of Plastics; Stopers, Etc, Of Plastics | 0.55 |
| | | 4012 | Retreaded Or Used Pneumatic Tyres Of Rubber; Solid Tyres, Of Rubber | 0.51 |
| | | 7216 | Angles, Shapes And Sections Of Iron Or Non-Alloy Steel | 0.49 |
| | | 3402 | Non-Soap Surface-Active Agents; Washing Preparations, Nes | 0.44 |
| | | 4909 | Printed Or Illustrated Postcards; Printed Cards Bearing Greetings, Etc | 0.43 |
| | | 1704 | Sugar Confectionery (Incl. White Chocolate), Not Containing Cocoa | 0.43 |

| Country | EAC country | HS level | Hs Description | CIF Values |
|---------|-------------|----------|---|------------|
| | | 4011 | New Pneumatic Tyres, Of Rubber | 0.41 |
| | | 7306 | Other Tubes, Pipes And Hollow Profiles Of Iron Or Steel, Welded, Nes | 0.41 |
| | | 9605 | Travel Sets For Personal Toilet, Sewing Or Shoe Or Clothes Cleaning | 0.41 |
| | | 8702 | Public-Transport Type Passenger Motor Vehicles | 0.35 |
| | | 7212 | Rolled Iron Or Non-Alloy Steel, <600Mm Wide, Clad, Plated Or Coated | 0.35 |
| | | 2009 | Fruit Juices (Incl. Grape Must) And Vegetable Juices, Unfermented | 0.33 |
| | Uganda | 2 digits | | 0.00 |
| | | 25 | Salt; Sulphur; Earth & Ston; Plastering Mat; Lime & Cem | 3.62 |
| | | 72 | Iron And Steel | 3.35 |
| | | 73 | Articles Of Iron Or Steel | 1.23 |
| | | 48 | Paper & Paperboard; Art Of Paper Pulp, Paper/Paperboard | 1.05 |
| | | 15 | Animal/Veg Fats & Oils & Their Cleavage Products; Etc | 0.66 |
| | | 20 | Prep Of Vegetable, Fruit, Nuts Or Other Parts Of Plants | 0.58 |
| | | 39 | Plastics And Articles Thereof | 0.53 |
| | | 10 | Cereals | 0.53 |
| | | 32 | Tanning/Dyeing Extract; Tannins & Derivs; Pigm Etc | 0.39 |
| | | 34 | Soap, Organic Surface-Active Agents, Washing Prep, Etc | 0.37 |
| | | 33 | Essential Oils & Resinoids; Perf, Cosmetic/Toilet Prep | 0.32 |
| | | 11 | Prod Mill Indust; Malt; Starches; Inulin; Wheat Gluten | 0.31 |
| | | 24 | Tobacco And Manufactured Tobacco Substitutes | 0.22 |
| | | 94 | Furniture; Bedding, Mattress, Matt Support, Cushion Etc | 0.20 |
| | | 63 | Other Made Up Textile Articles; Sets; Worn Clothing Etc | 0.19 |
| | | 84 | Nuclear Reactors, Boiliers, Mchy & Mech Appliance; Parts | 0.18 |
| | | 44 | Wood And Articles Of Wood; Wood Charcoal | 0.17 |
| | | 70 | Glass And Glassware | 0.16 |
| | | 19 | Prep Of Cereal, Flour, Starch/Milk; Pastrycooks' Prod | 0.15 |
| | | 64 | Footwear, Gaiters And The Like; Parts Of Such Articles | 0.09 |
| | | 4 digits | | |
| | | 2523 | Portland Cement, Aluminous Cement, Persulphate Cement, Etc | 3.60 |
| | | 7210 | Rolled Iron Or Non-Alloy Steel, >=600Mm Wide, Clad, Plated Or Coated | 2.05 |
| | | 7306 | Other Tubes, Pipes And Hollow Profiles Of Iron Or Steel, Welded, Nes | 1.02 |
| | | 7215 | Other Bars And Rods Of Iron Or Non-Alloy Steel | 0.54 |
| | | 7216 | Angles, Shapes And Sections Of Iron Or Non-Alloy Steel | 0.38 |
| | | 1001 | Wheat And Meslin | 0.34 |
| | | 3209 | Paints And Varnishes, In An Aqueous Medium | 0.33 |
| | | 4808 | Paper And Paperboard, Corrugated, Creped, Etc, In Rolls Or Sheets | 0.32 |
| | | 4820 | Registers, Account Books, Etc; Albums For Samples, Of Paper, Paperboard | 0.31 |
| | | 3917 | Tubes, Pipes And Hoses, And Fittings Therefor, Of Plastics | 0.29 |
| | | 3402 | Non-Soap Surface-Active Agents; Washing Preparations, Nes | 0.27 |
| | | 4817 | Envelopes, Letter Cards; Boxes, Etc, Of Paper, With Paper Stationery | 0.26 |

| Country | EAC country | HS level | Hs Description | CIF Values |
|---------|-------------|----------|---|------------|
| | | 1511 | Palm Oil And Its Fractions | 0.25 |
| | | 1516 | Animal Or Vegetable Fats And Oils And Fractions, Hydrogenated, Etc | 0.25 |
| | | 1102 | Cereal Flours, (Excl. Wheat Or Meslin) | 0.24 |
| | | 2401 | Unmanufactured Tobacco; Tobacco Refuse | 0.22 |
| | | 2011 | | 0.21 |
| | | 3304 | Beauty, Make-Up, Skin-Care (Incl. Suntan), Manicure Preparations | 0.21 |
| | | 6305 | Sacks And Bags, Used For Packing Goods | 0.18 |
| | | 7317 | Nails, Tacks, Drawing Pins, Corrugated Nails Of Iron Or Steel | 0.17 |
| | Tanzania | 2 digits | | 0.00 |
| | | 63 | Other Made Up Textile Articles; Sets; Worn Clothing Etc | 1.66 |
| | | 25 | Salt; Sulphur; Earth & Ston; Plastering Mat; Lime & Cem | 1.63 |
| | | 48 | Paper & Paperboard; Art Of Paper Pulp, Paper/Paperboard | 0.68 |
| | | 27 | Mineral Fuels, Oils & Product Of Their Distillation; Etc | 0.67 |
| | | 31 | Fertilisers | 0.52 |
| | | 39 | Plastics And Articles Thereof | 0.47 |
| | | 11 | Prod Mill Indust; Malt; Starches; Inulin; Wheat Gluten | 0.36 |
| | | 10 | Cereals | 0.29 |
| | | 17 | Sugars And Sugar Confectionery | 0.16 |
| | | 30 | Pharmaceutical Products | 0.14 |
| | | 72 | Iron And Steel | 0.13 |
| | | 84 | Nuclear Reactors, Boiliers, Mchy & Mech Appliance; Parts | 0.08 |
| | | 94 | Furniture; Bedding, Mattress, Matt Support, Cushion Etc | 0.07 |
| | | 85 | Electrical Mchy Equip Parts Thereof; Sound Recorder Etc | 0.06 |
| | | 34 | Soap, Organic Surface-Active Agents, Washing Prep, Etc | 0.06 |
| | | 21 | Miscellaneous Edible Preparations | 0.06 |
| | | 70 | Glass And Glassware | 0.04 |
| | | 87 | Vehicles O/T Railw/Tramw Roll-Stock, Pts & Accessories | 0.04 |
| | | 82 | Tool, Implement, Cutlery, Spoon & Fork, Of Base Met Etc | 0.03 |
| | | 28 | Inorgn Chem; Compds Of Prec Met, Radioact Elements Etc | 0.02 |
| | | 4 digits | | |
| | | 6304 | Other Furnishing Articles, Nes (Excl. Of 94.04) | 1.54 |
| | | 2501 | Salt And Pure Sodium Chloride; Sea Water | 0.92 |
| | | 2523 | Portland Cement, Aluminous Cement, Persulphate Cement, Etc | 0.70 |
| | | 2710 | Petroleum Oils, Etc, (Excl. Crude); Preparations Thereof, Nes | 0.65 |
| | | 1101 | Wheat Or Meslin Flour | 0.35 |
| | | 4817 | Envelopes, Letter Cards; Boxes, Etc, Of Paper, With Paper Stationery | 0.34 |
| | | 3102 | Mineral Or Chemical Fertilizers, Nitrogenous | 0.30 |
| | | 1006 | Rice | 0.22 |
| | | 3105 | Mineral Or Chemical Fertilizers, Nes; Other Fertilizers; Goods =<10Kg | 0.22 |
| | | 4820 | Registers, Account Books, Etc; Albums For Samples, Of Paper, Paperboard | 0.21 |

| Country | EAC country | HS level | Hs Description | CIF Values |
|----------|-------------|----------|--|------------|
| , | | 1701 | Cane Or Beet Sugar And Chemically Pure Sucrose, In Solid Form | 0.16 |
| | | 3918 | Floor, Wall Or Ceiling Coverings Of Plastics, In Rolls Or Tiles | 0.15 |
| | | 3004 | Medicaments Of Mixed Or Unmixed Products, For Retail Sale | 0.13 |
| | | 4802 | Uncoated Paper, For Writing In Rolls Or Sheets; Hand-Made Paper | 0.13 |
| | | 3904 | Polymers Of Vinyl Chloride And Halogenated Olefins, In Primary Forms | 0.13 |
| | | 6309 | Worn Clothing And Other Worn Articles | 0.11 |
| | | 7210 | Rolled Iron Or Non-Alloy Steel, >=600Mm Wide, Clad, Plated Or Coated | 0.10 |
| | | 9404 | Mattress Supports; Articles Of Bedding, Sprung, Stuffed, Etc | 0.06 |
| | | 3923 | Articles For The Of Goods, Of Plastics; Stopers, Etc, Of Plastics | 0.06 |
| | | 2106 | Food Preparations Not Elsewhere Specified Or Included | 0.06 |

Source: Revenue Authorities and National Statistical Offices of Partner states

| Ctry | HS level | Hs Description | CIF Values |
|--------|-------------|---|------------|
| Rwanda | 2 digits | | |
| | 27 | Mineral Fuels, Oils & Product Of Their Distillation; Etc | 49.45 |
| | 85 | Electrical Mchy Equip Parts Thereof; Sound Recorder Etc | 36.86 |
| | 84 | Nuclear Reactors, Boiliers, Mchy & Mech Appliance; Parts | 35.63 |
| | 87 | Vehicles O/T Railw/Tramw Roll-Stock, Pts & Accessories | 31.85 |
| | 30 | Pharmaceutical Products | 27.26 |
| | 72 | Iron And Steel | 17.68 |
| | 11 | Prod Mill Indust; Malt; Starches; Inulin; Wheat Gluten | 14.86 |
| | 15 | Animal/Veg Fats & Oils & Their Cleavage Products; Etc | 13.69 |
| | 39 | Plastics And Articles Thereof | 13.11 |
| | 25 | Salt; Sulphur; Earth & Ston; Plastering Mat; Lime & Cem | 12.56 |
| | 90 | Optical, Photo, Cine, Meas, Checking, Precision, Etc | 12.01 |
| | 49 | Printed Books, Newspapers, Pictures & Other Product Etc | 11.13 |
| | 73 | Articles Of Iron Or Steel | 10.74 |
| | 63 | Other Made Up Textile Articles; Sets; Worn Clothing Etc | 10.23 |
| | 48 | Paper & Paperboard; Art Of Paper Pulp, Paper/Paperboard | 10.11 |
| | 40 | Rubber And Articles Thereof | 6.28 |
| | 17 | Sugars And Sugar Confectionery | 6.26 |
| | 94 | Furniture; Bedding, Mattress, Matt Support, Cushion Etc | 6.08 |
| | 34 | Soap, Organic Surface-Active Agents, Washing Prep, Etc | 5.34 |
| | 28 | Inorgn Chem; Compds Of Prec Met, Radioact Elements Etc | 4.33 |
| | 4 digits | | |
| | 2710 | Petroleum Oils, Etc, (Excl. Crude); Preparations Thereof, Nes | 45.81 |
| | 3004 | Medicaments Of Mixed Or Unmixed Products, For Retail Sale | 20.83 |
| | 8703 | Motor Cars And Other Motor Vehicles For The Transport Of Persons | 14.91 |
| | 8517 | Electrical Apparatus For Line Telephony Or Line Telegraphy | 11.42 |
| | 1511 | Palm Oil And Its Fractions | 10.39 |
| | 8471 | Automatic Data Processing Machines; Magnetic Readers, Nes | 10.17 |
| | 6309 | Worn Clothing And Other Worn Articles | 8.07 |
| | 9018 | Instruments And Appliances Used In Medical, Surgical, Dental Sciences | 7.89 |
| | 4907 | New Stamps; Stamp-Impressed Paper; Cheque Forms; Banknotes, Etc | 7.37 |
| | 2523 | Portland Cement, Aluminous Cement, Persulphate Cement, Etc | 7.20 |
| | 1101 | Wheat Or Meslin Flour | 7.14 |
| | 7210 | Rolled Iron Or Non-Alloy Steel, >=600Mm Wide, Clad, Plated Or Coated | 7.00 |
| | 8704 | Motor Vehicles For The Transport Of Goods | 6.03 |
| | 1107 | Malt | 5.97 |
| | 4011 | New Pneumatic Tyres, Of Rubber | 4.85 |
| | 8502 | Electric Generating Sets And Rotary Converters | 4.53 |
| | 2501 | Salt And Pure Sodium Chloride; Sea Water | 4.37 |
| | 1701 | Cane Or Beet Sugar And Chemically Pure Sucrose, In Solid Form | 4.33 |
| | 8711 | Motocycles (Incl. Mopeds) And Cycles Fitted With An Auxiliary Motor | 4.22 |
| | 3002 | Human Blood; Animal Blood; Antisera, Etc; Vaccines, Toxins, Etc | 3.84 |

| i abie 5 | HS | ajor Imports of Rwanda and Burundi for 2005 (US\$ millions) | 1 |
|----------|--------|--|------------|
| Ctry | level | Hs Description | CIF Values |
| | 25 | Salt; Sulphur; Earth & Ston; Plastering Mat; Lime & Cem | 77.95 |
| | 87 | Vehicles O/T Railw/Tramw Roll-Stock, Pts & Accessories | 51.68 |
| | 27 | Mineral Fuels, Oils & Product Of Their Distillation; Etc | 41.94 |
| | 73 | Articles Of Iron Or Steel | 18.34 |
| | 72 | Iron And Steel | 11.29 |
| | 11 | Prod Mill Indust; Malt; Starches; Inulin; Wheat Gluten | 9.22 |
| | 31 | Fertilisers | 5.32 |
| | 04 | Dairy Prod; Birds' Eggs; Natural Honey; Edible Prod Nes | 4.14 |
| | 85 | Electrical Mchy Equip Parts Thereof; Sound Recorder Etc | 3.33 |
| | 48 | Paper & Paperboard; Art Of Paper Pulp, Paper/Paperboard | 2.93 |
| | 69 | Ceramic Products | 2.89 |
| | 70 | Glass And Glassware | 2.87 |
| | 39 | Plastics And Articles Thereof | 2.66 |
| | 28 | Inorgn Chem; Compds Of Prec Met, Radioact Elements Etc | 2.41 |
| | 84 | Nuclear Reactors, Boiliers, Mchy & Mech Appliance; Parts | 2.28 |
| | 82 | Tool, Implement, Cutlery, Spoon & Fork, Of Base Met Etc | 1.73 |
| | 10 | Cereals | 1.71 |
| | 44 | Wood And Articles Of Wood; Wood Charcoal | 1.49 |
| | 17 | Sugars And Sugar Confectionery | 1.40 |
| | 64 | Footwear, Gaiters And The Like; Parts Of Such Articles | 1.31 |
| | 4 | | |
| | digits | | |
| | 2523 | Portland Cement, Aluminous Cement, Persulphate Cement, Etc | 68.08 |
| | 2710 | Petroleum Oils, Etc, (Excl. Crude); Preparations Thereof, Nes | 42.04 |
| | 8704 | Motor Vehicles For The Transport Of Goods | 27.85 |
| | 8703 | Motor Cars And Other Motor Vehicles For The Transport Of Persons | 18.64 |
| | 2501 | Salt And Pure Sodium Chloride; Sea Water | 9.87 |
| | 1109 | Wheat Gluten | 8.67 |
| | 6308 | Sets Of Woven Fabric And Yarn, For Making Up Into Rugs, Etc, Prs | 3.85 |
| | 8702 | Public-Transport Type Passenger Motor Vehicles | 2.72 |
| | 8201 | Hand Tools (Eg. Spades, Shovels, Mattocks, Picks, Hoes, Forks, Etc) | 1.73 |
| | 8708 | Parts And Accessories Of The Motor Vehicles Of 87.01 To 87.05 | 1.32 |
| | 1001 | Milk And Cream, Not Concentrated Or Sweetened | 1.20 |
| | 1507 | Soya-Bean Oil And Its Fractions | 1.19 |
| | 8711 | Motocycles (Incl. Mopeds) And Cycles Fitted With An Auxiliary Motor | 1.16 |
| | 9401 | Seats, Other Thanthose Of 94.02, And Parts Thereof | 1.04 |
| | 3401 | Soap; Organic Surface-Active Products In Bars, Etc; Paper With Soap, Etc | 1.02 |
| | 7010 | Carboys, Bottles, Flasks Ampoules, Etc; Stoppers, Lids, Of Glass | 0.92 |
| | 8506 | Primary Cells And Primary Batteries | 0.88 |
| | 1701 | Cane Or Beet Sugar And Chemically Pure Sucrose, In Solid Form | 0.86 |
| | 4011 | New Pneumatic Tyres, Of Rubber | 0.77 |
| | 2203 | Beer Made From Malt | 0.76 |

Source: Revenue Authorities and National Statistical Offices of Rwanda And Burundi

| rable og: 1V | venty wajor impo | orts of Rwanda and Burundi for 2006 (US\$ million) | |
|--------------|------------------|--|------------|
| Country | HS level | Hs Description | CIF Values |
| Rwanda | 2 digits | | |
| | 27 | Mineral Fuels, Oils & Product Of Their Distillation; Etc | 56.82 |
| | 85 | Electrical Mchy Equip Parts Thereof; Sound Recorder Etc | 39.80 |
| | 87 | Vehicles O/T Railw/Tramw Roll-Stock, Pts & Accessories | 37.63 |
| | 84 | Nuclear Reactors, Boiliers, Mchy & Mech Appliance; Parts | 37.01 |
| | 30 | Pharmaceutical Products | 35.31 |
| | 63 | Other Made Up Textile Articles; Sets; Worn Clothing Etc | 25.52 |
| | 72 | Iron And Steel | 24.80 |
| | 72 15 | | 19.08 |
| | | Animal/Veg Fats & Oils & Their Cleavage Products; Etc | |
| | 25 | Salt; Sulphur; Earth & Ston; Plastering Mat; Lime & Cem | 17.51 |
| | 11 | Prod Mill Indust; Malt; Starches; Inulin; Wheat Gluten | 16.36 |
| | 90 | Optical, Photo, Cine, Meas, Checking, Precision, Etc Plastics And Articles Thereof | 15.21 |
| | 39 73 | Articles Of Iron Or Steel | 13.86 |
| | 73 | | 12.42 |
| | 17 | Sugars And Sugar Confectionery | 12.24 |
| | 10 | Cereals | 10.52 |
| | 48 | Paper & Paperboard; Art Of Paper Pulp, Paper/Paperboard | 9.68 |
| | 34 | Soap, Organic Surface-Active Agents, Washing Prep, Etc | 7.38 |
| | 94 | Furniture; Bedding, Mattress, Matt Support, Cushion Etc | 7.18 |
| | 40 | Rubber And Articles Thereof | 7.03 |
| | 49 | Printed Books, Newspapers, Pictures & Other Product Etc | 5.67 |
| | 4 digits | | |
| | 2710 | Petroleum Oils, Etc, (Excl. Crude); Preparations Thereof, Nes | 53.47 |
| | 3004 | Medicaments Of Mixed Or Unmixed Products, For Retail Sale | 26.59 |
| | 8517 | Electrical Apparatus For Line Telephony Or Line Telegraphy | 12.94 |
| | 1511 | Palm Oil And Its Fractions | 12.57 |
| | 2523 | Portland Cement, Aluminous Cement, Persulphate Cement, Etc | 12.29 |
| | 8703 | Motor Cars And Other Motor Vehicles For The Transport Of Persons | 10.95 |
| | 6304 | Other Furnishing Articles, Nes (Excl. Of 94.04) | 10.93 |
| | 8704 | Motor Vehicles For The Transport Of Goods | 10.57 |
| | 1101 | Wheat Or Meslin Flour | 10.37 |
| | 7210 | Rolled Iron Or Non-Alloy Steel, >=600Mm Wide, Clad, Plated Or Coated | 9.50 |
| | 6309 | Worn Clothing And Other Worn Articles | 9.40 |
| | 8471 | Automatic Data Processing Machines; Magnetic Readers, Nes | 9.40 |
| | 9018 | Instruments And Appliances Used In Medical, Surgical, Dental Sciences | 9.04 |
| | 1701 | Cane Or Beet Sugar And Chemically Pure Sucrose, In Solid Form | 8.88 |
| | 3002 | Human Blood; Animal Blood; Antisera, Etc; Vaccines, Toxins, Etc | 6.05 |
| | 3002 8473 | Parts And Accessories Suitable For Machines Of 84.69 To 84.72 | 5.94 |
| | 0473 | Parts Ariu Accessories Suitable For Macrilles Of 64.09 TO 64.72 | 5.94 |
| | 1006 | Rice | 5.92 |
| | 7306 | Other Tubes, Pipes And Hollow Profiles Of Iron Or Steel, Welded, Nes | 5.90 |
| | 1107 | Malt | 5.81 |
| | 4044 | New Pneumatic Tyres, Of Rubber | 5.00 |
| Burundi | 4011 2 digits | | 5.68 |

| | | orts of Rwanda and Burundi for 2006 (US\$ million) | OIE V |
|---------|----------|--|------------|
| Country | HS level | Hs Description | CIF Values |
| | 87 | Vehicles O/T Railw/Tramw Roll-Stock, Pts & Accessories | 64.28 |
| | 25 | Salt; Sulphur; Earth & Ston; Plastering Mat; Lime & Cem | 80.68 |
| | 27 | Mineral Fuels, Oils & Product Of Their Distillation; Etc | 62.23 |
| | 11 | Prod Mill Indust; Malt; Starches; Inulin; Wheat Gluten | 13.73 |
| | 72 | Iron And Steel | 13.40 |
| | 10 | Cereals | 10.60 |
| | 34 | Soap, Organic Surface-Active Agents, Washing Prep, Etc | 6.93 |
| | 17 | Sugars And Sugar Confectionery | 6.91 |
| | 85 | Electrical Mchy Equip Parts Thereof; Sound Recorder Etc | 6.54 |
| | 31 | Fertilisers | 6.16 |
| | 02 | Meat And Edible Meat Offal | 4.10 |
| | 73 | Articles Of Iron Or Steel | 3.88 |
| | 48 | Paper & Paperboard; Art Of Paper Pulp, Paper/Paperboard | 3.85 |
| | 21 | Miscellaneous Edible Preparations | 3.73 |
| | 69 | Ceramic Products | 3.65 |
| | 39 | Plastics And Articles Thereof | 3.46 |
| | 28 | Inorgn Chem; Compds Of Prec Met, Radioact Elements Etc | 2.63 |
| | 94 | Furniture; Bedding, Mattress, Matt Support, Cushion Etc | 2.01 |
| | 84 | Nuclear Reactors, Boiliers, Mchy & Mech Appliance; Parts | 1.95 |
| | 70 | Glass And Glassware | 1.89 |
| | 4 digits | | |
| | 2523 | Portland Cement, Aluminous Cement, Persulphate Cement, Etc | 71.41 |
| | 2710 | Petroleum Oils, Etc, (Excl. Crude); Preparations Thereof, Nes | 61.16 |
| | 8704 | Motor Vehicles For The Transport Of Goods | 30.11 |
| | 8703 | Motor Cars And Other Motor Vehicles For The Transport Of Persons | 22.52 |
| | 1109 | Wheat Gluten | 12.25 |
| | 2501 | Salt And Pure Sodium Chloride; Sea Water | 9.28 |
| | 1006 | Rice | 7.65 |
| | 3401 | Soap; Organic Surface-Active Products In Bars, Etc; Paper With Soap, Etc | 6.93 |
| | 7010 | Carboys, Bottles, Flasks Ampoules, Etc; Stoppers, Lids, Of Glass | 6.47 |
| | 1701 | Cane Or Beet Sugar And Chemically Pure Sucrose, In Solid Form | 5.53 |
| | 6308 | Sets Of Woven Fabric And Yarn, For Making Up Into Rugs, Etc, Prs | 3.94 |
| | 8702 | Public-Transport Type Passenger Motor Vehicles | 3.12 |
| | 1001 | Milk And Cream, Not Concentrated Or Sweetened | 2.95 |
| | 8708 | Parts And Accessories Of The Motor Vehicles Of 87.01 To 87.05 | 2.46 |
| | 8716 | Trailers And Semi-Trailers; Other Vehicles, Not Machanically Propelled | 2.24 |
| | 9401 | Seats, Other Thanthose Of 94.02, And Parts Thereof | 2.01 |
| | 1507 | Soya-Bean Oil And Its Fractions | 1.82 |
| | 2714 | Bitumen And Asphalt, Natural; Bituminous Or Oil Shale; Asphaltites | 1.73 |
| | 4011 | New Pneumatic Tyres, Of Rubber | 1.61 |
| | 8506 | Primary Cells And Primary Batteries | 1.53 |

Source: Revenue Authorities and National Statistical Offices of Rwanda and Burundi

| Destination Rwanda | 2 digits | Description | 2005 | | % Change |
|-----------------------|--------------|---|--------------|--------------|---------------|
| | 1 | | | 2006 | |
| | 27 | Mineral Fuels, Oils & Product of their Distillation; Etc | 49.45 | 56.82 | 14.8 |
| | 85 | Electrical Mchy Equip Parts Thereof; Sound Recorder Etc | 36.86 | 39.80 | 7.9 |
| | 87 | Vehicles O/T Railw/Tramw Roll-Stock, Pts & Accessories | 31.85 | 37.63 | 18.1 |
| | 84 | Nuclear Reactors, Boiliers, Mchy & Mech Appliance; Parts | 35.63 | 37.01 | 3.8 |
| | 30 | Pharmaceutical Products | 27.26 | 35.31 | 29.5 |
| | 63 | Other Made Up Textile Articles; Sets; Worn Clothing Etc | 10.23 | 25.52 | 149.4 |
| | 72 | Iron And Steel | 17.68 | 24.80 | 40.3 |
| | 15 | Animal/Veg Fats & Oils & Their Cleavage Products; Etc | 13.69 | 19.08 | 39.3 |
| | 25 | Salt; Sulphur; Earth & Ston; Plastering Mat; Lime & Cem | 12.56 | 17.51 | 39.3 |
| | 11 | Prod Mill Indust; Malt; Starches; Inulin; Wheat Gluten | 14.86 | 16.36 | 10.0 |
| | 90 | Optical, Photo, Cine, Meas, Checking, Precision, Etc | 12.01 | 15.21 | 26.6 |
| | 39 | Plastics And Articles Thereof | 13.11 | 13.86 | 5.7 |
| | 73 | Articles Of Iron Or Steel | 10.74 | 12.42 | 15.6 |
| | 17 | Sugars And Sugar Confectionery | 6.26 | 12.42 | 95.5 |
| | | | 4.20 | 10.52 | 150.4 |
| | 10 48 | Cereals | | 9.68 | |
| | | Paper & Paperboard; Art Of Paper Pulp, Paper/Paperboard | 10.11 | 7.38 | (4.3 38.1 |
| | 34 | Soap, Organic Surface-Active Agents, Washing Prep, Etc | 5.34 | 7.38 | 36.1 18.1 |
| | 94 | Furniture; Bedding, Mattress, Matt Support, Cushion Etc | 6.08 | | |
| | 40 49 | Rubber And Articles Thereof | 6.28 | 7.03 | 11.9 (49.0 |
| | 49 | Printed Books, Newspapers, Pictures & Other Product Etc | 11.13 | 5.67 | (49.0 |
| | 4 digits | Hs Description | | | |
| | 2710 | Petroleum Oils, Etc, (Excl. Crude); Preparations Thereof, Nes | 45.81 | 53.47 | 16.7 |
| | 3004 | Medicaments Of Mixed Or Unmixed Products, For Retail Sale | 20.83 | 26.59 | 27.6 |
| | 8517 | Electrical Apparatus For Line Telephony Or Line Telegraphy | 11.42 | 12.94 | 13.3 |
| | 1511 | Palm Oil And Its Fractions | 10.39 | 12.57 | 20.9 |
| | 2523 | Portland Cement, Aluminous Cement, Persulphate Cement, Etc | 7.20 | 12.29 | 70.5 |
| | 8703 | Motor Cars And Other Motor Vehicles For The Transport Of Persons | 14.91 | 10.95 | (26.5 |
| | 6304 | Other Furnishing Articles, Nes (Excl. Of 94.04) | 0.08 | 10.93 | 14,274. |
| | 8704 | Motor Vehicles For The Transport Of Goods | 6.03 | 10.57 | 75.2 |
| | 1101 | Wheat Or Meslin Flour | 7.14 | 10.18 | 42.7 |
| | 7210 | Rolled Iron Or Non-Alloy Steel, >=600Mm Wide, Clad, Plated Or Coated | 7.00 | 9.50 | 35.7 |
| | 6309 | Worn Clothing And Other Worn Articles | 8.07 | 9.40 | 16.4 |
| | 8471 | Automatic Data Processing Machines; Magnetic Readers, Nes | 10.17 | 9.08 | (10.7 |
| | 9018 | Instruments And Appliances Used In Medical, Surgical, Dental Sciences | 7.89 | 9.04 | 14.6 |
| | 1701 | Cane Or Beet Sugar And Chemically Pure Sucrose, In Solid Form | 4.33 | 8.88 | 105.2 |
| | 3002 | Human Blood; Animal Blood; Antisera, Etc; Vaccines, Toxins, Etc | 3.84 | 6.05 | 57.4 |
| | 8473 | Parts And Accessories Suitable For Machines Of 84.69 To 84.72 | 3.80 | 5.94 | 57.4 56.3 |
| | 1006 | Rice | 3.60 | 5.92 | 64.2 |
| | 7306 | Other Tubes, Pipes And Hollow Profiles Of Iron Or Steel, Welded, Nes | 1.14 | 5.92 | 419.1 |
| | | • | | | |
| | 1107 4011 | Malt New Pneumatic Tyres, Of Rubber | 5.97 4.85 | 5.81 5.68 | (2.7 17.0 |

| Country of | | | | | |
|-------------|----------|---|-------|-------|----------|
| Destination | | Description | 2005 | 2006 | % Change |
| | 87 | Vehicles O/T Railw/Tramw Roll-Stock, Pts & Accessories | 51.68 | 64.28 | 24.38 |
| | 25 | Salt; Sulphur; Earth & Ston; Plastering Mat; Lime & Cem | 77.95 | 62.23 | (20.17 |
| | 72 | Iron And Steel | 11.29 | 13.73 | 21.61 |
| | 73 | Articles Of Iron Or Steel | 18.34 | 13.40 | (26.94 |
| | 28 | Inorgn Chem; Compds Of Prec Met, Radioact Elements Etc | 2.41 | 10.60 | 339.83 |
| | 85 | Electrical Mchy Equip Parts Thereof; Sound Recorder Etc | 3.33 | 9.36 | 181.08 |
| | 82 | Tool, Implement, Cutlery, Spoon & Fork, Of Base Met Etc | 1.73 | 6.93 | 300.58 |
| | 31 | Fertilisers | 5.32 | 6.91 | 29.89 |
| | 84 | Nuclear Reactors, Boiliers, Mchy & Mech Appliance; Parts | 2.28 | 6.54 | 186.84 |
| | 11 | Prod Mill Indust; Malt; Starches; Inulin; Wheat Gluten | 9.22 | 6.16 | (33.19 |
| | 40 | Rubber And Articles Thereof | 1.29 | 6.11 | 373.64 |
| | 4 | Dairy Prod; Birds' Eggs; Natural Honey; Edible Prod Nes | 4.14 | 3.85 | (7.00 |
| | 34 | Soap, Organic Surface-Active Agents, Washing Prep, Etc | 1.02 | 3.73 | 265.69 |
| | 70 | Glass And Glassware | 2.87 | 3.65 | 27.18 |
| | 48 | Paper & Paperboard; Art Of Paper Pulp, Paper/Paperboard | 2.93 | 3.46 | 18.09 |
| | 39 | Plastics And Articles Thereof | 2.66 | 2.63 | (1.13 |
| | 44 | Wood And Articles Of Wood; Wood Charcoal | 1.49 | 1.95 | 30.87 |
| | 69 | Ceramic Products | 2.89 | 1.89 | (34.60 |
| | 10 | Cereals | 1.71 | 1.82 | 6.43 |
| | 17 | Sugars And Sugar Confectionery | 1.40 | 1.77 | 26.43 |
| | 4 digits | | | | |
| | 2523 | Portland Cement, Aluminous Cement, Persulphate Cement, Etc | 68.08 | 71.41 | 4.89 |
| | 2710 | Petroleum Oils, Etc, (Excl. Crude); Preparations Thereof, Nes | 42.04 | 61.16 | 45.47 |
| | 1109 | Salt And Pure Sodium Chloride; Sea Water | 8.67 | 12.25 | 41.42 |
| | 2501 | Salt And Pure Sodium Chloride; Sea Water | 9.87 | 9.28 | (6.02 |
| | 1006 | Rice | 0.51 | 7.65 | 1,408.80 |
| | | Soap; Organic Surface-Active Products In Bars, Etc; Paper With | | | |
| | 3401 | Soap,Etc | 1.02 | 6.93 | 580.62 |
| | 7010 | Carboys, Bottles, Flasks Ampoules, Etc; Stoppers, Lids, Of Glass | 0.92 | 6.47 | 601.56 |
| | 1701 | Cane Or Beet Sugar And Chemically Pure Sucrose, In Solid Form | 0.86 | 5.53 | 543.08 |
| | 8702 | Public-Transport Type Passenger Motor Vehicles | 2.72 | 4.29 | 57.72 |
| | 8704 | Motor Vehicles For The Transport Of Goods | 1.78 | 4.04 | 126.11 |
| | 6308 | Sets Of Woven Fabric And Yarn, For Making Up Into Rugs, Etc, Prs | 3.85 | 3.94 | 2.38 |
| | 1001 | Milk And Cream, Not Concentrated Or Sweetened | 1.20 | 2.95 | 144.94 |
| | 9401 | Seats, Other Thanthose Of 94.02, And Parts Thereof | 1.04 | 2.01 | 93.08 |
| | 1507 | Soya-Bean Oil And Its Fractions | 1.19 | 1.82 | 52.73 |
| | 2714 | Bitumen And Asphalt, Natural; Bituminous Or Oil Shale; Asphaltites | 0.24 | 1.73 | 619.19 |
| | 4011 | New Pneumatic Tyres, Of Rubber | 0.77 | 1.61 | 109.80 |
| | 8506 | Primary Cells And Primary Batteries | 0.88 | 1.53 | 74.77 |
| | 1101 | Wheat Or Meslin Flour | 0.56 | 1.48 | 164.98 |
| | 1704 | Cane Or Beet Sugar And Chemically Pure Sucrose, In Solid Form | 0.54 | 1.38 | 157.20 |
| | 8201 | Hand Tools (Eg. Spades, Shovels, Mattocks, Picks, Hoes, Forks, Etc) | 1.84 | 1.25 | (32.07 |

Source: Revenue Authorities and National Statistical Offices of central Banks

| HS level | Description of Goods | Va |
|----------|--|----|
| 2 digits | | |
| 27 | Mineral Fuels, Oils & Product Of Their Distillation; Etc | 34 |
| 87 | Vehicles O/T Railw/Tramw Roll-Stock, Pts & Accessories | 20 |
| 85 | Electrical Mchy Equip Parts Thereof; Sound Recorder Etc | 16 |
| 84 | Nuclear Reactors, Boiliers, Mchy & Mech Appliance; Parts | 16 |
| 10 | Cereals | 12 |
| 72 | Iron And Steel | 11 |
| 39 | Plastics And Articles Thereof | 8 |
| 30 | Pharmaceutical Products | 8 |
| 15 | Animal/Veg Fats & Oils & Their Cleavage Products; Etc | 6 |
| 25 | Salt; Sulphur; Earth & Ston; Plastering Mat; Lime & Cem | 5 |
| 48 | Paper & Paperboard; Art Of Paper Pulp, Paper/Paperboard | 5 |
| 63 | Other Made Up Textile Articles; Sets; Worn Clothing Etc | 4 |
| 90 | Optical, Photo, Cine, Meas, Checking, Precision, Etc | 3 |
| 49 | Printed Books, Newspapers, Pictures & Other Product Etc | 3 |
| 40 | Rubber And Articles Thereof | 3 |
| 33 | Essential Oils & Resinoids; Perf, Cosmetic/Toilet Prep | 2 |
| 17 | Sugars And Sugar Confectionery | 2 |
| 38 | Miscellaneous Chemical Products | 2 |
| 73 | Articles Of Iron Or Steel | 2 |
| 64 | Footwear, Gaiters And The Like; Parts Of Such Articles | 2 |
| 4 digits | | |
| 2710 | Petroleum Oils, Etc, (Excl. Crude); Preparations Thereof, Nes | 33 |
| 1001 | Wheat And Meslin | 9 |
| 8703 | Motor Cars And Other Motor Vehicles For The Transport Of Persons | 8 |
| 3004 | Medicaments Of Mixed Or Unmixed Products, For Retail Sale | 5 |
| 8525 | Radio-Communication/Television Transmission Apparatus; Tv Cameras | 5 |
| 8704 | Motor Vehicles For The Transport Of Goods | 4 |
| 2523 | Portland Cement, Aluminous Cement, Persulphate Cement, Etc | 4 |
| 1511 | Palm Oil And Its Fractions | 4 |
| 7210 | Rolled Iron Or Non-Alloy Steel, >=600Mm Wide, Clad, Plated Or Coated | 3 |
| 8471 | Automatic Data Processing Machines; Magnetic Readers, Nes | 3 |
| 3901 | Polymers Of Ethylene, In Primary Forms | 2 |
| 6309 | Worn Clothing And Other Worn Articles | 2 |
| 7208 | Hot-Rolled Iron Or Non-Alloy Steel, >=600Mm Wide | 2 |
| 8517 | Electrical Apparatus For Line Telephony Or Line Telegraphy | 2 |
| 1701 | Cane Or Beet Sugar And Chemically Pure Sucrose, In Solid Form | 2: |

| Partner | | | CIF |
|----------|----------|---|--------|
| states | HS level | Description of Goods | Value |
| | 7209 | Cold-Rolled Iron Or Non-Alloy Steel, >=600Mm Wide | 21.29 |
| | 4907 | New Stamps; Stamp-Impressed Paper; Cheque Forms; Banknotes, Etc | 19.48 |
| | 3302 | Mixtures Of Odoriferous Substances Used As Raw Materials In Industry | 19.03 |
| T | 1006 | Rice | 17.40 |
| Tanzania | 2 digits | | |
| | 27 | Mineral Fuels, Oils & Product Of Their Distillation; Etc | 708.67 |
| | 84 | Nuclear Reactors, Boiliers, Mchy & Mech Appliance; Parts | 411.19 |
| | 87 | Vehicles O/T Railw/Tramw Roll-Stock, Pts & Accessories | 283.53 |
| | 85 | Electrical Mchy Equip Parts Thereof; Sound Recorder Etc | 214.42 |
| | 39 | Plastics And Articles Thereof | 157.87 |
| | 72 | Iron And Steel | 127.83 |
| | 30 | Pharmaceutical Products | 107.55 |
| | 73 | Articles Of Iron Or Steel | 84.11 |
| | 10 | Cereals | 78.27 |
| | 31 | Fertilisers | 72.95 |
| | 15 | Animal/Veg Fats & Oils & Their Cleavage Products; Etc | 69.67 |
| | 40 | Rubber And Articles Thereof | 56.39 |
| | 48 | Paper & Paperboard; Art Of Paper Pulp, Paper/Paperboard | 53.35 |
| | 38 | Miscellaneous Chemical Products | 41.50 |
| | 90 | Optical, Photo, Cine, Meas, Checking, Precision, Etc | 40.32 |
| | 28 | Inorgn Chem; Compds Of Prec Met, Radioact Elements Etc | 35.49 |
| | 29 | Organic Chemicals | 33.50 |
| | 63 | Other Made Up Textile Articles; Sets; Worn Clothing Etc | 31.83 |
| | 49 | Printed Books, Newspapers, Pictures & Other Product Etc | 29.15 |
| | 94 | Furniture; Bedding, Mattress, Matt Support, Cushion Etc | 27.51 |
| | 4 digits | | |
| | 2710 | Petroleum Oils And Oils Obtained From Bituminous Minerals, Other Than Crude | 689.60 |
| | 8703 | Motor Cars And Other Motor Vehicles For The Transport Of Persons | 103.89 |
| | 3004 | Medicaments Of Mixed Or Unmixed Products, For Retail Sale | 79.93 |
| | 8704 | Motor Vehicles For The Transport Of Goods | 79.83 |
| | 7208 | Hot-Rolled Iron Or Non-Alloy Steel, >=600Mm Wide | 74.78 |
| | 1001 | Wheat And Meslin | 65.54 |
| | 1511 | Palm Oil And Its Fractions Wheather Or Not Refined Not Chemically Modified | 61.24 |
| | 8529 | Parts Suitable For Use With The Apparatus Of 85.25 To 85.28 | 53.06 |
| | 8431 | Parts Suitable For Use With The Machinery Of 84.25 To 84.30 | 46.44 |
| | 3102 | Mineral Or Chemical Fertilizers, Nitrogenous | 44.04 |
| | 3901 | Polymers Of Ethylene, In Primary Forms | 43.54 |
| | 4011 | New Pneumatic Tyres, Of Rubber | 39.28 |
| | 8471 | Automatic Data Processing Machines; Magnetic Readers, Nes | 37.34 |
| | 3902 | Polymers Of Propylene Or Of Other Olefins, In Primary Forms | 35.18 |

| Partner states | HS level | Description of Goods | CIF Value |
|----------------|----------|--|--------------|
| Juico | 8525 | Radio-Communication/Television Transmission Apparatus; Tv Cameras | 29.63 |
| | 8429 | Self-Propelled Bulldozers, Angledozers, Graders, Levellers, Etc | 28.69 |
| | 3105 | Mineral Or Chemical Fertilizers, Nes; Other Fertilizers; Goods =<10Kg | 27.34 |
| | 8517 | Electrical Apparatus For Line Telephony Or Line Telegraphy | 26.50 |
| | 8702 | Public-Transport Type Passenger Motor Vehicles | 26.40 |
| | 6309 | Worn Clothing | 24.21 |
| Kenya | 2 digits | | |
| | 27 | Mineral fuels, mineral oils and products of their distillation; bituminous substances; mineral waxes. | 1342.4 |
| | 88 | Aircraft, spacecraft, and parts thereof. | 603.3 |
| | 84 | Nuclear reactors, boilers, machinery and mechanical appliances; parts thereof. | 478.96 |
| | 87 | Vehicles other than railway or tramway rolling-stock, and parts and accessories thereof. | 426.90 |
| | 85 | Electrical machinery and equipment and parts thereof; sound recorders and reproducers, television image and sound recorders and reproducers, and parts and accessories of such articles. | 273.7 |
| | 39 | Plastics and articles thereof. | 268.9 |
| | 72 | Iron and steel. | 266.3 |
| | 15 | Animal or vegetable fats and oils and their cleavage products; prepared edible fats; animal or vegetable waxes. | 183.8 |
| | 10 | Cereals. | 173.7 |
| | 30 | Pharmaceutical products. | 159.4 |
| | 31 | Fertilisers. | 141.3 |
| | 48 | Paper and paperboard; articles of paper pulp, of paper or of paperboard. | 122.9 |
| | 52 | Cotton. | 99.05 |
| | 38 | Miscellaneous chemical products. | 98.87 |
| | 40 | Rubber and articles thereof. | 79.27 |
| | 55 | Man-made staple fibres. | 62.20 |
| | 63 | Other made up textile articles; sets; worn clothing and worn textile articles; rags. | 61.89 |
| | 90 | Optical, photographic, cinematographic, measuring, checking, precision, medical or surgical instruments and apparatus; parts and accessories thereof. | 60.93 |
| | 29 | Organic chemicals. | 58.57 |
| | 73 | Articles of iron or steel. | 56.17 |
| | 4 digits | | |
| | 2709 | Petroleum Oils Crude | 682.0 |
| | 2710 | Petroleum Oils And Oils Obtained From Bituminous Minerals, Other Than Crude | 631.6 |
| | 8802 | Other Aircraft (Eg Helicopters, Aeroplanes); Spacecraft, Etc | 576.4 |
| | 7208 | Hot-Rolled Iron Or Non-Alloy Steel, >=600Mm Wide | 169.8 |
| | 1511 | Palm Oil And Its Fractions Wheather Or Not Refined Not Chemically Modified | 168.1 |
| | 8703 | Motor Cars And Other Motor Vehicles For The Transport Of Persons | 158.6 |
| | 3004 | Medicaments Of Mixed Or Unmixed Products, For Retail Sale | 112.5 |
| | 3105 | Mineral Or Chemical Fertilizers, Nes; Other Fertilizers; Goods =<10Kg | 111.3 |
| | 1001 | Wheat And Meslin | 105.3 |
| | 8704 | Motor Vehicles For The Transport Of Goods | 96.04 |
| | 3901 | Polymers Of Ethylene, In Primary Forms | 92.32 |

| Partner | | | CIF |
|---------|----------|--|-------|
| states | HS level | Description of Goods | Value |
| | 8517 | Electrical Apparatus For Line Telephony Or Line Telegraphy | 69.10 |
| | 8701 | Tractors (Excl. Tractors Of 87.09) | 61.76 |
| | 8471 | Automatic Data Processing Machines; Magnetic Readers, Nes | 60.87 |
| | 3808 | Insecticides, Rodenticides And Similar Products, For Retail Sale | 55.16 |
| | 1006 | Rice | 52.45 |
| | 1701 | Cane Or Beet Sugar And Chemically Pure Sucrose, In Solid Form | 48.51 |
| | 5209 | Woven Fabrics Of Cotton, With >=85% Cotton, >=200G/M2 | 46.62 |
| | 3902 | Polymers Of Propylene Or Of Other Olefins, In Primary Forms | 46.26 |
| | 4011 | New Pneumatic Tyres, Of Rubber | 41.30 |

Source: Revenue Authorities, National Statistical offices of Partner States

| Table 6b: | Twenty ma | jor imports of EAC countries for 2006 (US\$ million) | |
|-----------|-----------|---|---------------|
| Country | Hs level | Description of Goods | CIF values |
| Uganda | 2 digits | | |
| | 27 | Mineral fuels, oils & product of their distillation; etc | 532.25 |
| | 85 | Electrical mchy equip parts thereof; sound recorder etc | 246.09 |
| | 87 | Vehicles o/t railw/tramw roll-stock, pts & accessories | 223.96 |
| | 84 | Nuclear reactors, boiliers, mchy & mech appliance; parts | 181.13 |
| | 10 | Cereals | 140.90 |
| | 72 | Iron and steel | 132.45 |
| | 30 | Pharmaceutical products | 119.59 |
| | 39 | Plastics and articles thereof | 96.13 |
| | 15 | Animal/veg fats & oils & their cleavage products; etc | 81.46 |
| | 48 | Paper & paperboard; art of paper pulp, paper/paperboard | 62.94 |
| | 25 | Salt; sulphur; earth & ston; plastering mat; lime & cem | 55.94 |
| | 63 | Other made up textile articles; sets; worn clothing etc | 49.26 |
| | 17 | Sugars and sugar confectionery | 42.34 |
| | 90 | Optical, photo, cine, meas, checking, precision, etc | 41.47 |
| | 33 | Essential oils & resinoids; perf, cosmetic/toilet prep | 38.46 |
| | 40 | Rubber and articles thereof | 35.89 |
| | 38 | Miscellaneous chemical products | 31.01 |
| | 49 | Printed books, newspapers, pictures & other product etc | 30.89 |
| | 73 | Articles of iron or steel | 28.18 |
| | 64 | Footwear, gaiters and the like; parts of such articles | 25.64 |
| | 4 digits | | |
| | 2710 | Petroleum oils, etc, (excl. Crude); preparations thereof, nes | 508.49 |
| | 1001 | Wheat and meslin | 109.53 |
| | 8525 | Radio-communication/television transmission apparatus; tv cameras | 106.76 |
| | 8703 | Motor cars and other motor vehicles for the transport of persons | 86.97 |
| | 3004 | Medicaments of mixed or unmixed products, for retail sale | 82.62 |
| | 1511 | Palm oil and its fractions | 66.70 |
| | 8704 | Motor vehicles for the transport of goods | 54.47 |
| | 7210 | Rolled iron or non-alloy steel, >=600mm wide, clad, plated or coated | 52.44 |
| | 2523 | Portland cement, aluminous cement, persulphate cement, etc | 45.03 |
| | 1701 | Cane or beet sugar and chemically pure sucrose, in solid form | 35.54 |
| | 3901 | Polymers of ethylene, in primary forms | 35.14 |
| | 8502 | Electric generating sets and rotary converters | 30.90 |
| | 7208 | Hot-rolled iron or non-alloy steel, >=600mm wide | 29.50 |
| | 8471 | Automatic data processing machines; magnetic readers, nes | 29.46 |
| | 3302 | Mixtures of odoriferous substances used as raw materials in industry | 25.66 |
| | 6309 | Worn clothing and other worn articles | 24.43 |
| | 4011 | New pneumatic tyres, of rubber | 23.81 |
| | 9018 | Instruments and appliances used in medical, surgical, dental Sciences | 23.51 |

| Country | Hs level | Description of Goods | CIF value: |
|----------|----------|---|---------------|
| Country | 7209 | Cold-rolled iron or non-alloy steel, >=600mm wide | 19.88 |
| | 3002 | Human blood; animal blood; antisera, etc; vaccines, toxins, etc | 17.91 |
| Tanzania | 2 digits | Trainari biood, driinar biood, driisord, etc, vaccines, toxins, etc | 17.51 |
| | 27 | Mineral Fuels, Oils & Product Of Their Distillation; Etc | 784.6 |
| | 84 | Nuclear Reactors, Boiliers, Mchy & Mech Appliance; Parts | 518.2 |
| | 85 | Electrical Mchy Equip Parts Thereof; Sound Recorder Etc | 406.9 |
| | 87 | Vehicles O/T Railw/Tramw Roll-Stock, Pts & Accessories | 317.7 |
| | 10 | Cereals | 165.3 |
| | 39 | Plastics And Articles Thereof | 163.3 |
| | 15 | Animal/Veg Fats & Oils & Their Cleavage Products; Etc | 118.8 |
| | 72 | Iron And Steel | 114.2 |
| | 73 | Articles Of Iron Or Steel | 112.5 |
| | 30 | Pharmaceutical Products | 88.9 |
| | 69 | Ceramic Products | 87.10 |
| | 40 | Rubber And Articles Thereof | 72.1 |
| | 31 | Fertilisers | 63.30 |
| | 48 | Paper & Paperboard; Art Of Paper Pulp, Paper/Paperboard | 51.6 |
| | 38 | Miscellaneous Chemical Products | 47.8 |
| | 94 | Furniture; Bedding, Mattress, Matt Support, Cushion Etc | 42.8 |
| | 90 | Optical, Photo, Cine, Meas, Checking, Precision, Etc | 42.2 |
| | 28 | Inorgn Chem; Compds Of Prec Met, Radioact Elements Etc | 39.3 |
| | 29 | Organic Chemicals | 38.9 |
| | 33 | Essential Oils & Resinoids; Perf, Cosmetic/Toilet Prep | 33.2 |
| | 63 | Other Made Up Textile Articles; Sets; Worn Clothing Etc | 31.9 |
| | 4 digits | Out of made of Fertile Fundation, Good, World Problems Lie | 01.0 |
| | 2710 | Petroleum Oils And Oils Obtained From Bituminous Minerals, Other Than Crude | 761.0 |
| | 8703 | Motor Cars And Other Motor Vehicles For The Transport Of Persons | 112.2 |
| | 1511 | Palm Oil And Its Fractions Wheather Or Not Refined Not Chemically Modified | 109.6 |
| | 1001 | Wheat And Meslin | 102.4 |
| | 8525 | Radio-Communication/Television Transmission Apparatus; Tv Cameras | 92.1 |
| | 8704 | Motor Vehicles For The Transport Of Goods | 85.0 |
| | 8502 | Electric Generating Sets And Rotary Converters | 82.6 |
| | 3004 | Medicaments Of Mixed Or Unmixed Products, For Retail Sale | 74.8 |
| | 6908 | Glazed Ceramic Flags, Paving, Hearth Or Wall Tiles; Mozaic Cubes, Etc | 69.6 |
| | 7208 | Hot-Rolled Iron Or Non-Alloy Steel, >=600Mm Wide | 69.1 |
| | 8431 | Parts Suitable For Use With The Machinery Of 84.25 To 84.30 | 64.3 |
| | 8529 | Parts Suitable For Use With The Apparatus Of 85.25 To 85.28 | 56.2 |
| | 4011 | New Pneumatic Tyres, Of Rubber | 52.3 |
| | 1005 | Maize(Corn) | 50.0 |
| | 3901 | Polymers Of Ethylene, In Primary Forms | 48.5 |

| Country | Hs level | Description of Goods | CIF values |
|---------|----------|--|---------------|
| | 8429 | Self-Propelled Bulldozers, Angledozers, Graders, Levellers, Etc | 48.36 |
| | 8471 | Automatic Data Processing Machines; Magnetic Readers, Nes | 40.49 |
| | 3902 | Polymers Of Propylene Or Of Other Olefins, In Primary Forms | 40.48 |
| | 7308 | Iron/Steel Structures And Parts Thereof; Plates, Rods Therefor | 38.27 |
| | 3102 | Mineral Or Chemical Fertilizers, Nitrogenous | 31.18 |
| Kenya | 2 digits | | |
| | 27 | Mineral fuels, mineral oils and products of their distillation; bituminous substances; mineral waxes. | 1755.5 |
| | 87 | Vehicles other than railway or tramway rolling-stock, and parts and accessories thereof. | 630.3 |
| | 84 | Nuclear reactors, boilers, machinery and mechanical appliances; parts thereof. | 599.7 |
| | 88 | Aircraft, spacecraft, and parts thereof. | 589.3 |
| | 85 | Electrical machinery and equipment and parts thereof; sound recorders and reproducers, television image and sound recorders and reproducers, and parts and accessories of such articles. | 414.9 |
| | 39 | Plastics and articles thereof. | 312.2 |
| | 72 | Iron and steel. | 281.8 |
| | 15 | Animal or vegetable fats and oils and their cleavage products; prepared edible fats; animal or vegetable waxes. | 238.4 |
| | 30 | Pharmaceutical products. | 203.4 |
| | 10 | Cereals. | 201.5 |
| | 48 | Paper and paperboard; articles of paper pulp, of paper or of paperboard. | 154.6 |
| | 31 | Fertilisers. | 145.0 |
| | 38 | Miscellaneous chemical products. | 125.5 |
| | 52 | Cotton. | 101.2 |
| | 40 | Rubber and articles thereof. | 91.5 |
| | 63 | Other made up textile articles; sets; worn clothing and worn textile articles; rags. | 88.8 |
| | 90 | Optical, photographic, cinematographic, measuring, checking, precision, medical or surgical instruments and apparatus; parts and accessories thereof. | 84.2 |
| | 29 | Organic chemicals. | 77.9 |
| | 17 | Sugars and sugar confectionery. | 74.9 |
| | 76 | Aluminium and articles thereof. | 69.0 |
| | 4 digits | | |
| | 2710 | Petroleum Oils And Oils Obtained From Bituminous Minerals, Other Than Crude | 936.5 |
| | 2709 | Petroleum Oils Crude | 763.0 |
| | 8802 | Other Aircraft (Eg Helicopters, Aeroplanes); Spacecraft, Etc | 542.9 |
| | 1511 | Palm Oil And Its Fractions Wheather Or Not Refined Not Chemically Modified | 216.1 |
| | 8703 | Motor Cars And Other Motor Vehicles For The Transport Of Persons | 215.2 |
| | 7208 | Hot-Rolled Iron Or Non-Alloy Steel, >=600Mm Wide | 175.4 |
| | 8704 | Motor Vehicles For The Transport Of Goods | 163.2 |
| | 3004 | Medicaments Of Mixed Or Unmixed Products, For Retail Sale | 152.2 |
| | 3901 | Polymers Of Ethylene, In Primary Forms | 119.4 |
| | 1001 | Wheat And Meslin | 111.2 |
| | 8701 | Tractors (Excl. Tractors Of 87.09) | 107.1 |
| | 3105 | Mineral Or Chemical Fertilizers, Nes; Other Fertilizers; Goods =<10Kg | 92.2 |

| Table 6b: | Table 6b: Twenty major imports of EAC countries for 2006 (US\$ million) | | | | | |
|-----------|---|---|---------------|--|--|--|
| Country | Hs level | Description of Goods | CIF values | | | |
| | 8471 | Automatic Data Processing Machines; Magnetic Readers, Nes | 89.28 | | | |
| | 8517 | Electrical Apparatus For Line Telephony Or Line Telegraphy | 84.97 | | | |
| | 8525 | Radio-Communication/Television Transmission Apparatus; Tv Cameras | 69.36 | | | |
| | 1701 | Cane Or Beet Sugar And Chemically Pure Sucrose, In Solid Form | 67.19 | | | |
| | 3808 | Insecticides, Rodenticides And Similar Products, For Retail Sale | 63.76 | | | |
| | 1006 | Rice | 62.97 | | | |
| | 3902 | Polymers Of Propylene Or Of Other Olefins, In Primary Forms | 52.92 | | | |
| | 8429 | Self-Propelled Bulldozers, Angledozers, Graders, Levellers, Etc | 52.61 | | | |

Source: Revenue Authorities and National Statistical offices of Partner states

| | | ajor imports of EAC countries for 2006 compared to 2005 (in US\$ million) | | | % |
|---------|----------------------|---|--------|--------|---------------|
| Country | Hs level | Description of Goods | 2005 | 2006 | change |
| Uganda | 2 digits | | | | |
| | 27 | Mineral fuels, oils & product of their distillation; etc | 349.88 | 532.25 | 52.13 |
| | 85 | Electrical mchy equip parts thereof; sound recorder etc | | 246.09 | 48.95 |
| | 87 | Vehicles o/t railw/tramw roll-stock, pts & accessories | 206.65 | 223.96 | 8.37 |
| | 84 | Nuclear reactors, boiliers, mchy & mech appliance; parts | 163.60 | 181.13 | 10.72 |
| | 10 | Cereals | 125.80 | 140.90 | 12.00 |
| | 72 | Iron and steel | 110.12 | 132.45 | 20.27 |
| | 30 | Pharmaceutical products | 81.71 | 119.59 | 46.37 |
| | 39 | Plastics and articles thereof | 83.88 | 96.13 | 14.60 |
| | 15 | Animal/veg fats & oils & their cleavage products; etc | 68.38 | 81.46 | 19.12 |
| | 48 | Paper & paperboard; art of paper pulp, paper/paperboard | 51.03 | 62.94 | 23.33 |
| | 25 | Salt; sulphur; earth & ston; plastering mat; lime & cem | 54.34 | 55.94 | 2.94 |
| | 63 | Other made up textile articles; sets; worn clothing etc | 42.18 | 49.26 | 16.79 |
| | 17 | Sugars and sugar confectionery | 28.98 | 42.34 | 46.11 |
| | 90 | Optical, photo, cine, meas, checking, precision, etc | 38.91 | 41.47 | 6.60 |
| | 33 | Essential oils & resinoids; perf, cosmetic/toilet prep | 29.11 | 38.46 | 32.13 |
| | 40 | Rubber and articles thereof | 31.25 | 35.89 | 14.83 |
| | 38 | Miscellaneous chemical products | 27.92 | 31.01 | 11.09 |
| | 49 | Printed books, newspapers, pictures & other product etc | 36.76 | 30.89 | -15.98 |
| | 73 | Articles of iron or steel | 26.96 | 28.18 | 4.51 |
| | 64 | Footwear, gaiters and the like; parts of such articles | 22.40 | 25.64 | 14.49 0.00 |
| | 4 digits 2710 | Petroleum oils, etc, (excl. Crude); preparations thereof, nes | 336.68 | 508.49 | 51.03 |
| | 1001 | Wheat and meslin | 90.15 | 109.53 | 21.50 |
| | 8525 | Radio-communication/television transmission apparatus; tv cameras | 53.96 | 106.76 | 97.84 |
| | 8703 | Motor cars and other motor vehicles for the transport of persons | 81.56 | 86.97 | 6.63 |
| | 3004 | Medicaments of mixed or unmixed products, for retail sale | 59.00 | 82.62 | 40.04 |
| | 1511 | Palm oil and its fractions | 41.53 | 66.70 | 60.60 |
| | 8704 | Motor vehicles for the transport of goods | 47.55 | 54.47 | 14.55 |
| | 7210 | Rolled iron or non-alloy steel, >=600mm wide, clad, plated or coated | 36.03 | 52.44 | 45.53 |

| Table 6c: | Twenty m | ajor imports of EAC countries for 2006 compared to 2005 (in US\$ million) | | | |
|-----------|----------|---|--------|--------|-------------|
| Country | Hs level | Description of Goods | 2005 | 2006 | % change |
| | 2523 | Portland cement, aluminous cement, persulphate cement, etc | 43.87 | 45.03 | 2.65 |
| | 1701 | Cane or beet sugar and chemically pure sucrose, in solid form | 23.70 | 35.54 | 49.95 |
| | 3901 | Polymers of ethylene, in primary forms | 28.76 | 35.14 | 22.17 |
| | 8502 | Electric generating sets and rotary converters | 8.14 | 30.90 | 279.49 |
| | 7208 | Hot-rolled iron or non-alloy steel, >=600mm wide | 24.35 | 29.50 | 21.15 |
| | 8471 | Automatic data processing machines; magnetic readers, nes | 34.99 | 29.46 | -15.82 |
| | 3302 | Mixtures of odoriferous substances used as raw materials in industry | 19.03 | 25.66 | 34.87 |
| | 6309 | Worn clothing and other worn articles | 25.23 | 24.43 | -3.16 |
| | 4011 | New pneumatic tyres, of rubber | 21.93 | 23.81 | 8.57 |
| | 9018 | Instruments and appliances used in medical, surgical, dental Sciences | 17.16 | 23.51 | 36.98 |
| | 7209 | Cold-rolled iron or non-alloy steel, >=600mm wide | 21.29 | 19.88 | -6.62 |
| | 3002 | Human blood; animal blood; antisera, etc; vaccines, toxins, etc | 8.76 | 17.91 | 104.54 |
| Tanzania | 2 digits | | | | 0.00 |
| | 27 | Mineral Fuels, Oils & Product Of Their Distillation; Etc | 708.67 | 784.60 | 10.71 |
| | 84 | Nuclear Reactors, Boiliers, Mchy & Mech Appliance; Parts | 411.19 | 518.27 | 26.04 |
| | 85 | Electrical Mchy Equip Parts Thereof; Sound Recorder Etc | 214.42 | 406.90 | 89.77 |
| | 87 | Vehicles O/T Railw/Tramw Roll-Stock, Pts & Accessories | 283.53 | 317.79 | 12.09 |
| | 10 | Cereals | 78.27 | 165.31 | 111.21 |
| | 39 | Plastics And Articles Thereof | 157.87 | 163.36 | 3.48 |
| | 15 | Animal/Veg Fats & Oils & Their Cleavage Products; Etc | 69.67 | 118.84 | 70.58 |
| | 72 | Iron And Steel | 127.83 | 114.24 | -10.63 |
| | 73 | Articles Of Iron Or Steel | 84.11 | 112.59 | 33.86 |
| | 30 | Pharmaceutical Products | 107.55 | 88.92 | -17.32 |
| | 69 | Ceramic Products | 18.87 | 87.16 | 361.96 |
| | 40 | Rubber And Articles Thereof | 56.39 | 72.15 | 27.95 |
| | 31 | Fertilisers | 72.95 | 63.36 | -13.15 |
| | 48 | Paper & Paperboard; Art Of Paper Pulp, Paper/Paperboard | 53.35 | 51.65 | -3.18 |
| | 38 | Miscellaneous Chemical Products | 41.50 | 47.83 | 15.24 |

| Country | Hs level | Description of Goods | 2005 | 2006 | % change | | | |
|---------|----------------------|---|---------|---------|-------------|--|--|--|
| Country | 94 | Furniture; Bedding, Mattress, Matt Support, Cushion Etc | 27.51 | 42.81 | 55.64 | | | |
| | 90 | Optical, Photo, Cine, Meas, Checking, Precision, Etc 40 | | | | | | |
| | 28 | Inorgn Chem; Compds Of Prec Met, Radioact Elements Etc 35 | | | | | | |
| | 29 | Organic Chemicals | | | | | | |
| | 33 | | | | | | | |
| | | Essential Oils & Resinoids; Perf, Cosmetic/Toilet Prep | 26.96 | 33.25 | 23.34 | | | |
| | 4 digits 2710 | Detroloure Cile And Cile Obtained From Bitumina us Minerale Other Theo Caude | 600.60 | 704.04 | 0.00 | | | |
| | 8703 | Petroleum Oils And Oils Obtained From Bituminous Minerals, Other Than Crude | 689.60 | 761.04 | 10.36 | | | |
| | | Motor Cars And Other Motor Vehicles For The Transport Of Persons | 103.89 | 112.20 | 8.00 | | | |
| | 1511 | Palm Oil And Its Fractions Wheather Or Not Refined Not Chemically Modified | 61.24 | 109.61 | 78.98 | | | |
| | 1001 | Wheat And Meslin | 65.54 | 102.48 | 56.36 | | | |
| | 8525 | Radio-Communication/Television Transmission Apparatus; Tv Cameras | 29.63 | 92.12 | 210.92 | | | |
| | 8704 | Motor Vehicles For The Transport Of Goods | 79.83 | 85.07 | 6.56 | | | |
| | 8502 | Electric Generating Sets And Rotary Converters | 13.97 | 82.62 | 491.28 | | | |
| | 3004 | Medicaments Of Mixed Or Unmixed Products, For Retail Sale | 79.93 | 74.83 | -6.37 | | | |
| | 6908 | Glazed Ceramic Flags, Paving, Hearth Or Wall Tiles; Mozaic Cubes, Etc | 9.50 | 69.69 | 633.56 | | | |
| | 7208 | Hot-Rolled Iron Or Non-Alloy Steel, >=600Mm Wide | 74.78 | 69.19 | -7.47 | | | |
| | 8431 | Parts Suitable For Use With The Machinery Of 84.25 To 84.30 | 46.44 | 64.36 | 38.60 | | | |
| | 8529 | Parts Suitable For Use With The Apparatus Of 85.25 To 85.28 | 53.06 | 56.27 | 6.04 | | | |
| | 4011 | New Pneumatic Tyres, Of Rubber | 39.28 | 52.36 | 33.29 | | | |
| | 1005 | Maize(Corn) | 3.32 | 50.04 | 1405.09 | | | |
| | 3901 | Polymers Of Ethylene, In Primary Forms | 43.54 | 48.54 | 11.49 | | | |
| | 8429 | Self-Propelled Bulldozers, Angledozers, Graders, Levellers, Etc | 28.69 | 48.36 | 68.57 | | | |
| | 8471 | Automatic Data Processing Machines; Magnetic Readers, Nes | 37.34 | 40.49 | 8.44 | | | |
| | 3902 | Polymers Of Propylene Or Of Other Olefins, In Primary Forms | 35.18 | 40.48 | 15.07 | | | |
| | 7308 | Iron/Steel Structures And Parts Thereof; Plates, Rods Therefor | 20.29 | 38.27 | 88.63 | | | |
| | 3102 | Mineral Or Chemical Fertilizers, Nitrogenous | 44.04 | 31.18 | -29.20 | | | |
| Kenya | 2 digits | | | | 0.00 | | | |
| | 27 | Mineral fuels, mineral oils and products of their distillation; bituminous substances; mineral waxes. | 1342.48 | 1755.55 | 30.77 | | | |

| Country | Hs level | Description of Goods | 2005 | 2006 | % change |
|-----------|----------|--|--------|--------|----------|
| - Country | 87 | Vehicles other than railway or tramway rolling-stock, and parts and accessories thereof. | 426.90 | 630.34 | 47.65 |
| | 84 | Nuclear reactors, boilers, machinery and mechanical appliances; parts thereof. | 478.96 | 599.76 | 25.22 |
| | 88 | Aircraft, spacecraft, and parts thereof. | 603.31 | 589.36 | -2.31 |
| | 85 | Electrical machinery and equipment and parts thereof; sound recorders and reproducers, television image and sound recorders and reproducers, and parts and accessories of such articles. | 273.75 | 414.91 | 51.56 |
| | 39 | Plastics and articles thereof. | 268.97 | 312.21 | 16.07 |
| | 72 | Iron and steel. | 266.33 | 281.80 | 5.81 |
| | 15 | Animal or vegetable fats and oils and their cleavage products; prepared edible fats; animal or vegetable waxes. | 183.86 | 238.42 | 29.68 |
| | 30 | Pharmaceutical products. | 159.48 | 203.44 | 27.57 |
| | 10 | Cereals. | 173.71 | 201.51 | 16.00 |
| | 48 | Paper and paperboard; articles of paper pulp, of paper or of paperboard. | 122.92 | 154.66 | 25.83 |
| | 31 | Fertilisers. | 141.39 | 145.01 | 2.56 |
| | 38 | Miscellaneous chemical products. | 98.87 | 125.52 | 26.95 |
| | 52 | Cotton. | 99.05 | 101.20 | 2.17 |
| | 40 | Rubber and articles thereof. | 79.27 | 91.51 | 15.45 |
| | 63 | Other made up textile articles; sets; worn clothing and worn textile articles; rags. | 61.89 | 88.87 | 43.60 |
| | 90 | Optical, photographic, cinematographic, measuring, checking, precision, medical or surgical instruments and apparatus; parts and accessories thereof. | 60.93 | 84.29 | 38.34 |
| | 29 | Organic chemicals. | 58.57 | 77.96 | 33.09 |
| | 17 | Sugars and sugar confectionery. | 53.46 | 74.94 | 40.18 |
| | 76 | Aluminium and articles thereof. | 47.32 | 69.03 | 45.88 |
| | 4 digits | | | | 0.00 |
| | 2710 | Petroleum Oils And Oils Obtained From Bituminous Minerals, Other Than Crude | 631.65 | 936.50 | 48.26 |
| | 2709 | Petroleum Oils Crude | 682.05 | 763.04 | 11.87 |
| | 8802 | Other Aircraft (Eg Helicopters, Aeroplanes); Spacecraft, Etc | 576.41 | 542.99 | -5.80 |
| | 1511 | Palm Oil And Its Fractions Wheather Or Not Refined Not Chemically Modified | 168.17 | 216.11 | 28.50 |
| | 8703 | Motor Cars And Other Motor Vehicles For The Transport Of Persons | 158.66 | 215.24 | 35.66 |
| | 7208 | Hot-Rolled Iron Or Non-Alloy Steel, >=600Mm Wide | 169.89 | 175.47 | 3.28 |
| | 8704 | Motor Vehicles For The Transport Of Goods | 96.04 | 163.26 | 69.99 |

| Table 6c: | Twenty m | ajor imports of EAC countries for 2006 compared to 2005 (in US\$ million) | | | |
|-----------|----------|---|--------|--------|-------------|
| Country | Hs level | Description of Goods | 2005 | 2006 | % change |
| | 3004 | Medicaments Of Mixed Or Unmixed Products, For Retail Sale | 112.56 | 152.25 | 35.26 |
| | 3901 | Polymers Of Ethylene, In Primary Forms | 92.32 | 119.42 | 29.35 |
| | 1001 | Wheat And Meslin | 105.32 | 111.22 | 5.60 |
| | 8701 | Tractors (Excl. Tractors Of 87.09) | 61.76 | 107.12 | 73.44 |
| | 3105 | Mineral Or Chemical Fertilizers, Nes; Other Fertilizers; Goods =<10Kg | 111.37 | 92.21 | -17.21 |
| | 8471 | Automatic Data Processing Machines; Magnetic Readers, Nes | 60.87 | 89.28 | 46.66 |
| | 8517 | Electrical Apparatus For Line Telephony Or Line Telegraphy | 69.10 | 84.97 | 22.97 |
| | 8525 | Radio-Communication/Television Transmission Apparatus; Tv Cameras | 27.03 | 69.36 | 156.58 |
| | 1701 | Cane Or Beet Sugar And Chemically Pure Sucrose, In Solid Form | 48.51 | 67.19 | 38.51 |
| | 3808 | Insecticides, Rodenticides And Similar Products, For Retail Sale | 55.16 | 63.76 | 15.60 |
| | 1006 | Rice | 52.45 | 62.97 | 20.05 |
| | 3902 | Polymers Of Propylene Or Of Other Olefins, In Primary Forms | 46.26 | 52.92 | 14.40 |
| | 8429 | Self-Propelled Bulldozers, Angledozers, Graders, Levellers, Etc | 19.54 | 52.61 | 169.22 |

Source: Revenue Authorities and National Statistical Offices

| Partner State | Country of Destination | Hs level | Description of Goods | FOB Values |
|------------------|---------------------------|----------|--|---------------|
| Uganda | Kenya | 2 digits | | |
| | | 09 | Coffee, Tea, Mate And Spices | 35.43 |
| | | 10 | Cereals | 6.60 |
| | | 03 | Fish & Crustacean, Mollusc & Other Aquatic Invertebrate | 4.42 |
| | | 07 | Edible Vegetables And Certain Roots And Tubers | 3.38 |
| | | 52 | Cotton | 3.02 |
| | | 24 | Tobacco And Manufactured Tobacco Substitutes | 1.81 |
| | | 27 | Mineral Fuels, Oils & Product Of Their Distillation; Etc | 1.76 |
| | | 23 | Residues & Waste From The Food Indust; Prepr Ani Fodder | 1.57 |
| | | 72 | Iron And Steel | 0.99 |
| | | 34 | Soap, Organic Surface-Active Agents, Washing Prep, Etc | 0.80 |
| | | 12 | Oil Seed, Oleagi Fruits; Miscell Grain, Seed, Fruit Etc | 0.79 |
| | | 33 | Essential Oils & Resinoids; Perf, Cosmetic/Toilet Prep | 0.54 |
| | | 11 | Prod Mill Indust; Malt; Starches; Inulin; Wheat Gluten | 0.52 |
| | | 08 | Edible Fruit And Nuts; Peel Of Citrus Fruit Or Melons | 0.52 |
| | | 15 | Animal/Veg Fats & Oils & Their Cleavage Products; Etc | 0.47 |
| | | 41 | Raw Hides And Skins (Other Than Furskins) And Leather | 0.43 |
| | | 94 | Furniture; Bedding, Mattress, Matt Support, Cushion Etc | 0.23 |
| | | 04 | Dairy Prod; Birds' Eggs; Natural Honey; Edible Prod Nes | 0.20 |
| | | 56 | Wadding, Felt & Nonwoven; Yarns; Twine, Cordage, Etc | 0.18 |
| | | 30 | Pharmaceutical Products | 0.18 |
| | | 4 digits | | |
| | | 0902 | Tea | 34.18 |
| | | 1005 | Maize(Corn) | 6.29 |
| | | 0713 | Dried Leguminous Vegetables, Shelled | 3.35 |
| | | 0304 | Fish Fillets And Other Fish Meat, Fresh, Chilled Or Frozen | 3.30 |
| | | 5203 | Cotton, Carded Or Combed | 2.61 |

| Table7a: | Intra-EAC Do | mestic Exp | orts of the major twenty products, 2005 (US\$, million) | |
|------------------|---------------------------|------------|---|---------------|
| Partner State | Country of Destination | Hs level | Description of Goods | FOB Values |
| | | 2401 | Unmanufactured Tobacco; Tobacco Refuse | 1.81 |
| | | 2716 | Electrical Energy | 1.72 |
| | | 2302 | Brans, Sharps And Other Residues, Derived From Working Of Ceareals, Etc | 1.34 |
| | | 0901 | Coffee; Coffee Husks And Skins; Coffee Substitutes Containing Coffee | 1.24 |
| | | 0305 | Fish, Salted, Dried; Smoked Fish; Fish Meal Fit For Human Consumption | 1.06 |
| | | 3401 | Soap; Organic Surface-Active Products In Bars, Etc; Paper With Soap,Etc | 0.63 |
| | | 7209 | Cold-Rolled Iron Or Non-Alloy Steel, >=600Mm Wide | 0.55 |
| | | 3304 | Beauty, Make-Up, Skin-Care (Incl. Suntan), Manicure Preparations | 0.54 |
| | | 1516 | Animal Or Vegetable Fats And Oils And Fractions, Hydrogenated, Etc | 0.47 |
| | | 1102 | Cereal Flours, (Excl. Wheat Or Meslin) | 0.41 |
| | | 1207 | Other Oil Seeds And Oleaginous Fruits | 0.41 |
| | | 5201 | Cotton, Not Carded Or Combed | 0.33 |
| | | 4101 | Raw Hides And Skins Of Bovine Or Equine Animals, Not Tanned | 0.26 |
| | | 7216 | Angles, Shapes And Sections Of Iron Or Non-Alloy Steel | 0.25 |
| | | 9403 | Other Furniture And Parts Thereof | 0.23 |
| | Tanzania | 2 digits | | |
| | | 27 | Mineral Fuels, Oils & Product Of Their Distillation; Etc | 2.92 |
| | | 73 | Articles Of Iron Or Steel | 1.78 |
| | | 72 | Iron And Steel | 1.63 |
| | | 10 | Cereals | 0.89 |
| | | 33 | Essential Oils & Resinoids; Perf, Cosmetic/Toilet Prep | 0.87 |
| | | 25 | Salt; Sulphur; Earth & Ston; Plastering Mat; Lime & Cem | 0.79 |
| | | 63 | Other Made Up Textile Articles; Sets; Worn Clothing Etc | 0.73 |
| | | 34 | Soap, Organic Surface-Active Agents, Washing Prep, Etc | 0.63 |
| 1 | | 24 | Tobacco And Manufactured Tobacco Substitutes | 0.55 |
| | | 07 | Edible Vegetables And Certain Roots And Tubers | 0.51 |
| | | 39 | Plastics And Articles Thereof | 0.30 |

| Table7a: | Intra-EAC Do | mestic Exp | ports of the major twenty products, 2005 (US\$, million) | |
|------------------|---------------------------|------------|---|---------------|
| Partner State | Country of Destination | Hs level | Description of Goods | FOB Values |
| | | 04 | Dairy Prod; Birds' Eggs; Natural Honey; Edible Prod Nes | 0.19 |
| | | 70 | Glass And Glassware | 0.13 |
| | | 15 | Animal/Veg Fats & Oils & Their Cleavage Products; Etc | 0.13 |
| | | 94 | Furniture; Bedding, Mattress, Matt Support, Cushion Etc | 0.12 |
| | | 48 | Paper & Paperboard; Art Of Paper Pulp, Paper/Paperboard | 0.11 |
| | | 02 | Meat And Edible Meat Offal | 0.09 |
| | | 84 | Nuclear Reactors, Boiliers, Mchy & Mech Appliance; Parts | 0.07 |
| | | 85 | Electrical Mchy Equip Parts Thereof; Sound Recorder Etc | 0.07 |
| | | 22 | Beverages, Spirits And Vinegar | 0.06 |
| | | 4 digits | | |
| | | 2716 | Electrical Energy | 2.90 |
| | | 7210 | Rolled Iron Or Non-Alloy Steel, >=600Mm Wide, Clad, Plated Or Coated | 1.07 |
| | | 7306 | Other Tubes, Pipes And Hollow Profiles Of Iron Or Steel, Welded, Nes | 0.96 |
| | | 1005 | Maize(Corn) | 0.89 |
| | | 3304 | Beauty, Make-Up, Skin-Care (Incl. Suntan), Manicure Preparations | 0.87 |
| | | 2523 | Portland Cement, Aluminous Cement, Persulphate Cement, Etc | 0.79 |
| | | 6305 | Sacks And Bags, Used For Packing Goods | 0.72 |
| | | 7314 | Cloth, Grill, Netting And Fencing Of Iron/Steel Wire; Expanded Metal | 0.64 |
| | | 2401 | Unmanufactured Tobacco; Tobacco Refuse | 0.54 |
| | | 0713 | Dried Leguminous Vegetables, Shelled | 0.51 |
| | | 3401 | Soap; Organic Surface-Active Products In Bars, Etc; Paper With Soap,Etc | 0.36 |
| | | 3402 | Non-Soap Surface-Active Agents; Washing Preparations, Nes | 0.27 |
| | | 7208 | Hot-Rolled Iron Or Non-Alloy Steel, >=600Mm Wide | 0.26 |
| | | 0407 | Birds' Eggs, In Shell, Fresh, Preserved Or Cooked | 0.17 |
| | | 7215 | Other Bars And Rods Of Iron Or Non-Alloy Steel | 0.17 |
| | | 7317 | Nails, Tacks, Drawing Pins, Corrugated Nails Of Iron Or Steel | 0.15 |
| | | 7001 | Cullet And Other Waste And Scrap Of Glass; Glass In The Mass | 0.13 |

| artner tate | Country of Destination | Hs level | Description of Goods | FOB Values |
|----------------|---------------------------|----------|--|---------------|
| | | 9403 | Other Furniture And Parts Thereof | 0.12 |
| | | 4819 | Cartons, Boxes, Etc; Box Files, Etc, Of Paper, Paperboard, Etc | 0.11 |
| | | 3922 | Baths, Shower-Baths And Similar Sanitary Ware, Of Plastics | 0.10 |
| Cenya | Uganda | 2 digits | | |
| | | 27 | Mineral Fuels, Mineral Oils And Products Of Their Distillation; Bituminous Substances; Mineral Waxes. | 44.58 |
| | | 25 | Salt; Sulphur; Earths And Stone; Plastering Materials, Lime And Cement. | 39.55 |
| | | 72 | Iron And Steel. | 31.05 |
| | | 39 | Plastics And Articles Thereof. | 24.99 |
| | | 34 | Soap, Organic Surface-Active Agents, Washing Preparations, Lubricating Preparations, Artificial Waxes, Prepared Waxes, Polishing Or Scouring Preparations, Candles And Similar Articles, Modelling Pastes, "Dental Waxes" And Dental Preparations With A Basis | 18.93 |
| | | 48 | Paper And Paperboard; Articles Of Paper Pulp, Of Paper Or Of Paperboard. | 18.23 |
| | | 30 | Pharmaceutical Products. | 11.21 |
| | | 87 15 | Vehicles Other Than Railway Or Tramway Rolling-Stock, And Parts And Accessories Thereof. Animal Or Vegetable Fats And Oils And Their Cleavage Products; Prepared Edible Fats; Animal Or Vegetable Waxes. | 8.20 6.75 |
| | | 33 | Essential Oils And Resinoids; Perfumery, Cosmetic Or Toilet Preparations. | 6.64 |
| | | 22 | Beverages, Spirits And Vinegar. | 6.12 |
| | | 64 | Footwear, Gaiters And The Like; Parts Of Such Articles. | 6.05 |
| | | 73 | Articles Of Iron Or Steel. | 5.61 |
| | | 17 | Sugars And Sugar Confectionery. | 5.56 |
| | | 70 | Glass And Glassware. | 5.52 |
| | | 63 | Other Made Up Textile Articles; Sets; Worn Clothing And Worn Textile Articles; Rags. | 5.51 |
| | | 76 | Aluminium And Articles Thereof. | 4.87 |
| | | 11 | Products Of The Milling Industry; Malt; Starches; Inulin; Wheat Gluten. | 4.58 |
| | | 85 | Electrical Machinery And Equipment And Parts Thereof; Sound Recorders And Reproducers, Television Image And Sound Recorders And Reproducers, And Parts And Accessories Of Such Articles. | 4.42 |
| | | 28 | Inorganic Chemicals; Organic Or Inorganic Compounds Of Precious Metals, Of Rare-Earth Metals, Of Radioactive Elements Or Of Isotopes. | 4.19 |
| | | 4 digits | ' | Ī |

| Table7a: | Intra-EAC Do | mestic Exp | orts of the major twenty products, 2005 (US\$, million) | |
|------------------|---------------------------|------------|--|---------------|
| Partner State | Country of Destination | Hs level | Description of Goods | FOB Values |
| | | 2523 | PORTLAND CEMENT, ALUMINOUS CEMENT, PERSULPHATE CEMENT, ETC | 38.97 |
| | | 7210 | ROLLED IRON OR NON-ALLOY STEEL, >=600MM WIDE, CLAD, PLATED OR COATED | 13.07 |
| | | 2203 | BEER MADE FROM MALT | 12.01 |
| | | 3923 | ARTICLES FOR CONVEYANCE OR PACKING OF GOODS, OF PLASTICS | 11.13 |
| | | 3004 | MEDICAMENTS OF MIXED OR UNMIXED PRODUCTS, FOR RETAIL SALE | 10.34 |
| | | 4819 | CARTONS, BOXES, ETC; BOX FILES, ETC, OF PAPER, PAPERBOARD, ETC | 9.43 |
| | | 2710 | PETROLEUM OILS AND OILS OBTAINED FROM BITUMINOUS MINERALS,OTHER THAN CRUDE | 8.69 |
| | | 7010 | CARBOYS, BOTTLES, FLASKS AMPOULES, ETC; STOPPERS, LIDS, OF GLASS | 8.18 |
| | | 2402 | CIGARS, CIGARILLOS, CIGARETTES, ETC, OF TOBACCO OR TOBACCO SUBSTITUTES | 7.31 |
| | | 2501 | SALT/PURE SODIUM CHLORIDE WHETHER OR NOT CONT ANT-CAKING AGENTS;SEAWATER | 7.08 |
| | | 2710 | PETROLEUM OILS AND OILS OBTAINED FROM BITUMINOUS MINERALS,OTHER THAN CRUDE | 6.52 |
| | | 8716 | TRAILERS AND SEMI-TRAILERS; OTHER VEHICLES, NOT MACHANICALLY PROPELLED | 6.45 |
| | | 8309 | STOPPERS, CAPS AND LIDS, CAPSULES FOR BOTTLES OF BASE METAL | 4.97 |
| | | 6301 | BLANKETSAND TRAVELLING RUGS | 4.77 |
| | | 1704 | SUGAR CONFECTIONERY (INCL. WHITE CHOCOLATE), NOT CONTAINING COCOA | 4.74 |
| | | 6402 | OTHER FOOTWEAR WITH OUTER SOLES AND UPPERS OF RUBBER OR PLASTICS | 4.42 |
| | | 3402 | NON-SOAP SURFACE-ACTIVE AGENTS; WASHING PREPARATIONS IN POWDER, LIQUID ETC | 4.28 |
| | | 3401 | SOAP; ORGANIC SURFACE-ACTIVE PRODUCTS IN BARS, ETC; PAPER WITH SOAP,ETC | 4.17 |
| | | 3924 | TABLEWARE, KITCHENWARE AND TOILET ARTICLES, OF PLASTICS | 3.54 |
| | | 3808 | INSECTICIDES, RODENTICIDES AND SIMILAR PRODUCTS, FOR RETAIL SALE | 3.54 |
| | Tanzania | 2 digits | | |
| | | 39 | Plastics And Articles Thereof. | 21.18 |
| | | 27 | Mineral Fuels, Mineral Oils And Products Of Their Distillation; Bituminous Substances; Mineral Waxes. | 16.46 |
| | | 72 | Iron And Steel. | 12.64 |
| | | 17 | Sugars And Sugar Confectionery. | 10.85 |
| | | 30 | Pharmaceutical Products. | 10.32 |
| | | 34 | Soap. Organic Surface-Active Agents. Washing Preparations. Lubricating Preparations. Artificial Waxes. | 9.99 |

Soap, Organic Surface-Active Agents, Washing Preparations, Lubricating Preparations, Artificial Waxes, Prepared Waxes, Polishing Or Scouring Preparations, Candles And Similar Articles, Modelling Pastes, "Dental 138"

| . 30101 41 | | | orts of the major twenty products, 2005 (US\$, million) | |
|------------------|---------------------------|----------|--|---------------|
| Partner State | Country of Destination | Hs level | Description of Goods | FOB Values |
| | | | Waxes" And Dental Preparations With A Basis | |
| | | 15 | Animal Or Vegetable Fats And Oils And Their Cleavage Products; Prepared Edible Fats; Animal Or Vegetable Waxes. | 9.92 |
| | | 48 | Paper And Paperboard; Articles Of Paper Pulp, Of Paper Or Of Paperboard. | 8.90 |
| | | 73 | Articles Of Iron Or Steel. | 8.27 |
| | | 85 | Electrical Machinery And Equipment And Parts Thereof; Sound Recorders And Reproducers, Television Image And Sound Recorders And Reproducers, And Parts And Accessories Of Such Articles. | 6.87 |
| | | 64 | Footwear, Gaiters And The Like; Parts Of Such Articles. | 5.84 |
| | | 76 | Aluminium And Articles Thereof. | 5.39 |
| | | 40 | Rubber And Articles Thereof. | 4.36 |
| | | 28 | Inorganic Chemicals; Organic Or Inorganic Compounds Of Precious Metals, Of Rare-Earth Metals, Of Radioactive Elements Or Of Isotopes. | 4.02 |
| | | 87 | Vehicles Other Than Railway Or Tramway Rolling-Stock, And Parts And Accessories Thereof. | 4.00 |
| | | 63 | Other Made Up Textile Articles; Sets; Worn Clothing And Worn Textile Articles; Rags. | 3.94 |
| | | 19 | Preparations Of Cereals, Flour, Starch Or Milk; Pastrycooks' Products. | 3.72 |
| | | 38 | Miscellaneous Chemical Products. | 3.35 |
| | | 96 | Miscellaneous Manufactured Articles. | 3.16 |
| | | 33 | Essential Oils And Resinoids; Perfumery, Cosmetic Or Toilet Preparations. | 3.13 |
| | | 4 digits | | |
| | | 3923 | ARTICLES FOR CONVEYANCE OR PACKING OF GOODS, OF PLASTICS | 18.83 |
| | | 2710 | PETROLEUM OILS AND OILS OBTAINED FROM BITUMINOUS MINERALS,OTHER THAN CRUDE | 11.18 |
| | | 3004 | MEDICAMENTS OF MIXED OR UNMIXED PRODUCTS, FOR RETAIL SALE | 9.18 |
| | | 1704 | SUGAR CONFECTIONERY (INCL. WHITE CHOCOLATE), NOT CONTAINING COCOA | 7.60 |
| | | 1511 | PALM OIL AND ITS FRACTIONS WHEATHER OR NOT REFINED NOT CHEMICALLY MODIFIED | 6.96 |
| | | 7210 | ROLLED IRON OR NON-ALLOY STEEL, >=600MM WIDE, CLAD, PLATED OR COATED | 6.52 |
| | | 8716 | TRAILERS AND SEMI-TRAILERS; OTHER VEHICLES, NOT MACHANICALLY PROPELLED | 6.10 |
| | | 7306 | OTHER TUBES, PIPES AND HOLLOW PROFILES OF IRON OR STEEL, WELDED, NES | 5.02 |
| | | 8506 | PRIMARY CELLS AND PRIMARY BATTERIES | 4.42 |
| | | 3808 | INSECTICIDES, RODENTICIDES AND SIMILAR PRODUCTS, FOR RETAIL SALE | 4.40 |

| i abie/a: | mua-EAC DOI | nesuc EXP | orts of the major twenty products, 2005 (US\$, million) | |
|------------------|---------------------------|-----------|--|---------------|
| Partner State | Country of Destination | Hs level | Description of Goods | FOB Values |
| | | 3402 | NON-SOAP SURFACE-ACTIVE AGENTS; WASHING PREPARATIONS IN POWDER, LIQUID ETC | 4.36 |
| | | 7305 | OTHER CIRCULAR TUBES AND PIPES, DIAMETER >406.4MM, OF IRON OR STEEL | 4.36 |
| | | 4819 | CARTONS, BOXES, ETC; BOX FILES, ETC, OF PAPER, PAPERBOARD, ETC | 4.19 |
| | | 2401 | UNMANUFACTURED TOBACCO; TOBACCO REFUSE | 3.91 |
| | | 6305 | SACKS AND BAGS, USED FOR PACKING GOODS | 3.38 |
| | | 4909 | PRINTED OR ILLUSTRATED POSTCARDS | 3.34 |
| | | 1517 | MARGARINE; EDIBLE PREPARATIONS OF ANIMAL OR VEGETABLE FATS OR OILS, NES | 3.32 |
| | | 4011 | NEW PNEUMATIC TYRES, OF RUBBER | 3.28 |
| | | 6402 | OTHER FOOTWEAR WITH OUTER SOLES AND UPPERS OF RUBBER OR PLASTICS | 3.27 |
| | | 2523 | PORTLAND CEMENT, ALUMINOUS CEMENT, PERSULPHATE CEMENT, ETC | 3.19 |
| Tanzania | Kenya | 2 digits | | |
| | | 03 | Fish & Crustacean, Mollusc & Other Aquatic Invertebrate | 18.34 |
| | | 09 | Coffee, Tea, Mate And Spices | 13.98 |
| | | 52 | Cotton | 8.64 |
| | | 10 | Cereals | 6.85 |
| | | 63 | Other Made Up Textile Articles; Sets; Worn Clothing Etc | 5.02 |
| | | 39 | Plastics And Articles Thereof | 3.64 |
| | | 21 | Miscellaneous Edible Preparations | 3.44 |
| | | 72 | Iron And Steel | 2.09 |
| | | 48 | Paper & Paperboard; Art Of Paper Pulp, Paper/Paperboard | 2.08 |
| | | 23 | Residues & Waste From The Food Indust; Prepr Ani Fodder | 1.97 |
| | | 22 | Beverages, Spirits And Vinegar | 1.81 |
| | | 70 | Glass And Glassware | 1.25 |
| | | 44 | Wood And Articles Of Wood; Wood Charcoal | 1.15 |
| | | 34 | Soap, Organic Surface-Active Agents, Washing Prep, Etc | 0.93 |
| | | 85 | Electrical Mchy Equip Parts Thereof; Sound Recorder Etc | 0.63 |
| | | 60 | Knitted Or Crocheted Fabrics | 0.59 |

| Partner State | Country of Destination | Hs level | Description of Goods | FOB Values |
|------------------|---------------------------|----------|--|---------------|
| | | 33 | Essential Oils & Resinoids; Perf, Cosmetic/Toilet Prep | 0.55 |
| | | 17 | Sugars And Sugar Confectionery | 0.54 |
| | | 08 | Edible Fruit And Nuts; Peel Of Citrus Fruit Or Melons | 0.53 |
| | | 12 | Oil Seed, Oleagi Fruits; Miscell Grain, Seed, Fruit Etc | 0.52 |
| | | 4 digits | | |
| | | 0304 | Fish Fillets And Other Fish Meat, Fresh, Chilled Or Frozen | 17.83 |
| | | 0902 | Tea | 13.81 |
| | | 5203 | Cotton, Carded Or Combed | 7.12 |
| | | 1005 | Maize(Corn) | 5.97 |
| | | 2101 | Extracts And Preparations Of Coffee, Tea Or Mate; Roasted Chicory | 3.30 |
| | | 3923 | Articles For Conveyance Or Packing Of Goods, Of Plastics | 3.24 |
| | | 6304 | Other Furnishing Articles, Nes (Excl. Of 94.04) | 2.87 |
| | | 4804 | Uncoated Kraft Paper And Paperboard, In Rolls Or Sheets (Excl. 48.02+03) | 1.94 |
| | | 2306 | Oil-Cake And Other Solid Residues, Of Vegetable Fats | 1.87 |
| | | 6305 | Sacks And Bags, Used For Packing Goods | 1.74 |
| | | 7010 | Carboys, Bottles, Flasks Ampoules, Etc; Stoppers, Lids, Of Glass | 1.24 |
| | | 7206 | Iron And Non-Alloy Steel In Ingots Or Other Primary Forms, Nes | 1.11 |
| | | 2203 | Beer Made From Malt | 0.97 |
| | | 5205 | Cotton Yarn, With >=85% Cotton, Not Put Up For Retail Sale | 0.89 |
| | | 2208 | Undenatured Ethyl Alcohol Of An Alcoholic Strength <80%; Spirits, Etc | 0.83 |
| | | 3401 | Soap; Organic Surface-Active Products In Bars, Etc; Paper With Soap,Etc | 0.66 |
| | | 4407 | Wood Sawn Or Chipped Lengthwise, Sliced Or Peeled, >6Mm Thick | 0.65 |
| | | 8504 | Electrical Transformers, Static Converters And Inductors | 0.57 |
| | | 1006 | Rice | 0.54 |
| | | 2712 | Petroleum Jelly; Paraffin Wax And Other Mineral Waxes, Etc | 0.50 |
| | Uganda | 2 digits | | |
| | | 72 | Iron And Steel | 7.38 |

| Table7a: | Intra-EAC Do | mestic Exp | ports of the major twenty products, 2005 (US\$, million) | |
|------------------|---------------------------|------------|--|---------------|
| Partner State | Country of Destination | Hs level | Description of Goods | FOB Values |
| | | 17 | Sugars And Sugar Confectionery | 2.34 |
| | | 70 | Glass And Glassware | 2.11 |
| | | 15 | Animal/Veg Fats & Oil & Their Cleavage Products; Etc | 1.60 |
| | | 62 | Art Of Apparel & Clothing Access, Not Knitted/Crocheted | 0.76 |
| | | 85 | Electrical Mchy Equip Parts Thereof; Sound Recorder Etc | 0.72 |
| | | 22 | Beverages, Spirits And Vinegar | 0.72 |
| | | 39 | Plastics And Articles Thereof | 0.70 |
| | | 10 | Cereals | 0.52 |
| | | 27 | Mineral Fuels, Oils & Product Of Their Distillation; Etc | 0.49 |
| | | 61 | Art Of Apparel & Clothing Access, Knitted Or Crocheted | 0.48 |
| | | 63 | Other Made Up Textile Articles; Sets; Worn Clothing Etc | 0.28 |
| | | 84 | Nuclear Reactors, Boilers, Mchy & Mech Appliance; Parts | 0.22 |
| | | 56 | Wadding, Felt & Nonwoven; Yarns; Twine, Cordage, Etc | 0.22 |
| | | 94 | Furniture; Bedding, Mattress, Matt Support, Cushion Etc | 0.21 |
| | | 34 | Soap, Organic Surface-Active Agents, Washing Prep, Etc | 0.18 |
| | | 23 | Residues & Waste From The Food Indust; Prepr Ani Fodder | 0.18 |
| | | 38 | Miscellaneous Chemical Products | 0.16 |
| | | 48 | Paper & Paperboard; Art Of Paper Pulp, Paper/Paperboard | 0.16 |
| | | 55 | Man-Made Staple Fibres | 0.12 |
| | | 4 digits | | |
| | | 7209 | Cold-Rolled Iron Or Non-Alloy Steel, >=600Mm Wide | 6.56 |
| | | 1701 | Cane Or Beet Sugar And Chemically Pure Sucrose, In Solid Form | 2.21 |
| | | 7010 | Carboys, Bottles, Flasks Ampoules, Etc; Stoppers, Lids, Of Glass | 2.09 |
| | | 1512 | Sunflower-Seed, Safflower Or Cotton-Seed Oil And Their Fractions | 0.84 |
| İ | | 7208 | Hot-Rolled Iron Or Non-Alloy Steel, >=600Mm Wide | 0.80 |
| | | 6202 | Woman'S Or Girls' Overcoats, And Similar Articles | 0.76 |
| İ | | 8504 | Electrical Transformers, Static Converters And Inductors | 0.63 |

| Partner State | Country of Destination | Hs level | Description of Goods | FOB Values |
|------------------|---------------------------|----------|---|---------------|
| | | 6109 | T-Shirts, Singlets And Other Vests, Knitted Or Crocheted | 0.48 |
| | | 2710 | Petroleum Oils And Oils Obtained From Bituminous Minerals, Other Than Crude | 0.44 |
| | | 2203 | Beer Made From Malt | 0.39 |
| | | 1006 | Rice | 0.36 |
| | | 3923 | Articles For Conveyance Or Packing Of Goods, Of Plastics | 0.36 |
| | | 2201 | Waters, (Incl. Mineral Waters And Aerated Waters); Ice And Snow | 0.28 |
| | | 1516 | Animal Or Vegetable Fats And Oils And Fractions, Hydrogenated, Etc | 0.25 |
| | | 1515 | Other Fixed Vegetable Fats And Oils (Incl. Jojoba Oil) And Fractions | 0.25 |
| | | 6305 | Sacks And Bags, Used For Packing Goods | 0.22 |
| | | 5608 | Knotted Netting Of Twine, Cordage Or Rope; Made Up Fishing Nets, Etc | 0.18 |
| | | 2306 | Oil-Cake And Other Solid Residues, Of Vegetable Fats | 0.18 |
| | | 9406 | Prefabricated Buildings | 0.18 |
| | | 8473 | Parts And Accessories Suitable For Machines Of 84.69 To 84.72 | 0.17 |

Source: Revenue Authorities and National Statistical Offices

| Table 7b | : Intra-EAC Don | nestic Expo | rts of the major twenty products, 2006 (US\$, million) | |
|------------------|---------------------------|-------------|--|---------------|
| Partner State | Country of Destination | Hs Level | Description of Goods | FOB Values |
| Uganda | Kenya | 2 digits | | |
| | | 09 | Coffee, Tea, Mate And Spices | 52.36 |
| | | 10 | Cereals | 9.64 |
| | | 24 | Tobacco And Manufactured Tobacco Substitutes | 2.96 |
| | | 07 | Edible Vegetables And Certain Roots And Tubers | 2.91 |
| | | 15 | Animal/Veg Fats & Oils & Their Cleavage Products; Etc | 2.22 |
| | | 27 | Mineral Fuels, Oils & Product Of Their Distillation; Etc | 2.09 |

| Partner State | Country of Destination | Hs Level | Description of Goods | FOB Values |
|------------------|---------------------------|-------------|---|---------------|
| | | 12 | Oil Seed, Oleagi Fruits; Miscell Grain, Seed, Fruit Etc | 1.26 |
| | | 52 | Cotton | 1.23 |
| | | 23 | Residues & Waste From The Food Indust; Prepr Ani Fodder | 1.11 |
| | | 87 | Vehicles O/T Railw/Tramw Roll-Stock, Pts & Accessories | 0.96 |
| | | 34 | Soap, Organic Surface-Active Agents, Washing Prep, Etc | 0.84 |
| | | 03 | Fish & Crustacean, Mollusc & Other Aquatic Invertebrate | 0.81 |
| | | 84 | Nuclear Reactors, Boiliers, Mchy & Mech Appliance; Parts | 0.72 |
| | | 39 | Plastics And Articles Thereof | 0.69 |
| | | 72 | Iron And Steel | 0.63 |
| | | 73 | Articles Of Iron Or Steel | 0.54 |
| | | 11 | Prod Mill Indust; Malt; Starches; Inulin; Wheat Gluten | 0.44 |
| | | 94 | Furniture; Bedding, Mattress, Matt Support, Cushion Etc | 0.39 |
| | | 41 | Raw Hides And Skins (Other Than Furskins) And Leather | 0.37 |
| | | 08 | Edible Fruit And Nuts; Peel Of Citrus Fruit Or Melons | 0.35 |
| | | 4 digits | | |
| | | 0902 | Tea | 50.78 |
| | | 1005 | Maize(Corn) | 8.74 |
| | | 0713 | Dried Leguminous Vegetables, Shelled | 2.83 |
| | | 2401 | Unmanufactured Tobacco; Tobacco Refuse | 2.34 |
| | | 2716 | Electrical Energy | 2.04 |
| | | 0901 | Coffee; Coffee Husks And Skins; Coffee Substitutes Containing Coffee | 1.56 |
| | | 5203 | Cotton, Carded Or Combed | 1.20 |
| | | 1516 | Animal Or Vegetable Fats And Oils And Fractions, Hydrogenated, Etc | 0.97 |
| | | 2302 | Brans, Sharps And Other Residues, Derived From Working Of Ceareals, Etc | 0.95 |
| | | 1511 | Palm Oil And Its Fractions | 0.71 |
| | | 3923 | Articles For The Of Goods, Of Plastics; Stopers, Etc, Of Plastics | 0.67 |
| | | 2402 | Cigars, Cigarillos, Cigarettes, Etc, Of Tobacco Or Tobacco Substitutes | 0.61 |

| Partner State | Country of Destination | Hs Level | Description of Goods | FOB Value |
|------------------|---------------------------|-------------|---|--------------|
| | | 1201 | Soya Beans | 0.60 |
| | | 1207 | Other Oil Seeds And Oleaginous Fruits | 0.54 |
| | | 1512 | Sunflower-Seed, Safflower Or Cotton-Seed Oil And Their Fractions | 0.53 |
| | | 3401 | Soap; Organic Surface-Active Products In Bars, Etc; Paper With Soap,Etc | 0.48 |
| | | 1008 | Buckwheat, Millet And Canary Seed And Other Cereals, Nes | 0.47 |
| | | 8407 | Spark-Ignition Reciprocating/Rotary Internal Combustion Piston Engines | 0.46 |
| | | 0305 | Fish, Salted, Dried; Smoked Fish; Fish Meal Fit For Human Consumption | 0.40 |
| | | 7216 | Angles, Shapes And Sections Of Iron Or Non-Alloy Steel | 0.39 |
| | Tanzania | 2 digits | | |
| | | 27 | Mineral Fuels, Oils & Product Of Their Distillation; Etc | 2.60 |
| | | 25 | Salt; Sulphur; Earth & Ston; Plastering Mat; Lime & Cem | 2.12 |
| | | 10 | Cereals | 1.27 |
| | | 72 | Iron And Steel | 1.26 |
| | | 15 | Animal/Veg Fats & Oils & Their Cleavage Products; Etc | 1.11 |
| | | 33 | Essential Oils & Resinoids; Perf, Cosmetic/Toilet Prep | 0.80 |
| | | 73 | Articles Of Iron Or Steel | 0.66 |
| | | 87 | Vehicles O/T Railw/Tramw Roll-Stock, Pts & Accessories | 0.49 |
| | | 63 | Other Made Up Textile Articles; Sets; Worn Clothing Etc | 0.45 |
| | | 39 | Plastics And Articles Thereof | 0.31 |
| | | 02 | Meat And Edible Meat Offal | 0.20 |
| | | 34 | Soap, Organic Surface-Active Agents, Washing Prep, Etc | 0.19 |
| | | 07 | Edible Vegetables And Certain Roots And Tubers | 0.17 |
| | | 12 | Oil Seed, Oleagi Fruits; Miscell Grain, Seed, Fruit Etc | 0.17 |
| | | 84 | Nuclear Reactors, Boiliers, Mchy & Mech Appliance; Parts | 0.16 |
| | | 22 | Beverages, Spirits And Vinegar | 0.12 |
| | | 30 | Pharmaceutical Products | 0.08 |
| | | 52 | Cotton | 0.06 |

| Partner State | Country of Destination | Hs Level | Description of Goods | FOB Values |
|------------------|---------------------------|-------------|--|---------------|
| | | 36 | Explosives; Pyrotechnic Prod; Matches; Pyrop Alloy; Etc | 0.04 |
| | | 44 | Wood And Articles Of Wood; Wood Charcoal | 0.04 |
| Kenya | Uganda | 2 digits | | |
| | | 25 | Salt; Sulphur; Earths And Stone; Plastering Materials, Lime And Cement. | 49.20 |
| | | 27 | Mineral Fuels, Mineral Oils And Products Of Their Distillation; Bituminous Substances; Mineral Waxes. | 27.01 |
| | | 39 | Plastics And Articles Thereof. | 21.64 |
| | | 48 | Paper And Paperboard; Articles Of Paper Pulp, Of Paper Or Of Paperboard. | 20.28 |
| | | 72 | Iron And Steel. | 18.52 |
| | | 22 | Beverages, Spirits And Vinegar. | 14.15 |
| | | 30 | Pharmaceutical Products. | 13.48 |
| | | 34 | Soap, Organic Surface-Active Agents, Washing Preparations, Lubricating Preparations, Artificial Waxes, Prepared Waxes, Polishing Or Scouring Preparations, Candles And Similar Articles, Modelling Pastes, "Dental Waxes" And Dental Preparations With A Basis | 10.12 |
| | | 70 | Glass And Glassware. | 9.27 |
| | | 87 | Vehicles Other Than Railway Or Tramway Rolling-Stock, And Parts And Accessories Thereof. | 9.22 |
| | | 64 | Footwear, Gaiters And The Like; Parts Of Such Articles. | 8.36 |
| | | 17 | Sugars And Sugar Confectionery. | 8.32 |
| | | 73 | Articles Of Iron Or Steel. | 7.87 |
| | | 24 | Tobacco And Manufactured Tobacco Substitutes. | 7.31 |
| | | 63 | Other Made Up Textile Articles; Sets; Worn Clothing And Worn Textile Articles; Rags. | 5.90 |
| | | 28 | Inorganic Chemicals; Organic Or Inorganic Compounds Of Precious Metals, Of Rare-Earth Metals, Of Radioactive Elements Or Of Isotopes. | 5.61 |
| | | 83 | Miscellaneous Articles Of Base Metal. | 5.28 |
| | | 38 | Miscellaneous Chemical Products. | 5.23 |
| | | 15 | Animal Or Vegetable Fats And Oils And Their Cleavage Products; Prepared Edible Fats; Animal Or Vegetable Waxes. | 5.10 |
| | | 85 | Electrical Machinery And Equipment And Parts Thereof; Sound Recorders And Reproducers, Television Image And Sound Recorders And Reproducers, And Parts And Accessories Of Such Articles. | 4.82 |
| | | 4 digits | | - |
| | | 2523 | Portland Cement, Aluminous Cement, Persulphate Cement, Etc | 38.97 |

| Partner State | Country of Destination | Hs Level | Description of Goods | FOB Values |
|------------------|---------------------------|-------------|---|---------------|
| | | 7210 | Rolled Iron Or Non-Alloy Steel, >=600Mm Wide, Clad, Plated Or Coated | 13.07 |
| | | 2203 | Beer Made From Malt | 12.01 |
| | | 3923 | Articles For Conveyance Or Packing Of Goods, Of Plastics | 11.13 |
| | | 3004 | Medicaments Of Mixed Or Unmixed Products, For Retail Sale | 10.34 |
| | | 4819 | Cartons, Boxes, Etc; Box Files, Etc, Of Paper, Paperboard, Etc | 9.43 |
| | | 2710 | Petroleum Oils And Oils Obtained From Bituminous Minerals, Other Than Crude | 8.69 |
| | | 7010 | Carboys, Bottles, Flasks Ampoules, Etc; Stoppers, Lids, Of Glass | 8.18 |
| | | 2402 | Cigars, Cigarillos, Cigarettes, Etc, Of Tobacco Or Tobacco Substitutes | 7.31 |
| | | 2501 | Salt/Pure Sodium Chloride Whether Or Not Cont Ant-Caking Agents;Seawater | 7.08 |
| | | 2710 | Petroleum Oils And Oils Obtained From Bituminous Minerals, Other Than Crude | 6.52 |
| | | 8716 | Trailers And Semi-Trailers; Other Vehicles, Not Machanically Propelled | 6.45 |
| | | 8309 | Stoppers, Caps And Lids, Capsules For Bottles Of Base Metal | 4.97 |
| | | 6301 | Blanketsand Travelling Rugs | 4.77 |
| | | 1704 | Sugar Confectionery (Incl. White Chocolate), Not Containing Cocoa | 4.74 |
| | | 6402 | Other Footwear With Outer Soles And Uppers Of Rubber Or Plastics | 4.42 |
| | | 3402 | Non-Soap Surface-Active Agents; Washing Preparations In Powder, Liquid Etc | 4.28 |
| | | 3401 | Soap; Organic Surface-Active Products In Bars, Etc; Paper With Soap,Etc | 4.17 |
| | | 3924 | Tableware, Kitchenware And Toilet Articles, Of Plastics | 3.54 |
| | | 3808 | Insecticides, Rodenticides And Similar Products, For Retail Sale | 3.54 |
| | Tanzania | 2 digits | | |
| | | 39 | Plastics And Articles Thereof. | 25.2 |
| | | 73 | Articles Of Iron Or Steel. | 14.68 |
| | | 27 | Mineral Fuels, Mineral Oils And Products Of Their Distillation; Bituminous Substances; Mineral Waxes. | 13.3 |
| | | 15 | Animal Or Vegetable Fats And Oils And Their Cleavage Products; Prepared Edible Fats; Animal Or Vegetable Waxes. | 11.7 |
| | | 30 | Pharmaceutical Products. | 9.74 |
| | | 72 | Iron And Steel. | 9.67 |

| Partner State | Country of Destination | Hs Level | Description of Goods | FOB Values |
|------------------|---------------------------|-------------|--|---------------|
| | | | Waxes, Polishing Or Scouring Preparations, Candles And Similar Articles, Modelling Pastes, "Dental Waxes" And Dental Preparations With A Basis | |
| | | 85 | Electrical Machinery And Equipment And Parts Thereof; Sound Recorders And Reproducers, Television Image And Sound Recorders And Reproducers, And Parts And Accessories Of Such Articles. | 8.91 |
| | | 17 | Sugars And Sugar Confectionery. | 8.19 |
| | | 48 | Paper And Paperboard; Articles Of Paper Pulp, Of Paper Or Of Paperboard. | 8.14 |
| | | 87 | Vehicles Other Than Railway Or Tramway Rolling-Stock, And Parts And Accessories Thereof. | 6.98 |
| | | 63 | Other Made Up Textile Articles; Sets; Worn Clothing And Worn Textile Articles; Rags. | 6.44 |
| | | 25 | Salt; Sulphur; Earths And Stone; Plastering Materials, Lime And Cement. | 5.97 |
| | | 76 | Aluminium And Articles Thereof. | 5.80 |
| | | 64 | Footwear, Gaiters And The Like; Parts Of Such Articles. | 5.49 |
| | | 28 | Inorganic Chemicals; Organic Or Inorganic Compounds Of Precious Metals, Of Rare-Earth Metals, Of Radioactive Elements Or Of Isotopes. | 5.12 |
| | | 49 | Printed Books, Newspapers, Pictures And Other Products Of The Printing Industry; Manuscripts, Typescripts And Plans. | 4.74 |
| | | 38 | Miscellaneous Chemical Products. | 4.61 |
| | | 40 | Rubber And Articles Thereof. | 4.27 |
| | | 24 | Tobacco And Manufactured Tobacco Substitutes. | 4.07 |
| | | 4 digits | | |
| | | 3923 | Articles For Conveyance Or Packing Of Goods, Of Plastics | 18.83 |
| | | 2710 | Petroleum Oils And Oils Obtained From Bituminous Minerals, Other Than Crude | 11.18 |
| | | 3004 | Medicaments Of Mixed Or Unmixed Products, For Retail Sale | 9.18 |
| | | 1704 | Sugar Confectionery (Incl. White Chocolate), Not Containing Cocoa | 7.60 |
| | | 1511 | Palm Oil And Its Fractions Wheather Or Not Refined Not Chemically Modified | 6.96 |
| | | 7210 | Rolled Iron Or Non-Alloy Steel, >=600Mm Wide, Clad, Plated Or Coated | 6.52 |
| | | 8716 | Trailers And Semi-Trailers; Other Vehicles, Not Machanically Propelled | 6.10 |
| | | 7306 | Other Tubes, Pipes And Hollow Profiles Of Iron Or Steel, Welded, Nes | 5.02 |
| | | 8506 | Primary Cells And Primary Batteries | 4.42 |
| | | 3808 | Insecticides, Rodenticides And Similar Products, For Retail Sale | 4.40 |
| | | 3402 | Non-Soap Surface-Active Agents; Washing Preparations In Powder, Liquid Etc | 4.36 |

| Partner State | Country of Destination | Hs Level | Description of Goods | FOB Values |
|------------------|---------------------------|-------------|---|---------------|
| | | 7305 | Other Circular Tubes And Pipes, Diameter >406.4Mm, Of Iron Or Steel | 4.36 |
| | | 4819 | Cartons, Boxes, Etc; Box Files, Etc, Of Paper, Paperboard, Etc | 4.19 |
| | | 2401 | Unmanufactured Tobacco; Tobacco Refuse | 3.91 |
| | | 6305 | Sacks And Bags, Used For Packing Goods | 3.38 |
| | | 4909 | Printed Or Illustrated Postcards | 3.34 |
| | | 1517 | Margarine; Edible Preparations Of Animal Or Vegetable Fats Or Oils, Nes | 3.32 |
| | | 4011 | New Pneumatic Tyres, Of Rubber | 3.28 |
| | | 6402 | Other Footwear With Outer Soles And Uppers Of Rubber Or Plastics | 3.27 |
| | | 2523 | Portland Cement, Aluminous Cement, Persulphate Cement, Etc | 3.19 |
| Tanzania | Kenya | 2 digits | | |
| | | 28 | Inorgn Chem; Compds Of Prec Met, Radioact Elements Etc | 27.33 |
| | | 09 | Coffee, Tea, Mate And Spices | 16.01 |
| | | 52 | Cotton | 14.90 |
| | | 03 | Fish & Crustacean, Mollusc & Other Aquatic Invertebrate | 10.79 |
| | | 48 | Paper & Paperboard; Art Of Paper Pulp, Paper/Paperboard | 5.29 |
| | | 63 | Other Made Up Textile Articles; Sets; Worn Clothing Etc | 3.40 |
| | | 39 | Plastics And Articles Thereof | 2.67 |
| | | 22 | Beverages, Spirits And Vinegar | 2.28 |
| | | 44 | Wood And Articles Of Wood; Wood Charcoal | 2.21 |
| | | 27 | Mineral Fuels, Oils & Product Of Their Distillation; Etc | 1.22 |
| | | 23 | Residues & Waste From The Food Indust; Prepr Ani Fodder | 1.11 |
| | | 72 | Iron And Steel | 1.09 |
| | | 76 | Aluminium And Articles Thereof | 0.95 |
| | | 06 | Live Tree & Other Plant; Bulb, Root; Cut Flowers Etc | 0.94 |
| | | 70 | Glass And Glassware | 0.79 |
| | | 31 | Fertilisers | 0.74 |
| | | 24 | Tobacco And Manufactured Tobacco Substitutes | 0.48 |

| Partner State | Country of Destination | Hs Level | Description of Goods | FOB Values |
|------------------|---------------------------|-------------|--|---------------|
| | | 07 | Edible Vegetables And Certain Roots And Tubers | 0.41 |
| | | 55 | Man-Made Staple Fibres | 0.41 |
| | | 21 | Miscellaneous Edible Preparations | 0.41 |
| | | 4 digits | | |
| | | 2811 | Other Inorganic Acids And Other Inorganic Oxygen Compounds Of Non-Metals | 27.33 |
| | | 0902 | Tea | 15.71 |
| | | 5203 | Cotton, Carded Or Combed | 12.83 |
| | | 0304 | Fish Fillets And Other Fish Meat, Fresh, Chilled Or Frozen | 10.30 |
| | | 4804 | Uncoated Kraft Paper And Paperboard, In Rolls Or Sheets (Excl. 48.02+03) | 5.17 |
| | | 6305 | Sacks And Bags, Used For Packing Goods | 2.90 |
| | | 3923 | Articles For Conveyance Or Packing Of Goods, Of Plastics | 2.51 |
| | | 2203 | Beer Made From Malt | 1.08 |
| | | 2306 | Oil-Cake And Other Solid Residues, Of Vegetable Fats | 1.01 |
| | | 0603 | Cut Flowers And Flower Buds For Ornamental Purposes, Fresh, DriedEtc | 0.94 |
| | | 2712 | Petroleum Jelly; Paraffin Wax And Other Mineral Waxes, Etc | 0.85 |
| | | 5201 | Cotton,Not Carded Or Combed | 0.76 |
| | | 7601 | Unwrought Aluminium | 0.71 |
| | | 2206 | Other Fermented Beverages | 0.67 |
| | | 4412 | Plywood, Veneered Panels And Similar Laminated Wood | 0.66 |
| | | 7010 | Carboys, Bottles, Flasks Ampoules, Etc; Stoppers, Lids, Of Glass | 0.56 |
| | | 2401 | Unmanufactured Tobacco; Tobacco Refuse | 0.48 |
| | | 6304 | Other Furnishing Articles, Nes (Excl. Of 94.04) | 0.45 |
| | | 7218 | Stainless Steel In Ingots Or Other Primary Forms, Semi-Products Thereof | 0.44 |
| | | 5209 | Woven Fabrics Of Cotton, With >=85% Cotton, >=200G/M2 | 0.44 |
| | Uganda | 2 digits | | |
| | | 72 | Iron And Steel | 6.90 |
| | | 15 | Animal/Veg Fats & Oil & Their Cleavage Products; Etc | 5.36 |

| Partner State | Country of Destination | Hs Level | Description of Goods | FOB Values |
|------------------|---------------------------|-------------|--|---------------|
| | | 85 | Electrical Mchy Equip Parts Thereof; Sound Recorder Etc | 1.46 |
| | | 39 | Plastics And Articles Thereof | 0.99 |
| | | 63 | Other Made Up Textile Articles; Sets; Wom Clothing Etc | 0.78 |
| | | 22 | Beverages, Spirits And Vinegar | 0.66 |
| | | 70 | Glass And Glassware | 0.57 |
| | | 87 | Vehicles O/T Railw/Tranw Rool-Stock, Pts & Accessories | 0.53 |
| | | 27 | Mineral Fuels, Oils & Product Of Their Distillation; Etc | 0.40 |
| | | 64 | Footwear, Gaiters And The Like; Parts Of Such Articles | 0.32 |
| | | 62 | Art Of Apparel & Clothing Access, Not Knitted/Crocheted | 0.29 |
| | | 25 | Salt; Sulphur; Earth & Ston; Plastering Mat; Lime & Cem | 0.22 |
| | | 34 | Soap, Organic Surface-Active Agents, Washing Prep, Etc | 0.21 |
| | | 48 | Paper & Paperboard; Art Of Paper Pulp, Paper/Paperboard | 0.20 |
| | | 84 | Nuclear Reactors, Boilers, Mchy & Mech Appliance; Parts | 0.20 |
| | | 56 | Wadding, Felt & Nonwoven; Yams; Twine, Cordage, Etc | 0.17 |
| | | 03 | Fish & Crustacean, Mollusc & Other Aquatic Invertebrate | 0.17 |
| | | 44 | Wood And Articles Of Wood; Wood Charcoal | 0.11 |
| | | 23 | Residues & Waste From The Food Indust; Prepr Ani Fodder | 0.11 |
| | | 21 | Miscellaneous Edible Preparations | 0.10 |
| | | 4 digits | | |
| | | 7209 | Cold-Rolled Iron Or Non-Alloy Steel, >=600Mm Wide | 5.57 |
| | | 1511 | Palm Oil And Its Fractions Wheather Or Not Refined Not Chemically Modified | 5.32 |
| | | 8504 | Electrical Transformers, Static Converters And Inductors | 1.30 |
| | | 7208 | Hot-Rolled Iron Or Non-Alloy Steel, >=600Mm Wide | 1.24 |
| | | 6305 | Sacks And Bags, Used For Packing Goods | 0.68 |
| | | 3923 | Articles For Conveyance Or Packing Of Goods, Of Plastics | 0.53 |
| | | 8716 | Trailers And Semi-Trailers; Other Vehicles, Not Machanically Propelled | 0.51 |
| | | 7010 | Carboys, Bottles, Flasks Ampoules, Etc; Stoppers, Lids, Of Glass | 0.41 |

| Table 7b | : Intra-EAC Dom | estic Expo | rts of the major twenty products, 2006 (US\$, million) | |
|------------------|------------------------|-------------|---|---------------|
| Partner State | Country of Destination | Hs Level | Description of Goods | FOB Values |
| | | 2710 | Petroleum Oils And Oils Obtained From Bituminous Minerals, Other Than Crude | 0.40 |
| | | 6202 | Woman'S Or Girls' Overcoats, And Similar Articles | 0.27 |
| | | 2203 | Beer Made From Malt | 0.24 |
| | | 3901 | Polymers Of Ethylene, In Primary Forms | 0.23 |
| | | 2520 | Gypsum; Anhydrite; Plasters | 0.22 |
| | | 6402 | Other Footwear With Outer Soles And Uppers Of Rubber Or Plastics | 0.22 |
| | | 2201 | Waters, (Incl. Mineral Waters And Aerated Waters); Ice And Snow | 0.20 |
| | | 3401 | Soap; Organic Surface-Active Products In Bars, Etc; Paper With Soap,Etc | 0.19 |
| | | 2202 | Waters (Incl. Mineral And Aerated), With Added Sugar(Incl. Sweetened) | 0.16 |
| | | 4817 | Envelopes, Letter Cards; Boxes, Etc, Of Paper, With Paper Stationery | 0.16 |
| | | 7001 | Cullet And Other Waste Of Glass | 0.13 |
| | | 0304 | Fish Fillets And Other Fish Meat, Fresh, Chilled Or Frozen | 0.11 |

Source: Revenue Authorities and National Statistical; Offices

| Partner State | Country of Destination | Hs Level | Description of Goods | 2005 | 2006 | % change |
|------------------|---------------------------|----------|--|-------|-------|----------|
| Uganda | Kenya | 2 digits | | | | |
| | | 09 | Coffee, Tea, Mate And Spices | 35.43 | 52.36 | 47.77 |
| | | 10 | Cereals | 6.60 | 9.64 | 46.09 |
| | | 24 | Tobacco And Manufactured Tobacco Substitutes | 1.81 | 2.96 | 63.01 |
| | | 07 | Edible Vegetables And Certain Roots And Tubers | 3.38 | 2.91 | -13.87 |
| | | 15 | Animal/Veg Fats & Oils & Their Cleavage Products; Etc | 0.47 | 2.22 | 368.07 |
| | | 27 | Mineral Fuels, Oils & Product Of Their Distillation; Etc | 1.76 | 2.09 | 18.89 |
| | | 12 | Oil Seed, Oleagi Fruits; Miscell Grain, Seed, Fruit Etc | 0.79 | 1.26 | 59.49 |
| | | 52 | Cotton | 3.02 | 1.23 | -59.17 |
| | | 23 | Residues & Waste From The Food Indust; Prepr Ani Fodder | 1.57 | 1.11 | -29.20 |
| | | 87 | Vehicles O/T Railw/Tramw Roll-Stock, Pts & Accessories | 0.06 | 0.96 | 1453.57 |
| | | 34 | Soap, Organic Surface-Active Agents, Washing Prep, Etc | 0.80 | 0.84 | 5.03 |
| | | 03 | Fish & Crustacean, Mollusc & Other Aquatic Invertebrate | 4.42 | 0.81 | -81.73 |
| | | 84 | Nuclear Reactors, Boiliers, Mchy & Mech Appliance; Parts | 0.10 | 0.72 | 638.47 |
| | | 39 | Plastics And Articles Thereof | 0.08 | 0.69 | 770.70 |
| | | 72 | Iron And Steel | 0.99 | 0.63 | -36.77 |
| | | 73 | Articles Of Iron Or Steel | 0.04 | 0.54 | 1157.20 |
| | | 11 | Prod Mill Indust; Malt; Starches; Inulin; Wheat Gluten | 0.52 | 0.44 | -14.81 |
| | | 94 | Furniture; Bedding, Mattress, Matt Support, Cushion Etc | 0.23 | 0.39 | 65.73 |
| | | 41 | Raw Hides And Skins (Other Than Furskins) And Leather | 0.43 | 0.37 | -13.35 |
| | | 08 | Edible Fruit And Nuts; Peel Of Citrus Fruit Or Melons | 0.52 | 0.35 | -32.69 |
| | | 4 digits | | | | 0.00 |
| | | 0902 | Tea | 34.18 | 50.78 | 48.57 |
| | | 1005 | Maize(Corn) | 6.29 | 8.74 | 38.86 |
| | | 0713 | Dried Leguminous Vegetables, Shelled | 3.35 | 2.83 | -15.46 |
| | | 2401 | Unmanufactured Tobacco; Tobacco Refuse | 1.81 | 2.34 | 29.40 |
| | | 2716 | Electrical Energy | 1.72 | 2.04 | 18.17 |

| Partner | Country of | | | | | |
|---------|-------------|----------|---|------|------|------------|
| State | Destination | Hs Level | Description of Goods | 2005 | 2006 | % change |
| | | 0901 | Coffee; Coffee Husks And Skins; Coffee Substitutes Containing Coffee | 1.24 | 1.56 | 25.35 |
| | | 5203 | Cotton, Carded Or Combed | 2.61 | 1.20 | -54.11 |
| | | 1516 | Animal Or Vegetable Fats And Oils And Fractions, Hydrogenated, Etc | 0.47 | 0.97 | 107.35 |
| | | 2302 | Brans, Sharps And Other Residues, Derived From Working Of Ceareals, Etc | 1.34 | 0.95 | -28.96 |
| | | 1511 | Palm Oil And Its Fractions | 0.00 | 0.71 | - |
| | | 3923 | Articles For The Of Goods, Of Plastics; Stopers, Etc, Of Plastics | 0.04 | 0.67 | 1437.10 |
| | | 2402 | Cigars, Cigarillos, Cigarettes, Etc, Of Tobacco Or Tobacco Substitutes | 0.00 | 0.61 | 44471.80 |
| | | 1201 | Soya Beans | 0.12 | 0.60 | 389.58 |
| | | 1207 | Other Oil Seeds And Oleaginous Fruits | 0.41 | 0.54 | 32.55 |
| | | 1512 | Sunflower-Seed, Safflower Or Cotton-Seed Oil And Their Fractions | 0.01 | 0.53 | 8182.07 |
| | | 3401 | Soap; Organic Surface-Active Products In Bars, Etc; Paper With Soap,Etc | 0.63 | 0.48 | -23.76 |
| | | 1008 | Buckwheat, Millet And Canary Seed And Other Cereals, Nes | 0.05 | 0.47 | 866.75 |
| | | 8407 | Spark-Ignition Reciprocating/Rotary Internal Combustion Piston Engines | 0.00 | 0.46 | 1011872.65 |
| | | 0305 | Fish, Salted, Dried; Smoked Fish; Fish Meal Fit For Human Consumption | 1.06 | 0.40 | -61.77 |
| | | 7216 | Angles, Shapes And Sections Of Iron Or Non-Alloy Steel | 0.25 | 0.39 | 58.19 |
| | Tanzania | 2 digits | | | | 0.00 |
| | | 27 | Mineral Fuels, Oils & Product Of Their Distillation; Etc | 2.92 | 2.60 | -10.75 |
| | | 25 | Salt; Sulphur; Earth & Ston; Plastering Mat; Lime & Cem | 0.79 | 2.12 | 167.52 |
| | | 10 | Cereals | 0.89 | 1.27 | 41.99 |
| | | 72 | Iron And Steel | 1.63 | 1.26 | -22.41 |
| | | 15 | Animal/Veg Fats & Oils & Their Cleavage Products; Etc | 0.13 | 1.11 | 775.08 |
| | | 33 | Essential Oils & Resinoids; Perf, Cosmetic/Toilet Prep | 0.87 | 0.80 | -8.21 |
| | | 73 | Articles Of Iron Or Steel | 1.78 | 0.66 | -62.75 |
| | | 87 | Vehicles O/T Railw/Tramw Roll-Stock, Pts & Accessories | 0.01 | 0.49 | 3437.95 |
| | | 63 | Other Made Up Textile Articles; Sets; Worn Clothing Etc | 0.73 | 0.45 | -38.26 |
| | | 39 | Plastics And Articles Thereof | 0.30 | 0.31 | 5.21 |
| | | 02 | Meat And Edible Meat Offal | 0.09 | 0.20 | 124.63 |

| Partner State | Country of Destination | Hs Level | Description of Goods | 2005 | 2006 | % change |
|------------------|---------------------------|----------|---|------|------|----------|
| | | 34 | Soap, Organic Surface-Active Agents, Washing Prep, Etc | 0.63 | 0.19 | -70.13 |
| | | 07 | Edible Vegetables And Certain Roots And Tubers | 0.51 | 0.17 | -66.19 |
| | | 12 | Oil Seed, Oleagi Fruits; Miscell Grain, Seed, Fruit Etc | 0.00 | 0.17 | 12122.89 |
| | | 84 | Nuclear Reactors, Boiliers, Mchy & Mech Appliance; Parts | 0.07 | 0.16 | 119.08 |
| | | 22 | Beverages, Spirits And Vinegar | 0.06 | 0.12 | 104.70 |
| | | 30 | Pharmaceutical Products | 0.00 | 0.08 | - |
| | | 52 | Cotton | 0.03 | 0.06 | 131.24 |
| | | 36 | Explosives; Pyrotechnic Prod; Matches; Pyrop Alloy; Etc | 0.00 | 0.04 | - |
| | | 44 | Wood And Articles Of Wood; Wood Charcoal | 0.00 | 0.04 | 3508.96 |
| | | 4 digits | | | | 0.00 |
| | | 2716 | Electrical Energy | 2.90 | 2.58 | -11.03 |
| | | 2523 | Portland Cement, Aluminous Cement, Persulphate Cement, Etc | 0.79 | 2.12 | 167.60 |
| | | 1005 | Maize(Corn) | 0.89 | 1.27 | 41.84 |
| | | 7210 | Rolled Iron Or Non-Alloy Steel, >=600Mm Wide, Clad, Plated Or Coated | 1.07 | 1.14 | 7.42 |
| | | 3304 | Beauty, Make-Up, Skin-Care (Incl. Suntan), Manicure Preparations | 0.87 | 0.74 | -15.25 |
| | | 1516 | Animal Or Vegetable Fats And Oils And Fractions, Hydrogenated, Etc | 0.08 | 0.66 | 715.16 |
| | | 7306 | Other Tubes, Pipes And Hollow Profiles Of Iron Or Steel, Welded, Nes | 0.96 | 0.64 | -33.48 |
| | | 8704 | Motor Vehicles For The Transport Of Goods | 0.00 | 0.45 | - |
| | | 1511 | Palm Oil And Its Fractions | 0.04 | 0.45 | 894.30 |
| | | 6305 | Sacks And Bags, Used For Packing Goods | 0.72 | 0.44 | -38.92 |
| | | 6309 | Worn Clothing And Other Worn Articles | 0.02 | 0.43 | 2646.48 |
| | | 3004 | Medicaments Of Mixed Or Unmixed Products, For Retail Sale | 0.00 | 0.25 | - |
| | | 8703 | Motor Cars And Other Motor Vehicles For The Transport Of Persons | 0.00 | 0.23 | - |
| | | 3925 | Builders' Ware Of Plastics, Nes | 0.00 | 0.21 | 77641.42 |
| | | 0713 | Dried Leguminous Vegetables, Shelled | 0.51 | 0.17 | -65.95 |
| | | 1209 | Seeds, Fruits And Spores, Of A Kind Used For Sowing | 0.00 | 0.16 | - |
| | | 3401 | Soap; Organic Surface-Active Products In Bars, Etc; Paper With Soap,Etc | 0.36 | 0.16 | -56.06 |

| Table 7c: | Intra-EAC Dom | nestic Exports o | of the major twenty products for 2006 compared to 2005, (US\$, million) | | | |
|------------------|---------------------------|------------------|---|--------------|--------------|------------------|
| Partner State | Country of Destination | Hs Level | Description of Goods | 2005 | 2006 | % change |
| | | 0201 | Meat Of Bovine Animals, Fresh Or Chilled | 0.09 | 0.15 | 70.89 |
| | | 8459 | Machine-Tools For Drilling, Boring, Milling By Removing Metal | 0.00 | 0.13 | 10488.24 |
| | | 2201 | Waters, (Incl. Mineral Waters And Aerated Waters); Ice And Snow | 0.00 | 0.12 | 8851.61 |
| Kenya | Uganda | 2 digits | | | | |
| | | 2710 | Petroleum Oils And Oils Obtained From Bituminous Minerals, Other Than Crude | 42.33 | 23.42 | (44.69) |
| | | 2523 | Portland Cement, Aluminous Cement, Persulphate Cement, Etc | 31.19 | 38.97 | 24.93 |
| | | 3923 | Articles For Conveyance Or Packing Of Goods, Of Plastics | 15.77 | 11.15 | (29.32) |
| | | 7210 | Rolled Iron Or Non-Alloy Steel, >=600Mm Wide, Clad, Plated Or Coated | 14.57 | 13.07 | (10.25) |
| | | 7209 | Cold-Rolled Iron Or Non-Alloy Steel, >=600Mm Wide | 12.59 | 3.53 | (71.98) |
| | | 3401 | Soap; Organic Surface-Active Products In Bars, Etc; Paper With Soap,Etc | 12.43 | 4.17 | (66.45) |
| | | 3004 | Medicaments Of Mixed Or Unmixed Products, For Retail Sale | 9.48 | 10.34 | 9.06 |
| | | 4819 | Cartons, Boxes, Etc; Box Files, Etc, Of Paper, Paperboard, Etc | 6.75 | 9.43 | 39.66 |
| | | 8716 | Trailers And Semi-Trailers; Other Vehicles, Not Machanically Propelled | 6.70 | 6.45 | (3.79) |
| | | 2501 | Salt/Pure Sodium Chloride Whether Or Not Cont Ant-Caking Agents;Seawater | 6.36 | 7.08 | 11.39 |
| | | 7010 | Carboys, Bottles, Flasks Ampoules, Etc; Stoppers, Lids, Of Glass | 4.59 | 8.18 | 78.24 |
| | | 6301 | Blanketsand Travelling Rugs | 4.37 | 4.77 | 9.08 |
| | | 1511 | Palm Oil And Its Fractions Wheather Or Not Refined Not Chemically Modified | 4.26 | 2.23 | (47.75) |
| | | 1704 | Sugar Confectionery (Incl. White Chocolate), Not Containing Cocoa | 4.06 | 4.74 | 16.85 |
| | | 3402 | Non-Soap Surface-Active Agents; Washing Preparations In Powder, Liquid Etc | 3.95 | 4.28 | 8.24 |
| | | 6402 1107 | Other Footwear With Outer Soles And Uppers Of Rubber Or Plastics Malt | 3.86 3.69 | 4.42 2.85 | 14.41 (22.73) |
| | | 4804 | Uncoated Kraft Paper And Paperboard, In Rolls Or Sheets (Excl. 48.02+03) | 3.64 | 3.48 | (4.33) |
| | | 8309 | | 3.04 | 3.46 4.97 | (4.33) 57.06 |
| | | | Stoppers, Caps And Lids, Capsules For Bottles Of Base Metal | - | - | |
| | | 3924 | Tableware, Kitchenware And Toilet Articles, Of Plastics | 3.09 | 3.54 | 14.68 |
| | | 4 digits | Detrology Oile And Oile Obtained From Diturning Minerals Office Theory On the | 15.40 | 40.04 | 0.00 |
| | | 2710 | Petroleum Oils And Oils Obtained From Bituminous Minerals, Other Than Crude | 15.10 | 12.81 | (15.15) |
| | | 3923 | Articles For Conveyance Or Packing Of Goods, Of Plastics | 14.35 | 18.83 | 31.22 |
| | | 1704 | Sugar Confectionery (Incl. White Chocolate), Not Containing Cocoa | 10.03 | 7.60 | (24 |

| Partner | Country of | | | | | |
|---------|-------------|----------|--|-------|-------|----------|
| State | Destination | Hs Level | Description of Goods | 2005 | 2006 | % change |
| | | 3004 | Medicaments Of Mixed Or Unmixed Products, For Retail Sale | 9.93 | 9.18 | (7.53) |
| | | 1511 | Palm Oil And Its Fractions Wheather Or Not Refined Not Chemically Modified | 6.01 | 6.96 | 15.70 |
| | | 3401 | Soap; Organic Surface-Active Products In Bars, Etc; Paper With Soap,Etc | 5.23 | 2.98 | (43.13) |
| | | 7210 | Rolled Iron Or Non-Alloy Steel, >=600Mm Wide, Clad, Plated Or Coated | 4.84 | 6.52 | 34.81 |
| | | 6402 | Other Footwear With Outer Soles And Uppers Of Rubber Or Plastics | 4.40 | 3.27 | (25.69) |
| | | 4819 | Cartons, Boxes, Etc; Box Files, Etc, Of Paper, Paperboard, Etc | 3.63 | 4.19 | 15.26 |
| | | 4011 | New Pneumatic Tyres, Of Rubber | 3.54 | 3.28 | (7.36) |
| | | 4820 | Registers, Account Books, Etc; Albums For Samples, Of Paper, Paperboard | 3.29 | 2.51 | (23.82) |
| | | 8716 | Trailers And Semi-Trailers; Other Vehicles, Not Machanically Propelled | 3.08 | 6.10 | 98.29 |
| | | 1517 | Margarine; Edible Preparations Of Animal Or Vegetable Fats Or Oils, Nes | 2.93 | 3.32 | 13.35 |
| | | 7209 | Cold-Rolled Iron Or Non-Alloy Steel, >=600Mm Wide | 2.90 | 0.16 | (94.37) |
| | | 8506 | Primary Cells And Primary Batteries | 2.89 | 4.42 | 52.83 |
| | | 3924 | Tableware, Kitchenware And Toilet Articles, Of Plastics | 2.77 | 2.39 | (13.82) |
| | | 3808 | Insecticides, Rodenticides And Similar Products, For Retail Sale | 2.67 | 4.40 | 64.62 |
| | | 3402 | Non-Soap Surface-Active Agents; Washing Preparations In Powder, Liquid Etc | 2.53 | 4.36 | 72.48 |
| | | 2401 | Unmanufactured Tobacco; Tobacco Refuse | 2.37 | 3.91 | 65.36 |
| | | 7606 | Aluminium Plates, Sheets And Strip, >0.2Mm Thick | 2.36 | 2.67 | 13.36 |
| | Tanzania | 2 digits | | | | 0.00 |
| | | 39 | Plastics And Articles Thereof. | 21.18 | 25.21 | 19.04 |
| | | 73 | Articles Of Iron Or Steel. | 8.27 | 14.68 | 77.36 |
| | | 27 | Mineral Fuels, Mineral Oils And Products Of Their Distillation; Bituminous Substances; Mineral Waxes. | 16.46 | 13.31 | -19.18 |
| | | 15 | Animal Or Vegetable Fats And Oils And Their Cleavage Products; Prepared Edible Fats; Animal Or Vegetable Waxes. | 9.92 | 11.77 | 18.66 |
| | | 30 | Pharmaceutical Products. | 10.32 | 9.74 | -5.67 |
| | | 72 | Iron And Steel. | 12.64 | 9.67 | -23.51 |
| | | 34 | Soap, Organic Surface-Active Agents, Washing Preparations, Lubricating Preparations, Artificial Waxes, Prepared Waxes, Polishing Or Scouring Preparations, Candles And Similar Articles, Modelling Pastes, "Dental Waxes" And Dental Preparations With A Basis | 9.99 | 9.34 | -6.50 |
| | | 85 | Electrical Machinery And Equipment And Parts Thereof; Sound Recorders And Reproducers, Television Image And Sound Recorders And Reproducers, And Parts And Accessories Of Such Articles. | 6.87 | 8.91 | 29.78 |

| Table 7c: | Intra-EAC Don | nestic Exports o | of the major twenty products for 2006 compared to 2005, (US\$, million) | | | |
|------------------|------------------------|------------------|---|-------|-------|----------|
| Partner State | Country of Destination | Hs Level | Description of Goods | 2005 | 2006 | % change |
| | | 17 | Sugars And Sugar Confectionery. | 10.85 | 8.19 | -24.52 |
| | | 48 | Paper And Paperboard; Articles Of Paper Pulp, Of Paper Or Of Paperboard. | 8.90 | 8.14 | -8.52 |
| | | 87 | Vehicles Other Than Railway Or Tramway Rolling-Stock, And Parts And Accessories Thereof. | 4.00 | 6.98 | 74.27 |
| | | 63 | Other Made Up Textile Articles; Sets; Worn Clothing And Worn Textile Articles; Rags. | 3.94 | 6.44 | 63.40 |
| | | 25 | Salt; Sulphur; Earths And Stone; Plastering Materials, Lime And Cement. | 2.51 | 5.97 | 138.28 |
| | | 76 | Aluminium And Articles Thereof. | 5.39 | 5.80 | 7.64 |
| | | 64 | Footwear, Gaiters And The Like; Parts Of Such Articles. | 5.84 | 5.49 | -6.07 |
| | | 28 | Inorganic Chemicals; Organic Or Inorganic Compounds Of Precious Metals, Of Rare-Earth Metals, Of Radioactive Elements Or Of Isotopes. | 4.02 | 5.12 | 27.52 |
| | | 49 | Printed Books, Newspapers, Pictures And Other Products Of The Printing Industry; Manuscripts, Typescripts And Plans. | 2.49 | 4.74 | 90.44 |
| | | 38 | Miscellaneous Chemical Products. | 3.35 | 4.61 | 37.88 |
| | | 40 | Rubber And Articles Thereof. | 4.36 | 4.27 | -2.01 |
| | | 24 | Tobacco And Manufactured Tobacco Substitutes. | 2.48 | 4.07 | 64.37 |
| | | 4 digits | | | | 0.00 |
| | | 3923 | Articles For Conveyance Or Packing Of Goods, Of Plastics | 14.35 | 18.83 | 31.22 |
| | | 2710 | Petroleum Oils And Oils Obtained From Bituminous Minerals, Other Than Crude | 15.10 | 11.18 | -25.96 |
| | | 3004 | Medicaments Of Mixed Or Unmixed Products, For Retail Sale | 9.93 | 9.18 | -7.53 |
| | | 1704 | Sugar Confectionery (Incl. White Chocolate), Not Containing Cocoa | 10.03 | 7.60 | -24.18 |
| | | 1511 | Palm Oil And Its Fractions Wheather Or Not Refined Not Chemically Modified | 6.01 | 6.96 | 15.70 |
| | | 7210 | Rolled Iron Or Non-Alloy Steel, >=600Mm Wide, Clad, Plated Or Coated | 4.84 | 6.52 | 34.81 |
| | | 8716 | Trailers And Semi-Trailers; Other Vehicles, Not Machanically Propelled | 3.08 | 6.10 | 98.29 |
| | | 7306 | Other Tubes, Pipes And Hollow Profiles Of Iron Or Steel, Welded, Nes | 2.01 | 5.02 | 149.91 |
| | | 8506 | Primary Cells And Primary Batteries | 2.89 | 4.42 | 52.83 |
| | | 3808 | Insecticides, Rodenticides And Similar Products, For Retail Sale | 2.67 | 4.40 | 64.62 |
| | | 3402 | Non-Soap Surface-Active Agents; Washing Preparations In Powder, Liquid Etc | 2.53 | 4.36 | 72.48 |
| | | 7305 | Other Circular Tubes And Pipes, Diameter >406.4Mm, Of Iron Or Steel | 1.72 | 4.36 | 152.85 |
| | | 4819 | Cartons, Boxes, Etc; Box Files, Etc, Of Paper, Paperboard, Etc | 3.63 | 4.19 | 15.26 |
| | | 2401 | Unmanufactured Tobacco; Tobacco Refuse | 2.37 | 3.91 | 65.36 |

| Partner | Country of | | | 2005 | | 0/ 1 |
|----------|-------------|----------|---|-------|-------|----------|
| State | Destination | Hs Level | Description of Goods | 2005 | 2006 | % change |
| | | 6305 | Sacks And Bags, Used For Packing Goods | 2.06 | 3.38 | 63.80 |
| | | 4909 | Printed Or Illustrated Postcards | 0.52 | 3.34 | 543.36 |
| | | 1517 | Margarine; Edible Preparations Of Animal Or Vegetable Fats Or Oils, Nes | 2.93 | 3.32 | 13.35 |
| | | 4011 | New Pneumatic Tyres, Of Rubber | 3.54 | 3.28 | -7.36 |
| | | 6402 | Other Footwear With Outer Soles And Uppers Of Rubber Or Plastics | 4.40 | 3.27 | -25.69 |
| | | 2523 | Portland Cement, Aluminous Cement, Persulphate Cement, Etc | 0.44 | 3.19 | 630.13 |
| Tanzania | Kenya | 2 digits | | | | 0.00 |
| | | 28 | Inorgn Chem; Compds Of Prec Met, Radioact Elements Etc | 0.16 | 27.33 | 17299.76 |
| | | 09 | Coffee, Tea, Mate And Spices | 13.98 | 16.01 | 14.50 |
| | | 52 | Cotton | 8.64 | 14.90 | 72.49 |
| | | 03 | Fish & Crustacean, Mollusc & Other Aquatic Invertebrate | 18.34 | 10.79 | -41.17 |
| | | 48 | Paper & Paperboard; Art Of Paper Pulp, Paper/Paperboard | 2.08 | 5.29 | 154.00 |
| | | 63 | Other Made Up Textile Articles; Sets; Worn Clothing Etc | 5.02 | 3.40 | -32.25 |
| | | 39 | Plastics And Articles Thereof | 3.64 | 2.67 | -26.66 |
| | | 22 | Beverages, Spirits And Vinegar | 1.81 | 2.28 | 25.91 |
| | | 44 | Wood And Articles Of Wood; Wood Charcoal | 1.15 | 2.21 | 91.07 |
| | | 27 | Mineral Fuels, Oils & Product Of Their Distillation; Etc | 0.50 | 1.22 | 142.54 |
| | | 23 | Residues & Waste From The Food Indust; Prepr Ani Fodder | 1.97 | 1.11 | -43.83 |
| | | 72 | Iron And Steel | 2.09 | 1.09 | -47.96 |
| | | 76 | Aluminium And Articles Thereof | 0.42 | 0.95 | 122.79 |
| | | 06 | Live Tree & Other Plant; Bulb, Root; Cut Flowers Etc | 0.36 | 0.94 | 158.53 |
| | | 70 | Glass And Glassware | 1.25 | 0.79 | -36.77 |
| | | 31 | Fertilisers | 0.01 | 0.74 | 6322.88 |
| | | 24 | Tobacco And Manufactured Tobacco Substitutes | 0.46 | 0.48 | 3.39 |
| | | 07 | Edible Vegetables And Certain Roots And Tubers | 0.38 | 0.41 | 8.80 |
| | | 55 | Man-Made Staple Fibres | 0.41 | 0.41 | -0.73 |
| | | 21 | Miscellaneous Edible Preparations | 3.44 | 0.41 | -88.16 |

| Partner State | Country of Destination | Hs Level | Description of Goods | 2005 | 2006 | % change |
|------------------|---------------------------|----------|--|-------|-------|-----------|
| <u> </u> | Dodination | 4 digits | - December of Goods | 2000 | 2000 | 0.00 |
| | | 2811 | Other Inorganic Acids And Other Inorganic Oxygen Compounds Of Non-Metals | 0.00 | 27.33 | 633991.88 |
| | | 0902 | Tea | 13.81 | 15.71 | 13.73 |
| | | 5203 | Cotton, Carded Or Combed | 7.12 | 12.83 | 80.13 |
| | | 0304 | Fish Fillets And Other Fish Meat, Fresh, Chilled Or Frozen | 17.83 | 10.30 | -42.24 |
| | | 4804 | Uncoated Kraft Paper And Paperboard, In Rolls Or Sheets (Excl. 48.02+03) | 1.94 | 5.17 | 166.50 |
| | | 6305 | Sacks And Bags, Used For Packing Goods | 1.74 | 2.90 | 66.84 |
| | | 3923 | Articles For Conveyance Or Packing Of Goods, Of Plastics | 3.24 | 2.51 | -22.56 |
| | | 2203 | Beer Made From Malt | 0.97 | 1.08 | 11.23 |
| | | 2306 | Oil-Cake And Other Solid Residues, Of Vegetable Fats | 1.87 | 1.01 | -45.95 |
| | | 0603 | Cut Flowers And Flower Buds For Ornamental Purposes, Fresh, DriedEtc | 0.29 | 0.94 | 219.09 |
| | | 2712 | Petroleum Jelly; Paraffin Wax And Other Mineral Waxes, Etc | 0.50 | 0.85 | 68.73 |
| | | 5201 | Cotton,Not Carded Or Combed | 0.28 | 0.76 | 171.91 |
| | | 7601 | Unwrought Aluminium | 0.39 | 0.71 | 80.59 |
| | | 2206 | Other Fermented Beverages | 0.00 | 0.67 | 0.00 |
| | | 4412 | Plywood, Veneered Panels And Similar Laminated Wood | 0.00 | 0.66 | 62990.21 |
| | | 7010 | Carboys, Bottles, Flasks Ampoules, Etc; Stoppers, Lids, Of Glass | 1.24 | 0.56 | -54.75 |
| | | 2401 | Unmanufactured Tobacco; Tobacco Refuse | 0.46 | 0.48 | 3.39 |
| | | 6304 | Other Furnishing Articles, Nes (Excl. Of 94.04) | 2.87 | 0.45 | -84.22 |
| | | 7218 | Stainless Steel In Ingots Or Other Primary Forms, Semi-Products Thereof | 0.32 | 0.44 | 36.67 |
| | | 5209 | Woven Fabrics Of Cotton, With >=85% Cotton, >=200G/M2 | 0.05 | 0.44 | 810.60 |
| | Uganda | 2 digits | | | | 0.00 |
| | | 72 | Iron And Steel | 7.38 | 6.90 | -6.52 |
| | | 15 | Animal/Veg Fats & Oil & Their Cleavage Products; Etc | 1.60 | 5.36 | 235.73 |
| | | 85 | Electrical Mchy Equip Parts Thereof; Sound Recorder Etc | 0.72 | 1.46 | 102.62 |
| | | 39 | Plastics And Articles Thereof | 0.70 | 0.99 | 40.22 |
| | | 63 | Other Made Up Textile Articles; Sets; Worn Clothing Etc | 0.28 | 0.78 | 178.01 |

| Partner State | Country of Destination | Hs Level | Description of Goods | 2005 | 2006 | % change |
|------------------|---------------------------|----------|---|------|------|----------|
| | | 22 | Beverages, Spirits And Vinegar | 0.72 | 0.66 | -7.97 |
| | | 70 | Glass And Glassware | 2.11 | 0.57 | -72.93 |
| | | 87 | Vehicles O/T Railw/Tranw Rool-Stock, Pts & Accessories | 0.00 | 0.53 | 32212.86 |
| | | 27 | Mineral Fuels, Oils & Product Of Their Distillation; Etc | 0.49 | 0.40 | -17.56 |
| | | 64 | Footwear, Gaiters And The Like; Parts Of Such Articles | 0.08 | 0.32 | 282.75 |
| | | 62 | Art Of Apparel & Clothing Access, Not Knitted/Crocheted | 0.76 | 0.29 | -61.33 |
| | | 25 | Salt; Sulphur; Earth & Ston; Plastering Mat; Lime & Cem | 0.00 | 0.22 | 13059.95 |
| | | 34 | Soap, Organic Surface-Active Agents, Washing Prep, Etc | 0.18 | 0.21 | 15.68 |
| | | 48 | Paper & Paperboard; Art Of Paper Pulp, Paper/Paperboard | 0.16 | 0.20 | 28.54 |
| | | 84 | Nuclear Reactors, Boilers, Mchy & Mech Appliance; Parts | 0.22 | 0.20 | -9.34 |
| | | 56 | Wadding, Felt & Nonwoven; Yarns; Twine, Cordage, Etc | 0.22 | 0.17 | -22.60 |
| | | 03 | Fish & Crustacean, Mollusc & Other Aquatic Invertebrate | 0.07 | 0.17 | 126.45 |
| | | 44 | Wood And Articles Of Wood; Wood Charcoal | 0.07 | 0.11 | 44.22 |
| | | 23 | Residues & Waste From The Food Indust; Prepr Ani Fodder | 0.18 | 0.11 | -40.57 |
| | | 21 | Miscellaneous Edible Preparations | 0.05 | 0.10 | 109.78 |
| | | 4 digits | | | | 0.00 |
| | | 7209 | Cold-Rolled Iron Or Non-Alloy Steel, >=600Mm Wide | 6.56 | 5.57 | -15.19 |
| | | 1511 | Palm Oil And Its Fractions Wheather Or Not Refined Not Chemically Modified | 0.14 | 5.32 | 3624.80 |
| | | 8504 | Electrical Transformers, Static Converters And Inductors | 0.63 | 1.30 | 107.79 |
| | | 7208 | Hot-Rolled Iron Or Non-Alloy Steel, >=600Mm Wide | 0.80 | 1.24 | 56.43 |
| | | 6305 | Sacks And Bags, Used For Packing Goods | 0.22 | 0.68 | 214.26 |
| | | 3923 | Articles For Conveyance Or Packing Of Goods, Of Plastics | 0.36 | 0.53 | 50.23 |
| | | 8716 | Trailers And Semi-Trailers; Other Vehicles, Not Machanically Propelled | 0.00 | 0.51 | 0.00 |
| | | 7010 | Carboys, Bottles, Flasks Ampoules, Etc; Stoppers, Lids, Of Glass | 2.09 | 0.41 | -80.22 |
| | | 2710 | Petroleum Oils And Oils Obtained From Bituminous Minerals, Other Than Crude | 0.44 | 0.40 | -7.38 |
| | | 6202 | Woman'S Or Girls' Overcoats, And Similar Articles | 0.76 | 0.27 | -64.68 |
| | | 2203 | Beer Made From Malt | 0.39 | 0.24 | -39.86 |

| Table 7c: | Intra-EAC Don | nestic Exports o | f the major twenty products for 2006 compared to 2005, (US\$, million) | | | |
|------------------|---------------------------|------------------|---|------|------|----------|
| Partner State | Country of Destination | Hs Level | Description of Goods | 2005 | 2006 | % change |
| | | 3901 | Polymers Of Ethylene, In Primary Forms | 0.00 | 0.23 | 0.00 |
| | | 2520 | Gypsum; Anhydrite; Plasters | 0.00 | 0.22 | 0.00 |
| | | 6402 | Other Footwear With Outer Soles And Uppers Of Rubber Or Plastics | 0.06 | 0.22 | 248.31 |
| | | 2201 | Waters, (Incl. Mineral Waters And Aerated Waters); Ice And Snow | 0.28 | 0.20 | -27.38 |
| | | 3401 | Soap; Organic Surface-Active Products In Bars, Etc; Paper With Soap,Etc | 0.09 | 0.19 | 101.58 |
| | | 2202 | Waters (Incl. Mineral And Aerated), With Added Sugar(Incl. Sweetened) | 0.01 | 0.16 | 1073.92 |
| | | 4817 | Envelopes, Letter Cards; Boxes, Etc, Of Paper, With Paper Stationery | 0.08 | 0.16 | 102.18 |
| | | 7001 | Cullet And Other Waste Of Glass | 0.02 | 0.13 | 590.01 |
| | | 0304 | Fish Fillets And Other Fish Meat, Fresh, Chilled Or Frozen | 0.04 | 0.11 | 184.03 |

Source: Revenue Authorities and National Statistical Offices

| | HS lovel | Description of Coods | FOB |
|------|-------------|---|--------|
| la l | level | Desciption of Goods | Values |
| 1 ' | 2 digits | | 040 70 |
| | 09 | Coffee, Tea, Mate And Spices | 213.70 |
| | 03 | Fish & Crustacean, Mollusc & Other Aquatic Invertebrate | 138.37 |
| | 71 | Natural/Cultured Pearls, Prec Stones & Metals, Coin Etc | 73.10 |
| | 06 | Live Tree & Other Plant; Bulb, Root; Cut Flowers Etc | 34.95 |
| | 24 | Tobacco And Manufactured Tobacco Substitutes | 29.18 |
| | 52 | Cotton | 28.96 |
| | 72 | Iron And Steel | 23.11 |
| | 26 | Ores, Slag And Ash | 15.90 |
| | 10 | Cereals | 11.95 |
| - 1 | 27 | Mineral Fuels, Oils & Product Of Their Distillation; Etc | 11.65 |
| | 18 | Cocoa And Cocoa Preparations | 9.64 |
| | 73 | Articles Of Iron Or Steel | 8.42 |
| ; | 34 | Soap, Organic Surface-Active Agents, Washing Prep, Etc | 8.40 |
| | 22 | Beverages, Spirits And Vinegar | 7.22 |
| | 14 | Vegetable Plaiting Materials; Vegetable Products Nes | 7.18 |
| | 41 | Raw Hides And Skins (Other Than Furskins) And Leather | 7.02 |
| | 07 | Edible Vegetables And Certain Roots And Tubers | 6.92 |
| | 12 | Oil Seed, Oleagi Fruits; Miscell Grain, Seed, Fruit Etc | 5.52 |
| | 11 | Prod Mill Indust; Malt; Starches; Inulin; Wheat Gluten | 5.22 |
| _ (| 05 | Products Of Animal Origin, Nes Or Included. | 4.71 |
| - | 4 digits | | |
| | 0901 | Coffee; Coffee Husks And Skins; Coffee Substitutes Containing Coffee | 172.60 |
| | 0304 | Fish Fillets And Other Fish Meat, Fresh, Chilled Or Frozen | 136.09 |
| | 7108 | Gold, Unwrought Or In Semi-Manufactured Forms, Or In Powder Form | 73.07 |
| | 0902 | Tea | 34.27 |
| | 0602 | Other Live Plants, Cuttings And Slips, Mushroom Spawn | 32.79 |
| | 2401 | Unmanufactured Tobacco; Tobacco Refuse | 28.34 |
| | 5203 | Cotton, Carded Or Combed | 27.99 |
| | 2605 | Cobalt Ores And Concentrates | 15.89 |
| | 7210 | Rolled Iron Or Non-Alloy Steel, >=600Mm Wide, Clad, Plated Or Coated | 13.39 |
| | 1005 | Maize(Com) | 11.26 |
| | 1801 | Cocoa Beans, Wholeor Broken, Raw Or Roasted | 9.64 |
| | 1404 | Vegetable Products Not Elsewhere Specified Or Included | 7.18 |
| | 3401 | Soap; Organic Surface-Active Products In Bars, Etc; Paper With Soap,Etc | 7.17 |
| | 2710 | Petroleum Oils, Etc, (Excl. Crude); Preparations Thereof, Nes | 6.55 |
| | 0905 | Vanilla | 6.13 |
| | | | |
| | 2203 | Beer Made From Malt | 5.83 |
| 1 1 | 0713 | Dried Leguminous Vegetables, Shelled | 5.29 |

| artner | HS | | FOE |
|---------|--------------|---|--------------|
| tates | level | Desciption of Goods | Value |
| İ | 7306 | Other Tubes, Pipes And Hollow Profiles Of Iron Or Steel, Welded, Nes | 4.92 |
| | 2716 | Electrical Energy | 4.86 |
| anzania | 2 digits | | |
| | 71 | Natural/Cultured Pearls, Prec Stones & Metals, Coin Etc | 553.2 |
| | 03 | Fish & Crustacean, Mollusc & Other Aquatic Invertebrate | 151.4 |
| | 24 | Tobacco And Manufactured Tobacco Substitutes | 134. |
| | 52 | Cotton | 117.0 |
| | 09 | Coffee, Tea, Mate And Spices | 115.7 |
| | 26 | Ores, Slag And Ash | 101.9 |
| | 07 | Edible Vegetables And Certain Roots And Tubers | 39.6 |
| | 08 | Edible Fruit And Nuts; Peel Of Citrus Fruit Or Melons | 32.3 |
| | 12 | Oil Seed, Oleagi Fruits; Miscell Grain, Seed, Fruit Etc | 25.3 |
| | 06 | Live Tree & Other Plant; Bulb, Root; Cut Flowers Etc | 15.7 |
| | 10 | Cereals | 13.8 |
| | 44 | Wood And Articles Of Wood; Wood Charcoal | 12.6 |
| | 72 | Iron And Steel | 12.5 |
| | 63 | Other Made Up Textile Articles; Sets; Wom Clothing Etc | 12.3 |
| | 74 | Copper And Articles Thereof | 11.9 |
| | 17 | Sugars And Sugar Confectionery | 11.7 |
| | 70 | Glass And Glassware | 9.0 |
| | 39 | Plastics And Articles Thereof | 8.6 |
| | 53 | Other Vegetable Textile Fibres; Paper Yam & Woven Fab | 8.5 |
| | 34 | Soap, Organic Surface-Active Agents, Washing Prep, Etc | 8.3 |
| | 4 digits | | |
| | 7108 | Gold, Unwrought Or In Semi-Manufactured Forms, Or In Powder Form | 519. |
| | 2401 | Unmanufactured Tobacco; Tobacco Refuse | 133. |
| | 0304 | Fish Fillets And Other Fish Meat, Fresh, Chilled Or Frozen | 129.: |
| | 2616 | Precious Metal Ores And Concentrates | 101. |
| | 0901 | Coffee; Coffee Husks And Skins; Coffee Substitutes Containing Coffee | 79.4 |
| | 5201 | Cotton,Not Carded Or Combed | 68.8 |
| | 5203 | Cotton, Carded Or Combed | 41.4 |
| | 0801 | Coconuts, Brazil Nuts And Cashew Nuts, Fresh Or Dried | 30.8 |
| | 0713 | Dried Leguminous Vegetables, Shelled | 30.5 |
| | 7103 0902 | Precious Stones (Excl. Diamonds) And Semi-Precious Stones, Not Set Tea | 27.0 26.6 |
| | 1207 | Other Oil Seeds And Oleaginous Fruits | 20.0 |
| | 0306 1005 | Crustaceans, Fresh, Chilled Or Frozen Maize(Corn) | 15.2 10.7 |
| | 7403 | Refined Copper And Copper Alloys, Unwrought | 10.5 |
| | 1701 | Cane Or Beet Sugar And Chemically Pure Sucrose, In Solid Form | 10.1 |
| | 0603 | Cut Flowers And Flower Buds For Ornamental Purposes, Fresh, DriedEtc | 9.2 |
| | 7010 | Carboys, Bottles, Flasks Ampoules, Etc; Stoppers, Lids, Of Glass | 8.8 |
| | 0907 5304 | Cloves Sisal, Etc, Raw Or Processed But Not Spun; Tow And Waste Of These Fibres | 8.5 8.0 |
| Čenya | 2 digits | | |

| artner ates | HS level | Desciption of Goods | FOE Value |
|----------------|-------------|--|--------------|
| | 06 | Live Trees And Other Plants; Bulbs, Roots And The Like; Cut Flowers And Ornamental Foliage. | 283.6 |
| | 07 | Edible Vegetables And Certain Roots And Tubers. | 189.6 |
| | 72 | Iron And Steel. | 107. |
| | 27 | Mineral Fuels, Mineral Oils And Products Of Their Distillation; Bituminous Substances; Mineral Waxes. | 102. |
| | 28 | Inorganic Chemicals; Organic Or Inorganic Compounds Of Precious Metals, Of Rare-Earth Metals, Of Radioactive Elements Or Of Isotopes. | 88.9 |
| | 20 | Preparations Of Vegetables, Fruit, Nuts Or Other Parts Of Plants. | 86. |
| | 39 | Plastics And Articles Thereof. | 70. |
| | 25 | Salt; Sulphur; Earths And Stone; Plastering Materials, Lime And Cement. | 70. |
| | 24 | Tobacco And Manufactured Tobacco Substitutes. | 68. |
| | 34 | Soap, Organic Surface-Active Agents, Washing Preparations, Lubricating Preparations, Artificial Waxes, Prepared Waxes, Polishing Or Scouring Preparations, Candles And Similar Articles, Modelling Pastes, "Dental Waxes" And Dental Preparations With A Basis | 64. |
| | 03 | Fish And Crustaceans, Molluscs And Other Aquatic Invertebrates. | 60. |
| | 15 | Animal Or Vegetable Fats And Oils And Their Cleavage Products; Prepared Edible Fats; Animal Or Vegetable Waxes. | 51. |
| | 17 | Sugars And Sugar Confectionery. | 44. |
| | 48 | Paper And Paperboard; Articles Of Paper Pulp, Of Paper Or Of Paperboard. | 36. |
| | 30 | Pharmaceutical Products. | 32. |
| | 41 | Raw Hides And Skins (Other Than Furskins) And Leather. | 32. |
| | 63 | Other Made Up Textile Articles; Sets; Worn Clothing And Worn Textile Articles; Rags. | 29. |
| | 08 | Edible Fruit And Nuts; Peel Of Citrus Fruit Or Melons. | 28. |
| | 76 | Aluminium And Articles Thereof. | 27. |
| | 4 digits | | |
| | 0902 | Tea | 559 |
| | 0603 | Cut Flowers And Flower Buds For Ornamental Purposes, Fresh, DriedEtc | 242 |
| | 0901 | Coffee; Coffee Husks And Skins; Coffee Substitutes Containing Coffee | 127 |
| | 2710 | Petroleum Oils And Oils Obtained From Bituminous Minerals, Other Than Crude | 90. |
| | 0708 | Leguminous Vegetables, Shelled Or Unshelled, Fresh Or Chilled | 90. |
| | 0709 | Other Vegetables, Fresh Or Chilled | 87. |
| | 2836 | Carbonates; Peroxocarbonates; Commercial Ammonium Carbonate | 80. |
| | 7210 | Rolled Iron Or Non-Alloy Steel, >=600Mm Wide, Clad, Plated Or Coated | 72. |
| | 0304 | Fish Fillets And Other Fish Meat, Fresh, Chilled Or Frozen | 52. |
| | 2402 | Cigars, Cigarillos, Cigarettes, Etc, Of Tobacco Or Tobacco Substitutes | 52. |
| | 2008 | Fruit, Nuts And Other Parts Of Plants, Otherwise Preserved, Nes | 48. |
| | 3401 | Soap; Organic Surface-Active Products In Bars, Etc; Paper With Soap,Etc | 44. |
| | 3923 | Articles For Conveyance Or Packing Of Goods, Of Plastics | 40. |
| | 2523 | Portland Cement, Aluminous Cement, Persulphate Cement, Etc | 38. |
| | 0602 | Other Live Plants, Cuttings And Slips, Mushroom Spawn | 37. |
| | 1704 | Sugar Confectionery (Incl. White Chocolate), Not Containing Cocoa | 34. |
| | 3004 | Medicaments Of Mixed Or Unmixed Products, For Retail Sale | 28. |
| | 2005 | Other Vegetables Preserved Other Than By Vinegar, Etc, Not Frozen | 25. |
| | 1511 | Palm Oil And Its Fractions Wheather Or Not Refined Not Chemically Modified | 22. |

| Table 7d | Table 7d : Major Domestic Exports of EAC Countries 2005 (US\$ million) | | | | | | | |
|----------------|--|---|---------------|--|--|--|--|--|
| Partner states | HS level | Desciption of Goods | FOB Values | | | | | |
| | 1517 | Margarine; Edible Preparations Of Animal Or Vegetable Fats Or Oils, Nes | 18.19 | | | | | |

Source: Revenue Authorities and National Statistical Offices of Partner states

| Partner State | HS level | Description of Goods | FOB Values |
|---------------|----------|--|---------------|
| Jganda | 2 digits | | |
| | 09 | Coffee, Tea, Mate And Spices | 245.74 |
| | 03 | Fish & Crustacean, Mollusc & Other Aquatic Invertebrate | 140.45 |
| | 71 | Natural/Cultured Pearls, Prec Stones & Metals, Coin Etc | 123.80 |
| | 06 | Live Tree & Other Plant; Bulb, Root; Cut Flowers Etc | 32.29 |
| | 24 | Tobacco And Manufactured Tobacco Substitutes | 27.55 |
| | 72 | Iron And Steel | 22.26 |
| | 52 | Cotton | 22.13 |
| | 10 | Cereals | 21.24 |
| | 26 | Ores, Slag And Ash | 18.33 |
| | 87 | Vehicles O/T Railw/Tramw Roll-Stock, Pts & Accessories | 16.36 |
| | 15 | Animal/Veg Fats & Oils & Their Cleavage Products; Etc | 16.02 |
| | 22 | Beverages, Spirits And Vinegar | 11.35 |
| | 07 | Edible Vegetables And Certain Roots And Tubers | 11.11 |
| | 73 | Articles Of Iron Or Steel | 10.86 |
| | 17 | Sugars And Sugar Confectionery | 10.43 |
| | 18 | Cocoa And Cocoa Preparations | 10.02 |
| | 05 | Products Of Animal Origin, Nes Or Included. | 8.19 |
| | 41 | Raw Hides And Skins (Other Than Furskins) And Leather | 8.02 |
| | 34 | Soap, Organic Surface-Active Agents, Washing Prep, Etc | 7.95 |
| | 85 | Electrical Mchy Equip Parts Thereof; Sound Recorder Etc | 7.52 |
| | 4 digits | | |
| | 0901 | Coffee; Coffee Husks And Skins; Coffee Substitutes Containing Coffee | 189.83 |
| | 0304 | Fish Fillets And Other Fish Meat, Fresh, Chilled Or Frozen | 137.28 |
| | 7108 | Gold, Unwrought Or In Semi-Manufactured Forms, Or In Powder Form | 122.58 |
| | 8525 | Radio-Communication/Television Transmission Apparatus; Tv Cameras | 52.52 |
| | 0902 | Tea | 50.87 |
| | 2710 | Petroleum Oils, Etc, (Excl. Crude); Preparations Thereof, Nes | 36.82 |
| | 0602 | Other Live Plants, Cuttings And Slips, Mushroom Spawn | 32.09 |
| | 2401 | Unmanufactured Tobacco; Tobacco Refuse | 26.96 |
| | 5203 | Cotton, Carded Or Combed | 19.88 |
| | 2605 | Cobalt Ores And Concentrates | 18.06 |
| | 1005 | Maize(Corn) | 15.99 |
| | 7210 | Rolled Iron Or Non-Alloy Steel, >=600Mm Wide, Clad, Plated Or Coated | 13.98 |
| | 1516 | Animal Or Vegetable Fats And Oils And Fractions, Hydrogenated, Etc | 11.73 |
| | 1701 | Cane Or Beet Sugar And Chemically Pure Sucrose, In Solid Form | 11.29 |
| | 1801 | Cocoa Beans, Wholeor Broken, Raw Or Roasted | 10.02 |
| | 7306 | Other Tubes, Pipes And Hollow Profiles Of Iron Or Steel, Welded, Nes | 9.50 |
| | 2203 | Beer Made From Malt | 8.83 |

| Partner State | HS level | Description of Goods | FOB Values |
|---------------|----------|---|---------------|
| | 8703 | Motor Cars And Other Motor Vehicles For The Transport Of Persons | 8.07 |
| | 0713 | Dried Leguminous Vegetables, Shelled | 8.06 |
| | 0511 | Animal Products, Nes; Dead Of Chapters 1 And 3, Unfit For Human Consum. | 7.84 |
| Tanzania 💮 | 2 digits | | |
| | 71 | Natural/Cultured Pearls, Prec Stones & Metals, Coin Etc | 654.80 |
| | 03 | Fish & Crustacean, Mollusc & Other Aquatic Invertebrate | 187.16 |
| | 26 | Ores, Slag And Ash | 179.76 |
| | 09 | Coffee, Tea, Mate And Spices | 117.14 |
| | 24 | Tobacco And Manufactured Tobacco Substitutes | 104.82 |
| | 52 | Cotton | 76.99 |
| | 08 | Edible Fruit And Nuts; Peel Of Citrus Fruit Or Melons | 51.84 |
| | 12 | Oil Seed, Oleagi Fruits; Miscell Grain, Seed, Fruit Etc | 30.78 |
| | 28 | Inorgn Chem; Compds Of Prec Met, Radioact Elements Etc | 27.79 |
| | 07 | Edible Vegetables And Certain Roots And Tubers | 26.35 |
| | 63 | Other Made Up Textile Articles; Sets; Worn Clothing Etc | 18.80 |
| | 72 | Iron And Steel | 13.55 |
| | 11 | Prod Mill Indust; Malt; Starches; Inulin; Wheat Gluten | 12.48 |
| | 44 | Wood And Articles Of Wood; Wood Charcoal | 12.48 |
| | 06 | Live Tree & Other Plant; Bulb, Root; Cut Flowers Etc | 11.39 |
| | 23 | Residues & Waste From The Food Indust; Prepr Ani Fodder | 10.82 |
| | 41 | Raw Hides And Skins (Other Than Furskins) And Leather | 10.66 |
| | 39 | Plastics And Articles Thereof | 10.58 |
| | 18 | Cocoa And Cocoa Preparations | 10.03 |
| | 15 | Animal/Veg Fats & Oils & Their Cleavage Products; Etc | 9.98 |
| | 4 digits | | |
| | 7108 | Gold, Unwrought Or In Semi-Manufactured Forms, Or In Powder Form | 619.21 |
| | 2616 | Precious Metal Ores And Concentrates | 179.62 |
| | 0304 | Fish Fillets And Other Fish Meat, Fresh, Chilled Or Frozen | 170.63 |
| | 2401 | Unmanufactured Tobacco; Tobacco Refuse | 102.44 |
| | 0901 | Coffee; Coffee Husks And Skins; Coffee Substitutes Containing Coffee | 75.09 |
| | 0801 | Coconuts, Brazil Nuts And Cashew Nuts, Fresh Or Dried | 50.99 |
| | 5201 | Cotton,Not Carded Or Combed | 45.93 |
| | 0902 | Tea | 33.10 |
| | 2811 | Other Inorganic Acids And Other Inorganic Oxygen Compounds Of Non-Metals | 27.42 |
| | 1207 | Other Oil Seeds And Oleaginous Fruits | 22.79 |
| | 5203 | Cotton, Carded Or Combed | 22.64 |
| | 7102 | Diamonds, Not Mounted Or Set | 22.13 |
| | 0713 | Dried Leguminous Vegetables, Shelled | 20.98 |
| | 6304 | Other Furnishing Articles, Nes (Excl. Of 94.04) Precious Stones (Excl. Diamonds) And Semi-Precious Stones, Not Set | 13.42 |

| Partner State | HS level | Description of Goods | FOB Values |
|---------------|----------|---|---------------|
| | 1101 | Wheat Or Meslin Flour | 11.73 |
| | 1801 | Cocoa Beans | 9.96 |
| | 3401 | Soap; Organic Surface-Active Products In Bars, Etc; Paper With Soap,Etc | 8.30 |
| | 0907 | Cloves | 8.05 |
| | 0307 | Molluscs And Aquatic Invertebrates, Nes | 7.89 |
| Kenya | 2 digits | | |
| | 09 | Coffee, Tea, Maté And Spices. | 799.23 |
| | 06 | Live Trees And Other Plants; Bulbs, Roots And The Like; Cut Flowers And Ornamental Foliage. | 357.74 |
| | 07 | Edible Vegetables And Certain Roots And Tubers. | 213.05 |
| | 24 | Tobacco And Manufactured Tobacco Substitutes. | 111.30 |
| | 72 | Iron And Steel. | 106.39 |
| | 27 | Mineral Fuels, Mineral Oils And Products Of Their Distillation; Bituminous Substances; | 105.02 |
| | 25 | Salt; Sulphur; Earths And Stone; Plastering Materials, Lime And Cement. | 88.36 |
| | 39 | Plastics And Articles Thereof. | 85.21 |
| | 20 | Preparations Of Vegetables, Fruit, Nuts Or Other Parts Of Plants. | 82.35 |
| | 28 | Inorganic Chemicals; Organic Or Inorganic Compounds Of Precious Metals | 67.82 |
| | 15 | Animal Or Vegetable Fats And Oils And Their Cleavage Products; Prepared Edible Fats; | 61.29 |
| | 03 | Fish And Crustaceans, Molluscs And Other Aquatic Invertebrates. | 55.13 |
| | 17 | Sugars And Sugar Confectionery. | 48.05 |
| | 48 | Paper And Paperboard; Articles Of Paper Pulp, Of Paper Or Of Paperboard. | 42.77 |
| | 34 | Soap, Organic Surface-Active Agents, Washing Preparations, Lubricating Preparations,Etc | 41.00 |
| | 73 | Articles Of Iron Or Steel. | 40.85 |
| | 30 | Pharmaceutical Products. | 39.43 |
| | 76 | Aluminium And Articles Thereof. | 37.14 |
| | 41 | Raw Hides And Skins (Other Than Furskins) And Leather. | 35.97 |
| | 63 | Other Made Up Textile Articles; Sets; Worn Clothing And Worn Textile Articles; Rags. | 33.12 |
| | 4 digits | | |
| | 0902 | Tea | 654.53 |
| | 0603 | Cut Flowers And Flower Buds For Ornamental Purposes, Fresh, DriedEtc | 274.71 |
| | 0709 | Other Vegetables, Fresh Or Chilled | 140.60 |
| | 0901 | Coffee; Coffee Husks And Skins; Coffee Substitutes Containing Coffee | 138.04 |
| | 2710 | Petroleum Oils And Oils Obtained From Bituminous Minerals, Other Than Crude | 93.45 |
| | 2402 | Cigars, Cigarillos, Cigarettes, Etc, Of Tobacco Or Tobacco Substitutes | 87.40 |
| | 7210 | Rolled Iron Or Non-Alloy Steel, >=600Mm Wide, Clad, Plated Or Coated | 86.70 |
| | 0708 | Leguminous Vegetables, Shelled Or Unshelled, Fresh Or Chilled | 62.77 |
| | 2836 | Carbonates; Peroxocarbonates; Commercial Ammonium Carbonate | 56.28 |
| | 2523 | Portland Cement, Aluminous Cement, Persulphate Cement, Etc | 55.25 |
| | 3923 | Articles For Conveyance Or Packing Of Goods, Of Plastics | 48.57 |
| | 0304 | Fish Fillets And Other Fish Meat, Fresh, Chilled Or Frozen | 43.36 |
| | 2008 | Fruit, Nuts And Other Parts Of Plants, Otherwise Preserved, Nes | 42.35 |

| Table 7e : Ma | jor Domesti | c Exports of EAC Countries 2006 (US\$ million) | |
|---------------|-------------|--|---------------|
| Partner State | HS level | Description of Goods | FOB Values |
| | 0602 | Other Live Plants, Cuttings And Slips, Mushroom Spawn | 41.67 |
| | 0604 | Other Parts Of Plants For Omamental Purposes, Fresh, DriedEtc | 41.32 |
| | 1704 | Sugar Confectionery (Incl. White Chocolate), Not Containing Cocoa | 37.30 |
| | 3004 | Medicaments Of Mixed Or Unmixed Products, For Retail Sale | 32.14 |
| | 1517 | Margarine; Edible Preparations Of Animal Or Vegetable Fats Or Oils, Nes | 28.14 |
| | 2005 | Other Vegetables Preserved Other Than By Vinegar, Etc, Not Frozen | 25.61 |
| | 1511 | Palm Oil And Its Fractions Wheather Or Not Refined Not Chemically Modified | 25.04 |

Source: Revenue Authorities and National Statistical Offices of Partner states

| Partner State | Hs level | Description of Goods | 2005 | 2006 | % Change |
|------------------|----------|--|--------|--------|------------|
| Jganda | 2 digits | Description of Goods | 2003 | 2000 | 70 Onlange |
| | 09 | Coffee, Tea, Mate And Spices | 213.70 | 245.74 | 14.99 |
| | 03 | Fish & Crustacean, Mollusc & Other Aquatic Invertebrate | 138.37 | 140.45 | 1.51 |
| | 71 | Natural/Cultured Pearls, Prec Stones & Metals, Coin Etc | 73.10 | 123.80 | 69.36 |
| | 06 | Live Tree & Other Plant; Bulb, Root; Cut Flowers Etc | 34.95 | 32.29 | -7.60 |
| | 24 | Tobacco And Manufactured Tobacco Substitutes | 29.18 | 27.55 | -5.60 |
| | 72 | Iron And Steel | 23.11 | 22.26 | -3.66 |
| | 52 | Cotton | 28.96 | 22.13 | -23.56 |
| | 10 | Cereals | 11.95 | 21.24 | 77.82 |
| | 26 | Ores, Slag And Ash | 15.90 | 18.33 | 15.28 |
| | 87 | Vehicles O/T Railw/Tramw Roll-Stock, Pts & Accessories | 0.23 | 16.36 | 6913.15 |
| | 15 | Animal/Veg Fats & Oils & Their Cleavage Products; Etc | 3.38 | 16.02 | 373.87 |
| | 22 | Beverages, Spirits And Vinegar | 7.22 | 11.35 | 57.17 |
| | 07 | Edible Vegetables And Certain Roots And Tubers | 6.92 | 11.11 | 60.53 |
| | 73 | Articles Of Iron Or Steel | 8.42 | 10.86 | 29.03 |
| | 17 | Sugars And Sugar Confectionery | 1.12 | 10.43 | 830.47 |
| | 18 | Cocoa And Cocoa Preparations | 9.64 | 10.02 | 3.92 |
| | 05 | Products Of Animal Origin, Nes Or Included. | 4.71 | 8.19 | 74.00 |
| | 41 | Raw Hides And Skins (Other Than Furskins) And Leather | 7.02 | 8.02 | 14.31 |
| | 34 | Soap, Organic Surface-Active Agents, Washing Prep, Etc | 8.40 | 7.95 | -5.35 |
| | 85 | Electrical Mchy Equip Parts Thereof; Sound Recorder Etc | 1.43 | 7.52 | 425.18 |
| | 4 digits | | | | 0.00 |
| | 0901 | Coffee; Coffee Husks And Skins; Coffee Substitutes Containing Coffee | 172.60 | 189.83 | 9.98 |
| | 0304 | Fish Fillets And Other Fish Meat, Fresh, Chilled Or Frozen | 136.09 | 137.28 | 0.87 |
| | 7108 | Gold, Unwrought Or In Semi-Manufactured Forms, Or In Powder Form | 73.07 | 122.58 | 67.75 |
| | 8525 | Radio-Communication/Television Transmission Apparatus; Tv Cameras | 0.79 | 52.52 | 6541.87 |
| | 0902 | Tea | 34.27 | 50.87 | 48.43 |
| | 2710 | Petroleum Oils, Etc, (Excl. Crude); Preparations Thereof, Nes | 13.39 | 36.82 | 174.92 |

| Partner State | Hs level | Description of Goods | 2005 | 2006 | % Change |
|------------------|----------|---|--------|--------|----------|
| | 0602 | Other Live Plants, Cuttings And Slips, Mushroom Spawn | 32.79 | 32.09 | -2.11 |
| | 2401 | Unmanufactured Tobacco; Tobacco Refuse | 28.34 | 26.96 | -4.86 |
| | 5203 | Cotton, Carded Or Combed | 27.99 | 19.88 | -28.98 |
| | 2605 | Cobalt Ores And Concentrates | 15.89 | 18.06 | 13.67 |
| | 1005 | Maize(Corn) | 11.26 | 15.99 | 42.08 |
| | 7210 | Rolled Iron Or Non-Alloy Steel, >=600Mm Wide, Clad, Plated Or Coated | 6.55 | 13.98 | 113.66 |
| | 1516 | Animal Or Vegetable Fats And Oils And Fractions, Hydrogenated, Etc | 1.62 | 11.73 | 623.87 |
| | 1701 | Cane Or Beet Sugar And Chemically Pure Sucrose, In Solid Form | 0.50 | 11.29 | 2173.35 |
| | 1801 | Cocoa Beans, Wholeor Broken, Raw Or Roasted | 9.64 | 10.02 | 3.92 |
| | 7306 | Other Tubes, Pipes And Hollow Profiles Of Iron Or Steel, Welded, Nes | 4.92 | 9.50 | 92.95 |
| | 2203 | Beer Made From Malt | 5.83 | 8.83 | 51.64 |
| | 8703 | Motor Cars And Other Motor Vehicles For The Transport Of Persons | 0.05 | 8.07 | 17222.88 |
| | 0713 | Dried Leguminous Vegetables, Shelled | 5.29 | 8.06 | 52.28 |
| | 0511 | Animal Products, Nes; Dead Of Chapters 1 And 3, Unfit For Human Consum. | 4.35 | 7.84 | 80.28 |
| anzania | 2 digits | | | | 0.00 |
| | 71 | Natural/Cultured Pearls, Prec Stones & Metals, Coin Etc | 584.91 | 654.80 | 11.95 |
| | 03 | Fish & Crustacean, Mollusc & Other Aquatic Invertebrate | 151.40 | 187.16 | 23.62 |
| | 26 | Ores, Slag And Ash | 101.96 | 179.76 | 76.30 |
| | 09 | Coffee, Tea, Mate And Spices | 115.76 | 117.14 | 1.19 |
| | 24 | Tobacco And Manufactured Tobacco Substitutes | 134.10 | 104.82 | -21.84 |
| | 52 | Cotton | 117.04 | 76.99 | -34.22 |
| | 08 | Edible Fruit And Nuts; Peel Of Citrus Fruit Or Melons | 48.89 | 51.84 | 6.05 |
| | 12 | Oil Seed, Oleagi Fruits; Miscell Grain, Seed, Fruit Etc | 25.30 | 30.78 | 21.65 |
| | 28 | Inorgn Chem; Compds Of Prec Met, Radioact Elements Etc | 0.57 | 27.79 | 4790.74 |
| | 07 | Edible Vegetables And Certain Roots And Tubers | 39.64 | 26.35 | -33.54 |
| | 63 | Other Made Up Textile Articles; Sets; Worn Clothing Etc | 12.38 | 18.80 | 51.88 |
| | 72 | Iron And Steel | 12.59 | 13.55 | 7.59 |
| | 11 | Prod Mill Indust; Malt; Starches; Inulin; Wheat Gluten | 3.67 | 12.48 | 239.92 |

| Partner State | Hs level | Description of Goods | 2005 | 2006 | % Change |
|------------------|----------|--|--------|--------|-----------|
| | 44 | Wood And Articles Of Wood; Wood Charcoal | 12.65 | 12.48 | -1.37 |
| | 06 | Live Tree & Other Plant; Bulb, Root; Cut Flowers Etc | 15.72 | 11.39 | -27.53 |
| | 23 | Residues & Waste From The Food Indust; Prepr Ani Fodder | 7.75 | 10.82 | 39.53 |
| | 41 | Raw Hides And Skins (Other Than Furskins) And Leather | 7.10 | 10.66 | 50.13 |
| | 39 | Plastics And Articles Thereof | 8.66 | 10.58 | 22.16 |
| | 18 | Cocoa And Cocoa Preparations | 7.59 | 10.03 | 32.15 |
| | 15 | Animal/Veg Fats & Oils & Their Cleavage Products; Etc | 6.14 | 9.98 | 62.65 |
| | 4 digits | | | | 0.00 |
| | 7108 | Gold, Unwrought Or In Semi-Manufactured Forms, Or In Powder Form | 551.21 | 619.21 | 12.34 |
| | 2616 | Precious Metal Ores And Concentrates | 101.94 | 179.62 | 76.19 |
| | 0304 | Fish Fillets And Other Fish Meat, Fresh, Chilled Or Frozen | 129.26 | 170.63 | 32.01 |
| | 2401 | Unmanufactured Tobacco; Tobacco Refuse | 133.23 | 102.44 | -23.11 |
| | 0901 | Coffee; Coffee Husks And Skins; Coffee Substitutes Containing Coffee | 79.46 | 75.09 | -5.49 |
| | 0801 | Coconuts, Brazil Nuts And Cashew Nuts, Fresh Or Dried | 47.41 | 50.99 | 7.55 |
| | 5201 | Cotton,Not Carded Or Combed | 68.81 | 45.93 | -33.25 |
| | 0902 | Tea | 26.68 | 33.10 | 24.07 |
| | 2811 | Other Inorganic Acids And Other Inorganic Oxygen Compounds Of Non-Metals | 0.01 | 27.42 | 204359.54 |
| | 1207 | Other Oil Seeds And Oleaginous Fruits | 20.08 | 22.79 | 13.52 |
| | 5203 | Cotton, Carded Or Combed | 41.47 | 22.64 | -45.41 |
| | 7102 | Diamonds, Not Mounted Or Set | 6.36 | 22.13 | 247.90 |
| | 0713 | Dried Leguminous Vegetables, Shelled | 30.57 | 20.98 | -31.37 |
| | 6304 | Other Furnishing Articles, Nes (Excl. Of 94.04) | 7.77 | 13.42 | 72.76 |
| | 7103 | Precious Stones (Excl. Diamonds) And Semi-Precious Stones, Not Set | 27.04 | 13.12 | -51.48 |
| | 1101 | Wheat Or Meslin Flour | 1.90 | 11.73 | 517.66 |
| | 1801 | Cocoa Beans | 7.55 | 9.96 | 31.98 |
| | 3401 | Soap; Organic Surface-Active Products In Bars, Etc; Paper With Soap,Etc | 7.50 | 8.30 | 10.59 |
| | 0907 | Cloves | 8.54 | 8.05 | -5.68 |
| | 0307 | Molluscs And Aquatic Invertebrates, Nes | 3.18 | 7.89 | 147.80 |

| Partner State | Hs level | Description of Goods | 2005 | 2006 | % Change |
|------------------|----------|---|--------|--------|----------|
| Kenya | 2 digits | | | | 0.00 |
| | 09 | Coffee, Tea, Maté And Spices. | 691.15 | 799.23 | 15.64 |
| | 06 | Live Trees And Other Plants; Bulbs, Roots And The Like; Cut Flowers And Ornamental Foliage. | 283.60 | 357.74 | 26.14 |
| | 07 | Edible Vegetables And Certain Roots And Tubers. | 189.61 | 213.05 | 12.36 |
| | 24 | Tobacco And Manufactured Tobacco Substitutes. | 68.00 | 111.30 | 63.69 |
| | 72 | Iron And Steel. | 107.07 | 106.39 | -0.64 |
| | 27 | Mineral Fuels, Mineral Oils And Products Of Their Distillation; Bituminous Substances; | 102.30 | 105.02 | 2.66 |
| | 25 | Salt; Sulphur; Earths And Stone; Plastering Materials, Lime And Cement. | 70.06 | 88.36 | 26.12 |
| | 39 | Plastics And Articles Thereof. | 70.92 | 85.21 | 20.14 |
| | 20 | Preparations Of Vegetables, Fruit, Nuts Or Other Parts Of Plants. | 86.50 | 82.35 | -4.80 |
| | 28 | Inorganic Chemicals; Organic Or Inorganic Compounds Of Precious Metals. | 88.94 | 67.82 | -23.75 |
| | 15 | Animal Or Vegetable Fats And Oils And Their Cleavage Products; Prepared Edible Fats; | 51.10 | 61.29 | 19.96 |
| | 03 | Fish And Crustaceans, Molluscs And Other Aquatic Invertebrates. | 60.92 | 55.13 | -9.49 |
| | 17 | Sugars And Sugar Confectionery. | 44.24 | 48.05 | 8.61 |
| | 48 | Paper And Paperboard; Articles Of Paper Pulp, Of Paper Or Of Paperboard. | 36.69 | 42.77 | 16.57 |
| | 34 | Soap, Organic Surface-Active Agents, Washing Preparations, Lubricating Preparations etc | 64.86 | 41.00 | -36.78 |
| | 73 | Articles Of Iron Or Steel. | 26.01 | 40.85 | 57.03 |
| | 30 | Pharmaceutical Products. | 32.91 | 39.43 | 19.78 |
| | 76 | Aluminium And Articles Thereof. | 27.69 | 37.14 | 34.12 |
| | 41 | Raw Hides And Skins (Other Than Furskins) And Leather. | 32.70 | 35.97 | 9.99 |
| | 63 | Other Made Up Textile Articles; Sets; Worn Clothing And Worn Textile Articles; Rags. | 29.24 | 33.12 | 13.25 |
| | 4 digits | | | | 0.00 |
| | 0902 | Tea | 559.72 | 654.53 | 16.94 |
| | 0603 | Cut Flowers And Flower Buds For Ornamental Purposes, Fresh, DriedEtc | 242.25 | 274.71 | 13.40 |
| | 0709 | Other Vegetables, Fresh Or Chilled | 87.77 | 140.60 | 60.19 |

| Table 7f: | Twenty Majo | or EAC Domestic Exports for 2006 compared to 2005 (US\$ million) | | | |
|------------------|-------------|---|-------|-------|----------|
| Partner State | Hs level | Description of Goods | 2005 | 2006 | % Change |
| | 2710 | Petroleum Oils And Oils Obtained From Bituminous Minerals, Other Than Crude | 90.03 | 93.45 | 3.80 |
| | 2402 | Cigars, Cigarillos, Cigarettes, Etc, Of Tobacco Or Tobacco Substitutes | 52.82 | 87.40 | 65.46 |
| | 7210 | Rolled Iron Or Non-Alloy Steel, >=600Mm Wide, Clad, Plated Or Coated | 72.22 | 86.70 | 20.06 |
| | 0708 | Leguminous Vegetables, Shelled Or Unshelled, Fresh Or Chilled | 90.03 | 62.77 | -30.28 |
| | 2836 | Carbonates; Peroxocarbonates; Commercial Ammonium Carbonate | 80.13 | 56.28 | -29.76 |
| | 2523 | Portland Cement, Aluminous Cement, Persulphate Cement, Etc | 38.20 | 55.25 | 44.62 |
| | 3923 | Articles For Conveyance Or Packing Of Goods, Of Plastics | 40.53 | 48.57 | 19.83 |
| | 0304 | Fish Fillets And Other Fish Meat, Fresh, Chilled Or Frozen | 52.82 | 43.36 | -17.91 |
| | 2008 | Fruit, Nuts And Other Parts Of Plants, Otherwise Preserved, Nes | 48.52 | 42.35 | -12.71 |
| | 0602 | Other Live Plants, Cuttings And Slips, Mushroom Spawn | 37.44 | 41.67 | 11.33 |
| | 0604 | Other Parts Of Plants For Omamental Purposes, Fresh, DriedEtc | 3.88 | 41.32 | 964.94 |
| | 1704 | Sugar Confectionery (Incl. White Chocolate), Not Containing Cocoa | 34.41 | 37.30 | 8.40 |
| | 3004 | Medicaments Of Mixed Or Unmixed Products, For Retail Sale | 28.56 | 32.14 | 12.54 |
| | 1517 | Margarine; Edible Preparations Of Animal Or Vegetable Fats Or Oils, Nes | 18.19 | 28.14 | 54.67 |
| | 2005 | Other Vegetables Preserved Other Than By Vinegar, Etc, Not Frozen | 25.68 | 25.61 | -0.29 |
| | 1511 | Palm Oil And Its Fractions Wheather Or Not Refined Not Chemically Modified | 22.71 | 25.04 | 10.28 |

Source: Revenue Authorities and National Statistical Offices of Partner states

| Country of Origin | Country of Destination | HS level | HS description | FOB Valu |
|----------------------|---------------------------|--------------|--|----------|
| Rwanda | Kenya | 2 digits | | |
| | | 09 | Coffee, Tea, Mate And Spices | 23.60 |
| | | 41 | Raw Hides And Skins (Other Than Furskins) And Leather | 1.47 |
| | | 26 | Ores, Slag And Ash | 0.66 |
| | | 03 | Fish & Crustacean, Mollusc & Other Aquatic Invertebrate | 0.06 |
| | | 63 | Other Made Up Textile Articles; Sets; Wom Clothing Etc | 0.05 |
| | | 42 | Articles Of Leather; Saddlery/Harness; Travel Goods Etc | 0.05 |
| | | 87 | Vehicles O/T Railw/Tramw Roll-Stock, Pts & Accessories | 0.04 |
| | | 84 | Nuclear Reactors, Boiliers, Mchy & Mech Appliance; Parts | 0.03 |
| | | 30 | Pharmaceutical Products | 0.03 |
| | | 44 | Wood And Articles Of Wood; Wood Charcoal | 0.02 |
| | | 90 | Optical, Photo, Cine, Meas, Checking, Precision, Etc | 0.01 |
| | | 88 | Aircraft, Spacecraft, And Parts Thereof | 0.01 |
| | | 25 | Salt; Sulphur; Earth & Ston; Plastering Mat; Lime & Cem | 0.00 |
| | | 48 | Paper & Paperboard; Art Of Paper Pulp, Paper/Paperboard | 0.00 |
| | | 97 | Works Of Art, Collectors' Pieces And Antiques | 0.00 |
| | | 94 | Furniture; Bedding, Mattress, Matt Support, Cushion Etc | 0.00 |
| | | 85 | Electrical Mchy Equip Parts Thereof; Sound Recorder Etc | 0.00 |
| | | 4 digits | | |
| | | 0902 | Tea | 23.27 |
| | | 4112 | Leather Further Prepared After Tanning Or Crusting, Of Sheep Or Lamb | 0.46 |
| | | 4103 | Other Raw Hides And Skins, Fresh Or Preserved, Not Tanned, Nes | 0.40 |
| | | 4101 | Raw Hides And Skins Of Bovine Or Equine Animals, Not Tanned | 0.30 |
| | | 0901 | Coffee; Coffee Husks And Skins; Coffee Substitutes Containing Coffee | 0.29 |
| | | 2609 | Tin Ores And Concentrates | 0.25 |
| | | 2620 | Ash And Residues Containing Metals Ormetallic Compounds | 0.25 |
| | | 2611 | Tungsten Ores And Concentrates | 0.16 |
| | | 4102 | Raw Skins Of Sheep Or Lambs, But Not Tanned | 0.08 |
| | | 4105 | Sheep Or Lamb Skin Leather, Without Wool On | 0.07 |
| | | 4113 | Leather Further Prepared After Tanning Or Crusting, Of Other Animals | 0.06 |
| | | 0304 | Fish Fillets And Other Fish Meat, Fresh, Chilled Or Frozen | 0.06 |
| | | 4104 | Leather Of Bovine Or Equine Animals, Without Hair On | 0.06 |
| | | 6309 | Worn Clothing And Other Worn Articles | 0.05 |
| | | 4201 | Saddlery And Harness For Any Animal, Of Any Material | 0.05 |
| | | 0910 | Ginger, Saffron, Turmeric (Curcuma)Curry And Other Spices | 0.04 |
| | | 4106 8716 | Goat Or Kid Skin Leather, Without Hair On Trailers And Semi-Trailers; Other Vehicles, Not Machanically Propelled | 0.03 |
| | | 3004 | Medicaments Of Mixed Or Unmixed Products, For Retail Sale | 0.03 |
| | | 4401 | Fuel Wood, In Logs, Etc; Wood Chips Or Particles; Sawdust, Etc | 0.03 |

| Country of Origin | Country of Destination | HS level | HS description | FOB Valu |
|----------------------|---------------------------|-------------|--|----------|
| <u> </u> | | 87 | Vehicles O/T Railw/Tramw Roll-Stock, Pts & Accessories | 0.01 |
| | | 09 | Coffee, Tea, Mate And Spices | 0.01 |
| | | 63 | Other Made Up Textile Articles; Sets, Worn Clothing Etc | 0.00 |
| | | 72 | Iron And Steel | 0.00 |
| | | 4 digits | | |
| | | 8703 | Motor Cars And Other Motor Vehicles For The Transport Of Persons | 0.01 |
| | | 0901 | Coffee; Coffee Husks And Skins; Coffee Substitutes Containing Coffee | 0.01 |
| | | 6309 | Worn Clothing And Other Worn Articles | 0.00 |
| | | 6305 | Sacks And Bags, Used For Packing Goods | 0.00 |
| | | 7208 | Hot-Rolled Iron Or Non-Alloy Steel, >=600Mm Wide | 0.00 |
| | Uganda | 2 digits | | |
| | | 41 | Raw Hides And Skins (Other Than Furskins) And Leather | 0.13 |
| | | 84 | Nuclear Reactors, Boiliers, Mchy & Mech Appliance; Parts | 0.09 |
| | | 09 | Coffee, Tea, Mate And Spices | 0.09 |
| | | 76 | Aluminium And Articles Thereof | 0.08 |
| | | 54 | Man-Made Filaments | 0.08 |
| | | 52 | Cotton | 0.03 |
| | | 42 | Articles Of Leather; Saddlery/Harness; Travel Goods Etc | 0.03 |
| | | 28 | Inorgn Chem; Compds Of Prec Met, Radioact Elements Etc | 0.02 |
| | | 55 | Man-Made Staple Fibres | 0.02 |
| | | 73 | Articles Of Iron Or Steel | 0.01 |
| | | 27 | Mineral Fuels, Oils & Product Of Their Distillation; Etc | 0.01 |
| | | 87 | Vehicles O/T Railw/Tramw Roll-Stock, Pts & Accessories | 0.01 |
| | | 39 | Plastics And Articles Thereof | 0.01 |
| | | 85 | Electrical Mchy Equip Parts Thereof; Sound Recorder Etc | 0.01 |
| | | 63 | Other Made Up Textile Articles; Sets; Worn Clothing Etc | 0.01 |
| | | 53 | Other Vegetable Textile Fibres; Paper Yarn & Woven Fab | 0.00 |
| | | 72 | Iron And Steel | 0.00 |
| | | 74 | Copper And Articles Thereof | 0.00 |
| | | 22 | Beverages, Spirits And Vinegar | 0.00 |
| | | 70 | Glass And Glassware | 0.00 |
| | | 4 digits | | |
| | | 4101 | Raw Hides And Skins Of Bovine Or Equine Animals, Not Tanned | 0.10 |
| | | 0902 | Tea | 0.09 |
| | | 7606 | Aluminium Plates, Sheets And Strip, >0.2Mm Thick | 0.08 |
| | | 5402 | Synthetic Filament Yam, Nprs (Incl. Synthetic Monofilament) | 0.08 |
| | | 8438 | Machinery, Nes, For The Industrial Preparation Of Food Or Drink | 0.04 |
| | | 4102 | Raw Skins Of Sheep Or Lambs, But Not Tanned | 0.03 |

| Country of Origin | Country of Destination | HS level | HS description | FOB Value |
|----------------------|---------------------------|------------------|--|-----------|
| | | 5209 | Woven Fabrics Of Cotton, With >=85% Cotton, >=200G/M2 | 0.03 |
| | | 8445 | Machines For Preparing Textile Fibres; Spinning Machines, Etc | 0.02 |
| | | 2804 | Hydrogen, Rare Gases And Other Non-Metals | 0.02 |
| | | 8471 | Automatic Data Processing Machines; Magnetic Readers, Nes | 0.02 |
| | | 5513 | Woven Fabrics, <85% Synthetic Staple Fibres, With Cotton, =<170G/M2 | 0.02 |
| | | 2712 | Petroleum Jelly; Paraffin Wax And Other Mineral Waxes, Etc | 0.01 |
| | | 7311 | Containers For Compressed Or Liquefied Gas, Of Iron Or Steel | 0.01 |
| | | 3923 | Articles For The Of Goods, Of Plastics; Stopers, Etc, Of Plastics | 0.01 |
| | | 8413 | Pumps For Liquids; Liquid Elevators | 0.01 |
| | | 6309 | Worn Clothing And Other Worn Articles | 0.01 |
| | | 5212 | Other Woven Fabrics Of Cotton, Nes | 0.01 |
| | | 8703 | Motor Cars And Other Motor Vehicles For The Transport Of Persons | 0.01 |
| | | 7310 | Tanks, Casks, Drums, Cans (Excl. For Gas) Of Iron Or Steel, <300 L | 0.00 |
| Burundi | V | 2 digit | | |
| | Kenya | S | Coffee Tee Mate And Colors | 8.02 |
| | | 09 | Coffee, Tea, Mate And Spices | 2.99 |
| | | 41 | Raw Hides And Skins (Other Than Furskins) And Leather | |
| | | 10 98 | Cereals | 0.03 |
| | | 03 | Fish & Crustoscop, Malluga & Other Aquatic Investobrate | 0.01 |
| | | 62 | Fish & Crustacean, Mollusc & Other Aquatic Invertebrate | 0.01 |
| | | 94 | Art Of Apparel & Clothing Access, Not Knitted/Crocheted | 0.00 |
| | | 79 | Furniture; Bedding, Mattress, Matt Support, Cushion Etc Zinc And Articles Thereof | 0.00 |
| | | | | |
| | | 96 | Miscellaneous Manufactured Articles | 0.00 |
| | | 4 digits | _ | 0.00 |
| | | 0902 | Tea | 7.78 |
| | | 4103 | Other Raw Hides And Skins, Fresh Or Preserved, Not Tanned, Nes | 1.96 |
| | | 4101 | Raw Hides And Skins Of Bovine Or Equine Animals, Not Tanned | 1.01 |
| | | 0901 | Coffee; Coffee Husks And Skins; Coffee Substitutes Containing Coffee | 0.24 |
| | | 1001 | Wheat And Meslin | 0.03 |
| | | 4102 | Raw Skins Of Sheep Or Lambs, But Not Tanned | 0.01 |
| | | 9801 | Line Fieb | 0.01 |
| | | 0301 | Live Fish | 0.01 |
| | | 6210 | Garments, Made Up Of Fabrics Of 56.02, 56.03, 59.03, 59.06 Or 59.07 | 0.00 |
| | | 9403 | Other Furniture And Parts Thereof | 0.00 |
| | | 7902 | Zinc Waste And Scrap | 0.00 |
| | | 4106 | Goat Or Kid Skin Leather, Without Hair On | 0.00 |
| | | 9605 | Travel Sets For Personal Toilet, Sewing Or Shoe Or Clothes Cleaning | 0.00 |
| | | 9404 2 digits | Mattress Supports; Articles Of Bedding, Sprung, Stuffed, Etc | 0.00 |

| Country of Origin | Country of Destination | HS level | HS description | FOB Value |
|----------------------|---------------------------|-------------|--|-----------|
| <u> </u> | Bootmation | 24 | Tobacco And Manufactured Tobacco Substitutes | 2.13 |
| | | 09 | Coffee, Tea, Mate And Spices | 1.12 |
| | | 41 | Raw Hides And Skins (Other Than Furskins) And Leather | 0.04 |
| | | 72 | Iron And Steel | 0.02 |
| | | 08 | Edible Fruit And Nuts; Peel Of Citrus Fruit Or Melons | 0.00 |
| | | 17 | Sugars And Sugar Confectionery | 0.00 |
| | | 4 digits | | 0.00 |
| | | 2402 | Cigars, Cigarillos, Cigarettes, Etc, Of Tobacco Or Tobacco Substitutes | 1.83 |
| | | 0901 | Coffee; Coffee Husks And Skins; Coffee Substitutes Containing Coffee | 1.12 |
| | | 2401 | Unmanufactured Tobacco; Tobacco Refuse | 0.30 |
| | | 4101 | Raw Hides And Skins Of Bovine Or Equine Animals, Not Tanned | 0.04 |
| | | 7204 | Ferrous Waste And Scrap; Remelting Scrap Ingots Of Iron Or Steel | 0.02 |
| | | 0902 | Tea | 0.00 |
| | | 4103 | Other Raw Hides And Skins, Fresh Or Preserved, Not Tanned, Nes | 0.00 |
| | | 0810 | Other Fruit, Fresh, Nes | 0.00 |
| | | 1703 | Molasses Resulting From The Extraction Or Refining Of Sugar | 0.00 |
| | Tanzania | 2 digits | | 0.00 |
| | | 09 | Coffee, Tea, Mate And Spices | 1.51 |
| | | 41 | Raw Hides And Skins (Other Than Furskins) And Leather | 0.11 |
| | | 22 | Beverages, Spirits And Vinegar | 0.03 |
| | | 12 | Oil Seed, Oleagi Fruits; Miscell Grain, Seed, Fruit Etc | 0.02 |
| | | 03 | Fish & Crustacean, Mollusc & Other Aquatic Invertebrate | 0.01 |
| | | 38 | Miscellaneous Chemical Products | 0.00 |
| | | 29 | Organic Chemicals | 0.00 |
| | | 63 | Other Made Up Textile Articles; Sets; Worn Clothing Etc | 0.00 |
| | | 30 | Pharmaceutical Products | 0.00 |
| | | 85 | Electrical Mchy Equip Parts Thereof; Sound Recorder Etc | 0.00 |
| | | 49 | Printed Books, Newspapers, Pictures & Other Product Etc | 0.00 |
| | | 4 digits | | 0.00 |
| | | 0901 | Coffee; Coffee Husks And Skins; Coffee Substitutes Containing Coffee | 1.41 |
| | | 0902 | Tea | 0.10 |
| | | 4101 | Raw Hides And Skins Of Bovine Or Equine Animals, Not Tanned | 0.03 |
| | | 4103 | Other Raw Hides And Skins, Fresh Or Preserved, Not Tanned, Nes | 0.03 |
| | | 2203 | Beer Made From Malt | 0.03 |
| | | 4102 | Raw Skins Of Sheep Or Lambs, But Not Tanned | 0.02 |
| | | 4104 | Leather Of Bovine Or Equine Animals, Without Hair On | 0.02 |
| | | 1207 | Other Oil Seeds And Oleaginous Fruits | 0.02 |
| | | 0301 | Live Fish | 0.01 |
| | | 1211 | Plants And Parts Of Plants, Of A Kind Used In Perfumery, PharmacyEtc | 0.00 |

| Table 7g: Ma | Table 7g: Major Exports of Rwanda and Burundi to EAC countries 2005(US\$ million) | | | | | |
|-------------------|---|-------------|---|-----------|--|--|
| Country of Origin | Country of Destination | HS level | HS description | FOB Value | | |
| | | 3808 | Insecticides, Rodenticides And Similar Products, For Retail Sale | 0.00 | | |
| | | 2921 | Amine-Function Compounds | 0.00 | | |
| | | 6309 | Worn Clothing And Other Worn Articles | 0.00 | | |
| | | 3004 | Medicaments Of Mixed Or Unmixed Products, For Retail Sale | 0.00 | | |
| | | 8510 | Shavers And Hair Clippers With Self-Contained Electric Motor | 0.00 | | |
| | | 8516 | Electric Water And Space Heaters, Hair-Dressing Apparatus, Irons, Etc | 0.00 | | |
| | | 4901 | Printed Books, Brochures, Leaflets And Similar Printed Matter | 0.00 | | |

Source: Revenue Authorities and National Statistical Offices of Rwanda and Burundi

| Country of Origin | Country of Destination | HS level | HS description | FOB Valu |
|----------------------|---------------------------|--------------|--|--------------|
| Rwanda | Kenya | 2 Digit | | |
| | | 09 | Coffee, Tea, Mate And Spices | 25.25 |
| | | 13 | Lac; Gums, Resins & Other Vegetable Saps & Extracts | 1.92 |
| | | 26 | Ores, Slag And Ash | 1.03 |
| | | 41 | Raw Hides And Skins (Other Than Furskins) And Leather | 0.54 |
| | | 87 | Vehicles O/T Railw/Tramw Roll-Stock, Pts & Accessories | 0.10 |
| | | 44 | Wood And Articles Of Wood; Wood Charcoal | 0.05 |
| | | 29 | Organic Chemicals | 0.03 |
| | | 73 | Articles Of Iron Or Steel | 0.02 |
| | | 88 | | 0.02 |
| | | | Aircraft, Spacecraft, And Parts Thereof | |
| | | 85 | Electrical Mchy Equip Parts Thereof; Sound Recorder Etc | 0.00 |
| | | 63 | Other Made Up Textile Articles; Sets; Wom Clothing Etc | 0.00 |
| | | 48 | Paper & Paperboard; Art Of Paper Pulp, Paper/Paperboard | 0.00 |
| | | 84 | Nuclear Reactors, Boiliers, Mchy & Mech Appliance; Parts | 0.00 |
| | | 90 | Optical, Photo, Cine, Meas, Checking, Precision, Etc | 0.00 |
| | | 76 | Aluminium And Articles Thereof | 0.00 |
| | | 49 | Printed Books, Newspapers, Pictures & Other Product Etc | 0.00 |
| | | 07 | Edible Vegetables And Certain Roots And Tubers | 0.00 |
| | | 4 Digit | | |
| | | 0902 | Tea | 24.93 |
| | | 1302 | Vegetable Saps And Extracts Derived From Vegetable Products | 1.92 |
| | | 2610 | Chromium Ores And Concentrates | 0.39 |
| | | 0901 | Coffee; Coffee Husks And Skins; Coffee Substitutes Containing Coffee | 0.32 |
| | | 2620 | Ash And Residues Containing Metals Ormetallic Compounds | 0.25 |
| | | 2609 | Tin Ores And Concentrates | 0.25 |
| | | 4102 | Raw Skins Of Sheep Or Lambs, But Not Tanned | 0.17 |
| | | 4103 | Other Raw Hides And Skins, Fresh Or Preserved, Not Tanned, Nes | 0.16 |
| | | 2617 | Other Ores And Concentrates | 0.14 |
| | | 4101 | Raw Hides And Skins Of Bovine Or Equine Animals, Not Tanned | 0.12 |
| | | 4104 | Leather Of Bovine Or Equine Animals, Without Hair On | 0.09 |
| | | 8707 | Bodies (Incl. Cabs) For The Motorvehicles Of 87.01 To 87.05 | 0.07 |
| | | 4403 | Wood In The Rough Or Roughly Squared | 0.05 |
| | | 2909 | Ethers Ketone Peroxides And Their Halogenated Derivatives | 0.03 |
| | | 8704 | Motor Vehicles For The Transport Of Goods | 0.02 |
| | | 7309 8803 | Reservoirs, Tanks (Excl. For Gas) Of Iron Or Steel, >=300 L Parts Of Goods Of 88.01 Or 88.02 | 0.02 0.01 |
| | | 8517 | Electrical Apparatus For Line Telephony Or Line Telegraphy | 0.00 |
| | | 6309 | Worn Clothing And Other Worn Articles | 0.00 |
| | | 4813 | Cigarette Paper | 0.00 |

| ountry of Origin | Country of Destination | HS level | HS description | FOB Value |
|---------------------|---------------------------|----------|--|-----------|
| <u> </u> | | 26 | Ores, Slag And Ash | 0.23 |
| | | 09 | Coffee, Tea, Mate And Spices | 0.18 |
| | | 20 | Prep Of Vegetable, Fruit, Nuts Or Other Parts Of Plants | 0.02 |
| | | 07 | Edible Vegetables And Certain Roots And Tubers | 0.02 |
| | | 33 | Essential Oils & Resinoids; Perf, Cosmetic/Toilet Prep | 0.02 |
| | | 10 | Cereals | 0.00 |
| | | 72 | Iron And Steel | 0.00 |
| | | 48 | Paper & Paperboard; Art Of Paper Pulp, Paper/Paperboard | 0.00 |
| | | 13 | Lac; Gums, Resins & Other Vegetable Saps & Extracts | 0.00 |
| | | 87 | Vehicles O/T Railw/Tramw Roll-Stock, Pts & Accessories | 0.00 |
| | | 63 | Other Made Up Textile Articles; Sets; Worn Clothing Etc | 0.00 |
| | | 4 Digit | | |
| | | 0901 | Coffee; Coffee Husks And Skins; Coffee Substitutes Containing Coffee | 0.18 |
| | | 2611 | Tungsten Ores And Concentrates | 0.13 |
| | | 2609 | Tin Ores And Concentrates | 0.09 |
| | | 2005 | Other Vegetables Preserved Other Than By Vinegar, Etc, Not Frozen | 0.02 |
| | | 3304 | Beauty, Make-Up, Skin-Care (Incl. Suntan), Manicure Preparations | 0.02 |
| | | 0714 | Roots And Tubers With High Starch Content, Fresh Or Dried | 0.01 |
| | | 0705 | Lettuce And Chicory, Fresh Or Chilled | 0.01 |
| | | 1005 | Maize(Corn) | 0.00 |
| | | 7216 | Angles, Shapes And Sections Of Iron Or Non-Alloy Steel | 0.00 |
| | | 4802 | Uncoated Paper, For Writing In Rolls Or Sheets; Hand-Made Paper | 0.00 |
| | | 1302 | Vegetable Saps And Extracts Derived From Vegetable Products | 0.00 |
| | | 0710 | Vegetables, Frozen | 0.00 |
| | | 8703 | Motor Cars And Other Motor Vehicles For The Transport Of Persons | 0.00 |
| | | 2009 | Fruit Juices (Incl. Grape Must) And Vegetable Juices, Unfermented | 0.00 |
| | | 0701 | Potatoes, Fresh Or Chilled | 0.00 |
| | | 6309 | Worn Clothing And Other Worn Articles | 0.00 |
| | Uganda | 2 Digit | | |
| | | 07 | Edible Vegetables And Certain Roots And Tubers | 0.66 |
| | | 09 | Coffee, Tea, Mate And Spices | 0.25 |
| | | 76 | Aluminium And Articles Thereof | 0.08 |
| | | 84 | Nuclear Reactors, Boiliers, Mchy & Mech Appliance; Parts | 0.08 |
| | | 41 | Raw Hides And Skins (Other Than Furskins) And Leather | 0.06 |
| | | 73 | Articles Of Iron Or Steel | 0.03 |
| | | 44 | Wood And Articles Of Wood; Wood Charcoal | 0.03 |
| | | 85 | Electrical Mchy Equip Parts Thereof; Sound Recorder Etc | 0.01 |
| | | 22 | Beverages, Spirits And Vinegar | 0.01 |
| | | 39 | Plastics And Articles Thereof | 0.01 |

| Country of Origin | Country of Destination | HS level | HS description | FOB Valu |
|----------------------|---------------------------|----------|--|--------------|
| - | | 34 | Soap, Organic Surface-Active Agents, Washing Prep, Etc | 0.01 |
| | | 08 | Edible Fruit And Nuts; Peel Of Citrus Fruit Or Melons | 0.00 |
| | | 27 | Mineral Fuels, Oils & Product Of Their Distillation; Etc | 0.00 |
| | | 87 | Vehicles O/T Railw/Tramw Roll-Stock, Pts & Accessories | 0.00 |
| | | 72 | Iron And Steel | 0.00 |
| | | 25 | Salt; Sulphur; Earth & Ston; Plastering Mat; Lime & Cem | 0.00 |
| | | 33 | Essential Oils & Resinoids; Perf, Cosmetic/Toilet Prep | 0.00 |
| | | 29 | Organic Chemicals | 0.00 |
| | | 40 | Rubber And Articles Thereof | 0.00 |
| | | 63 | Other Made Up Textile Articles; Sets; Worn Clothing Etc | 0.00 |
| | | 4 Digit | Other Wade of Textile Articles, Octo, World Ordining Lite | 0.00 |
| | | 0713 | Dried Leguminous Vegetables, Shelled | 0.66 |
| | | 0902 | Tea | 0.25 |
| | | 7606 | Aluminium Plates, Sheets And Strip, >0.2Mm Thick | 0.07 |
| | | 8438 | Machinery, Nes, For The Industrial Preparation Of Food Or Drink | 0.07 |
| | | 4103 | | 0.03 |
| | | 7311 | Other Raw Hides And Skins, Fresh Or Preserved, Not Tanned, Nes Containers For Compressed Or Liquefied Gas, Of Iron Or Steel | 0.04 |
| | | 4403 | | 0.03 |
| | | 8477 | Wood In The Rough Or Roughly Squared | 0.03 |
| | | | Machinery For Working Rubber/Plastics Or Making Products Thereof, Nes | |
| | | 2203 | Beer Made From Malt | 0.01 |
| | | 4102 | Raw Skins Of Sheep Or Lambs, But Not Tanned | 0.01 |
| | | 8452 | Sewing Machines; Furniture, Bases And Covers; Sewing Machine Needles | 0.01 |
| | | 3923 | Articles For The Of Goods, Of Plastics; Stopers, Etc, Of Plastics | 0.01 |
| | | 7612 | Aluminium Casks, Drums, Cans, Etc, (Excl. For Gas) <300 L | 0.01 |
| | | 8501 | Electric Motors And Generators (Excl. Generating Sets) | 0.01 |
| | | 8515 | Soldering, Brazing, Welding And Hot Metal Spraying Machines/Apparatus | 0.01 |
| | | 3401 | Soap; Organic Surface-Active Products In Bars, Etc; Paper With Soap,Etc | 0.01 |
| | | 0810 | Other Fruit, Fresh, Nes | 0.00 |
| | | 2710 | Petroleum Oils, Etc, (Excl. Crude); Preparations Thereof, Nes | 0.00 |
| | | 8703 | Motor Cars And Other Motor Vehicles For The Transport Of Persons | 0.00 |
| | | 2526 | Natural Steatite, Crude Roughly Trimmed Or Merely Cut; Talc | 0.00 |
| urundi | Kenya | 2 digit | | |
| | | 09 | Coffee, Tea, Mate And Spices | 2.38 |
| | | 41 | Raw Hides And Skins (Other Than Furskins) And Leather | 1.27 |
| | | 10 | Cereals | 0.03 |
| | | 03 | Fish & Crustacean, Mollusc & Other Aquatic Invertebrate | 0.01 |
| | | 62 94 | Art Of Apparel & Clothing Access, Not Knitted/Crocheted Furniture; Bedding, Mattress, Matt Support, Cushion Etc | 0.00 0.00 |
| | | 79 | Zinc And Articles Thereof | 0.00 |
| | 1 | 96 | Miscellaneous Manufactured Articles | 0.00 |

| Table 7h: N | lajor Exports | of Rwanda a | and Burundi to EAC countries 2006,(US\$ million) | |
|----------------------|---------------------------|----------------------------|--|----------------------|
| Country of Origin | Country of Destination | HS level | HS description | FOB Value |
| | | 4 digits | | |
| | | 0902 | Tea | 2.37 |
| | | 4103 | Other Raw Hides And Skins, Fresh Or Preserved, Not Tanned, Nes | 1.05 |
| | | 4101 1001 | Raw Hides And Skins Of Bovine Or Equine Animals, Not Tanned Wheat And Meslin | 0.21 0.03 |
| | | 4102 | Raw Skins Of Sheep Or Lambs, But Not Tanned | 0.02 |
| | | 0901 | Coffee; Coffee Husks And Skins; Coffee Substitutes Containing Coffee | 0.01 |
| | | 0301 6210 | Live Fish Garments, Made Up Of Fabrics Of 56.02, 56.03, 59.03, 59.06 Or 59.07 | 0.01 0.00 |
| | | 9403 | Garments, Made Up Of Fabrics Of 56.02, 56.03, 59.03, 59.06 Or 59.07 | 0.00 |
| | | 7902 | Zinc Waste And Scrap | 0.00 |
| | | 4106 | Goat Or Kid Skin Leather, Without Hair On | 0.00 |
| | | 9605 | Travel Sets For Personal Toilet, Sewing Or Shoe Or Clothes Cleaning | 0.00 |
| | | 9404 | Mattress Supports; Articles Of Bedding, Sprung, Stuffed, Etc | 0.00 |
| | Uganda | 2 digits | J. Sandara Spring Sprin | |
| | Ogunda | 24 | Tobacco And Manufactured Tobacco Substitutes | 1.11 |
| | | 09 | Coffee, Tea, Mate And Spices | 0.33 |
| | | 41 | Raw Hides And Skins (Other Than Furskins) And Leather | 0.00 |
| | | 72 | Iron And Steel | 0.00 |
| | | 4 digits | | |
| | | 2402 | Cigars, Cigarillos, Cigarettes, Etc, Of Tobacco Or Tobacco Substitutes | 0.80 |
| | | 0901 | Coffee; Coffee Husks And Skins; Coffee Substitutes Containing Coffee | 0.33 |
| | | 2401 | Unmanufactured Tobacco; Tobacco Refuse | 0.31 |
| | | 4103 | Other Raw Hides And Skins, Fresh Or Preserved, Not Tanned, Nes | 0.00 |
| | | 4101 | Raw Hides And Skins Of Bovine Or Equine Animals, Not Tanned | 0.00 |
| | | 7204 | Ferrous Products From Iron Ore, Etc, 99.94% Pure Iron, In Lumps | 0.00 |
| | Tanzania | 2 digits 09 12 38 | Coffee, Tea, Mate And Spices Oil Seed, Oleagi Fruits; Miscell Grain, Seed, Fruit Etc Miscellaneous Chemical Products | 1.24 0.00 0.00 |
| | | 29 | Organic Chemicals | 0.00 |
| | | 4 digits 0901 | Coffee; Coffee Husks And Skins; Coffee Substitutes Containing Coffee | 1.24 |
| | | 0902 | Coffee; Coffee Husks And Skins; Coffee Substitutes Containing Coffee | 0.00 |
| | | 1211 | Plants And Parts Of Plants, Of A Kind Used In Perfumery, PharmacyEtc | 0.00 |
| | | 3808 | Insecticides, Rodenticides And Similar Products, For Retail Sale | 0.00 |
| | | 2921 | Amine-Function Compounds | 0.00 |

Source: Revenue Authorities and National Statistical offices of Rwanda and Burundi

| Country of Origin | HS level | HS Description | CIF values |
|----------------------|--------------|--|------------|
| Rwanda | 2 digits | | |
| | 09 | Coffee, Tea, Mate And Spices | 53.9 |
| | 26 | Ores, Slag And Ash | 51.4 |
| | 63 | Other Made Up Textile Articles; Sets; Worn Clothing Etc | 9.5 |
| | 41 | Raw Hides And Skins (Other Than Furskins) And Leather | 5.3 |
| | 06 | Live Tree & Other Plant; Bulb, Root; Cut Flowers Etc | 4.4 |
| | 97 | Works Of Art, Collectors' Pieces And Antiques | 2.6 |
| | 85 | Electrical Mchy Equip Parts Thereof; Sound Recorder Etc | 2.4 |
| | 07 | Edible Vegetables And Certain Roots And Tubers | 2.1 |
| | 84 | Nuclear Reactors, Boiliers, Mchy & Mech Appliance; Parts | 2.1 |
| | 33 | Essential Oils & Resinoids; Perf, Cosmetic/Toilet Prep | 1.8 |
| | 08 | Edible Fruit And Nuts; Peel Of Citrus Fruit Or Melons | 1.6 |
| | 49 | Printed Books, Newspapers, Pictures & Other Product Etc | 1.3 |
| | 76 | Aluminium And Articles Thereof | 1.1 |
| | 22 | Beverages, Spirits And Vinegar | 1.1 |
| | 44 | Wood And Articles Of Wood; Wood Charcoal | 1.1 |
| | 90 | Optical, Photo, Cine, Meas, Checking, Precision, Etc | 0.9 |
| | 87 | Vehicles O/T Railw/Tramw Roll-Stock, Pts & Accessories | 0.9 |
| | 39 | Plastics And Articles Thereof | 0.6 |
| | 94 | Furniture; Bedding, Mattress, Matt Support, Cushion Etc | 0.5 |
| | 25 | Salt; Sulphur; Earth & Ston; Plastering Mat; Lime & Cem | 0.4 |
| | 4 digit | | |
| | 2609 | Tin Ores And Concentrates | 47.3 |
| | 0901 | Coffee; Coffee Husks And Skins; Coffee Substitutes Containing Coffee | 32.9 |
| | 0902 | Tea | 20.9 |
| | 6309 | Worn Clothing And Other Worn Articles | 9.3 |
| | 0603 | Cut Flowers And Flower Buds For Ornamental Purposes, Fresh, DriedEtc | 4.1 |
| | 2615 | Niobium, Tantalum, Vanadium Or Zirconium Ores And Concentrates | 2.2 |
| | 4101 | Raw Hides And Skins Of Bovine Or Equine Animals, Not Tanned | 1.9 |
| | 3304 | Beauty, Make-Up, Skin-Care (Incl. Suntan), Manicure Preparations | 1.6 |
| | 9703 | Original Sculptures And Statuary, In Any Material | 1.4 |
| | 0708 | Leguminous Vegetables, Shelled Or Unshelled, Fresh Or Chilled | 1.2 |
| | 4103 | Other Raw Hides And Skins, Fresh Or Preserved, Not Tanned, Nes | 1.2 |
| | 4901 | Printed Books, Brochures, Leaflets And Similar Printed Matter | 1.1 |
| | 7615 | Table, Kitchen, Household And Sanitary Articles Of Aluminium | 1.0 |
| | 4112 | Leather Further Prepared After Tanning Or Crusting, Of Sheep Or Lamb | 0.9 |
| | 8471 | Automatic Data Processing Machines; Magnetic Readers, Nes | 0.9 |
| | 8517 4102 | Electrical Apparatus For Line Telephony Or Line Telegraphy Raw Skins Of Sheep Or Lambs, But Not Tanned | 3.0 3.0 |
| | 0810 | Other Fruit, Fresh, Nes | 0.0 |
| | 9701 | Paintings, Drawings, Pastels, Collages, Etc, Done Entirely By Hand | 0.7 |
| | 2611 | Tungsten Ores And Concentrates | 0. |

| Country of Origin | HS level | HS Description | CIF values |
|----------------------|----------|--|------------|
| Burundi | 2 digits | | |
| | 09 | Coffee, Tea, Mate And Spices | 49.14 |
| | 52 | Cotton | 1.95 |
| | 22 | Beverages, Spirits And Vinegar | 1.32 |
| | 24 | Tobacco And Manufactured Tobacco Substitutes | 1.15 |
| | 17 | Sugars And Sugar Confectionery | 0.90 |
| | 26 | Soap, Organic Surface-Active Agents, Washing Prep, Etc | 0.68 |
| | 41 | Raw Hides And Skins (Other Than Furskins) And Leather | 0.42 |
| | 25 | Ores, Slag And Ash | 0.27 |
| | 03 | Fish & Crustacean, Mollusc & Other Aquatic Invertebrate | 0.15 |
| | 06 | Live Tree & Other Plant; Bulb, Root; Cut Flowers Etc | 0.15 |
| | 12 | Oil Seed, Oleagi Fruits; Miscell Grain, Seed, Fruit Etc | 0.15 |
| | 34 | Raw Hides And Skins (Other Than Furskins) And Leather | 0.04 |
| | 07 | Edible Vegetables And Certain Roots And Tubers | 0.03 |
| | 15 | Animal/Veg Fats & Oils & Their Cleavage Products; Etc | 0.00 |
| | 70 | Glass And Glassware | 0.00 |
| | 4 digits | | |
| | 0 901 | Coffee; Coffee Husks And Skins; Coffee Substitutes Containing Coffee | 40.30 |
| | 0 902 | Tea | 8.84 |
| | 5201 | Cotton, Not Carded Or Combed | 1.77 |
| | 2203 | Mushrooms And Truffles, Preserved Other Than By Vinegar Or Acetic Acid | 1.32 |
| | 1702 | Other Sugars In Solid Form; Sugar Syrups; Artificial Honey And Caramel | 0.90 |
| | 2402 | Cigars, Cigarillos, Cigarettes, Etc, Of Tobacco Or Tobacco Substitutes | 0.80 |
| | 4101 | Raw Hides And Skins Of Bovine Or Equine Animals, Not Tanned | 0.42 |
| | 2401 | Unmanufactured Tobacco; Tobacco Refuse | 0.34 |
| | 2617 | Other Ores And Concentrates | 0.27 |
| | 2609 | Tin Ores And Concentrates | 0.18 |
| | 5208 | Woven Fabrics Of Cotton, With >=85% Cotton, But <200G/M2 | 0.18 |
| | 0 301 | Live Fish | 0.15 |
| | 0 603 | Cut Flowers And Flower Buds For Ornamental Purposes, Fresh, DriedEtc | 0.15 |
| | 1211 | Plants And Parts Of Plants, Of A Kind Used In Perfumery, PharmacyEtc | 0.15 |
| | 2615 | Niobium, Tantalum, Vanadium Or Zirconium Ores And Concentrates | 0.11 |
| | 2620 | Ash And Residues Containing Metals Ormetallic Compounds | 0.07 |
| | 2611 | Tungsten Ores And Concentrates | 0.06 |
| | 3401 | Soap; Organic Surface-Active Products In Bars, Etc; Paper With Soap, Etc | 0.04 |
| | 1511 | Palm Oil And Its Fractions | 0.00 |
| | 7010 | Carboys, Bottles, Flasks Ampoules, Etc; Stoppers, Lids, Of Glass | 0.00 |

Source: Ministry of Finance of Burundi and Rwanda Revenue Authority

| Table 7j: | Twenty Ma | ajor Exports of Rwanda and Burundi for 2006 (Value in US\$ mil | lions) |
|-------------------|----------------------|--|----------------------|
| Country of Origin | HS level | HS Description | CIF values |
| Rwanda | 2 digits | | |
| | 09 | Coffee, Tea, Mate And Spices | 73.77 |
| | 26 | Ores, Slag And Ash | 38.57 |
| | 41 | Raw Hides And Skins (Other Than Furskins) And Leather | 1.99 |
| | 13 | Lac; Gums, Resins & Other Vegetable Saps & Extracts | 1.92 |
| | 07 | Edible Vegetables And Certain Roots And Tubers | 1.05 |
| | 88 | Aircraft, Spacecraft, And Parts Thereof | 0.64 |
| | 84 | Nuclear Reactors, Boiliers, Mchy & Mech Appliance; Parts | 0.59 |
| | 33 | Essential Oils & Resinoids; Perf, Cosmetic/Toilet Prep | 0.58 |
| | 85 | Electrical Mchy Equip Parts Thereof; Sound Recorder Etc | 0.50 |
| | 63 | Other Made Up Textile Articles; Sets; Worn Clothing Etc | 0.34 |
| | 87 | Vehicles O/T Railw/Tramw Roll-Stock, Pts & Accessories | 0.28 |
| | 10 | Cereals | 0.22 |
| | 97 | Works Of Art, Collectors' Pieces And Antiques | 0.20 |
| | 06 | Live Tree & Other Plant; Bulb, Root; Cut Flowers Etc | 0.18 |
| | 39 | Plastics And Articles Thereof | 0.18 |
| | 12 | Oil Seed, Oleagi Fruits; Miscell Grain, Seed, Fruit Etc | 0.17 |
| | 76 | Aluminium And Articles Thereof | 0.15 |
| | 90 | Optical, Photo, Cine, Meas, Checking, Precision, Etc | 0.15 |
| | 73 | Articles Of Iron Or Steel | 0.14 |
| | 46 | Manufactures Of Straw, Esparto/Other Plaiting Mat; Etc | 0.10 |
| | 4 digit | | |
| | 0901 | Coffee; Coffee Husks And Skins; Coffee Substitutes Containing Coffee | 48.35 |
| | 0902 | Tea | 25.40 |
| | 2609 | Tin Ores And Concentrates | 17.27 |
| | 2615 | Niobium, Tantalum, Vanadium Or Zirconium Ores And Concentrates | 10.46 |
| | 2611 1302 4102 | Tungsten Ores And Concentrates Vegetable Saps And Extracts Derived From Vegetable Products Raw Skins Of Sheep Or Lambs, But Not Tanned | 8.09 1.92 1.38 |
| | 0713 2617 | Dried Leguminous Vegetables, Shelled Other Ores And Concentrates | 1.01 1.00 |
| | 2610 | Chromium Ores And Concentrates | 0.94 |
| | 8803 | Parts Of Goods Of 88.01 Or 88.02 | 0.64 |
| | 3304 | Beauty, Make-Up, Skin-Care (Incl. Suntan), Manicure Preparations | 0.47 |
| | 8517 | Electrical Apparatus For Line Telephony Or Line Telegraphy | 0.43 |

| Table 7j: | Twenty Maj | jor Exports of Rwanda and Burundi for 2006 (Value in US\$ mill | ions) |
|-------------------|--------------|---|--------------|
| Country of Origin | HS level | HS Description | CIF values |
| | 6309 | Worn Clothing And Other Worn Articles | 0.33 |
| | 4101 | Raw Hides And Skins Of Bovine Or Equine Animals, Not Tanned | 0.32 |
| | 2619 | Slag, Dross, Etc, From The Manufacture Of Iron Or Steel | 0.30 |
| | 2620 | Ash And Residues Containing Metals Ormetallic Compounds | 0.25 |
| | 8474 | Machinery For Sorting, Agglomerating Earth, Stone, Ores, Etc | 0.25 |
| | 2613 | Molybdenum Ores And Concentrates | 0.22 |
| | 4103 | Other Raw Hides And Skins, Fresh Or Preserved, Not Tanned, Nes | 0.20 |
| Burundi | 2 digits | | |
| | 09 | Coffee, Tea, Mate And Spices | 49.64 |
| | 26 | Soap, Organic Surface-Active Agents, Washing Prep, Etc | 2.70 |
| | 41 | Raw Hides And Skins (Other Than Furskins) And Leather | 1.53 |
| | 52 | Cotton | 1.32 |
| | 24 | Tobacco And Manufactured Tobacco Substitutes | 1.10 |
| | 22 | Beverages, Spirits And Vinegar | 0.59 |
| | 17 | Sugars And Sugar Confectionery | 0.45 |
| | 06 | Live Tree & Other Plant; Bulb, Root; Cut Flowers Etc | 0.27 |
| | 03 | Fish & Crustacean, Mollusc & Other Aquatic Invertebrate | 0.19 |
| | 25 | Ores, Slag And Ash | 0.18 |
| | 12 | Oil Seed, Oleagi Fruits; Miscell Grain, Seed, Fruit Etc | 0.12 |
| | 34 | Raw Hides And Skins (Other Than Furskins) And Leather | 0.07 |
| | 70 | Glass And Glassware | 0.02 |
| | 15 | Animal/Veg Fats & Oils & Their Cleavage Products; Etc | 0.02 |
| | 07 | Edible Vegetables And Certain Roots And Tubers | 0.01 |
| | 4 digits | | 00.00 |
| | 0 901 | Coffee; Coffee Husks And Skins; Coffee Substitutes Containing Coffee | 39.69 |
| | 0 902 | Tea | 9.95 |
| | 4101 | Raw Hides And Skins Of Bovine Or Equine Animals, Not Tanned | 1.53 |
| | 2617 5201 | Other Ores And Concentrates Cotton, Not Carded Or Combad | 1.45 1.18 |
| | 2402 | Cotton, Not Carded Or Combed Cigars, Cigarillos, Cigarettes, Etc, Of Tobacco Or Tobacco Substitutes | 0.78 |
| | 2620 | Ash And Residues Containing Metals Ormetallic Compounds | 0.78 |
| | 2203 1702 | Mushrooms And Truffles, Preserved Other Than By Vinegar Or Acetic Acid Other Sugars In Solid Form; Sugar Syrups; Artificial Honey And Caramel | 0.59 0.50 |
| | 2611 | Tungsten Ores And Concentrates | 0.44 |
| | 2401 | Unmanufactured Tobacco; Tobacco Refuse | 0.31 |
| | 0 603 | Cut Flowers And Flower Buds For Ornamental Purposes, Fresh, DriedEtc | 0.27 |

| Table 7j: | Twenty Ma | jor Exports of Rwanda and Burundi for 2006 (Value in US\$ milli | ions) |
|-------------------|-----------|---|------------|
| Country of Origin | HS level | HS Description | CIF values |
| | 2609 | Tin Ores And Concentrates | 0.25 |
| | 0 301 | Live Fish | 0.19 |
| | 2615 | Niobium, Tantalum, Vanadium Or Zirconium Ores And Concentrates | 0.18 |
| | 5208 | Woven Fabrics Of Cotton, With >=85% Cotton, But <200G/M2 | 0.14 |
| | 1211 | Plants And Parts Of Plants, Of A Kind Used In Perfumery, PharmacyEtc | 0.12 |
| | 3401 | Soap; Organic Surface-Active Products In Bars, Etc; Paper With Soap,Etc | 0.07 |
| | 7010 | Carboys, Bottles, Flasks Ampoules, Etc; Stoppers, Lids, Of Glass | 0.02 |
| | 1511 | Palm Oil And Its Fractions | 0.02 |

Source: Ministry of Finance of Burundi and Rwanda Revenue Authority

| Table 7k: Twer | nty Major Exp | ports of Rwanda and Burundi for 2006 compared to 2005 (Value in US\$ millions) | T | . | |
|----------------------|---------------|---|--------------|--------------|-------------|
| Country of Origin | HS level | HS Description | 2005 | 2006 | % change |
| Rwanda | 2 digits | | | | |
| | 09 | Coffee, Tea, Mate And Spices | 53.91 | 73.77 | 36.84 |
| | 26 | Ores, Slag And Ash | 51.40 | 38.57 | (24.96) |
| | 41 | Raw Hides And Skins (Other Than Furskins) And Leather | 5.32 | 1.99 | (62.60) |
| | 13 | Lac; Gums, Resins & Other Vegetable Saps & Extracts | 0.00 | 1.92 | - |
| | 07 | Edible Vegetables And Certain Roots And Tubers | 2.19 | 1.05 | (52.06) |
| | 88 | Aircraft, Spacecraft, And Parts Thereof | 0.24 | 0.64 | 172.19 |
| | 84 | Nuclear Reactors, Boiliers, Mchy & Mech Appliance; Parts | 2.15 | 0.59 | (72.38) |
| | 33 | Essential Oils & Resinoids; Perf, Cosmetic/Toilet Prep | 1.85 | 0.58 | (68.72) |
| | 85 | Electrical Mchy Equip Parts Thereof; Sound Recorder Etc | 2.44 | 0.50 | (79.55) |
| | 63 | Other Made Up Textile Articles; Sets; Worn Clothing Etc | 9.56 | 0.34 | (96.41) |
| | 87 | Vehicles O/T Railw/Tramw Roll-Stock, Pts & Accessories | 0.93 | 0.28 | (70.11) |
| | 10 | Cereals | 0.08 | 0.22 | 174.83 |
| | 97 | Works Of Art, Collectors' Pieces And Antiques | 2.65 | 0.20 | (92.28) |
| | 06 | Live Tree & Other Plant; Bulb, Root; Cut Flowers Etc | 4.42 | 0.18 | (95.92) |
| | 39 | Plastics And Articles Thereof | 0.63 | 0.18 | (71.27) |
| | 12 | Oil Seed, Oleagi Fruits; Miscell Grain, Seed, Fruit Etc | 0.02 | 0.17 | 762.41 |
| | 76 | Aluminium And Articles Thereof | 1.15 | 0.15 | (86.56) |
| | 90 | Optical, Photo, Cine, Meas, Checking, Precision, Etc | 0.94 | 0.15 | (84.20) |
| | 73 | Articles Of Iron Or Steel | 0.44 | 0.14 | (69.08) |
| | 46 | Manufactures Of Straw, Esparto/Other Plaiting Mat; Etc | 0.03 | 0.10 | 273.79 |
| | 4 digits | | | | - |
| | 0901 | Coffee; Coffee Husks And Skins; Coffee Substitutes Containing Coffee | 32.91 | 48.35 | 46.94 |
| | 0902 | Tea | 20.94 | 25.40 | 21.30 |
| | 2609 | Tin Ores And Concentrates | 47.32 | 17.27 | (63.51) |
| | 2615 | Niobium, Tantalum, Vanadium Or Zirconium Ores And Concentrates | 2.22 | 10.46 | 370.67 |
| | 2611 | Tungsten Ores And Concentrates | 0.77 | 8.09 | 953.58 |
| | 1302 | Vegetable Saps And Extracts Derived From Vegetable Products | 0.00 | 1.92 | - |
| | 4102 | Raw Skins Of Sheep Or Lambs, But Not Tanned | 0.86 | 1.38 | 60.90 |
| | 0713 | Dried Leguminous Vegetables, Shelled | 0.36 | 1.01 | 183.86 |
| | 2617 | Other Ores And Concentrates | 0.19 | 1.00 | 424.18 |
| | 2610 | Chromium Ores And Concentrates | 0.00 | 0.94 | - |
| | 8803 | Parts Of Goods Of 88.01 Or 88.02 | 0.24 | 0.64 | 172.19 |
| | 3304 | Beauty, Make-Up, Skin-Care (Incl. Suntan), Manicure Preparations | 1.64 | 0.47 | (71.56) |
| | 8517 | Electrical Apparatus For Line Telephony Or Line Telegraphy | 0.88 | 0.43 | (51.73) |
| | 6309 | Worn Clothing And Other Worn Articles | 9.38 | 0.33 | (96.47) |
| | 4101 | Raw Hides And Skins Of Bovine Or Equine Animals, Not Tanned | 1.98 | 0.32 | (84.10) |
| | 2619 | Slag, Dross, Etc, From The Manufacture Of Iron Or Steel | 0.00 | 0.30 | - |
| | 2620 8474 | Ash And Residues Containing Metals Ormetallic Compounds Machinery For Sorting, Agglomerating Earth, Stone, Ores, Etc | 0.49 0.00 | 0.25 0.25 | (49.34) |
| | 2613 | Molybdenum Ores And Concentrates | 0.00 | 0.23 | 418.51 |
| | 4103 | Other Raw Hides And Skins, Fresh Or Preserved, Not Tanned, Nes | 1.21 | 0.20 | (83.17) |
| Burundi | 2 digits | | | | - |
| | 12 | Oil Seed, Oleagi Fruits; Miscell Grain, Seed, Fruit Etc | 0.15 | 0.12 | (21.56) |
| | 15 | Animal/Veg Fats & Oils & Their Cleavage Products; Etc | 0.00 | 0.02 | 18,750.89 |
| | 17 | Sugars And Sugar Confectionery | 0.90 | 0.45 | (49.49) |

| Country of Origin | HS level | HS Description | 2005 | 2006 | % change |
|----------------------|----------------|--|-------|-------|-------------|
| | 22 | Beverages, Spirits And Vinegar | 1.32 | 0.59 | (55.72 |
| | 24 | Tobacco And Manufactured Tobacco Substitutes | 1.15 | 1.10 | (4.22 |
| | 25 | Ores, Slag And Ash | 0.27 | 0.18 | (31.83 |
| | 26 | Soap, Organic Surface-Active Agents, Washing Prep, Etc | 0.68 | 2.70 | 294.1 |
| | 34 | Raw Hides And Skins (Other Than Furskins) And Leather | 0.04 | 0.07 | 84.1 |
| | 41 | Raw Hides And Skins (Other Than Furskins) And Leather | 0.42 | 1.53 | 260.7 |
| | 52 | Cotton | 1.95 | 1.32 | (32.4 |
| | 70 | Glass And Glassware | 0.00 | 0.02 | |
| | 03 | Fish & Crustacean, Mollusc & Other Aquatic Invertebrate | 0.15 | 0.19 | 19.6 |
| | 06 | Live Tree & Other Plant; Bulb, Root; Cut Flowers Etc | 0.15 | 0.27 | 75.1 |
| | 07 | Edible Vegetables And Certain Roots And Tubers | 0.03 | 0.01 | (75.3 |
| | 09 | Coffee, Tea, Mate And Spices | 49.14 | 49.64 | 1.0 |
| | 4 digits level | | | | |
| | 1211 | Plants And Parts Of Plants, Of A Kind Used In Perfumery, PharmacyEtc | 0.15 | 0.12 | (21.5 |
| | 1511 | Palm Oil And Its Fractions | 0.00 | 0.02 | 18,750.8 |
| | 1702 | Other Sugars In Solid Form; Sugar Syrups; Artificial Honey And Caramel | 0.90 | 0.50 | (44.2 |
| | 2203 | Mushrooms And Truffles, Preserved Other Than By Vinegar Or Acetic Acid | 1.32 | 0.59 | (55.7 |
| | 2401 | Unmanufactured Tobacco; Tobacco Refuse | 0.34 | 0.31 | (8.2 |
| | 2402 | Cigars, Cigarillos, Cigarettes, Etc, Of Tobacco Or Tobacco Substitutes | 0.80 | 0.78 | (2.5 |
| | 2609 | Tin Ores And Concentrates | 0.18 | 0.25 | 39. |
| | 2611 | Tungsten Ores And Concentrates | 0.06 | 0.44 | 586.4 |
| | 2615 | Niobium, Tantalum, Vanadium Or Zirconium Ores And Concentrates | 0.11 | 0.18 | 58.9 |
| | 2617 | Other Ores And Concentrates | 0.27 | 1.45 | 432.0 |
| | 2620 | Ash And Residues Containing Metals Ormetallic Compounds | 0.07 | 0.61 | 767.2 |
| | 3401 | Soap; Organic Surface-Active Products In Bars, Etc; Paper With Soap, Etc | 0.04 | 0.07 | 84. |
| | 4101 | Raw Hides And Skins Of Bovine Or Equine Animals, Not Tanned | 0.42 | 1.53 | 260. |
| | 5201 | Cotton, Not Carded Or Combed | 1.77 | 1.18 | (33.6 |
| | 5208 | Woven Fabrics Of Cotton, With >=85% Cotton, But <200G/M2 | 0.18 | 0.14 | (20.1 |
| | 7010 | Carboys, Bottles, Flasks Ampoules, Etc; Stoppers, Lids, Of Glass | 0.00 | 0.02 | |
| | 0 301 | Live Fish | 0.15 | 0.19 | 19. |
| | 0 603 | Cut Flowers And Flower Buds For Ornamental Purposes, Fresh, DriedEtc | 0.15 | 0.27 | 75. |
| | 0 901 | Coffee; Coffee Husks And Skins; Coffee Substitutes Containing Coffee | 40.30 | 39.69 | (1.5 |
| | 0 902 | Tea | 8.84 | 9.95 | 12. |

Source: Ministry of Finance of Burundi and Rwanda Revenue Authority

| Partner state | Country of Destination | HS level | Description of Goods | FOB values |
|------------------|---------------------------|----------|---|---------------|
| ganda | Kenya | 2 digits | Description of Goods | values |
| | Renya | 87 | Vehicles O/T Railw/Tramw Roll-Stock, Pts & Accessories | 2.38 |
| | | 84 | Nuclear Reactors, Boiliers, Mchy & Mech Appliance; Parts | 1.86 |
| | | 39 | Plastics And Articles Thereof | 0.82 |
| | | 63 | Other Made Up Textile Articles; Sets; Wom Clothing Etc | 0.52 |
| | | 85 | Electrical Mchy Equip Parts Thereof; Sound Recorder Etc | 0.37 |
| | | 29 | Organic Chemicals | 0.34 |
| | | 73 | Articles Of Iron Or Steel | 0.17 |
| | | 40 | Rubber And Articles Thereof | 0.13 |
| | | 83 | Miscellaneous Articles Of Basee Metal | 0.09 |
| | | 36 | Explosives; Pyrotechnic Prod; Matches; Pyrop Alloy; Etc | 0.08 |
| | | 94 | Furniture; Bedding, Mattress, Matt Support, Cushion Etc | 0.08 |
| | | 34 | Soap, Organic Surface-Active Agents, Washing Prep, Etc | 0.07 |
| | | 28 | Inorgn Chem; Compds Of Prec Met, Radioact Elements Etc | 0.07 |
| | | 32 | Tanning/Dyeing Extract; Tannins & Derivs; Pigm Etc | 0.07 |
| | | 86 | Railw/Tramw Locom, Rolling-Stock & Parts Thereof; Etc | 0.06 |
| | | 90 | Optical, Photo, Cine, Meas, Checking, Precision, Etc | 0.05 |
| | | 30 | Pharmaceutical Products | 0.05 |
| | | 88 | Aircraft, Spacecraft, And Parts Thereof | 0.05 |
| | | 38 | Miscellaneous Chemical Products | 0.04 |
| | | 24 | Tobacco And Manufactured Tobacco Substitutes | 0.04 |
| | | 4 digits | Todado 7 Ha Manadada 199ado Caballado | 0.01 |
| | | 8703 | Motor Cars And Other Motor Vehicles For The Transport Of Persons | 1.01 |
| | | 3907 | Polyethers And Epoxide Resins; Polyesters, In Primary Forms | 0.73 |
| | | 8704 | Motor Vehicles For The Transport Of Goods | 0.63 |
| | | 6309 | Worn Clothing And Other Worn Articles | 0.52 |
| | | 8429 | Self-Propelled Bulldozers, Angledozers, Graders, Levellers, Etc | 0.48 |
| | | 8447 | Knitting Machines, Stitch-Bonding Machines And Those For Making Lace | 0.40 |
| | | 8701 | Tractors (Excl. Tractors Of 87.09) | 0.33 |
| | | 8702 | Public-Transport Type Passenger Motor Vehicles | 0.28 |
| | | 2929 | Compounds With Other Nitrogen Function | 0.23 |
| | | 8453 | Machinery For Preparing Leather, For Making/Repairing Footware | 0.20 |
| | | 7323 | Table, Kitchen Or Household Articles And Parts Thereof Of Iron Or Steel | 0.20 |
| | | 8414 | Air/Vacuum Pumps, Air/Gas Compressors And Fans;Hoods With A Fan | 0.15 |
| | | 8528 | Television Receivers (Incl. Video Monitors And Video Projectors) | 0.13 |
| | | 8477 | Machinery For Working Rubber/Plastics Or Making Products Thereof,Nes | 0.13 |
| | | 4011 | New Pneumatic Tyres, Of Rubber | 0.11 |
| | | 8502 | Electric Generating Sets And Rotary Converters | 0.10 |

| artner state | Country of Destination | HS level | Description of Goods | FOB values |
|-----------------|---------------------------|----------|---|---------------|
| | | 2915 | Saturated Acyclic Monocarboxylic Acids And Their Derivatives | 0.08 |
| | | 8309 | Stoppers, Caps And Lids, Capsules For Bottles Of Base Metal | 0.08 |
| | | 8466 | Parts And Accessories For Machines Of 84.56 To 84.65; Tool Holders | 0.07 |
| | | 3401 | Soap; Organic Surface-Active Products In Bars, Etc; Paper With Soap,Etc | 0.07 |
| | Tanzania | 2 digits | | |
| | | 84 | Nuclear Reactors, Boiliers, Mchy & Mech Appliance; Parts | 1.06 |
| | | 87 | Vehicles O/T Railw/Tramw Roll-Stock, Pts & Accessories | 0.74 |
| | | 85 | Electrical Mchy Equip Parts Thereof; Sound Recorder Etc | 0.26 |
| | | 36 | Explosives; Pyrotechnic Prod; Matches; Pyrop Alloy; Etc | 0.19 |
| | | 63 | Other Made Up Textile Articles; Sets; Worn Clothing Etc | 0.10 |
| | | 70 | Glass And Glassware | 0.07 |
| | | 90 | Optical, Photo, Cine, Meas, Checking, Precision, Etc | 0.04 |
| | | 42 | Articles Of Leather; Saddlery/Harness; Travel Goods Etc | 0.02 |
| | | 64 | Footwear, Gaiters And The Like; Parts Of Such Articles | 0.02 |
| | | 82 | Tool, Implement, Cutlery, Spoon & Fork, Of Base Met Etc | 0.02 |
| | | 49 | Printed Books, Newspapers, Pictures & Other Product Etc | 0.01 |
| | | 27 | Mineral Fuels, Oils & Product Of Their Distillation; Etc | 0.01 |
| | | 38 | Miscellaneous Chemical Products | 0.01 |
| | | 94 | Furniture; Bedding, Mattress, Matt Support, Cushion Etc | 0.01 |
| | | 39 | Plastics And Articles Thereof | 0.01 |
| | | 56 | Wadding, Felt & Nonwoven; Yarns; Twine, Cordage, Etc | 0.01 |
| | | 62 | Art Of Apparel & Clothing Access, Not Knitted/Crocheted | 0.00 |
| | | 76 | Aluminium And Articles Thereof | 0.00 |
| | | 48 | Paper & Paperboard; Art Of Paper Pulp, Paper/Paperboard | 0.00 |
| | | 34 | Soap, Organic Surface-Active Agents, Washing Prep, Etc | 0.00 |
| | | 4 digits | Coup, Organio Canado Nativo Agonto, Washing 1 10p, Eto | 0.00 |
| | | 8479 | Machines And Mechanical Appliances, Having Individual Functions, Nes | 0.52 |
| | | 8703 | Motor Cars And Other Motor Vehicles For The Transport Of Persons | 0.28 |
| | | 8704 | Motor Vehicles For The Transport Of Goods | 0.23 |
| | | 8504 | Electrical Transformers, Static Converters And Inductors | 0.21 |
| | | 8701 | Tractors (Excl. Tractors Of 87.09) | 0.20 |
| | | 3602 | Prepared Explosives, (Excl. Propellent Powders) | 0.19 |
| | | 8428 | Other Lifting, Handling, Loading Or Unloading Machinery | 0.18 |
| | | 8429 | Self-Propelled Bulldozers, Angledozers, Graders, Levellers, Etc | 0.15 |
| | | 8426 | Derricks; Cranes; Mobile Lifting Frames Trucks Fitted With A Crane | 0.13 |
| | | 6309 | Worn Clothing And Other Worn Articles | 0.10 |
| | | 7001 | Cullet And Other Waste And Scrap Of Glass; Glass In The Mass | 0.07 |
| | | 8438 | Machinery, Nes, For The Industrial Preparation Of Food Or Drink | 0.04 |
| | | 9009 | Photocopying Apparatus | 0.04 |

| Partner state | Country of Destination | HS level | Description of Goods | FOB values |
|------------------|---------------------------|----------|--|------------|
| | | 8525 | Radio-Communication/Television Transmission Apparatus; Tv Cameras | 0.03 |
| | | 8423 | Weighing Machinery; Weighing Machine Weights Of All Kinds | 0.02 |
| | | 4202 | Trunks, Suit-Cases; Handbags And Similar Items Of Leather, Etc | 0.02 |
| | | 6402 | Other Footwear With Outer Soles And Uppers Of Rubber Or Plastics | 0.02 |
| | | 8716 | Trailers And Semi-Trailers; Other Vehicles, Not Machanically Propelled | 0.02 |
| | | 8207 | Interchangeable Tools For Hand Or Machine-Tools | 0.02 |
| | | 4901 | Printed Books, Brochures, Leaflets And Similar Printed Matter | 0.01 |
| anzania | Kenya | 2 digits | | |
| | | 27 | Mineral Fuels, Oils & Product Of Their Distillation; Etc | 3.74 |
| | | 84 | Nuclear Reactors, Boilers, Mchy & Mech Appliance; Parts | 2.45 |
| | | 85 | Electrical Mchy Equip Parts Thereof; Sound Recorder Etc | 1.67 |
| | | 73 | Articles Of Iron And Steel | 1.25 |
| | | 87 | Vehicles O/T Railw/Tranw Rool-Stock, Pts & Accessories | 1.16 |
| | | 63 | Other Made Up Textile Articles; Sets; Worn Clothing Etc | 0.43 |
| | | 82 | Tool, Implement, Cutlery, Spoon & Fork, Of Base Met Etc | 0.38 |
| | | 74 | Copper And Articles Thereof | 0.27 |
| | | 88 | Aircraft, Spacecraft, And Parts Of | 0.16 |
| | | 90 | Optical, Photo, Cine, Meas, Checking, Precision, Etc | 0.15 |
| | | 30 | Pharmaceutical Products | 0.15 |
| | | 33 | Essential Oils & Resinoids; Perf, Cosmetic/Toilet Prep | 0.13 |
| | | 76 | Aluminium And Articles Thereof | 0.12 |
| | | 40 | Rubber And Articles Thereof | 0.11 |
| | | 38 | Miscellaneous Chemical Products | 0.11 |
| | | 39 | Plastics And Articles Thereof | 0.08 |
| | | 56 | Wadding, Felt & Nonwoven; Yarns; Twine, Cordage, Etc | 0.07 |
| | | 24 | Tobacco And Manufactured Tobacco Substitutes | 0.06 |
| | | 29 | Organic Chemicals | 0.06 |
| | | 17 | Sugars And Sugar Confectionery | 0.06 |
| | | 4 digits | | |
| | | 2710 | Petroleum Oils And Oils Obtained From Bituminous Minerals,Other Than Crude | 3.74 |
| | | 7306 | Other Tubes, Pipes And Hollow Profiles Of Iron Or Steel, Welded, Nes | 1.20 |
| | | 8521 | Video Recording Or Reproducing Apparatus | 0.97 |
| | | 8471 | Automatic Data Processing Machines; Magnetic Readers, Nes | 0.85 |
| | | 8431 | Parts Suitable For Use With The Machinery Of 84.25 To 84.30 | 0.75 |
| | | 8704 | Motor Vehicles For The Transport Of Goods | 0.53 |
| | | 6309 | Worn Clothing | 0.41 |
| | | 8207 | Interchangeable Tools For Hand Or Machine-Tools | 0.36 |
| | | 8701 | Tractors (Excl. Tractors Of 87.09) | 0.26 |
| | | 7404 | Copper Waste And Scrap | 0.25 |

| Partner state | Country of Destination | HS level | Description of Goods | FOB values |
|------------------|---------------------------|----------|--|------------|
| | | 8430 | Earth Moving Machinery, Nes; Pile-Drvers/Extractors; Snow-Ploughs | 0.21 |
| | | 8703 | Motor Cars And Other Motor Vehicles For The Transport Of Persons | 0.20 |
| | | 8523 | Prepared Unrecorded Media For Sound Or Similar Recording | 0.17 |
| | | 8803 | Parts Of Goods Of 88.01 Or 88.02 | 0.16 |
| | | 3004 | Medicaments Of Mixed Or Unmixed Products, For Retail Sale | 0.14 |
| | | 8505 | Electro-Magnets; Permanent Magnets; Electro/Permanent Magnet Chucks | 0.13 |
| | | 8483 | Transmission Shafts And Cranks; Bearing Housings; Gears; Flywheels | 0.13 |
| | | 8504 | Electrical Transformers, Static Converters And Inductors | 0.12 |
| | | 3305 | Preparations For Use On The Hair | 0.12 |
| | | 7601 | Unwrought Aluminium | 0.11 |
| | Uganda | 2 digits | | |
| | | 10 | Cereals | 20.12 |
| | | 87 | Vehicles O/T Railw/Tranw Rool-Stock, Pts & Accessories | 1.40 |
| | | 27 | Mineral Fuels, Oils & Product Of Their Distillation; Etc | 1.36 |
| | | 84 | Nuclear Reactors, Boilers, Mchy & Mech Appliance; Parts | 0.92 |
| | | 11 | Prod Mill Indust; Malt; Starches; Insulin; Wheat Gluten | 0.90 |
| | | 72 | Iron And Steel | 0.90 |
| | | 40 | Rubber And Articles Thereof | 0.86 |
| | | 85 | Electrical Mchy Equip Parts Thereof; Sound Recorder Etc | 0.32 |
| | | 63 | Other Made Up Textile Articles; Sets; Worn Clothing Etc | 0.28 |
| | | 15 | Animal/Veg Fats & Oil & Their Cleavage Products; Etc | 0.23 |
| | | 53 | Other Vegetable Textile Fibres; Paper Yarn & Woven Fab | 0.16 |
| | | 73 | Articles Of Iron And Steel | 0.15 |
| | | 39 | Plastics And Articles Thereof | 0.10 |
| | | 31 | Fertilisers | 0.07 |
| | | 56 | Wadding, Felt & Nonwoven; Yarns; Twine, Cordage, Etc | 0.06 |
| | | 62 | Art Of Apparel & Clothing Access, Not Knitted/Crocheted | 0.04 |
| | | 66 | Umbrellas, Walking-Sticks, Seat-Sticks, Whips, Etc | 0.04 |
| | | 38 | Miscellaneous Chemical Products | 0.04 |
| | | 83 | Miscellaneous Articles Of Basee Metal | 0.03 |
| | | 04 | Dairy Prod; Birds' Eggs; Natural Honey; Edible Prod Nes | 0.01 |
| | | 4 digits | 30 | |
| | | 1001 | Wheat And Meslin | 20.12 |
| | | 2710 | Petroleum Oils And Oils Obtained From Bituminous Minerals,Other Than Crude | 1.21 |
| | | 1101 | Wheat Or Meslin Flour | 0.90 |
| | | 8714 | Parts And Accessories Of Vehicles Of 87.11 To 87.13 | 0.79 |
| | | 4011 | New Pneumatic Tyres, Of Rubber | 0.63 |
| | | 7210 | Rolled Iron Or Non-Alloy Steel, >=600Mm Wide, Clad, Plated Or Coated | 0.54 |
| | | 8712 | Bicycles And Other Cycles Not Motorised | 0.43 |

| Partner state | Country of Destination | HS level | Description of Goods | FOB values |
|---------------|---------------------------|----------|--|--------------|
| | | 8473 | Parts And Accessories Suitable For Machines Of 84.69 To 84.72 | 0.29 |
| | | 1511 | Palm Oil And Its Fractions Wheather Or Not Refined Not Chemically Modified | 0.23 |
| | | 4013 | Inner Tubes, Ofrubber | 0.20 |
| | | 6305 | Sacks And Bags, Used For Packing Goods | 0.18 |
| | | 5310 | Woven Fabrics Of Jute Or Of Other Textile Bast Fibres, Of 53.03 | 0.16 |
| | | 2711 | Petroleum Gases And Other Gaseous Hydrocarbons | 0.15 |
| | | 8452 | Sewing Machines; Furniture, Bases And Covers; Sewing Machine Needles | 0.15 |
| | | 7209 | Cold-Rolled Iron Or Non-Alloy Steel, >=600Mm Wide | 0.14 |
| | | 8407 | Spark-Ignition Reciprocating/Rotary Internal Combustion Piston Engines | 0.14 |
| | | 7317 | Nails, Tacks, Drawing Pins Etc. Of Iron Or Steel | 0.13 |
| | | 8471 | Automatic Data Processing Machines; Magnetic Readers, Nes | 0.12 |
| | | 7213 | Iron/Steel Bars Androds, Hot-Rolled, In Irregularly Wound Coils | 0.11 |
| | | 7217 | Wire Of Iron Or Non-Alloy Steel | 0.10 |
| (enya | Uganda | 2 digits | | |
| | | 27 | Mineral Fuels, Mineral Oils And Products Of Their Distillation; | 216.58 |
| | | 87 | Vehicles Other Than Railway Or Tramway Rolling-Stock, And Parts And Accessories Thereof. | 6.49 |
| | | 31 | Fertilisers. | 5.08 |
| | | 84 | Nuclear Reactors, Boilers, Machinery And Mechanical Appliances; Parts Thereof. | 4.60 |
| | | 33 | Essential Oils And Resinoids; Perfumery, Cosmetic Or Toilet Preparations. | 3.79 |
| | | 39 | Plastics And Articles Thereof. | 3.71 |
| | | 85 | Electrical Machinery And Equipment And Parts Thereof; Sound Recorders And Reproducers, Television Image And Sound Recorders And Reproducers, And Parts And Accessories Of Such Articles. | 1.60 |
| | | 37 | Photographic Or Cinematographic Goods. | 1.58 |
| | | 28 | Inorganic Chemicals; Organic Or Inorganic Compounds Of Precious Metals, Of Rare-Earth Metals, Of Radioactive Elements Or Of Isotopes. | 1.35 |
| | | 34 | Soap, Organic Surface-Active Agents, Washing Preparations, Lubricating Preparations, Artificial Waxes, Prepared Waxes, Polishing Or Scouring Preparations, Candles And Similar Articles, Modelling Pastes. "Dental Waxes" And Dental Preparations With A Basis | 1.30 |
| | | 30 | Pharmaceutical Products. | 1.13 |
| | | 29 | Organic Chemicals. | 1.12 |
| | | 38 | Miscellaneous Chemical Products. | 1.00 |
| | | 63 | Other Made Up Textile Articles; Sets; Worn Clothing And Worn Textile Articles; Rags. | 0.74 |
| | | 19 | Preparations Of Cereals, Flour, Starch Or Milk; Pastrycooks' Products. | 0.69 |
| | | 73 | Articles Of Iron Or Steel. | 0.67 |
| | | 22 | Beverages, Spirits And Vinegar. | 0.67 |
| | | | Printed Books, Newspapers, Pictures And Other Products Of The Printing Industry; Manuscripts, | |
| | | 49 | Typescripts And Plans. Articles Of Appending Add Clething Accessories, Net Knitted Or Creeketed | 0.66 |
| | | 62 90 | Articles Of Apparel And Clothing Accessories, Not Knitted Or Crocheted. Optical, Photographic, Cinematographic, Measuring, Checking, Precision, Medical Or Surgical Instruments And Apparatus; Parts And Accessories Thereof. | 0.63 0.43 |
| | | 4 digits | | |
| | | 2710 | Petroleum Oils And Oils Obtained From Bituminous Minerals, Other Than Crude | 172.59 |

| Partner | Country of | | | FOB |
|---------|-------------|----------|--|--------|
| state | Destination | HS level | Description of Goods | values |
| | | 2710 | Petroleum Oils And Oils Obtained From Bituminous Minerals, Other Than Crude | 41.45 |
| | | 3105 | Mineral Or Chemical Fertilizers, Nes; Other Fertilizers; Goods =<10Kg | 3.69 |
| | | 3306 | Preparations For Oral Or Dental Hygiene (Incl. Denture Fixative) | 3.60 |
| | | 8702 | Public-Transport Type Passenger Motor Vehicles | 1.75 |
| | | 8424 | Appliances For SprayingLiquids/Powder; Fire Extinguishers, Etc | 1.33 |
| | | 8701 | Tractors (Excl. Tractors Of 87.09) | 1.19 |
| | | 3907 | Polyethers And Epoxide Resins; Polyesters, In Primary Forms | 1.01 |
| | | 3102 | Mineral Or Chemical Fertilizers, Nitrogenous | 0.99 |
| | | 3703 | Photographic Paper, Paperboard And Textilles, Unexposed | 0.86 |
| | | 8702 | Public-Transport Type Passenger Motor Vehicles | 0.77 |
| | | 1901 | Malt Extract; Food Preparations Of Flour, Etc , Nes | 0.69 |
| | | 3401 | Soap; Organic Surface-Active Products In Bars, Etc; Paper With Soap,Etc | 0.60 |
| | | 8413 | Pumps For Liquids; Liquid Elevators | 0.56 |
| | | 2711 | Petroleum Gases And Other Gaseous Hydrocarbons | 0.55 |
| | | 4911 | Other Printed Matter, Including Printed Pictures And Photographs | 0.55 |
| | | 2711 | Petroleum Gases And Other Gaseous Hydrocarbons | 0.54 |
| | | 2208 | Undenatured Ethyl Alcohol Of An Alcoholic Strength <80%; Spirits, Etc | 0.54 |
| | | 3702 | Photographic Film In Rolls, Instant Print Film In Rolls, Unexposed | 0.52 |
| | | 3405 | Polishes And Creams, Etc, For Footwear, Etc, Excluding Waxes Of 34.04 | 0.50 |
| | Tanzania | 2 digits | | |
| | | 27 | Mineral Fuels, Mineral Oils And Products Of Their Distillation; Bituminous Substances; Mineral Waxes. | 45.04 |
| | | 87 | Vehicles Other Than Railway Or Tramway Rolling-Stock, And Parts And Accessories Thereof. | 6.10 |
| | | 84 | Nuclear Reactors, Boilers, Machinery And Mechanical Appliances; Parts Thereof. | 3.09 |
| | | 38 | Miscellaneous Chemical Products. | 1.34 |
| | | 72 | Iron And Steel. | 1.24 |
| | | 39 | Plastics And Articles Thereof. | 1.23 |
| | | 70 | Glass And Glassware. Electrical Machinery And Equipment And Parts Thereof; Sound Recorders And Reproducers, Television Image And Sound Recorders And Reproducers, And Parts And Accessories Of Such | 1.13 |
| | | 85 | Articles. | 1.10 |
| | | 24 | Tobacco And Manufactured Tobacco Substitutes. | 1.10 |
| | | 31 | Fertilisers. | 1.04 |
| | | 30 | Pharmaceutical Products. | 1.04 |
| | | 40 | Rubber And Articles Thereof. | 0.77 |
| | | 28 | Inorganic Chemicals; Organic Or Inorganic Compounds Of Precious Metals, Of Rare-Earth Metals, Of Radioactive Elements Or Of Isotopes. | 0.65 |
| | | 52 | Cotton. | 0.60 |
| | | 73 | Articles Of Iron Or Steel. | 0.57 |
| | | 48 | Paper And Paperboard; Articles Of Paper Pulp, Of Paper Or Of Paperboard. | 0.56 |
| | | 92 | Musical Instruments; Parts And Accessories Of Such Articles. | 0.56 |
| | | 21 | Miscellaneous Edible Preparations. | 0.48 |

| | | | s of the major twenty products for 2005 (US\$ million) | |
|------------------|---------------------------|----------|---|---------------|
| Partner state | Country of Destination | HS level | Description of Goods | FOB values |
| | | 90 | Optical, Photographic, Cinematographic, Measuring, Checking, Precision, Medical Or Surgical Instruments And Apparatus; Parts And Accessories Thereof. | 0.38 |
| | | 82 | Tools, Implements, Cutlery, Spoons And Forks, Of Base Metal; Parts Thereof Of Base Metal. | 0.38 |
| | | 4 digits | | |
| | | 2710 | Petroleum Oils And Oils Obtained From Bituminous Minerals, Other Than Crude | 32.00 |
| | | 2710 | Petroleum Oils And Oils Obtained From Bituminous Minerals, Other Than Crude | 12.63 |
| | | 8704 | Motor Vehicles For The Transport Of Goods | 1.50 |
| | | 8704 | Motor Vehicles For The Transport Of Goods | 1.46 |
| | | 2401 | Unmanufactured Tobacco; Tobacco Refuse | 1.01 |
| | | 8714 | Parts And Accessories Of Vehicles Of 87.11 To 87.13 | 0.97 |
| | | 7005 | Float Glass And Surface Ground Or Polished Glass, In Sheets | 0.90 |
| | | 3105 | Mineral Or Chemical Fertilizers, Nes; Other Fertilizers; Goods =<10Kg | 0.87 |
| | | 4011 | New Pneumatic Tyres, Of Rubber | 0.63 |
| | | 3808 | Insecticides, Rodenticides And Similar Products, For Retail Sale | 0.61 |
| | | 7212 | Rolled Iron Or Non-Alloy Steel, <600Mm Wide, Clad, Plated Or Coated | 0.60 |
| | | 9208 | Musical Boxes, Fairground Organs, Etc; Decoy Calls And Whistles | 0.56 |
| | | 3004 | Medicaments Of Mixed Or Unmixed Products, For Retail Sale | 0.55 |
| | | 8413 | Pumps For Liquids; Liquid Elevators | 0.55 |
| | | 8701 | Tractors (Excl. Tractors Of 87.09) | 0.52 |
| | | 7210 | Rolled Iron Or Non-Alloy Steel, >=600Mm Wide, Clad, Plated Or Coated | 0.46 |
| | | 2102 | Yeasts; Other Single-Cell Micro-Organisms, Dead; Prepared Baking Powders | 0.46 |
| | | 3904 | Polymers Of Vinyl Chloride And Halogenated Olefins, In Primary Forms | 0.41 |
| | | 8422 | Dish Washing Machines; Machinery For Cleaning, Filling, Aerating | 0.40 |
| | | 3004 | Medicaments Of Mixed Or Unmixed Products, For Retail Sale | 0.39 |

Source: Revenue Authorities and National Statistical Offices of partner states.

| Partner states | Country of destination | Hs Level | Description of Goods | values |
|-------------------|------------------------|----------|--|--------|
| Uganda | Kenya | 2 digits | | |
| | | 84 | Nuclear reactors, boiliers, mchy & mech appliance; parts | 1.27 |
| | | 87 | Vehicles o/t railw/tramw roll-stock, pts & accessories | 0.93 |
| | | 63 | Other made up textile articles; sets; worn clothing etc | 0.40 |
| | | 85 | Electrical mchy equip parts thereof; sound recorder etc | 0.37 |
| | | 39 | Plastics and articles thereof | 0.21 |
| | | 29 | Organic chemicals | 0.20 |
| | | 30 | Pharmaceutical products | 0.18 |
| | | 73 | Articles of iron or steel | 0.07 |
| | | 22 | Beverages, spirits and vinegar | 0.05 |
| | | 40 | Rubber and articles thereof | 0.04 |
| | | 48 | Paper & paperboard; art of paper pulp, paper/paperboard | 0.03 |
| | | 94 | Furniture; bedding, mattress, matt support, cushion etc | 0.03 |
| | | 33 | Essential oils & resinoids; perf, cosmetic/toilet prep | 0.03 |
| | | 49 | Printed books, newspapers, pictures & other product etc | 0.02 |
| | | 19 | Prep of cereal, flour, starch/milk; pastrycooks' prod | 0.02 |
| | | 90 | Optical, photo, cine, meas, checking, precision, etc | 0.01 |
| | | 70 | Glass and glassware | 0.01 |
| | | 35 | Albuminoidal subs; modified starches; glues; enzymes | 0.01 |
| | | 55 | Man-made staple fibres | 0.01 |
| | | 64 | Footwear, gaiters and the like; parts of such articles | 0.01 |
| | | 36 | Explosives; pyrotechnic prod; matches; pyrop alloy; etc | 0.01 |
| | | 38 | Miscellaneous chemical products | 0.01 |
| | | 4 digits | | |
| | | 6309 | Worn clothing and other wom articles | 0.37 |
| | | 8703 | Motor cars and other motor vehicles for the transport of persons | 0.27 |
| | | 8474 | Machinery for sorting, agglomerating Earth, stone, ores, etc | 0.24 |
| | | 8426 | Derricks; cranes; mobile lifting frames Trucks fitted with a crane | 0.23 |
| | | 2929 | Compounds with other nitrogen function | 0.19 |
| | | 8702 | Public-transport type passenger motor vehicles | 0.14 |

| Partner | Country of | - | | |
|---------|-------------|----------|---|--------|
| states | destination | Hs Level | Description of Goods | values |
| | | 8429 | Self-propelled bulldozers, angledozers, graders, levellers, etc | 0.13 |
| | | 8704 | Motor vehicles for the transport of goods | 0.13 |
| | | 8438 | Machinery, nes, for the industrial preparation of food or drink | 0.13 |
| | | 8701 | Tractors (excl. Tractors of 87.09) | 0.12 |
| | | 8706 | Chassis fitted with engines, for the motor vehicles of 87.01 to 87.05 | 0.12 |
| | | 8528 | Television receivers (incl. Video monitors and video projectors) | 0.12 |
| | | 3004 | Medicaments of mixed or unmixed products, for retail sale | 0.09 |
| | | 8430 | Earth moving Machinery, nes; pile-drvers/extractors; snow-ploughs | 0.09 |
| | | 3003 | Medicaments with >=2 constituents mixed together, not for retail sale | 0.08 |
| | | 8525 | Radio-communication/television transmission apparatus; tv cameras | 0.08 |
| | | 7311 | Containers for compressed or liquefied gas, of iron or steel | 0.06 |
| | | 8477 | Machinery for working rubber/plastics or making products thereof,nes | 0.06 |
| | | 8471 | Automatic data processing machines; magnetic readers, nes | 0.05 |
| | | 8705 | Special purpose motor vehicles (eg crane, fire-fighting, etc, vehicles) | 0.05 |
| | | 8441 | Other machinery for making up paper pulp, paper or paperboard, nes | 0.05 |
| | Tanzania | 2 digits | | |
| | | 63 | Other made up textile articles; sets; worn clothing etc | 0.42 |
| | | 87 | Vehicles o/t railw/tramw roll-stock, pts & accessories | 0.23 |
| | | 30 | Pharmaceutical products | 0.17 |
| | | 85 | Electrical mchy equip parts thereof; sound recorder etc | 0.15 |
| | | 84 | Nuclear reactors, boiliers, mchy & mech appliance; parts | 0.13 |
| | | 33 | Essential oils & resinoids; perf, cosmetic/toilet prep | 0.09 |
| | | 90 | Optical, photo, cine, meas, checking, precision, etc | 0.06 |
| | | 40 | Rubber and articles thereof | 0.02 |
| | | 39 | Plastics and articles thereof | 0.02 |
| | | 32 | Tanning/dyeing extract; tannins & derivs; pigm etc | 0.01 |
| | | 42 | Articles of leather; saddlery/harness; travel goods etc | 0.01 |
| | | 68 | Art of stone, plaster, cement, asbestos, mica/sim mat | 0.01 |
| | | 76 | Aluminium and articles thereof | 0.00 |

| | | ,,,,,,,,,,,,,,,,,,,,,,,,,,,,,,,,,,,,,,, | major twenty products, 2006 (US\$, million) | |
|-------------------|------------------------|---|---|--------|
| Partner states | Country of destination | Hs Level | Description of Goods | values |
| | | 48 | Paper & paperboard; art of paper pulp, paper/paperboard | 0.00 |
| | | 28 | Inorgn chem; compds of prec met, radioact elements etc | 0.00 |
| | | 73 | Articles of iron or steel | 0.00 |
| | | 56 | Wadding, felt & nonwoven; yarns; twine, cordage, etc | 0.00 |
| | | 72 | Iron and steel | 0.00 |
| | | 38 | Miscellaneous chemical products | 0.00 |
| | | 94 | Furniture; bedding, mattress, matt support, cushion etc | 0.00 |
| | | 34 | Tobacco and manufactured tobacco substitutes | 0.00 |
| | | 21 | Miscellaneous edible preparations | 0.00 |
| | | 4 digits | | |
| | | 6309 | Worn clothing and other worn articles | 0.42 |
| | | 8703 | Motor cars and other motor vehicles for the transport of persons | 0.20 |
| | | 3004 | Medicaments of mixed or unmixed products, for retail sale | 0.17 |
| | | 8504 | Electrical transformers, static converters and inductors | 0.11 |
| | | 3302 | Mixtures of odoriferous substances used as raw materials in industry | 0.09 |
| | | 8426 | Derricks; cranes; mobile lifting frames Trucks fitted with a crane | 0.08 |
| | | 9009 | Photocopying apparatus | 0.06 |
| | | 8541 | Diodes, transistors, etc; photosensitive devices; light emitting diodes | 0.02 |
| | | 4011 | New pneumatic tyres, of rubber | 0.02 |
| | | 8702 | Public-transport type passenger motor vehicles | 0.01 |
| | | 8705 | Special purpose motor vehicles (eg crane, fire-fighting, etc, vehicles) | 0.01 |
| | | 3903 | Polymers of styrene, in primary forms | 0.01 |
| | | 3920 | Other plates, of plastics, not reinforced, etc | 0.01 |
| | | 8471 | Automatic data processing machines; magnetic readers, nes | 0.01 |
| | | 8517 | Electrical apparatus for line telephony or line telegraphy | 0.01 |
| | | 3204 | Synthetic organic colouring matter and preparations and products | 0.01 |
| | | 8709 | Works trucks, self-propelled, not fitted with lifting Equipment | 0.01 |
| | | 4202 | Trunks, suit-cases; handbags And similar items of leather, etc | 0.01 |
| | | 8467 | Tools for working in the hand, pneumatic or with non-electric motor | 0.01 |

| states | Country of destination | Hs Level | Description of Goods | values |
|--------|------------------------|----------------|--|--------------|
| | | 6813 | Friction material and articles thereof, of asbestos, for brakes, etc | 0.01 |
| | | 8479 | Machines and mechanical appliances, having individual functions, nes | 0.01 |
| | | 8414 | Air/vacuum pumps, air/gas compressors and fans;hoods with a fan | 0.01 |
| Kenya | Uganda | 2 digits | | |
| | | 27 | Mineral fuels, mineral oils and products of their distillation; bituminous substances; mineral waxes. | 20.76 |
| | | 31 | Fertilisers. | 7.51 |
| | | 87 | Vehicles other than railway or tramway rolling-stock, and parts and accessories thereof. | 7.05 |
| | | 22 | Beverages, spirits and vinegar. | 6.51 |
| | | 84 | Nuclear reactors, boilers, machinery and mechanical appliances; parts thereof. | 5.00 |
| | | 39 | Plastics and articles thereof. | 4.98 |
| | | 85 | Electrical machinery and equipment and parts thereof; sound recorders and reproducers, television image and sound recorders and reproducers, and parts and accessories of such articles. | 1.90 |
| | | 94 | Furniture; bedding, mattresses, mattress supports, cushions and similar stuffed furnishings; lamps and lighting fittings, not elsewhere specified or included; illuminated signs, illuminated name-plates and the like; prefabricated buildings. | 1.75 |
| | | 63 | Other made up textile articles; sets; worn clothing and worn textile articles; rags. | 1.51 |
| | | 37 | Photographic or cinematographic goods. | 1.29 |
| | | 33 | Essential oils and resinoids; perfumery, cosmetic or toilet preparations. | 1.15 |
| | | 30 | Pharmaceutical products. | 1.11 |
| | | 38 | Miscellaneous chemical products. | 1.10 |
| | | 29 | Organic chemicals. | 0.92 |
| | | 28 | Inorganic chemicals; organic or inorganic compounds of precious metals, of rare-earth metals, of radioactive elements or of isotopes. | 0.82 |
| | | 12 | Oil seeds and oleaginous fruits; miscellaneous grains, seeds and fruit; industrial or medicinal plants; straw and fodder. | 0.50 |
| | | 48 | Paper and paperboard; articles of paper pulp, of paper or of paperboard. | 0.47 |
| | | 88 | Aircraft, spacecraft, and parts thereof. | 0.45 |
| | | 19 | Preparations of cereals, flour, starch or milk; pastrycooks' products. | 0.45 |
| | | 40 | Printed books, newspapers, pictures and other products of the printing industry; manuscripts, | 0.24 |
| | | 49 4 digits | typescripts and plans. | 0.34 |
| | | | Potreloum Oile And Oile Obtained From Dituminant Minarala Other They Coule | 10.50 |
| | | 2710 | Petroleum Oils And Oils Obtained From Bituminous Minerals, Other Than Crude | 18.50 |
| | | 2207 3105 | Ethyl Alcohol, Undenatured Of >=80% Alcohol, Denatured Spirits Mineral Or Chemical Fertilizers, Nes; Other Fertilizers; Goods =<10Kg | 5.06 3.96 |

| Table 8b: | Intra-EAC Re-E | xports of the | major twenty products, 2006 (US\$, million) | <u> </u> |
|-------------------|------------------------|---------------|--|----------|
| Partner states | Country of destination | Hs Level | Description of Goods | values |
| | | 3102 | Mineral Or Chemical Fertilizers, Nitrogenous | 2.83 |
| | | 8701 | Tractors (Excl. Tractors Of 87.09) | 2.29 |
| | | 8702 | Public-Transport Type Passenger Motor Vehicles | 2.25 |
| | | 3901 | Polymers Of Ethylene, In Primary Forms | 2.00 |
| | | 3907 | Polyethers And Epoxide Resins; Polyesters, In Primary Forms | 1.97 |
| | | 9402 | Medical, Surgical, Dental Furniture; Barbers' Chairs; Their Parts | 1.63 |
| | | 2208 | Undenatured Ethyl Alcohol Of An Alcoholic Strength <80%; Spirits, Etc | 1.40 |
| | | 8438 | Machinery, Nes, For The Industrial Preparation Of Food Or Drink | 1.28 |
| | | 2711 | Petroleum Gases And Other Gaseous Hydrocarbons | 1.18 |
| | | 8424 | Appliances For SprayingLiquids/Powder; Fire Extinguishers, Etc | 1.13 |
| | | 3306 | Preparations For Oral Or Dental Hygiene (Incl. Denture Fixative) | 0.95 |
| | | 8703 | Motor Cars And Other Motor Vehicles For The Transport Of Persons | 0.93 |
| | | 2714 | Bitumen And Asphalt, Natural; Bituminous Or Oil Shale; Asphaltites | 0.87 |
| | | 8704 | Motor Vehicles For The Transport Of Goods | 0.84 |
| | | 6306 | Tarpaulins, Etc; Tents; Sails; Camping Equipment | 0.78 |
| | | 3104 | Mineral Or Chemical Fertilizers, Potassic | 0.70 |
| | | 3808 | Insecticides, Rodenticides And Similar Products, For Retail Sale | 0.65 |
| | Tanzania | 2 digits | | |
| | | 27 | Mineral fuels, mineral oils and products of their distillation; bituminous substances; mineral waxes. | 9.50 |
| | | 87 | Vehicles other than railway or tramway rolling-stock, and parts and accessories thereof. | 6.10 |
| | | 84 | Nuclear reactors, boilers, machinery and mechanical appliances; parts thereof. | 2.60 |
| | | 39 | Plastics and articles thereof. | 1.50 |
| | | 38 | Miscellaneous chemical products. | 1.34 |
| | | 70 | Glass and glassware. | 1.34 |
| | | 31 | Fertilisers. | 1.30 |
| | | 48 | Paper and paperboard; articles of paper pulp, of paper or of paperboard. | 1.29 |
| | | 30 | Pharmaceutical products. | 1.23 |
| | | 85 | Electrical machinery and equipment and parts thereof; sound recorders and reproducers, television image and sound recorders and reproducers, and parts and accessories of such articles. | 1.10 |
| | | 06 | Live trees and other plants; bulbs, roots and the like; cut flowers and ornamental foliage. | 0.99 |

| Partner states | Country of destination | Hs Level | Description of Goods | values |
|----------------|------------------------|--------------|--|--------------|
| | | 22 | Beverages, spirits and vinegar. | 0.92 |
| | | 22 | Furniture; bedding, mattresses, mattress supports, cushions and similar stuffed furnishings; lamps | 0.32 |
| | | 94 | and lighting fittings, not elsewhere specified or included; illuminated signs, illuminated name-plates and the like; prefabricated buildings. | 0.91 |
| | | 73 | Articles of iron or steel. | 0.60 |
| | | 72 | Iron and steel. | 0.57 |
| | | 32 | Tanning or dyeing extracts; tannins and their derivatives; dyes, pigments and other colouring matter; paints and varnishes; putty and other mastics; inks. | 0.53 |
| | | 12 | Oil seeds and oleaginous fruits; miscellaneous grains, seeds and fruit; industrial or medicinal plants; straw and fodder. | 0.45 |
| | | 69 | Ceramic products. | 0.33 |
| | | 28 | Inorganic chemicals; organic or inorganic compounds of precious metals, of rare-earth metals, of radioactive elements or of isotopes. | 0.30 |
| | | 63 | Other made up textile articles; sets; worn clothing and worn textile articles; rags. | 0.28 |
| | | 4 digits | | |
| | | 2710 | Petroleum Oils And Oils Obtained From Bituminous Minerals, Other Than Crude | 8.89 |
| | | 8703 | Motor Cars And Other Motor Vehicles For The Transport Of Persons | 1.45 |
| | | 8704 | Motor Vehicles For The Transport Of Goods | 1.41 |
| | | 7005 | Float Glass And Surface Ground Or Polished Glass, In Sheets | 1.26 |
| | | 3004 | Medicaments Of Mixed Or Unmixed Products, For Retail Sale | 1.18 |
| | | 3808 | Insecticides, Rodenticides And Similar Products, For Retail Sale | 1.11 |
| | | 3105 | Mineral Or Chemical Fertilizers, Nes; Other Fertilizers; Goods =<10Kg | 1.09 |
| | | 8702 | Public-Transport Type Passenger Motor Vehicles | 1.06 |
| | | 0602 | Other Live Plants, Cuttings And Slips, Mushroom Spawn | 0.99 |
| | | 2207 | Ethyl Alcohol, Undenatured Of >=80% Alcohol, Denatured Spirits | 0.79 |
| | | 8716 | Trailers And Semi-Trailers; Other Vehicles, Not Machanically Propelled | 0.74 |
| | | 4801 9406 | Newsprint,In Rolls Or Sheets Prefabricated Buildings | 0.72 0.62 |
| | | 3904 | Polymers Of Vinyl Chloride And Halogenated Olefins, In Primary Forms | 0.54 |
| | | 7212 | Rolled Iron Or Non-Alloy Steel, <600Mm Wide, Clad, Plated Or Coated | 0.50 |
| | | 3204 | Synthetic Organic Colouring Matter And Preparations And Products | 0.49 |
| | | 8701 | Tractors (Excl. Tractors Of 87.09) | 0.48 |
| | | 1209 | Seeds, Fruits And Spores, Of A Kind Used For Sowing | 0.45 |
| | | 8413 | Pumps For Liquids; Liquid Elevators | 0.45 |

| Partner states | Country of destination | Hs Level | Description of Goods | values |
|----------------|------------------------|------------------|---|--------|
| 310103 | uestillation | | | |
| Tanzania | Kenya | 2712 2 digits | Petroleum Jelly; Paraffin Wax And Other Mineral Waxes, Etc | 0.43 |
| | , | 84 | Nuclear Reactors, Boilers, Mchy & Mech Appliance; Parts | 2.01 |
| | | 87 | Vehicles O/T Railw/Tranw Rool-Stock, Pts & Accessories | 0.94 |
| | | 63 | Other Made Up Textile Articles; Sets; Worn Clothing Etc | 0.34 |
| | | 82 | Tool, Implement, Cutlery, Spoon & Fork, Of Base Met Etc | 0.29 |
| | | 33 | Essential Oils & Resinoids; Perf, Cosmetic/Toilet Prep | 0.22 |
| | | 39 | Plastics And Articles Thereof | 0.22 |
| | | 85 | Electrical Mchy Equip Parts Thereof; Sound Recorder Etc | 0.18 |
| | | 61 | Art Of Apparel & Clothing Access, Knitted Or Crocheted | 0.09 |
| | | 37 | Photographic Or Cinematographic Goods | 0.08 |
| | | 22 | Beverages, Spirits And Vinegar | 0.08 |
| | | 71 | Natural/Cultured Pearls, Prec Stones & Metals, Coin Etc | 0.07 |
| | | 89 | Ships, Boats And Floating Structures | 0.06 |
| | | 83 | Miscellaneous Articles Of Basee Metal | 0.04 |
| | | 24 | Tobacco And Manufactured Tobacco Substitutes | 0.04 |
| | | 38 | Miscellaneous Chemical Products | 0.03 |
| | | 11 | Prod Mill Indust; Malt; Starches; Insulin; Wheat Gluten | 0.03 |
| | | 40 | Rubber And Articles Thereof | 0.03 |
| | | 76 | Aluminium And Articles Thereof | 0.02 |
| | | 90 | Optical, Photo, Cine, Meas, Checking, Precision, Etc | 0.02 |
| | | 30 | Pharmaceutical Products | 0.02 |
| | | 4 digits | | |
| | | 8431 | Parts Suitable For Use With The Machinery Of 84.25 To 84.30 | 0.60 |
| | | 8704 | Motor Vehicles For The Transport Of Goods | 0.38 |
| | | 8445 | Machines For Preparing Textile Fibres; Spinning Machines, Etc | 0.38 |
| | | 8471 | Automatic Data Processing Machines; Magnetic Readers, Nes | 0.35 |
| | | 6309 | Worn Clothing | 0.30 |
| | | 8201 | Hand Tools (Eg. Spades, Shovels, Mattocks, Picks, Hoes, Forks, Etc) | 0.27 |

| Partner | Country of | | | |
|---------|-------------|----------|--|--------|
| states | destination | Hs Level | Description of Goods | values |
| | | 8422 | Dish Washing Machines; Machinery For Cleaning, Filling, Aerating | 0.20 |
| | | 3303 | Perfumes And Toilet Water | 0.18 |
| | | 3901 | Polymers Of Ethylene, In Primary Forms | 0.18 |
| | | 8701 | Tractors (Excl. Tractors Of 87.09) | 0.18 |
| | | 8703 | Motor Cars And Other Motor Vehicles For The Transport Of Persons | 0.16 |
| | | 8708 | Parts And Accessories Of The Motor Vehicles Of 87.01 To 87.05 | 0.15 |
| | | 8426 | Derricks; Cranes; Mobile Lifting Frames Trucks Fitted With A Crane | 0.09 |
| | | 3707 | Chemical Preparations For Photographic Uses | 0.08 |
| | | 2208 | Undenatured Ethyl Alcohol Of An Alcoholic Strength <80%; Spirits, Etc | 0.08 |
| | | 8459 | Machine-Tools For Drilling, Boring, Milling By Removing Metal | 0.07 |
| | | 6113 | Garments Made Of Knitted/Crocheted Fabrics Heading | 0.07 |
| | | 7117 | Imitation Jewellery | 0.06 |
| | | 8716 | Trailers And Semi-Trailers; Other Vehicles, Not Machanically Propelled | 0.06 |
| | | 8413 | Pumps For Liquids; Liquid Elevators | 0.06 |
| | Uganda | 2 digits | | |
| | | 10 | Cereals | 17.28 |
| | | 64 | Footwear, Gaiters And The Like; Parts Of Such Articles | 0.95 |
| | | 84 | Nuclear Reactors, Boilers, Mchy & Mech Appliance; Parts | 0.74 |
| | | 63 | Other Made Up Textile Articles; Sets; Worn Clothing Etc | 0.73 |
| | | 15 | Animal/Veg Fats & Oil & Their Cleavage Products; Etc | 0.73 |
| | | 87 | Vehicles O/T Railw/Tranw Rool-Stock, Pts & Accessories | 0.62 |
| | | 31 | Fertilisers | 0.42 |
| | | 85 | Electrical Mchy Equip Parts Thereof; Sound Recorder Etc | 0.41 |
| | | 39 | Plastics And Articles Thereof | 0.41 |
| | | 40 | Rubber And Articles Thereof | 0.22 |
| | | 53 | Other Vegetable Textile Fibres; Paper Yarn & Woven Fab | 0.13 |
| | | 27 | Mineral Fuels, Oils & Product Of Their Distillation; Etc | 0.13 |
| | | 62 | Art Of Apparel & Clothing Access, Not Knitted/Crocheted | 0.12 |
| | | 56 | Wadding, Felt & Nonwoven; Yarns; Twine, Cordage, Etc | 0.08 |

| Table 8b: I | Intra-EAC Re-E | xports of the | major twenty products, 2006 (US\$, million) | 1 |
|----------------|------------------------|---------------|---|--------|
| Partner states | Country of destination | Hs Level | Description of Goods | values |
| | | 90 | Optical, Photo, Cine, Meas, Checking, Precision, Etc | 0.08 |
| | | 61 | Art Of Apparel & Clothing Access, Knitted Or Crocheted | 0.07 |
| | | 69 | Ceramic Products | 0.06 |
| | | 73 | Articles Of Iron And Steel | 0.05 |
| | | 38 | Miscellaneous Chemical Products | 0.03 |
| | | 82 | Tool, Implement, Cutlery, Spoon & Fork, Of Base Met Etc | 0.02 |
| | | 4 digits | | |
| | | 1001 | Wheat And Meslin | 17.28 |
| | | 6402 | Other Footwear With Outer Soles And Uppers Of Rubber Or Plastics | 0.87 |
| | | 1511 | Palm Oil And Its Fractions Wheather Or Not Refined Not Chemically Modified | 0.73 |
| | | 6309 | Worn Clothing | 0.73 |
| | | 3102 | Mineral Or Chemical Fertilizers, Nitrogenous | 0.42 |
| | | 8701 | Tractors (Excl. Tractors Of 87.09) | 0.42 |
| | | 3901 | Polymers Of Ethylene, In Primary Forms | 0.35 |
| | | 4011 | New Pneumatic Tyres, Of Rubber | 0.22 |
| | | 8507 | Electric Accumulators (Incl. Separators Therefor) | 0.19 |
| | | 8407 | Spark-Ignition Reciprocating/Rotary Internal Combustion Piston Engines | 0.16 |
| | | 2710 | Petroleum Oils And Oils Obtained From Bituminous Minerals, Other Than Crude | 0.12 |
| | | 5310 | Woven Fabrics Of Jute Or Of Other Textile Bast Fibres, Of 53.03 | 0.11 |
| | | 6205 | Men'S Or Boys' Shirts | 0.11 |
| | | 8451 | Machinery, Nes, For Washing, Cleaning, Wringing, Drying, Ironing, Etc | 0.11 |
| | | 8474 | Machinery For Sorting, Agglomerating Earth, Stone, Ores, Etc | 0.11 |
| | | 8504 | Electrical Transformers, Static Converters And Inductors | 0.10 |
| | | 8415 | Air Conditioning Machines | 0.09 |
| | | 6404 | Footwear With Rubber, Plastic, Leather Soles And Textile Uppers | 0.08 |
| | | 8455 | Metal-Rolling Mills And Rolls Therefor | 0.07 |
| | | 8704 | Motor Vehicles For The Transport Of Goods | 0.06 |

Source: Revenue Authorities and National Statistical Offices of Partner states

| Partner state | Country of destination | Hs level | Description of Goods | 2005 | 2006 | % change |
|---------------|------------------------|----------|--|------|------|-------------|
| Uganda | Kenya | 2 digits | | | | |
| | | 84 | Nuclear Reactors, Boiliers, Mchy & Mech Appliance; Parts | 1.86 | 1.27 | -31.98 |
| | | 87 | Vehicles O/T Railw/Tramw Roll-Stock, Pts & Accessories | 2.38 | 0.93 | -60.75 |
| | | 63 | Other Made Up Textile Articles; Sets; Worn Clothing Etc | 0.52 | 0.40 | -22.03 |
| | | 85 | Electrical Mchy Equip Parts Thereof; Sound Recorder Etc | 0.37 | 0.37 | 1.37 |
| | | 39 | Plastics And Articles Thereof | 0.82 | 0.21 | -74.88 |
| | | 29 | Organic Chemicals | 0.34 | 0.20 | -41.37 |
| | | 30 | Pharmaceutical Products | 0.05 | 0.18 | 241.91 |
| | | 73 | Articles Of Iron Or Steel | 0.17 | 0.07 | -58.38 |
| | | 22 | Beverages, Spirits And Vinegar | 0.00 | 0.05 | - |
| | | 40 | Rubber And Articles Thereof | 0.13 | 0.04 | -69.10 |
| | | 48 | Paper & Paperboard; Art Of Paper Pulp, Paper/Paperboard | 0.03 | 0.03 | 20.32 |
| | | 94 | Furniture; Bedding, Mattress, Matt Support, Cushion Etc | 0.08 | 0.03 | -60.08 |
| | | 33 | Essential Oils & Resinoids; Perf, Cosmetic/Toilet Prep | 0.01 | 0.03 | 162.20 |
| | | 49 | Printed Books, Newspapers, Pictures & Other Product Etc | 0.00 | 0.02 | 14024.64 |
| | | 19 | Prep Of Cereal, Flour, Starch/Milk; Pastrycooks' Prod | 0.00 | 0.02 | - |
| | | 90 | Optical, Photo, Cine, Meas, Checking, Precision, Etc | 0.05 | 0.01 | -74.87 |
| | | 70 | Glass And Glassware | 0.02 | 0.01 | -23.93 |
| | | 35 | Albuminoidal Subs; Modified Starches; Glues; Enzymes | 0.00 | 0.01 | - |
| | | 55 | Man-Made Staple Fibres | 0.00 | 0.01 | - |
| | | 64 | Footwear, Gaiters And The Like; Parts Of Such Articles | 0.01 | 0.01 | -38.44 |
| | | 36 | Explosives; Pyrotechnic Prod; Matches; Pyrop Alloy; Etc | 0.08 | 0.01 | -90.17 |
| | | 38 | Miscellaneous Chemical Products | 0.04 | 0.01 | -84.89 |
| | | 4 digits | | | | 0.00 |
| | | 6309 | Worn Clothing And Other Worn Articles | 0.52 | 0.37 | -28.01 |
| | | 8703 | Motor Cars And Other Motor Vehicles For The Transport Of Persons | 1.01 | 0.27 | -72.97 |
| | | 8474 | Machinery For Sorting, Agglomerating Earth, Stone, Ores, Etc | 0.04 | 0.24 | 514.73 |
| | | 8426 | Derricks; Cranes; Mobile Lifting Frames Trucks Fitted With A Crane | 0.03 | 0.23 | 627.87 |
| | | 2929 | Compounds With Other Nitrogen Function | 0.23 | 0.19 | -16.30 |
| | | 8702 | Public-Transport Type Passenger Motor Vehicles | 0.28 | 0.14 | -51.15 |
| | | 3907 | Polyethers And Epoxide Resins; Polyesters, In Primary Forms | 0.73 | 0.14 | -81.12 |
| | | 8429 | Self-Propelled Bulldozers, Angledozers, Graders, Levellers, Etc | 0.48 | 0.13 | -72.67 |

| Partner state | Country of destination | Hs level | Description of Goods | 2005 | 2006 | % change |
|---------------|------------------------|----------|---|------|------|-------------|
| | | 8704 | Motor Vehicles For The Transport Of Goods | 0.63 | 0.13 | -79.20 |
| | | 8438 | Machinery, Nes, For The Industrial Preparation Of Food Or Drink | 0.00 | 0.13 | - |
| | | 8701 | Tractors (Excl. Tractors Of 87.09) | 0.33 | 0.12 | -62.82 |
| | | 8706 | Chassis Fitted With Engines, For The Motor Vehicles Of 87.01 To 87.05 | 0.00 | 0.12 | - |
| | | 8528 | Television Receivers (Incl. Video Monitors And Video Projectors) | 0.13 | 0.12 | -9.23 |
| | | 3004 | Medicaments Of Mixed Or Unmixed Products, For Retail Sale | 0.01 | 0.09 | 605.52 |
| | | 8430 | Earth Moving Machinery, Nes; Pile-Drvers/Extractors; Snow-Ploughs | 0.03 | 0.09 | 238.00 |
| | | 3003 | Medicaments With >= 2 Constituents Mixed Together, Not For Retail Sale | 0.04 | 0.08 | 117.17 |
| | | 8525 | Radio-Communication/Television Transmission Apparatus; Tv Cameras | 0.03 | 0.08 | 120.00 |
| | | 7311 | Containers For Compressed Or Liquefied Gas, Of Iron Or Steel | 0.00 | 0.06 | - |
| | | 8477 | Machinery For Working Rubber/Plastics Or Making Products Thereof, Nes | 0.11 | 0.06 | -48.66 |
| | | 8471 | Automatic Data Processing Machines; Magnetic Readers, Nes | 0.04 | 0.05 | 48.48 |
| | | 8705 | Special Purpose Motor Vehicles (Eg Crane, Fire-Fighting, Etc, Vehicles) | 0.04 | 0.05 | 28.21 |
| | | 8441 | Other Machinery For Making Up Paper Pulp, Paper Or Paperboard, Nes | 0.00 | 0.05 | - |
| | Tanzania | 2 digits | | | | 0.00 |
| | | 63 | Other Made Up Textile Articles; Sets; Worn Clothing Etc | 0.10 | 0.42 | 333.55 |
| | | 87 | Vehicles O/T Railw/Tramw Roll-Stock, Pts & Accessories | 0.74 | 0.23 | -68.74 |
| | | 30 | Pharmaceutical Products | 0.00 | 0.17 | 25658.57 |
| | | 85 | Electrical Mchy Equip Parts Thereof; Sound Recorder Etc | 0.26 | 0.15 | -42.72 |
| | | 84 | Nuclear Reactors, Boiliers, Mchy & Mech Appliance; Parts | 1.06 | 0.13 | -87.87 |
| | | 33 | Essential Oils & Resinoids; Perf, Cosmetic/Toilet Prep | 0.00 | 0.09 | 4373.64 |
| | | 90 | Optical, Photo, Cine, Meas, Checking, Precision, Etc | 0.04 | 0.06 | 32.91 |
| | | 40 | Rubber And Articles Thereof | 0.00 | 0.02 | 5894.12 |
| | | 39 | Plastics And Articles Thereof | 0.01 | 0.02 | 127.33 |
| | | 32 | Tanning/Dyeing Extract; Tannins & Derivs; Pigm Etc | 0.00 | 0.01 | 488.36 |
| | | 42 | Articles Of Leather; Saddlery/Harness; Travel Goods Etc | 0.02 | 0.01 | -59.29 |
| | | 68 | Art Of Stone, Plaster, Cement, Asbestos, Mica/Sim Mat | 0.00 | 0.01 | - |
| | | 76 | Aluminium And Articles Thereof | 0.00 | 0.00 | 8.40 |
| | | 48 | Paper & Paperboard; Art Of Paper Pulp, Paper/Paperboard | 0.00 | 0.00 | -44.28 |
| | | 28 | Inorgn Chem; Compds Of Prec Met, Radioact Elements Etc | 0.00 | 0.00 | 3798.80 |
| | | 73 | Articles Of Iron Or Steel | 0.00 | 0.00 | 3499.60 |
| | | 56 | Wadding, Felt & Nonwoven; Yarns; Twine, Cordage, Etc | 0.01 | 0.00 | -82.02 |

| Partner | Country of | | | | | % |
|----------|-------------|----------|---|------|------|--------|
| state | destination | Hs level | Description of Goods | 2005 | 2006 | change |
| | | 72 | Iron And Steel | 0.00 | 0.00 | 86.80 |
| | | 38 | Miscellaneous Chemical Products | 0.01 | 0.00 | -96.58 |
| | | 94 | Furniture; Bedding, Mattress, Matt Support, Cushion Etc | 0.01 | 0.00 | -96.66 |
| | | 34 | Tobacco And Manufactured Tobacco Substitutes | 0.00 | 0.00 | -98.01 |
| | | 21 | Miscellaneous Edible Preparations | 0.00 | 0.00 | |
| | | 4 digits | | | | 0.00 |
| | | 6309 | Worn Clothing And Other Worn Articles | 0.10 | 0.42 | 338.51 |
| | | 8703 | Motor Cars And Other Motor Vehicles For The Transport Of Persons | 0.28 | 0.20 | -30.23 |
| | | 3004 | Medicaments Of Mixed Or Unmixed Products, For Retail Sale | 0.00 | 0.17 | |
| | | 8504 | Electrical Transformers, Static Converters And Inductors | 0.21 | 0.11 | -47.37 |
| | | 3302 | Mixtures Of Odoriferous Substances Used As Raw Materials In Industry | 0.00 | 0.09 | |
| | | 8426 | Derricks; Cranes; Mobile Lifting Frames Trucks Fitted With A Crane | 0.11 | 0.08 | -25.5° |
| | | 9009 | Photocopying Apparatus | 0.04 | 0.06 | 43.4 |
| | | 8541 | Diodes, Transistors, Etc; Photosensitive Devices; Light Emitting Diodes | 0.00 | 0.02 | |
| | | 4011 | New Pneumatic Tyres, Of Rubber | 0.00 | 0.02 | |
| | | 8702 | Public-Transport Type Passenger Motor Vehicles | 0.00 | 0.01 | |
| | | 8705 | Special Purpose Motor Vehicles (Eg Crane, Fire-Fighting, Etc, Vehicles) | 0.00 | 0.01 | |
| | | 3903 | Polymers Of Styrene, In Primary Forms | 0.00 | 0.01 | |
| | | 3920 | Other Plates, Of Plastics, Not Reinforced, Etc | 0.00 | 0.01 | |
| | | 8471 | Automatic Data Processing Machines; Magnetic Readers, Nes | 0.00 | 0.01 | 194.3 |
| | | 8517 | Electrical Apparatus For Line Telephony Or Line Telegraphy | 0.00 | 0.01 | 205.1 |
| | | 3204 | Synthetic Organic Colouring Matter And Preparations And Products | 0.00 | 0.01 | 291.6 |
| | | 8709 | Works Trucks, Self-Propelled, Not Fitted With Lifting Equipment | 0.00 | 0.01 | |
| | | 4202 | Trunks, Suit-Cases; Handbags And Similar Items Of Leather, Etc | 0.02 | 0.01 | -59.29 |
| | | 8467 | Tools For Working In The Hand, Pneumatic Or With Non-Electric Motor | 0.00 | 0.01 | 337.63 |
| | | 6813 | Friction Material And Articles Thereof, Of Asbestos, For Brakes, Etc | 0.00 | 0.01 | |
| | | 8479 | Machines And Mechanical Appliances, Having Individual Functions, Nes | 0.52 | 0.01 | -98.56 |
| | | 8414 | Air/Vacuum Pumps, Air/Gas Compressors And Fans;Hoods With A Fan | 0.00 | 0.01 | 249.5 |
| Tanzania | Kenya | 2 digits | | | | 0.00 |
| | _ | 84 | Nuclear Reactors, Boilers, Mchy & Mech Appliance; Parts | 2.45 | 2.01 | -18.07 |
| | | 87 | Vehicles O/T Railw/Tranw Rool-Stock, Pts & Accessories | 1.16 | 0.94 | -19.02 |

| Partner state | Country of destination | Hs level | Description of Goods | 2005 | 2006 | % change |
|------------------|------------------------|----------|---|------|------|-------------|
| | | 63 | Other Made Up Textile Articles; Sets; Worn Clothing Etc | 0.43 | 0.34 | -20.19 |
| | | 82 | Tool, Implement, Cutlery, Spoon & Fork, Of Base Met Etc | 0.38 | 0.29 | -23.93 |
| | | 33 | Essential Oils & Resinoids; Perf, Cosmetic/Toilet Prep | 0.13 | 0.22 | 78.57 |
| | | 39 | Plastics And Articles Thereof | 0.08 | 0.22 | 185.70 |
| | | 85 | Electrical Mchy Equip Parts Thereof; Sound Recorder Etc | 1.67 | 0.18 | -89.3 |
| | | 61 | Art Of Apparel & Clothing Access, Knitted Or Crocheted | 0.04 | 0.09 | 112.8 |
| | | 37 | Photographic Or Cinematographic Goods | 0.00 | 0.08 | |
| | | 22 | Beverages, Spirits And Vinegar | 0.05 | 0.08 | 51.0 |
| | | 71 | Natural/Cultured Pearls, Prec Stones & Metals, Coin Etc | 0.00 | 0.07 | |
| | | 89 | Ships, Boats And Floating Structures | 0.01 | 0.06 | 940.7 |
| | | 83 | Miscellaneous Articles Of Basee Metal | 0.00 | 0.04 | 23681.3 |
| | | 24 | Tobacco And Manufactured Tobacco Substitutes | 0.06 | 0.04 | -34.5 |
| | | 38 | Miscellaneous Chemical Products | 0.11 | 0.03 | -75.1 |
| | | 11 | Prod Mill Indust; Malt; Starches; Insulin; Wheat Gluten | 0.00 | 0.03 | |
| | | 40 | Rubber And Articles Thereof | 0.11 | 0.03 | -77.3 |
| | | 76 | Aluminium And Articles Thereof | 0.12 | 0.02 | -79.4 |
| | | 90 | Optical, Photo, Cine, Meas, Checking, Precision, Etc | 0.15 | 0.02 | -84.3 |
| | | 30 | Pharmaceutical Products | 0.15 | 0.02 | -84.4 |
| | | 4 digits | | | | 0.0 |
| | | 8431 | Parts Suitable For Use With The Machinery Of 84.25 To 84.30 | 0.75 | 0.60 | -19.2 |
| | | 8704 | Motor Vehicles For The Transport Of Goods | 0.53 | 0.38 | -28.8 |
| | | 8445 | Machines For Preparing Textile Fibres; Spinning Machines, Etc | 0.00 | 0.38 | |
| | | 8471 | Automatic Data Processing Machines; Magnetic Readers, Nes | 0.85 | 0.35 | -58.3 |
| | | 6309 | Worn Clothing | 0.41 | 0.30 | -26.5 |
| | | 8201 | Hand Tools (Eg. Spades, Shovels, Mattocks, Picks, Hoes, Forks, Etc) | 0.00 | 0.27 | |
| | | 8422 | Dish Washing Machines; Machinery For Cleaning, Filling, Aerating | 0.00 | 0.20 | |
| | | 3303 | Perfumes And Toilet Water | 0.00 | 0.18 | 4058.9 |
| | | 3901 | Polymers Of Ethylene, In Primary Forms | 0.00 | 0.18 | |
| | | 8701 | Tractors (Excl. Tractors Of 87.09) | 0.26 | 0.18 | -31.8 |
| | | 8703 | Motor Cars And Other Motor Vehicles For The Transport Of Persons | 0.20 | 0.16 | -19.6 |
| | | 8708 | Parts And Accessories Of The Motor Vehicles Of 87.01 To 87.05 | 0.09 | 0.15 | 79.9 |
| | | 8426 | Derricks; Cranes; Mobile Lifting Frames Trucks Fitted With A Crane | 0.02 | 0.09 | 257.4 |

| Partner | Country of | | | | | % |
|---------|-------------|----------|--|-------|-------|---------|
| state | destination | Hs level | Description of Goods | 2005 | 2006 | change |
| | | 3707 | Chemical Preparations For Photographic Uses | 0.00 | 0.08 | |
| | | 2208 | Undenatured Ethyl Alcohol Of An Alcoholic Strength <80%; Spirits, Etc | 0.05 | 0.08 | 56.40 |
| | | 8459 | Machine-Tools For Drilling, Boring, Milling By Removing Metal | 0.00 | 0.07 | |
| | | 6113 | Garments Made Of Knitted/Crocheted Fabrics Heading | 0.00 | 0.07 | |
| | | 7117 | Imitation Jewellery | 0.00 | 0.06 | |
| | | 8716 | Trailers And Semi-Trailers; Other Vehicles, Not Machanically Propelled | 0.03 | 0.06 | 143.0 |
| | | 8413 | Pumps For Liquids; Liquid Elevators | 0.03 | 0.06 | 121.1 |
| | Uganda | 2 digits | | | | 0.0 |
| | | 10 | Cereals | 20.12 | 17.28 | -14.1 |
| | | 64 | Footwear, Gaiters And The Like; Parts Of Such Articles | 0.00 | 0.95 | |
| | | 84 | Nuclear Reactors, Boilers, Mchy & Mech Appliance; Parts | 0.92 | 0.74 | -19.8 |
| | | 63 | Other Made Up Textile Articles; Sets; Worn Clothing Etc | 0.28 | 0.73 | 165.9 |
| | | 15 | Animal/Veg Fats & Oil & Their Cleavage Products; Etc | 0.23 | 0.73 | 218.6 |
| | | 87 | Vehicles O/T Railw/Tranw Rool-Stock, Pts & Accessories | 1.40 | 0.62 | -55.7 |
| | | 31 | Fertilisers | 0.07 | 0.42 | 487.5 |
| | | 85 | Electrical Mchy Equip Parts Thereof; Sound Recorder Etc | 0.32 | 0.41 | 30.2 |
| | | 39 | Plastics And Articles Thereof | 0.10 | 0.41 | 325.7 |
| | | 40 | Rubber And Articles Thereof | 0.86 | 0.22 | -74.6 |
| | | 53 | Other Vegetable Textile Fibres; Paper Yarn & Woven Fab | 0.16 | 0.13 | -21.5 |
| | | 27 | Mineral Fuels, Oils & Product Of Their Distillation; Etc | 1.36 | 0.13 | -90.7 |
| | | 62 | Art Of Apparel & Clothing Access, Not Knitted/Crocheted | 0.04 | 0.12 | 171.5 |
| | | 56 | Wadding, Felt & Nonwoven; Yarns; Twine, Cordage, Etc | 0.06 | 0.08 | 42.6 |
| | | 90 | Optical, Photo, Cine, Meas, Checking, Precision, Etc | 0.00 | 0.08 | 2168.5 |
| | | 61 | Art Of Apparel & Clothing Access, Knitted Or Crocheted | 0.00 | 0.07 | |
| | | 69 | Ceramic Products | 0.00 | 0.06 | 13235.4 |
| | | 73 | Articles Of Iron And Steel | 0.15 | 0.05 | -66.7 |
| | | 38 | Miscellaneous Chemical Products | 0.04 | 0.03 | -10.8 |
| | | 82 | Tool, Implement, Cutlery, Spoon & Fork, Of Base Met Etc | 0.00 | 0.02 | 1897.6 |
| | | 4 digits | | | | 0.0 |
| | | 1001 | Wheat And Meslin | 20.12 | 17.28 | -14.1 |
| | | 6402 | Other Footwear With Outer Soles And Uppers Of Rubber Or Plastics | 0.00 | 0.87 | 1 |

| Partner state | Country of destination | Hs level | Description of Goods | 2005 | 2006 | % change |
|---------------|------------------------|----------|---|--------|-------|-------------|
| | | 1511 | Palm Oil And Its Fractions Wheather Or Not Refined Not Chemically Modified | 0.23 | 0.73 | 218.61 |
| | | 6309 | Worn Clothing | 0.09 | 0.73 | 670.10 |
| | | 3102 | Mineral Or Chemical Fertilizers, Nitrogenous | 0.01 | 0.42 | 3443.90 |
| | | 8701 | Tractors (Excl. Tractors Of 87.09) | 0.00 | 0.42 | _ |
| | | 3901 | Polymers Of Ethylene, In Primary Forms | 0.02 | 0.35 | 1472.00 |
| | | 4011 | New Pneumatic Tyres, Of Rubber | 0.63 | 0.22 | -65.79 |
| | | 8507 | Electric Accumulators (Incl. Separators Therefor) | 0.03 | 0.19 | 545.72 |
| | | 8407 | Spark-Ignition Reciprocating/Rotary Internal Combustion Piston Engines | 0.14 | 0.16 | 11.05 |
| | | 2710 | Petroleum Oils And Oils Obtained From Bituminous Minerals, Other Than Crude | 1.21 | 0.12 | -89.77 |
| | | 5310 | Woven Fabrics Of Jute Or Of Other Textile Bast Fibres, Of 53.03 | 0.16 | 0.11 | -30.29 |
| | | 6205 | Men'S Or Boys' Shirts | 0.00 | 0.11 | - |
| | | 8451 | Machinery, Nes, For Washing, Cleaning, Wringing, Drying, Ironing, Etc | 0.00 | 0.11 | - |
| | | 8474 | Machinery For Sorting, Agglomerating Earth, Stone, Ores, Etc | 0.00 | 0.11 | |
| | | 8504 | Electrical Transformers, Static Converters And Inductors | 0.10 | 0.10 | 8.02 |
| | | 8415 | Air Conditioning Machines | 0.10 | 0.09 | -4.46 |
| | | 6404 | Footwear With Rubber, Plastic, Leather Soles And Textile Uppers | 0.00 | 0.08 | - |
| | | 8455 | Metal-Rolling Mills And Rolls Therefor | 0.00 | 0.07 | - |
| | | 8704 | Motor Vehicles For The Transport Of Goods | 0.03 | 0.06 | 151.57 |
| Kenya | Uganda | 2 digits | | | | 0.00 |
| | | 27 | Mineral Fuels, Mineral Oils And Products Of Their Distillation; Bituminous Substances; Mineral Waxes. | 216.58 | 20.76 | -90.42 |
| | | 31 | Fertilisers. | 5.08 | 7.51 | 47.89 |
| | | 87 | Vehicles Other Than Railway Or Tramway Rolling-Stock, And Parts And Accessories Thereof. | 6.49 | 7.05 | 8.52 |
| | | 22 | Beverages, Spirits And Vinegar. | 0.67 | 6.51 | 876.77 |
| | | 84 | Nuclear Reactors, Boilers, Machinery And Mechanical Appliances; Parts Thereof. | 4.60 | 5.00 | 8.78 |
| | | 39 | Plastics And Articles Thereof. | 3.71 | 4.98 | 34.36 |
| | | 85 | Electrical Machinery And Equipment And Parts Thereof; | 1.60 | 1.90 | 18.61 |
| | | 94 | Furniture; Bedding, Mattresses, Mattress Supports, | 0.22 | 1.75 | 702.93 |
| | | 63 | Other Made Up Textile Articles; Sets; Worn Clothing And Worn Textile Articles; Rags. | 0.74 | 1.51 | 104.39 |
| | | 37 | Photographic Or Cinematographic Goods. | 1.58 | 1.29 | -18.13 |
| | | 33 | Essential Oils And Resinoids; Perfumery, Cosmetic Or Toilet Preparations. | 3.79 | 1.15 | -69.62 |
| | | 30 | Pharmaceutical Products. | 1.13 | 1.11 | -1.62 |
| | | 38 | Miscellaneous Chemical Products. | 1.00 | 1.10 | 9.62 |

| Dortner | Country of | | | | | % |
|---------------|-------------|--------------|--|--------------|--------------|-------------------|
| Partner state | destination | Hs level | Description of Goods | 2005 | 2006 | change |
| | | 29 | Organic Chemicals. | 1.12 | 0.92 | -18.04 |
| | | | Inorganic Chemicals; Organic Or Inorganic Compounds Of Precious Metals, Of Rare-Earth Metals, Of | | | |
| | | 28 | Radioactive Elements Or Of Isotopes. Oil Seeds And Oleaginous Fruits; Miscellaneous Grains, Seeds And Fruit; Industrial Or Medicinal Plants; Straw | 1.35 | 0.82 | -39.40 |
| | | 12 | And Fodder. | 0.19 | 0.50 | 169.45 |
| | | 48 | Paper And Paperboard; Articles Of Paper Pulp, Of Paper Or Of Paperboard. | 0.42 | 0.47 | 12.67 |
| | | 88 | Aircraft, Spacecraft, And Parts Thereof. | 0.36 | 0.45 | 24.04 |
| | | 19 | Preparations Of Cereals, Flour, Starch Or Milk; Pastrycooks' Products. | 0.69 | 0.45 | -34.35 |
| | | 40 | Printed Books, Newspapers, Pictures And Other Products Of The Printing Industry; Manuscripts, Typescripts | 0.00 | 0.04 | 40.00 |
| | | 49 | And Plans. | 0.66 | 0.34 | -49.32 |
| | | 4 digits | | | | 0.00 |
| | | 2710 | Petroleum Oils And Oils Obtained From Bituminous Minerals, Other Than Crude | 214.21 | 18.50 | -91.36 |
| | | 2207 | Ethyl Alcohol, Undenatured Of >=80% Alcohol, Denatured Spirits | 0.03 | 5.06 | 17580.48 |
| | | 3105 | Mineral Or Chemical Fertilizers, Nes; Other Fertilizers; Goods =<10Kg | 3.71 | 3.96 | 6.60 |
| | | 3102 | Mineral Or Chemical Fertilizers, Nitrogenous | 0.99 | 2.83 | 184.87 |
| | | 8701 | Tractors (Excl. Tractors Of 87.09) | 1.19 | 2.29 | 91.53 |
| | | 8702 | Public-Transport Type Passenger Motor Vehicles | 2.53 | 2.25 | -10.95 |
| | | 3901 3907 | Polymers Of Ethylene, In Primary Forms | 0.55 1.74 | 2.00 1.97 | 265.82 |
| | | 9402 | Polyethers And Epoxide Resins; Polyesters, In Primary Forms Medical, Surgical, Dental Furniture; Barbers' Chairs; Their Parts | 0.00 | 1.63 | 12.96 57336.88 |
| | | 2208 | Undenatured Ethyl Alcohol Of An Alcoholic Strength <80%; Spirits, Etc | 0.54 | 1.40 | 158.18 |
| | | 8438 | Machinery, Nes, For The Industrial Preparation Of Food Or Drink | 0.12 | 1.28 | 947.86 |
| | | 2711 | Petroleum Gases And Other Gaseous Hydrocarbons | 1.10 | 1.18 | 6.93 |
| | | 8424 | Appliances For SprayingLiquids/Powder; Fire Extinguishers, Etc | 1.33 | 1.13 | -14.94 |
| | | 3306 | Preparations For Oral Or Dental Hygiene (Incl. Denture Fixative) | 3.68 | 0.95 | -74.10 |
| | | 8703 | Motor Cars And Other Motor Vehicles For The Transport Of Persons | 0.92 | 0.93 | 0.51 |
| | | 2714 | Bitumen And Asphalt, Natural; Bituminous Or Oil Shale; Asphaltites | 0.62 | 0.87 | 39.41 |
| | | 8704 | Motor Vehicles For The Transport Of Goods | 1.44 | 0.84 | -41.80 |
| | | 6306 | Tarpaulins, Etc; Tents; Sails; Camping Equipment | 0.43 | 0.78 | 81.56 |
| | | 3104 | Mineral Or Chemical Fertilizers, Potassic | 0.23 | 0.70 | 210.47 |
| | | 3808 | Insecticides, Rodenticides And Similar Products, For Retail Sale | 0.57 | 0.65 | 12.85 |
| | Tanzania | 2 digits | | | | 0.00 |
| | | 27 | Mineral Fuels, Mineral Oils And Products Of Their Distillation; Bituminous Substances; Mineral Waxes. | 45.04 | 9.50 | -78.90 |

| Partner Country of state destination | | Hs level | Description of Goods | 2005 | 2006 | % change |
|--------------------------------------|--|----------|---|--------------|--------------|-----------------|
| | | 87 | Vehicles Other Than Railway Or Tramway Rolling-Stock, And Parts And Accessories Thereof. | 6.10 | 6.10 | -0.08 |
| | | 84 | Nuclear Reactors, Boilers, Machinery And Mechanical Appliances; Parts Thereof. | 3.09 | 2.60 | -15.78 |
| | | 39 | Plastics And Articles Thereof. | 1.23 | 1.50 | 22.57 |
| | | 38 | Miscellaneous Chemical Products. | 1.34 | 1.34 | 0.55 |
| | | 70 | Glass And Glassware. | 1.13 | 1.34 | 19.02 |
| | | 31 | Fertilisers. | 1.04 | 1.30 | 24.89 |
| | | 48 | Paper And Paperboard; Articles Of Paper Pulp, Of Paper Or Of Paperboard. | 0.56 | 1.29 | 129.40 |
| | | 30 | Pharmaceutical Products. Electrical Machinery And Equipment And Parts Thereof; Sound Recorders And Reproducers, Television Image | 1.04 | 1.23 | 18.53 |
| | | 85 | And Sound Recorders And Reproducers, And Parts And Accessories Of Such Articles. | 1.10 | 1.10 | -0.29 |
| | | 06 | Live Trees And Other Plants; Bulbs, Roots And The Like; Cut Flowers And Ornamental Foliage. | 0.00 | 0.99 | 20402.52 |
| | | 22 | Beverages, Spirits And Vinegar. Furniture; Bedding, Mattresses, Mattress Supports, Cushions And Similar Stuffed Furnishings; Lamps And Lighting Fittings, Not Elsewhere Specified Or Included; Illuminated Signs, Illuminated Name-Plates And The Like; | 0.08 | 0.92 | 985.81 |
| | | 94 | Prefabricated Buildings. | 0.25 | 0.91 | 258.76 |
| | | 73 | Articles Of Iron Or Steel. | 0.57 | 0.60 | 5.52 |
| | | 72 32 | Iron And Steel. Tanning Or Dyeing Extracts; Tannins And Their Derivatives; Dyes, Pigments And Other Colouring Matter; Paints And Varnishes; Putty And Other Mastics; Inks. | 1.24 0.38 | 0.57 0.53 | -54.24 40.78 |
| | | 12 | Oil Seeds And Oleaginous Fruits; Miscellaneous Grains, Seeds And Fruit; Industrial Or Medicinal Plants; Straw And Fodder. | 0.36 | 0.45 | 24.81 |
| | | 69 | Ceramic Products. Inorganic Chemicals; Organic Or Inorganic Compounds Of Precious Metals, Of Rare-Earth Metals, Of | 0.28 | 0.33 | 17.85 |
| | | 28 | Radioactive Elements Or Of Isotopes. | 0.65 | 0.30 | -53.75 |
| | | 63 | Other Made Up Textile Articles; Sets; Worn Clothing And Worn Textile Articles; Rags. | 0.14 | 0.28 | 106.68 |
| | | 4 digits | | | | 0.00 |
| | | 2710 | Petroleum Oils And Oils Obtained From Bituminous Minerals, Other Than Crude | 44.75 | 8.89 | -80.13 |
| | | 8703 | Motor Cars And Other Motor Vehicles For The Transport Of Persons | 0.53 | 1.45 | 172.88 |
| | | 8704 | Motor Vehicles For The Transport Of Goods | 3.13 | 1.41 | -54.93 |
| | | 7005 | Float Glass And Surface Ground Or Polished Glass, In Sheets | 0.90 | 1.26 | 40.71 |
| | | 3004 | Medicaments Of Mixed Or Unmixed Products, For Retail Sale | 0.96 | 1.18 | 22.54 |
| | | 3808 | Insecticides, Rodenticides And Similar Products, For Retail Sale | 0.88 | 1.11 | 25.93 |
| | | 3105 | Mineral Or Chemical Fertilizers, Nes; Other Fertilizers; Goods =<10Kg | 0.87 | 1.09 | 24.79 |
| | | 8702 | Public-Transport Type Passenger Motor Vehicles | 0.42 | 1.06 | 152.59 |

| Table 8c: | Intra-EAC Re | -Exports of | the major twenty products for 2006 compared to 2005, CIF values in USD millions | | | |
|---------------|------------------------|-------------|---|------|------|-------------|
| Partner state | Country of destination | Hs level | Description of Goods | 2005 | 2006 | % change |
| | | 0602 | Other Live Plants, Cuttings And Slips, Mushroom Spawn | 0.00 | 0.99 | 22964.32 |
| | | 2207 | Ethyl Alcohol, Undenatured Of >=80% Alcohol, Denatured Spirits | 0.00 | 0.79 | - |
| | | 8716 | Trailers And Semi-Trailers; Other Vehicles, Not Machanically Propelled | 0.04 | 0.74 | 1912.51 |
| | | 4801 | Newsprint, In Rolls Or Sheets | 0.22 | 0.72 | 223.63 |
| | | 9406 | Prefabricated Buildings | 0.01 | 0.62 | 6338.70 |
| | | 3904 | Polymers Of Vinyl Chloride And Halogenated Olefins, In Primary Forms | 0.41 | 0.54 | 31.28 |
| | | 7212 | Rolled Iron Or Non-Alloy Steel, <600Mm Wide, Clad, Plated Or Coated | 0.60 | 0.50 | -17.10 |
| | | 3204 | Synthetic Organic Colouring Matter And Preparations And Products | 0.33 | 0.49 | 48.98 |
| | | 8701 | Tractors (Excl. Tractors Of 87.09) | 0.52 | 0.48 | -7.08 |
| | | 1209 | Seeds, Fruits And Spores, Of A Kind Used For Sowing | 0.36 | 0.45 | 24.81 |
| | | 8413 | Pumps For Liquids; Liquid Elevators | 0.70 | 0.45 | -36.36 |
| | | 2712 | Petroleum Jelly; Paraffin Wax And Other Mineral Waxes, Etc | 0.00 | 0.43 | 23879.28 |

Source: Revenue Authorities and National Statistical Offices of Partner states

| Country of origin | Country Destination | Hs Level | Description of Goods | Value |
|----------------------|------------------------|--------------|--|-------|
| Rwanda | Kenya | 2 digits | | |
| | | 12 | Oil Seed, Oleagi Fruits; Miscell Grain, Seed, Fruit Etc | 0.00 |
| | | 27 | Mineral Fuels, Oils & Product Of Their Distillation; Etc | 2.25 |
| | | 29 | Organic Chemicals | 0.08 |
| | | 30 | Pharmaceutical Products | 0.01 |
| | | 35 | Albuminoidal Subs; Modified Starches; Glues; Enzymes | 0.00 |
| | | 40 | Rubber And Articles Thereof | 0.01 |
| | | 48 | Paper & Paperboard; Art Of Paper Pulp, Paper/Paperboard | 0.00 |
| | | 49 | Printed Books, Newspapers, Pictures & Other Product Etc | 0.00 |
| | | 63 | Other Made Up Textile Articles; Sets; Worn Clothing Etc | 0.02 |
| | | 72 | Iron And Steel | 0.09 |
| | | 73 | Articles Of Iron Or Steel | 0.08 |
| | | 76 | Aluminium And Articles Thereof | 0.00 |
| | | 82 | Tool, Implement, Cutlery, Spoon & Fork, Of Base Met Etc | 0.00 |
| | | 84 | Nuclear Reactors, Boiliers, Mchy & Mech Appliance; Parts | 2.50 |
| | | 85 | Electrical Mchy Equip Parts Thereof; Sound Recorder Etc | 0.15 |
| | | 87 | Vehicles O/T Railw/Tramw Roll-Stock, Pts & Accessories | 1.22 |
| | | 88 | Aircraft, Spacecraft, And Parts Thereof | 0.00 |
| | | 90 | Optical, Photo, Cine, Meas, Checking, Precision, Etc | 0.00 |
| | | 92 | Musical Instruments; Parts And Access Of Such Articles | 0.04 |
| | | 94 | Furniture; Bedding, Mattress, Matt Support, Cushion Etc | 0.05 |
| | | 4 digits | y,y, | |
| | | 2710 | Petroleum Oils, Etc, (Excl. Crude); Preparations Thereof, Nes | 2.25 |
| | | 2921 | Amine-Function Compounds | 0.08 |
| | | 7204 | Ferrous Waste And Scrap; Remelting Scrap Ingots Of Iron Or Steel | 0.08 |
| | | 7326 | Other Articles Of Iron Or Steel | 0.07 |
| | | 8414 | Air/Vacuum Pumps, Air/Gas Compressors And Fans;Hoods With A Fan | 0.03 |
| | | 8426 | Derricks; Cranes; Mobile Lifting Frames Trucks Fitted With A Crane | 0.02 |
| | | 8429 | Self-Propelled Bulldozers, Angledozers, Graders, Levellers, Etc | 1.96 |
| | | 8431 | Parts Suitable For Use With The Machinery Of 84.25 To 84.30 | 0.08 |
| | | 8471 | Automatic Data Processing Machines; Magnetic Readers, Nes | 0.03 |
| | | 8474 | Machinery For Sorting, Agglomerating Earth, Stone, Ores, Etc | 0.32 |
| | | 8479 | Machines And Mechanical Appliances, Having Individual Functions, Nes | 0.03 |
| | | 8502 | Electric Generating Sets And Rotary Converters | 0.00 |
| | | 8525 | Radio-Communication/Television Transmission Apparatus; Tv Cameras | 0.02 |
| | | 8701 | Tractors (Excl. Tractors Of 87.09) | 0.02 |
| | | 8703 | Motor Cars And Other Motor Vehicles For The Transport Of Persons | 0.00 |
| | | 8704 | Motor Vehicles For The Transport Of Goods | 0.03 |
| | | 8704 8708 | Parts And Accessories Of The Motor Vehicles Of 87.01 To 87.05 | 0.60 |
| | | 8716 | | 0.21 |
| | | 9208 | Trailers And Semi-Trailers; Other Vehicles, Not Machanically Propelled | 0.31 |
| | | 9405 | Musical Boxes, Fairground Organs, Etc; Decoy Calls And Whistles Lamps And Lighting Fittings, Nes; Illuminated Signs, Name-Plates, Etc | 0.02 |
| | Haanda | | Lamporana Lighting Fittings, 1905, manimated olyns, Namer rates, Ltc | 0.00 |
| | Uganda | 2 digits | Prod Mill Indust; Malt; Starches; Inulin; Wheat Gluten | 0.00 |
| | | 34 | | 0.00 |
| | <u> </u> | 37 | Soap, Organic Surface-Active Agents, Washing Prep, Etc Photographic Or Cinematographic Goods | 0.00 |

| ountry of origin | Country Destination | Hs Level | Description of Goods | Value |
|---------------------|------------------------|----------|---|-------|
| | | 39 | Plastics And Articles Thereof | 0.00 |
| | | 49 | Printed Books, Newspapers, Pictures & Other Product Etc | 0.00 |
| | | 51 | Wool, Fine/Coarse Animal Hair, Horsehair Yarn & Fabric | 0.01 |
| | | 52 | Cotton | 0.04 |
| | | 54 | Man-Made Filaments | 0.05 |
| | | 55 | Man-Made Staple Fibres | 0.01 |
| | | 63 | Other Made Up Textile Articles; Sets; Worn Clothing Etc | 0.02 |
| | | 68 | Art Of Stone, Plaster, Cement, Asbestos, Mica/Sim Mat | 0.01 |
| | | 72 | Iron And Steel | 0.00 |
| | | 73 | Articles Of Iron Or Steel | 0.00 |
| | | 76 | Aluminium And Articles Thereof | 0.04 |
| | | 82 | Tool, Implement, Cutlery, Spoon & Fork, Of Base Met Etc | 0.00 |
| | | 84 | Nuclear Reactors, Boiliers, Mchy & Mech Appliance; Parts | 0.15 |
| | | 85 | Electrical Mchy Equip Parts Thereof; Sound Recorder Etc | 0.49 |
| | | 87 | Vehicles O/T Railw/Tramw Roll-Stock, Pts & Accessories | 0.25 |
| | | 92 | Musical Instruments; Parts And Access Of Such Articles | 0.0 |
| | | 94 | Furniture; Bedding, Mattress, Matt Support, Cushion Etc | 0.00 |
| | | 4 digits | | |
| | | 1101 | Wheat Or Meslin Flour | 0.0 |
| | | 3401 | Soap; Organic Surface-Active Products In Bars, Etc; Paper With Soap,Etc | 0.0 |
| | | 5101 | Wool, Not Carded Or Combed | 0.0 |
| | | 5206 | Cotton Yarn, With <85% Cotton, Not Put Up For Retail Sale | 0.0 |
| | | 5209 | Woven Fabrics Of Cotton, With >=85% Cotton, >=200G/M2 | 0.0 |
| | | 5402 | Synthetic Filament Yarn, Nprs (Incl. Synthetic Monofilament) | 0.0 |
| | | 5503 | Synthetic Staple Fibres, Not Carded, Combed Or Processed For Spinning | 0.0 |
| | | 6309 | Worn Clothing And Other Worn Articles | 0.0 |
| | | 6802 | Worked Monumental/Building Stone; Mosaic Cubes; Granules, Chippings | 0.0 |
| | | 7604 | Aluminium Bars, Rods And Profiles | 0.04 |
| | | 8429 | Self-Propelled Bulldozers, Angledozers, Graders, Levellers, Etc | 0.0 |
| | | 8430 | Earth Moving Machinery, Nes; Pile-Drvers/Extractors; Snow-Ploughs | 0.0 |
| | | 8442 | Machines For Type-Setting, Making Printing Blocks; Printing Components | 0.0 |
| | | 8471 | Automatic Data Processing Machines; Magnetic Readers, Nes | 0.0 |
| | | 8501 | Electric Motors And Generators (Excl. Generating Sets) | 0.0 |
| | | 8515 | Soldering, Brazing, Welding And Hot Metal Spraying Machines/Apparatus | 0.0 |
| | | 8525 | Radio-Communication/Television Transmission Apparatus; Tv Cameras | 0.4 |
| | | 8703 | Motor Cars And Other Motor Vehicles For The Transport Of Persons | 0.03 |
| | | 8704 | Motor Vehicles For The Transport Of Goods | 0.2 |
| | | 9202 | Other String Musical Instruments (Eg Guitars, Violins, Harps) | 0.0 |
| | Tanzania | 2 digits | Outor carry madean maramente (Eg Canare, France) | 0.0 |
| | | 10 | Cereals | 0.0 |
| | | 11 | Prod Mill Indust; Malt; Starches; Inulin; Wheat Gluten | 0.0 |
| | | 38 | Miscellaneous Chemical Products | 0.0 |
| | | 49 | Printed Books, Newspapers, Pictures & Other Product Etc | 0.0 |
| | | 63 | Other Made Up Textile Articles; Sets; Worn Clothing Etc | 0.0 |
| | | 72 | Iron And Steel | 0.0 |
| | | 73 | Articles Of Iron Or Steel | 0.0 |

| Country of | Country | 11-1- | Description (October | ., . | | |
|-------------|---------------------------|----------------------|--|----------------|--|--|
| origin | Destination | Hs Level | Description of Goods | Values | | |
| | | 76 | Aluminium And Articles Thereof | 0.00 | | |
| | | 84 | Nuclear Reactors, Boiliers, Mchy & Mech Appliance; Parts | 0.00 | | |
| | | 85 | Electrical Mchy Equip Parts Thereof; Sound Recorder Etc | 0.00 | | |
| | | 87 | Vehicles O/T Railw/Tramw Roll-Stock, Pts & Accessories | 0.148 | | |
| | | 94 | Furniture; Bedding, Mattress, Matt Support, Cushion Etc | 0.002 | | |
| | | 95 | Toys, Games & Sports Requisites; Parts & Access Thereof | 0.00 | | |
| | | 4 digits | | | | |
| | | 1006 | Rice | 0.009 | | |
| | | 1101 | Wheat Or Meslin Flour | 0.003 | | |
| | | 3824 | Prepared Binders For Foundry Moulds Or Cores; Chemical Products And Preparations | 0.004 | | |
| | | 4901 | Printed Books, Brochures, Leaflets And Similar Printed Matter | 0.001 | | |
| | | 6306 | Tarpaulins, Etc; Tents; Sails; Camping Equipment | 0.003 | | |
| | | 6309 | Worn Clothing And Other Worn Articles | 0.022 | | |
| | | 7323 | Table, Kitchen Or Household Articles And Parts Thereof Of Iron Or Steel | 0.004 | | |
| | | 7615 | Table, Kitchen, Household And Sanitary Articles Of Aluminium | 0.00 | | |
| | | 8471 | Automatic Data Processing Machines; Magnetic Readers, Nes | 0.00 | | |
| | | 8474 | Machinery For Sorting, Agglomerating Earth, Stone, Ores, Etc | 0.006 | | |
| | | 8521 | Video Recording Or Reproducing Apparatus | 0.001 | | |
| | | 8701 | Tractors (Excl. Tractors Of 87.09) | 0.023 | | |
| | | 8702 | Public-Transport Type Passenger Motor Vehicles | 0.003 | | |
| | | 8703 | Motor Cars And Other Motor Vehicles For The Transport Of Persons | 0.073 | | |
| | | 8704 | Motor Vehicles For The Transport Of Goods | 0.038 | | |
| | | 8708 | Parts And Accessories Of The Motor Vehicles Of 87.01 To 87.05 | 0.007 | | |
| | | 8711 8712 | Motocycles (Incl. Mopeds) And Cycles Fitted With An Auxiliary Motor Bicycles And Other Cycles, Not Motorized | 0.003 0.001 | | |
| | | 8716 | Trailers And Semi-Trailers; Other Vehicles, Not Machanically Propelled | 0.00 | | |
| | 16 | 9405 | Lamps And Lighting Fittings, Nes; Illuminated Signs, Name-Plates, Etc | 0.001 | | |
| Burundi | Kenya | 2 digits 79 | Zinc And Articles Thereof | 0.032 | | |
| | | 96 | Miscellaneous Manufactured Articles | 0.028 | | |
| | | 72 | Iron And Steel | 0.003 | | |
| | | 4 digits 7902 | Zina Wasta And Saran | 0.032 | | |
| | | 9605 | Zinc Waste And Scrap Travel Sets For Personal Toilet, Sewing Or Shoe Or Clothes Cleaning | 0.032 | | |
| | | 7204 | Ferrous Waste And Scrap; Remelting Scrap Ingots Of Iron Or Steel | 0.003 | | |
| | Uganda | 2 digits | | | | |
| | | 72 79 | Iron And Steel | 0.098 | | |
| | | 4 digits | Zinc And Articles Thereof | 0.008 | | |
| | | 7204 | Ferrous Waste And Scrap; Remelting Scrap Ingots Of Iron Or Steel | 0.098 | | |
| | 7902 Zinc Waste And Scrap | | | | | |
| | Tanzania | 2 digits | Jean And Stool | 0.000 | | |
| | | 72 4 digits | Iron And Steel | 0.006 | | |
| | | 7204 | Ferrous Waste And Scrap; Remelting Scrap Ingots Of Iron Or Steel | 0.006 | | |

Source: Revenue Authorities and National Statistical Offices

| Country | Country | | | |
|-----------|-------------|----------|--|--------|
| of origin | Destination | Hs Level | Description of Goods | Values |
| Rwanda | Kenya | 2 digits | | |
| | | 27 | Mineral Fuels, Oils & Product Of Their Distillation; Etc | 0.422 |
| | | 84 | Nuclear Reactors, Boiliers, Mchy & Mech Appliance; Parts | 0.169 |
| | | 72 | Iron And Steel | 0.058 |
| | | 85 | Electrical Mchy Equip Parts Thereof; Sound Recorder Etc | 0.057 |
| | | 39 | Plastics And Articles Thereof | 0.043 |
| | | 63 | Other Made Up Textile Articles; Sets; Worn Clothing Etc | 0.034 |
| | | 90 | Optical, Photo, Cine, Meas, Checking, Precision, Etc | 0.032 |
| | | 92 | Musical Instruments; Parts And Access Of Such Articles | 0.027 |
| | | 87 | Vehicles O/T Railw/Tramw Roll-Stock, Pts & Accessories | 0.025 |
| | | 48 | Paper & Paperboard; Art Of Paper Pulp, Paper/Paperboard | 0.017 |
| | | 17 | Sugars And Sugar Confectionery | 0.017 |
| | | 49 | Printed Books, Newspapers, Pictures & Other Product Etc | 0.007 |
| | | 40 | Rubber And Articles Thereof | 0.005 |
| | | 94 | Furniture; Bedding, Mattress, Matt Support, Cushion Etc | 0.004 |
| | | 20 | Prep Of Vegetable, Fruit, Nuts Or Other Parts Of Plants | 0.004 |
| | | 76 | Aluminium And Articles Thereof | 0.002 |
| | | 62 | Art Of Apparel & Clothing Access, Not Knitted/Crocheted | 0.000 |
| | | 30 | Pharmaceutical Products | 0.000 |
| | | 57 | Carpets And Other Textile Floor Coverings | 0.000 |
| | | 42 | Articles Of Leather; Saddlery/Harness; Travel Goods Etc | 0.000 |
| | | 4 digits | | |
| | | 2710 | Petroleum Oils, Etc, (Excl. Crude); Preparations Thereof, Nes | 0.412 |
| | | 8478 | Machinery For Preparing Or Making Up Tobacco, Nes | 0.107 |
| | | 7204 | Ferrous Waste And Scrap; Remelting Scrap Ingots Of Iron Or Steel | 0.058 |
| | | 8429 | Self-Propelled Bulldozers, Angledozers, Graders, Levellers, Etc | 0.044 |
| | | 6309 | Worn Clothing And Other Worn Articles | 0.034 |
| | | 9202 | Other String Musical Instruments (Eg Guitars, Violins, Harps) | 0.027 |
| | | 8527 | Reception Apparatus For Radio-Broadcasting | 0.024 |
| | | 9027 | Instruments And Apparatus For Physical Or Chemical Analysis, Etc | 0.021 |
| | | 8703 | Motor Cars And Other Motor Vehicles For The Transport Of Persons | 0.020 |
| | | 3924 | Tableware, Kitchenware And Toilet Articles, Of Plastics | 0.017 |
| | | 3923 | Articles For The Of Goods, Of Plastics; Stopers, Etc, Of Plastics | 0.017 |
| | | 1704 | Sugar Confectionery (Incl. White Chocolate), Not Containing Cocoa | 0.017 |
| | | 4821 | Paper Or Paperboard Labels Of All Kinds, Whether Or Not Printed | 0.011 |
| | | 8502 | Electric Generating Sets And Rotary Converters | 0.010 |
| | | 8525 | Radio-Communication/Television Transmission Apparatus; Tv Cameras | 0.010 |
| | | 2712 | Petroleum Jelly; Paraffin Wax And Other Mineral Waxes, Etc | 0.009 |
| | | 8426 | Derricks; Cranes; Mobile Lifting Frames Trucks Fitted With A Crane | 0.008 |
| | | 4910 | Calendars Of Any Kind, Printed, Including Calendar Blocks | 0.007 |
| | | 4813 | Cigarette Paper | 0.006 |
| | | 8708 | Parts And Accessories Of The Motor Vehicles Of 87.01 To 87.05 | 0.005 |

| Table 8e: T | wenty Major | Re-exports of | Rwanda and Burundi to EAC countries for 2006 (Value in US\$ millions) | |
|-------------------|------------------------|---------------|--|----------------|
| Country of origin | Country Destination | Hs Level | Description of Goods | Values |
| | Tanzania | 2 digits | | |
| | | 87 | Vehicles O/T Railw/Tramw Roll-Stock, Pts & Accessories | 0.268 |
| | | 26 | Ores, Slag And Ash | 0.077 |
| | | 40 | Rubber And Articles Thereof | 0.029 |
| | | 63 | Other Made Up Textile Articles; Sets; Worn Clothing Etc | 0.015 |
| | | 84 | Nuclear Reactors, Boiliers, Mchy & Mech Appliance; Parts | 0.006 |
| | | 07 | Edible Vegetables And Certain Roots And Tubers | 0.001 |
| | | 76 | Aluminium And Articles Thereof | 0.000 |
| | | 94 | Furniture; Bedding, Mattress, Matt Support, Cushion Etc | 0.000 |
| | | 72 | Iron And Steel | 0.000 |
| | | 85 | Electrical Mchy Equip Parts Thereof; Sound Recorder Etc | 0.000 |
| | | | Licented many Equip 1 and Thereof, Count Necource Etc | 0.000 |
| | | 4 digits | Parts And Accessories Of The Motor Vehicles Of 87.01 To 87.05 | 0.044 |
| | | 8708 | | 0.241 |
| | | 2615 | Niobium, Tantalum, Vanadium Or Zirconium Ores And Concentrates | 0.077 |
| | | 4012 | Retreaded Or Used Pneumatic Tyres Of Rubber; Solid Tyres, Of Rubber | 0.029 |
| | | 6309 | Worn Clothing And Other Worn Articles | 0.015 |
| | | 8703 | Motor Cars And Other Motor Vehicles For The Transport Of Persons | 0.014 |
| | | 8711 | Motocycles (Incl. Mopeds) And Cycles Fitted With An Auxiliary Motor | 0.006 |
| | | 8701 | Tractors (Excl. Tractors Of 87.09) | 0.006 |
| | | 8414 | Air/Vacuum Pumps, Air/Gas Compressors And Fans; Hoods With A Fan | 0.005 |
| | | 8473 | Parts And Accessories Suitable For Machines Of 84.69 To 84.72 | 0.001 |
| | | 0714 | Roots And Tubers With High Starch Content, Fresh Or Dried | 0.001 |
| | | 7615 | Table, Kitchen, Household And Sanitary Articles Of Aluminium | 0.000 |
| | | 9403 | Other Furniture And Parts Thereof | 0.000 |
| | | 7204 | Ferrous Waste And Scrap; Remelting Scrap Ingots Of Iron Or Steel | 0.000 |
| | | 8704 | Motor Vehicles For The Transport Of Goods | 0.000 |
| | | 8517 | Electrical Apparatus For Line Telephony Or Line Telegraphy | 0.000 |
| | Uganda | 2 digits | | |
| | | 84 | Nuclear Reactors, Boiliers, Mchy & Mech Appliance; Parts | 0.364 |
| | | 30 | Pharmaceutical Products | 0.043 |
| | | 87 | Vehicles O/T Railw/Tramw Roll-Stock, Pts & Accessories | 0.042 |
| | | 85 | Electrical Mchy Equip Parts Thereof; Sound Recorder Etc | 0.028 |
| | | 64 | Footwear, Gaiters And The Like; Parts Of Such Articles | 0.026 |
| | | 39 | Plastics And Articles Thereof | 0.019 |
| | | 52 | Cotton | 0.016 |
| | | 48 | Paper & Paperboard; Art Of Paper Pulp, Paper/Paperboard | 0.015 |
| | | 54 | Man-Made Filaments | 0.014 |
| | | 95 72 | Toys, Games & Sports Requisites; Parts & Access Thereof Iron And Steel | 0.011 0.009 |
| | | 63 | Other Made Up Textile Articles; Sets; Worn Clothing Etc | 0.008 |
| | | 32 | Tanning/Dyeing Extract; Tannins & Derivs; Pigm Etc | 0.006 |
| | | 92 | Musical Instruments; Parts And Access Of Such Articles | 0.004 |
| | | 94 | Furniture; Bedding, Mattress, Matt Support, Cushion Etc | 0.002 |

| Table 8e: | Twenty Major | Re-exports of | Rwanda and Burundi to EAC countries for 2006 (Value in US\$ millions) | |
|-------------------|------------------------|---------------|---|--------|
| Country of origin | Country Destination | Hs Level | Description of Goods | Values |
| | | 49 | Printed Books, Newspapers, Pictures & Other Product Etc | 0.001 |
| | | 76 | Aluminium And Articles Thereof | 0.000 |
| | | 22 | Beverages, Spirits And Vinegar | 0.000 |
| | | 97 | Works Of Art, Collectors' Pieces And Antiques | 0.000 |
| | | 4 digits | | |
| | | 8430 | Earth Moving Machinery, Nes; Pile-Drvers/Extractors; Snow-Ploughs | 0.099 |
| | | 8429 | Self-Propelled Bulldozers, Angledozers, Graders, Levellers, Etc | 0.055 |
| | | 8414 | Air/Vacuum Pumps, Air/Gas Compressors And Fans;Hoods With A Fan | 0.051 |
| | | 3004 | Medicaments Of Mixed Or Unmixed Products, For Retail Sale | 0.043 |
| | | 6404 | Footwear With Rubber, Plastic, Leather Soles And Textile Uppers | 0.026 |
| | | 5206 | Cotton Yarn, With <85% Cotton, Not Put Up For Retail Sale | 0.016 |
| | | 4821 | Paper Or Paperboard Labels Of All Kinds, Whether Or Not Printed | 0.014 |
| | | 5402 | Synthetic Filament Yarn, Nprs (Incl. Synthetic Monofilament) | 0.014 |
| | | 7204 | Ferrous Waste And Scrap; Remelting Scrap Ingots Of Iron Or Steel | 0.009 |
| | | 6309 | Worn Clothing And Other Worn Articles | 0.008 |
| | | 3924 | Tableware, Kitchenware And Toilet Articles, Of Plastics | 0.007 |
| | | 3925 | Builders' Ware Of Plastics, Nes | 0.007 |
| | | 3215 | Printing Ink, Writing Or Drawing Ink And Other Inks | 0.006 |
| | | 8423 | Weighing Machinery; Weighing Machine Weights Of All Kinds | 0.005 |
| | | 3921 | Other Plates, Sheets, Film, Foil And Strip, Of Plastics | 0.003 |
| | | 3923 | Articles For The Of Goods, Of Plastics; Stopers, Etc, Of Plastics | 0.003 |
| | | 4901 | Printed Books, Brochures, Leaflets And Similar Printed Matter | 0.001 |
| | | 4819 | Cartons, Boxes, Etc; Box Files, Etc, Of Paper, Paperboard, Etc | 0.001 |
| | | 7615 | Table, Kitchen, Household And Sanitary Articles Of Aluminium | 0.000 |
| | | 2203 | Beer Made From Malt | 0.000 |
| Burundi | Kenya | 2 digits | | |
| | | 79 | Zinc And Articles Thereof | 0.087 |
| | | 72 | Iron And Steel | 0.013 |
| | | 96 | Miscellaneous Manufactured Articles | 0.006 |
| | | 48 | Paper & Paperboard; Art Of Paper Pulp, Paper/Paperboard | 0.005 |
| | | 49 | Printed Books, Newspapers, Pictures & Other Product Etc | 0.001 |
| | | 85 | Electrical Mchy Equip Parts Thereof; Sound Recorder Etc | 0.001 |
| | | 4 digits | | |
| | | 7902 | Zinc Waste And Scrap | 0.087 |
| | | 7204 | Ferrous Waste And Scrap; Remelting Scrap Ingots Of Iron Or Steel | 0.013 |
| | | 9605 | Travel Sets For Personal Toilet, Sewing Or Shoe Or Clothes Cleaning | 0.006 |
| | | 4823 | Other Paper, Cut To Size Or Shape; Articles Of Paper, Etc, Nes | 0.005 |
| | | 4901 | Printed Books, Brochures, Leaflets And Similar Printed Matter | 0.001 |
| | | 8519 | Turntables, Record-Players, Cassette-Players, Etc, Unable To Record | 0.001 |
| | Uganda | 2 digits | | |
| | | 72 | Iron And Steel | 0.483 |

| Table 8e: | Twenty Major | Re-exports of | Rwanda and Burundi to EAC countries for 2006 (Value in US\$ millions) | |
|-------------------|------------------------|---------------|--|--------|
| Country of origin | Country Destination | Hs Level | Description of Goods | Values |
| | | 79 | Zinc And Articles Thereof | 0.005 |
| | | 96 | Miscellaneous Manufactured Articles | 0.001 |
| | | 63 | Other Made Up Textile Articles; Sets; Worn Clothing Etc | 0.001 |
| | | 69 | Other Made Up Textile Articles; Sets; Worn Clothing Etc | 0.001 |
| | | 4 digits | | |
| | | 7204 | Ferrous Waste And Scrap; Remelting Scrap Ingots Of Iron Or Steel | 0.483 |
| | | 7902 | Zinc Waste And Scrap | 0.005 |
| | | 9605 | Travel Sets For Personal Toilet, Sewing Or Shoe Or Clothes Cleaning | 0.001 |
| | | 6309 | Worn Clothing And Other Worn Articles | 0.001 |
| | | 6911 | Tableware, Kithenware, Other Household Articles, Of Porcelain Or China | 0.001 |
| | Tanzania | 2 digits | | |
| | | 72 | Iron And Steel | 0.018 |
| | | 29 | Organic Chemicals | 0.001 |
| | | 38 | Miscellaneous Chemical Products | 0.001 |
| | | 4 digits | | |
| | | 7204 | Ferrous Waste And Scrap; Remelting Scrap Ingots Of Iron Or Steel | 0.018 |
| | | 2921 | Amine-Function Compounds | 0.001 |
| | | 3808 | Insecticides, Rodenticides And Similar Products, For Retail Sale | 0.001 |

Source: Revenue Authorities and National Statistical Offices

| HS | | Uganda | | | | Tanzan | ia | Kenya | | |
|------------|--|--------|--------|-----------|-------|--------|----------|-------|-------|----------|
| Subheading | Description of Goods | 2005 | 2006 | % change | 2005 | 2006 | % change | 2005 | 2006 | % change |
| 0401 | Milk And Cream, Not Concentrated Or Sweetened | 0.005 | 0.042 | 679.19 | 0.802 | 0.555 | -30.75 | 0.080 | 0.159 | 100.48 |
| 0402 | Milk And Cream, Concentrated Or Sweetened | 0.203 | 2.064 | 917.20 | 0.001 | 0.004 | 220.10 | 0.004 | 0.088 | 2065.30 |
| 1001 | Wheat And Meslin | 6.166 | 0.817 | -86.75 | 0.005 | 0.000 | -100.00 | 0.000 | 0.005 | - |
| 1005 | Maize(Corn) | 0.862 | 0.132 | -84.66 | 1.027 | 2.233 | 117.44 | 2.955 | 0.776 | -73.73 |
| 1006 | Rice | 0.910 | 0.373 | -59.05 | 0.004 | 0.071 | 1634.05 | 0.369 | 0.080 | -78.29 |
| 1101 | Wheat Flour | 0.016 | 0.016 | -1.83 | 0.004 | 0.000 | -95.68 | 0.175 | 0.120 | -31.24 |
| 1102 | Cereal Flours, (Excl. Wheat Or Meslin) | 0.000 | 0.000 | 0.00 | 0.000 | 0.000 | - | 0.091 | 0.009 | - |
| 1701 | Cane Or Beet Sugar And Chemically Pure Sucrose, In Solid Form | 5.417 | 4.597 | -15.14 | 0.035 | 0.005 | -86.90 | 0.000 | 0.005 | - |
| 2203 | Beer Made From Malt | 0.000 | 0.000 | 0.00 | 0.000 | 0.000 | _ | 0.129 | 0.000 | _ |
| 2402 | Cigars, Cigarillos, Cigarettes, Etc, Of Tobacco Or Tobacco Substitutes | 0.818 | 5.522 | 575.21 | 0.167 | 0.175 | 4.68 | 0.003 | 0.001 | -78.59 |
| 2523 | Portland Cement, Aluminous Cement, Persulphate Cement, Etc | 30.126 | 26.633 | -11.59 | 0.153 | 0.884 | 477.76 | 0.000 | 0.003 | _ |
| 3303 | Perfumes And Toilet Water | 0.000 | 0.000 | _ | 0.000 | 0.000 | _ | 0.001 | 0.000 | _ |
| 3307 | Shaving Preparations, Personal Deodorants, Etc, Nes; Room Deodorizers | 0.000 | 0.000 | - | 0.000 | 0.000 | - | 0.001 | 0.000 | - |
| 3605 | Matches, Other Than Pyrotechnic Articles Of Heading No 3604 | 0.000 | 0.011 | 572764.32 | 0.011 | 0.000 | -100.00 | 0.000 | 0.184 | - |
| 4421 | Other Articles Of Wood | 0.000 | 0.000 | - | 0.000 | 0.000 | - | 0.001 | 0.000 | - |
| 5208 | Woven Fabrics Of Cotton, With >=85% Cotton, But <200G/M2 | 0.004 | 0.048 | 1076.22 | 0.006 | 0.008 | 43.69 | 0.054 | 0.349 | 551.77 |
| 5210 | Woven Cotton Fabrics With Man-Made Fibres And <85% Cotton, =<200G/M2 | 0.000 | 0.000 | - | 0.007 | 0.000 | - | 0.036 | 0.000 | - |
| 5211 | Woven Cotton Fabrics With Man-Made Fibres, With <85% Cotton, >200G/M2 | 0.003 | 0.002 | -46.10 | 0.000 | 0.041 | | 0.025 | 0.010 | -59.49 |
| 5212 | Other Woven Fabrics Of Cotton, Nes | 0.001 | 0.002 | 244.52 | 0.005 | 0.000 | -100.00 | 0.000 | 0.028 | - |
| 5513 | Woven Fabrics, <85% Synthetic Staple Fibres, With Cotton, =<170G/M2 | 0.097 | 0.201 | 107.62 | 0.001 | 0.000 | -100.00 | 0.000 | 0.000 | - |
| 5514 | Woven Fabrics, <85% Synthetic Fibres, Mixed With Cotton, >170G/M2 | 0.036 | 0.041 | 13.48 | 0.000 | 0.000 | - | | | - |
| 6211 | Track Suits, Ski Suits And Swimwear; Other Than Garments | 0.004 | 0.043 | 1014.21 | 0.003 | 0.010 | 207.90 | 0.015 | 0.000 | -100.00 |
| 6302 | Bed Linen, Table Linen, Toilet Linen And Kitchen Linen | 0.016 | 0.016 | 2.10 | 0.129 | 0.103 | -20.46 | 0.000 | 0.014 | - |
| 6305 | Sacks And Bags, Used For Packing Goods | 0.200 | 0.351 | 75.48 | 0.066 | 0.045 | -31.95 | 0.000 | 0.000 | - |
| 6309 | Worn Clothing | 0.508 | 0.533 | 4.84 | 0.096 | 0.404 | 319.25 | 0.055 | 0.002 | -96.84 |
| 8309 | Stoppers, Caps And Lids | 3.603 | 4.975 | 38.07 | 0.128 | 0.025 | -80.42 | 0.000 | 0.000 | - |
| 8506 | Primary Cells And Primary Batteries | 0.290 | 0.616 | 112.54 | 0.087 | 0.119 | 36.49 | 0.000 | 0.000 | - |
| 8704 | Motor Vehicles For The Transport Of Goods | 0.000 | 0.000 | 0.00 | 0.000 | 0.000 | 0.00 | 0.004 | 0.000 | |

Source: Revenue Authorities and National Statistical Offices of Partner states.

| Table 9b: Im | ports of Sensitive Products from Non-EAC countries, 2005 and 2006 (US\$ mil | lion) | | | | | | | | |
|--------------|---|-------|--------|----------|--------|----------|----------|--------|--------|----------|
| нѕ | | | Ugano | la | | Tanzania | | | Kenya | |
| Subheading | Description of Goods | 2005 | 2006 | % change | 2005 | 2006 | % change | 2005 | 2006 | % change |
| 0401 | Milk And Cream, Not Concentrated Or Sweetened | 0.03 | 0.03 | -13.97 | 0.718 | 1.109 | 54.47 | 0.11 | 0.05 | -51.19 |
| 0402 | Milk And Cream, Concentrated Or Sweetened | 1.53 | 0.56 | -63.43 | 0.735 | 0.918 | 24.93 | 1.16 | 3.24 | 180.10 |
| 1001 | Wheat And Meslin | 83.98 | 109.47 | 30.35 | 65.533 | 102.477 | 56.37 | 108.12 | 110.92 | 2.59 |
| 1005 | Maize(Corn) | 5.82 | 4.27 | -26.62 | 2.840 | 48.891 | 1621.48 | 5.60 | 15.98 | 185.26 |
| 1006 | Rice | 16.49 | 13.05 | -20.90 | 8.573 | 11.788 | 37.49 | 55.24 | 62.89 | 13.84 |
| 1101 | Wheat Or Meslin Flour | 0.61 | 0.11 | -81.30 | 0.828 | 0.998 | 20.56 | 0.75 | 0.36 | -52.40 |
| 1102 | Cereal Flours, (Excl. Wheat Or Meslin) | 0.00 | 0.00 | - | 0.000 | 0.000 | - | 0.00 | 1.88 | 52477.27 |
| 1701 | Cane Or Beet Sugar And Chemically Pure Sucrose, In Solid Form | 18.28 | 31.00 | 69.60 | 22.578 | 26.713 | 18.31 | 48.49 | 67.18 | 38.55 |
| 2402 | Cigars, Cigarillos, Cigarettes, Etc, Of Tobacco Or Tobacco Substitutes | 0.45 | 0.12 | -73.93 | 0.250 | 0.141 | -43.70 | 1.24 | 1.46 | 17.73 |
| 2403 | Other Manufactured Tobacco And Substitutes; Homogenized Tobacco, Etc | 0.00 | 0.00 | - | 0.176 | 0.248 | 41.18 | 0.13 | 0.00 | -99.83 |
| 2523 | Portland Cement, Aluminous Cement, Persulphate Cement, Etc | 13.74 | 21.06 | 53.28 | 4.928 | 6.976 | 41.58 | 0.21 | 0.10 | -51.14 |
| 3605 | Matches (Excl.Pyrotechnic Articles Of 36.04) | 3.12 | 2.41 | -22.83 | 0.655 | 0.613 | -6.37 | 3.83 | 5.03 | 31.37 |
| 5208 | Woven Fabrics Of Cotton, With >=85% Cotton, But <200G/M2 | 2.27 | 2.99 | 31.79 | 7.000 | 6.665 | -4.78 | 0.00 | 0.02 | 7088.12 |
| 5209 | WOVEN FABRIC OF COTTON >=85% WEIGHT OF COTTON, WEIGHING >200G/M2 | 0.00 | 0.00 | - | 0.071 | 0.035 | -50.58 | 0.00 | 0.00 | - |
| 5210 | Woven Cotton Fabrics With Man-Made Fibres And <85% Cotton, =<200G/M2 | 0.00 | 0.00 | • | 0.051 | 0.060 | 18.71 | 0.00 | 0.00 | - |
| 5211 | Woven Cotton Fabrics With Man-Made Fibres, With <85% Cotton, >200G/M2 | 0.30 | 0.03 | -88.42 | 0.214 | 0.034 | -83.96 | 0.00 | 0.00 | - |
| 5212 | Other Woven Fabrics Of Cotton, Nes | 0.05 | 0.05 | -11.35 | 0.101 | 0.091 | -9.79 | 0.15 | 0.07 | -52.63 |
| 5513 | Woven Fabrics, <85% Synthetic Staple Fibres, With Cotton, =<170G/M2 | 5.32 | 4.40 | -17.35 | 0.727 | 0.952 | 31.07 | 0.00 | 0.00 | - |
| 5514 | Woven Fabrics, <85% Synthetic Fibres, Mixed With Cotton, >170G/M2 | 2.18 | 2.29 | 5.03 | 0.000 | 0.000 | - | 0.00 | 0.01 | - |
| 6211 | Track Suits, Ski Suits And Swimwear; Other Than Garments | 0.63 | 0.61 | -3.26 | 0.792 | 0.946 | 19.41 | 0.00 | 0.01 | 139.32 |
| 6302 | Bed Linen, Table Linen, Toilet Linen And Kitchen Linen | 1.34 | 2.61 | 94.60 | 2.135 | 2.001 | -6.26 | 0.22 | 0.25 | 13.52 |
| 6305 | Sacks And Bags, Used For Packing Goods | 2.75 | 2.00 | -27.25 | 0.501 | 1.187 | 137.07 | 1.54 | 3.51 | 127.89 |
| 6309 | Worn Clothing And Other Worn Articles | 24.72 | 24.00 | -2.93 | 24.136 | 23.320 | -3.38 | 27.52 | 38.36 | 39.38 |
| 8309 | Stoppers, Caps And Lids, Capsules For Bottles Of Base Metal | 0.26 | 0.22 | -17.51 | 2.366 | 1.835 | -22.46 | 0.17 | 0.00 | -99.68 |
| 8506 | Primary Cells And Primary Batteries | 10.20 | 11.38 | 11.62 | 1.451 | 2.064 | 42.24 | 4.16 | 4.74 | 13.93 |

Source: Revenue Authorities and National Statistical Offices

| Partner State | HS chapter | Hs Description | 2005 | 2006 | %age change |
|---------------|------------|--|--------|----------|-------------|
| Uganda | | | | | |
| | 17 | Sugars and Sugar Confectionary | 7.10 | 4.53 | -36.14 |
| | 22 | Beverages, Spirits and Vineger | 7.27 | 12.94 | 78.08 |
| | 24 | Tobacco and Manufactured Tobacco substitutes | 0.72 | 4.73 | 554.68 |
| | 27 | Petroleum Oils, Etc, (Excl. Crude); Preparations Threof, Nes | 336.68 | 407.89 | 21.15 |
| | 39 | Plastics and Articles Threof | 0.59 | 0.30 | -48.43 |
| | | Subtotal | 352.35 | 430.39 | 22.15 |
| Kenya | | | | | 0.00 |
| | 20 | Preparations of vegetables, fruit, nuts or other parts of plants. | 1.78 | 3.28 | 84.03 |
| | 21 | Miscellaneous edible preparations. | 1.93 | 2.75 | 42.61 |
| | 22 | Beverages, spirits and vinegar. | 15.43 | 16.32 | 5.79 |
| | 24 | Tobacco and manufactured tobacco substitutes. | 0.73 | 0.46 | -36.43 |
| | 27 | Mineral fuels, mineral oils and products of their distillation | 640.99 | 889.84 | 38.82 |
| | 33 | Essential oils and resinoids; perfumery, cosmetic or toilet preparations. | 11.10 | 12.14 | 9.37 |
| | 71 | Natural or cultured pearls, precious or semi-precious stones, precious metals, | 2.00 | 1.08 | -46.04 |
| | 87 | Vehicles other than railway or tramway rolling-stock, and parts and accessories thereof. | 161.99 | 217.81 | 34.46 |
| | | Subtotal | 835.96 | 1,143.71 | 36.81 |
| Tanzania | | | | | 0.00 |
| | 22 | Beverages, Spirits And Vinegar | 10.24 | 13.24 | 29.23 |
| | 24 | Tobacco And Manufactured Tobacco Substitutes | 0.42 | 0.29 | -30.93 |
| | 27 | Mineral Fuels, Oils & Product Of Their Distillation; Etc | 610.77 | 727.00 | 19.03 |
| | 39 | Plastics And Articles Thereof | 0.13 | 0.16 | 29.89 |
| | 87 | Vehicles O/T Railw/Tramw Roll-Stock, Pts & Accessories | 49.54 | 76.21 | 53.83 |
| <u> </u> | | Subtotal | 671.10 | 816.90 | 21.72 |

Source: Revenue Authorities and National Statistical Offices of Partner states

| Table11a: Cu | istoms Revenue collected by EAC Partne | er states, 2005- | 2006, Valu | ies in US\$ | millions | | | |
|---------------|--|------------------|------------|-------------|----------|--------|--------|----------|
| Partner state | Tax head | 200 | 5 | 20 | 006 | 2005 | 2006 | 2006 |
| | | | | | | Perfor | mance | |
| | | Target | Actual | Target | Actual | ra | te | % Change |
| Uganda | | | | | | | | |
| | Import | 103.53 | 120.25 | 132.08 | 131.62 | 116.15 | 99.65 | 9.46 |
| | Excise Duty | 203.77 | 205.41 | 223.97 | 254.55 | 100.81 | 113.65 | 23.92 |
| | VAT Imports | 231.39 | 225.82 | 248.93 | 255.62 | 97.59 | 102.69 | 13.19 |
| | Other | 24.58 | 34.50 | 39.11 | 40.27 | 140.33 | 102.97 | 16.74 |
| | Total Trade taxes | 563.28 | 585.98 | 644.09 | 682.07 | 104.03 | 105.90 | 16.40 |
| | Total Revenue | 1,122.15 | 1,176.14 | 1,355.96 | 1,368.17 | 104.81 | 100.90 | 16.33 |
| | %age of Trade taxes to Total Revenue | | 49.82 | | 49.85 | | | |
| Kenya | | | | | | | | |
| | Import Duty | 333.87 | 286.44 | 380.74 | 342.57 | 85.79 | 89.98 | 19.60 |
| | Excise Duty | 514.96 | 493.84 | 485.12 | 435.91 | 95.90 | 89.86 | -11.73 |
| | VAT Imports | 432.94 | 426.33 | 516.75 | 539.61 | 98.47 | 104.42 | 26.57 |
| | Other | 319.64 | 323.05 | 415.01 | 447.53 | 101.07 | 107.84 | 38.53 |
| | Total Trade taxes | 1,601.41 | 1,529.66 | 1,797.62 | 1,748.98 | 95.52 | 97.29 | 14.34 |
| | Total Revenue | 3,628.52 | 3,728.16 | 4,599.43 | 4,471.81 | 0.00 | 0.00 | 19.95 |
| | %age of Trade taxes to Total Revenue | | 41.03 | | 39.11 | 0.00 | 0.00 | 0.00 |
| Tanzania | | | | | | | | |
| | Import Duty | 133.5 | 115.0 | 132.3 | 184.5 | 86.14 | 139.41 | 60.39 |
| | Excise Duty | 132.9 | 115.3 | 210.2 | 163.9 | 86.76 | 77.98 | 42.20 |
| | VAT | 399.3 | 429.1 | 383.7 | 397.4 | 107.46 | 103.57 | -7.39 |
| | Other | 65.4 | 65.9 | 72.7 | 76.3 | 100.90 | 104.93 | 15.67 |
| | Total Trade taxes | 739.58 | 730.47 | 798.94 | 822.10 | 98.77 | 102.90 | 12.54 |
| | Total Revenue | 1,631.60 | 1,639.93 | 1,752.48 | 1,855.14 | 100.51 | 105.86 | 13.12 |
| | %age of Trade taxes to Total Revenue | | 44.54 | | 44.31 | | | |

Source: Revenue Authorities for Partner states

| Country | Tax Head | 20 | 005 | 20 | 006 | 2005 | 2006 | 2006 |
|---------|---|--------|--------|--------|--------|----------|-----------|---------|
| Rwanda | | Target | Actual | Target | Actual | Performa | ance rate | %Change |
| | Import Duty | 38.82 | 38.70 | 37.07 | 42.01 | 99.68 | 113.31 | 8.55 |
| | Excise Duty | 15.47 | 14.98 | 16.90 | 14.08 | 96.83 | 83.32 | -5.96 |
| | VAT | 48.71 | 49.50 | 52.70 | 57.21 | 101.62 | 108.57 | 15.59 |
| | Other | 19.90 | 40.58 | 26.01 | 32.30 | 203.86 | 124.15 | -20.40 |
| | Total Trade taxes | 122.90 | 143.75 | 132.69 | 145.60 | 116.96 | 109.73 | 1.29 |
| | Total Revenue | 296.98 | 322.54 | 328.24 | 368.77 | 108.61 | 112.35 | 14.33 |
| | %age of Trade taxes to Total Revenue | | 44.57% | | 39.48% | | | |
| Burundi | Import Duty | 14.28 | 17.07 | 32.59 | 24.26 | 119.53 | 190.95 | 42.12 |
| | VAT (17%) | 36.45 | 22.36 | 33.45 | 34.21 | 61.35 | 149.58 | 53.00 |
| | Excise Duty | 19.71 | 22.63 | 31.13 | 29.03 | 114.78 | 137.57 | 28.28 |
| | Other | 24.7 | 25.58 | 8.35 | 9.02 | 103.56 | 32.62 | -64.74 |
| | Total cutoms revenue | 95.15 | 87.64 | 105.52 | 96.52 | 92.11 | 120.39 | 10.13 |
| | Total Tax Revenue | | 159.25 | | 173.78 | | | 9.12 |
| | % age of customs revenue to total tax revenue | | 55.04 | | 55.54 | | | 0.91 |

Source: Ministry of Finance of Burundi and Revenue Authority of Rwanda

| able 12:Total Exemption | s and Remissions granted by EAC pa | tner states for 2006 con | npared to 2005, US | SD Millions | |
|-------------------------|------------------------------------|--------------------------|--------------------|-------------|-----------------------|
| Partner states | Heading | 2004 | 2005 | 2006 | Annual %age change |
| Uganda | | | | | |
| | Value of Exemptions | 109.76 | 178.8 | 173.99 | -2.69 |
| | Revenue Foregone | 27.24 | 33.08 | 36.36 | 9.92 |
| | Total Trade taxes | 503.75 | 585.98 | 682.07 | 16.40 |
| | %age Foregone | 5.13 | 5.34 | 5.06 | |
| Tanzania | | | | | |
| | Value of Exemptions | 798.0 | 901.6 | 1,225.9 | 35.97 |
| | Revenue Foregone | 179.2 | 204.2 | 405.4 | 98.51 |
| | Total Trade taxes | 643.8 | 730.47 | 822.1 | 12.54 |
| | %age Foregone | 21.77 | 21.85 | 33.03 | |
| Kenya | | | | | |
| | Value of Exemptions | 588.86 | 800.88 | 1,370.84 | 71.17 |
| | Revenue Foregone | 214.12 | 201.40 | 289.47 | 43.73 |
| | Total Trade taxes | 1,535.32 | 1,529.66 | 1,748.98 | 14.34 |
| | %age Foregone | 12.24 | 11.63 | 14.20 | |

Source: Revenue Authorities of partner states.

| Partner State | HS Code | HS Description | 10% in 2005 | 8% in 2006 | Growth |
|---------------|------------|--|----------------|---------------|----------|
| Uganda | 0401 | Milk And Cream, Not Concentrated Or Sweetened | 0.0046 | 0.0350 | 653.66 |
| | 0402 | Milk And Cream, Concentrated Or Sweetened | 0.1960 | 1.2572 | 541.36 |
| | 0403 | Buttermilk, Curdled Milk And Cream, Yogurt, Etc | 0.1128 | 0.0695 | -38.38 |
| | 0404 | Whey And Other Natural Milk Constituents, Nes | 0.0000 | 0.0004 | - |
| | 0405 | Butter And Other Fats And Oils Derived From Milk | 0.0001 | 0.0039 | 2777.83 |
| | 0406 | Cheese And Curd | 0.0102 | 0.0098 | -4.40 |
| | 0901 | Coffee; Coffee Husks And Skins; Coffee Substitutes Containin | 0.0030 | 0.0011 | -63.78 |
| | 0902 | Tea | 0.0160 | 0.0036 | -77.33 |
| | 1006 | Rice | 0.0597 | 0.1132 | 89.69 |
| | 1101 | Wheat Or Meslin Flour | 0.0139 | 0.0126 | -8.90 |
| | 1511 | Palm Oil And Its Fractions | 0.8135 | 0.4131 | -49.22 |
| | 1512 | Sunflower-Seed, Safflower Or Cotton-Seed Oil And Their Fract | 0.0094 | 0.0651 | 589.90 |
| | 1513 | Coconut (Copra), Palm Kernel Or Babassu Oil And Their Fracti | 0.0010 | 0.0004 | -60.01 |
| | 1516 | Animal Or Vegetable Fats And Oils And Fractions, Hydrogenate | 0.5175 | 0.0000 | -100.00 |
| | 1517 | Margarine; Edible Preparations Of Animal Or Vegetable Fats O | 3.6824 | 1.1947 | -67.56 |
| | 1518 | Animal Or Vegetable Fats And Oils Chemically Modified, Ne | 0.0193 | 0.0000 | -100.00 |
| | 1701 | Cane Or Beet Sugar And Chemically Pure Sucrose, In Solid For | 0.0025 | 1.2546 | 50342.67 |
| | 1704 | Sugar Confectionery (Incl. White Chocolate), Not Containing | 2.7157 | 2.2545 | -16.98 |
| | 1901 | Malt Extract; Food Preparations Of Flour, Etc , Nes | 0.0000 | 0.0026 | - |
| | 1905 | Bread, Pastry, Cakes, Etc; Communion Wafers, Rice Paper, Etc | 0.3675 | 0.6329 | 72.22 |
| | 2009 | Fruit Juices (Incl. Grape Must) And Vegetable Juices, Unferm | 0.1924 | 0.2562 | 33.20 |
| | 2101 | Extracts And Preparations Of Coffee, Tea Or Mate; Roasted Ch | 0.1769 | 0.1288 | -27.22 |
| | 2103 | Sauces And Sauce Preparations; Mixed Condiments And Seasonin | 0.0219 | 0.0093 | -57.69 |
| | 2201 | Waters, (Incl. Mineral Waters And Aerated Waters); Ice And S | 0.0803 | 0.0157 | -80.39 |
| | 2202 | Waters (Incl. Mineral And Aerated), With Added Sugar(Incl | 0.5376 | 0.5194 | -3.39 |
| | 2203 | Beer Made From Malt | 0.5154 | 0.9177 | 78.04 |
| | 2402 | Cigars, Cigarillos, Cigarettes, Etc, Of Tobacco Or Tobacco S | 0.6041 | 3.4051 | 463.69 |
| | 2523 | Portland Cement, Aluminous Cement, Persulphate Cement, Etc | 30.1259 | 14.7449 | -51.06 |
| | 3209 | Paints And Varnishes, In An Aqueous Medium | 0.0136 | 0.2619 | 1822.44 |
| | 3401 | Soap; Organic Surface-Active Products In Bars, Etc; Paper Wi | 3.3054 | 2.8013 | -15.25 |
| | 3402 | Non-Soap Surface-Active Agents; Washing Preparations, Nes | 1.7739 | 0.4163 | -76.53 |
| | 3502 | Albumins, Albuminates And Other Albumin Derivatives | 0.0000 | 0.0005 | - |
| | 3505 | Dextrins And Other Modified Starches; Glues Based On Starche | 0.3832 | 0.1479 | -61.39 |
| | 3702 | Photographic Film In Rolls, Instant Print Film In Rolls, Une | 0.0000 | 0.0003 | - |
| | 3905 | Polymers Of Vinyl Esters; Other Vinyl Polymers, In Primary F | 0.0045 | 0.0003 | -94.27 |
| | 3917 | Tubes, Pipes And Hoses, And Fittings Therefor, Of Plastics | 0.0577 | 0.0212 | -63.32 |
| | 3919 | Self-Adhesive Plates, Foil, Tape, Strip Of Plastics | 0.2970 | 0.1998 | -32.74 |
| | 3920 | Other Plates, Of Plastics, Not Reinforced, Etc | 0.0682 | 0.3480 | 410.56 |
| | 3923 | Articles For The Of Goods, Of Plastics; Stopers, Etc, Of Pla | 0.5148 | 0.3732 | -27.50 |
| | 3924 | Tableware, Kitchenware And Toilet Articles, Of Plastics | 0.5538 | 0.4978 | -10.10 |
| | 4409 | Wood, Continuously Shaped Along Any Of Its Edges Or Faces | 0.0000 | 0.0018 | - |
| | 4410 | Particle Board And Similar Board Of Wood Or Other Ligneous M | 0.2701 | 0.0754 | -72.07 |
| | 4411 | Fibreboard Of Wood Or Other Ligneous Materials | 0.2701 | 0.0734 | -76.43 |

| Partner State | HS Code | HS Description | 10% in 2005 | 8% in 2006 | Growth |
|---------------|------------|--|----------------|---------------|----------|
| | 4412 | Plywood, Veneered Panels And Similar Laminated Wood | 0.2530 | 0.2396 | -5.28 |
| | 4414 | Wooden Frames For Paintings, Photographs, Mirrors Or Similar | 0.0000 | 0.0000 | • |
| | 4415 | Packing Cases Of Wood; Cable-Drums Of Wood; Pallets, Etc, | 0.0001 | 0.0078 | 15022.62 |
| | 4418 | Builders' Joinery And Carpentry Of Wood | 0.0144 | 0.0369 | 156.21 |
| | 4419 | Tableware And Kitchenware, Of Wood | 0.0000 | 0.0001 | - |
| | 4420 | Wood Marquetry, Inlaid Wood; Caskets Of Wood; Ornaments Of W | 0.0016 | 0.0128 | 686.42 |
| | 4421 | Other Articles Of Wood | 0.0000 | 0.0000 | -100.00 |
| | 4819 | Cartons, Boxes, Etc; Box Files, Etc, Of Paper, Paperboard, E | 1.4401 | 1.2507 | -13.15 |
| | 4820 | Registers, Account Books, Etc; Albums For Samples, Of Paper, | 0.0000 | 0.0006 | 1396.85 |
| | 4821 | Paper Or Paperboard Labels Of All Kinds, Whether Or Not Prin | 0.3335 | 0.2454 | -26.41 |
| | 4907 | New Stamps; Stamp-Impressed Paper; Cheque Forms; Banknotes, | 0.0000 | 0.0039 | _ |
| | 5208 | Woven Fabrics Of Cotton, With >=85% Cotton, But <200G/M2 | 0.0004 | 0.0021 | 435.91 |
| | 5209 | Woven Fabrics Of Cotton, With >=85% Cotton, >=200G/M2 | 0.0000 | 0.0053 | - 400.01 |
| | 5210 | Woven Cotton Fabrics With Man-Made Fibres And <85% Cotton, = | 0.0904 | 0.0033 | -98.67 |
| | 5211 | Woven Cotton Fabrics With Man-Made Fibres, With <85% Cotton, | 0.0904 | 0.0012 | |
| | | | | | -100.00 |
| | 5212 | Other Woven Fabrics Of Cotton, Nes | 0.0005 | 0.0010 | 108.34 |
| | 5402 | Synthetic Filament Yarn, Nprs (Incl. Synthetic Monofilament) | 0.0157 | 0.0000 | -100.00 |
| | 5403 | Artificial Filament Yarn, Nprs (Incl. Artificial Monofilamen | 0.0004 | 0.0000 | -100.00 |
| | 5404 | Synthetic Monofilament; Strip And The Like | 0.0003 | 0.0000 | -100.00 |
| | 5407 | Woven Fabrics Of Synthetic Filament Yarn | 0.0010 | 0.0000 | -100.00 |
| | 5512 | Woven Fabrics Of >=85% Synthetic Staple Fibres | 0.0010 | 0.0000 | -100.00 |
| | 5513 | Woven Fabrics, <85% Synthetic Staple Fibres, With Cotton, =< | 0.0255 | 0.0148 | -42.06 |
| | 5802 | Terry Towelling And Similar Woven Terry Fabrics; Tufted Text | 0.0000 | 0.0002 | - |
| | 5803 | Gauze, Other Than Narrow Fabrics Of 58.06 | 0.0000 | 0.0002 | - |
| | 5806 | Narrow Woven Fabrics; Narrow Fabrics Assembled By An Adhesiv | 0.0007 | 0.0030 | 317.50 |
| | 5901 | Textile Fabrics, Gum-Coated; Prepared Painting Canvas, Etc | 0.0003 | 0.0000 | -100.00 |
| | 5903 | Textile Fabrics Impregnated, Coated, Covered Or Laminated Wi | 0.0169 | 0.0000 | -100.00 |
| | 6106 | Women'S Or Girls' Blouses, Etc, Knitted Or Crocheted | 0.0057 | 0.0000 | -100.00 |
| | 6107 | Men'S Or Boys' Briefs And Similar Articles, Knitted Or Croch | 0.0012 | 0.0000 | -100.00 |
| | 6109 | T-Shirts, Singlets And Other Vests, Knitted Or Crocheted | 0.2802 | 0.2187 | -21.97 |
| | 6205 | Men'S Or Boys' Shirts | 0.0395 | 0.0303 | -23.24 |
| | 6304 | Other Furnishing Articles, Nes (Excl. Of 94.04) | 0.0002 | 0.0013 | 425.05 |
| | 6305 | Sacks And Bags, Used For Packing Goods | 0.0249 | 0.0200 | -19.91 |
| | 6308 | Sets Of Woven Fabric And Yarn, For Making Up Into Rugs, Etc, | 0.0000 | 0.0000 | -100.00 |
| | 7209 | Cold-Rolled Iron Or Non-Alloy Steel, >=600Mm Wide | 0.0049 | 0.0021 | -57.10 |
| | 7210 | Rolled Iron Or Non-Alloy Steel, >=600Mm Wide, Clad, Plated O | 0.1285 | 0.0081 | -93.69 |
| | 7213 | Iron/Steel Bars Androds, Hot-Rolled, In Irregularly Wound Co | 0.0001 | 0.0000 | -100.00 |
| | 7214 | Iron/Steel Bars And Rods, Forged, Etc (Incl. Twisted), Uncoi | 0.1164 | 0.0245 | -78.96 |
| | 7216 | Angles, Shapes And Sections Of Iron Or Non-Alloy Steel | 0.0230 | 0.0301 | 31.14 |
| | 7217 | Wire Of Iron Or Non-Alloy Steel | 0.0015 | 0.0045 | 212.70 |
| | 7301 | Sheet Piling Of Iron Or Steel; Welded Angles, Etc, Of Iron O | 0.0151 | 0.0000 | -100.00 |
| | 7303 | Tubes, Pipes And Hollow Profiles, Of Cast Iron | 0.0384 | 0.0199 | -48.20 |
| | 7306 | Other Tubes, Pipes And Hollow Profiles Of Iron Or Steel, Wel | 0.4461 | 0.3377 | -24.3 |

| Partner State | HS Code | HS Description | 10% in 2005 | 8% in 2006 | Growth |
|---------------|------------|--|----------------|---------------|---------|
| | 7308 | Iron/Steel Structures And Parts Thereof; Plates, Rods The | 0.0249 | 0.0002 | -99.38 |
| | 7313 | Barbed Wire And Other Fencing Material, Of Iron Or Steel | 0.0052 | 0.0141 | 169.61 |
| | 7314 | Cloth, Grill, Netting And Fencing Of Iron/Steel Wire; Expand | 0.0061 | 0.0003 | -95.60 |
| | 7317 | Nails, Tacks, Drawing Pins, Corrugated Nails Of Iron Or S | 0.1467 | 0.0066 | -95.47 |
| | 7325 | Other Cast Articles Of Iron Or Steel | 0.0434 | 0.1205 | 177.97 |
| | 7615 | Table, Kitchen, Household And Sanitary Articles Of Alumin | 0.1909 | 0.0990 | -48.17 |
| | 8201 | Hand Tools (Eg. Spades, Shovels, Mattocks, Picks, Hoes, Fork | 0.0226 | 0.0000 | -100.00 |
| | 8311 | Wire, Rods Electrodes Of Base Metal, Flux-Coated Or Cored | 0.0675 | 0.0115 | -83.01 |
| | 8431 | Parts Suitable For Use With The Machinery Of 84.25 To 84.30 | 0.0000 | 0.0007 | - |
| | 8484 | Gaskets And Similar Joints, Combined; Sets Or Assortments Th | 0.0000 | 0.0009 | - |
| | 8507 | Electric Accumulators (Incl. Separators Therefor) | 0.0110 | 0.0000 | -100.00 |
| | 8513 | Portable Electric Lamps Worked By Dry Batteries, Accumulator | 0.0000 | 0.0000 | - |
| | 8517 | Electrical Apparatus For Line Telephony Or Line Telegraphy | 0.0000 | 0.0012 | - |
| | 8536 | Electrical Apparatus For Switching Electrical Circuits, = | 0.0000 | 0.0018 | - |
| | 8542 | Electronic Integrated Circuits And Microassemblies | 0.0000 | 0.0001 | - |
| | 8544 | Insulated Wire, Cable, Etc; Optical Fibre Cables | 0.3664 | 0.6803 | 85.69 |
| | 8708 | Parts And Accessories Of The Motor Vehicles Of 87.01 To 87.0 | 0.0000 | 0.0082 | - |
| | 9404 | Mattress Supports; Articles Of Bedding, Sprung, Stuffed, Etc | 0.0013 | 0.0287 | 2129.31 |
| | 9603 | Brooms, Brushes, Hand-Operated Mechanical Floor Sweepers, Et | 0.0006 | 0.0000 | -100.00 |
| | 9608 | Ball-Point, Felt TippedPens And Pencils And Articles Ther | 0.4058 | 0.0421 | -89.63 |
| | | Subtotal | 52.7359 | 36.0244 | -31.69 |

Source: Uganda Revenue Authority

| | Tanzania's Tariff Reduction Schedule Status for 2006 compared to 2005 | Value in Million | · · · | | | |
|---------------------|--|------------------|-------------------|-----------|-------------------|---------|
| Hs 4 digit Level | Description of Goods | RATE_2005 | CIF VALUE_2005 | RATE_2006 | CIF VALUE_2006 | %CHANGE |
| 0104 | Live Sheep And Goats | 5% | 0.0011 | 4% | - | -100.00 |
| 0105 | Live Poultry | 5% | 0.0011 | 4% | - | -100.00 |
| 0106 | Other Live Animals | 5% | 0.0131 | 4% | - | -100.00 |
| 0202 | Meat Of Bovine Animals, Frozen | 5% | 0.2609 | 4% | 0.4471 | 71.36 |
| 0204 | Meat Of Sheep Or Goats, Fresh, Chilled Or Frozen | 5% | 0.0260 | 4% | 0.0354 | 36.13 |
| 0207 | Meat And Edible Offal Of Poultry, Fresh, Chilled Or Frozen | 5% | 0.0561 | 4% | 0.0017 | -96.93 |
| 0210 | Meat And Offal, Salted Or Smoked; Flours Of Meat | 5% | 0.7970 | 4% | 0.1772 | -77.77 |
| 0401 | Milk And Cream, Not Concentrated Or Sweetened | 25% | 0.7767 | 20% | 0.5552 | -28.51 |
| 0402 | Milk And Cream, Concentrated Or Sweetened | 25% | 0.0002 | 20% | 0.0038 | 1619.28 |
| 0406 | Cheese And Curd | 25% | 0.1212 | 20% | 0.0308 | -74.59 |
| 0408 | Birds' Eggs, Not In Shell And Egg Yolks | | - | 4% | 0.0007 | 100.00 |
| 0701 | Potatoes, Fresh Or Chilled | 5% | 0.0052 | 4% | 0.0003 | -95.13 |
| 0901 | Coffee; Coffee Husks And Skins; Coffee Substitutes Containing Coffee | 5% | 0.0023 | 4% | 0.0002 | 100.00 |
| 0902 | Tea | 5% | 0.0005 | 4% | 0.0004 | 100.00 |
| 1101 | Wheat Or Meslin Flour | 5% | 0.0039 | 4% | 0.0002 | -95.68 |
| 1102 | Cereal Flours, (Excl. Wheat Or Meslin) | 5% | 0.0028 | 4% | 0.0025 | -12.40 |
| 1107 | Malt | 2% | 0.0353 | 1% | 0.0700 | 98.23 |
| 1108 | Starches And Inulin | 2% | 2.1603 | 1% | 2.5161 | 16.47 |
| 1507 | Soya-Bean Oil And Its Fractions | 25% | 0.0986 | 20% | 0.0080 | -91.90 |
| 1512 | Sunflower-Seed, Safflower Or Cotton-Seed Oil And Their Fractions | 25% | 0.0368 | 20% | 0.0951 | 158.08 |
| 1513 | Coconut (Copra), Palm Kernel Or Babassu Oil And Their Fractions | 2070 | - | 20% | 0.0098 | 100.00 |
| 1514 | Rape, Colza Or Mustard Oil And Their Fractions | 25% | 0.0006 | 20% | - | -100.00 |
| 1515 | Other Fixed Vegetable Fats And Oils (Incl. Jojoba Oil) And Fractions | 25% | 0.0517 | 20% | 0.0939 | 81.56 |
| 1516 | Animal Or Vegetable Fats And Oils And Fractions, Hydrogenated, Etc | 25% | 0.1136 | 20% | 0.1212 | 6.75 |
| 1517 | Margarine; Edible Preparations Of Animal Or Vegetable Fats Or Oils, Nes | 25% | 2.4642 | 20% | 2.0373 | -17.32 |
| 1520 | Glycerol, Crude, Glycerol Waters And Lyes | 2% | 0.0000 | 0% | 2.0070 | 100.00 |
| 1601 | Sausages | 25% | 0.6794 | 20% | 0.4372 | -35.65 |
| 1702 | Other Sugar In Solid Form Sugarsyrups; Artificial Honey And Caramel | 2% | 0.4716 | 4% | 0.4372 | -57.48 |
| 1704 | Sugar Confectionery (Incl. White Chocolate), Not Containing Cocoa | 25% | 0.7584 | 20% | 0.7000 | -7.69 |
| 1806 | Chocolate And Other Food Preparations Containing Cocoa | 5% | 0.0053 | 4% | 0.0025 | -52.40 |
| 1901 | Malt Extract; Food Preparations Of Flour, Etc , Nes | 5% | 0.0329 | 2% | 0.0058 | -82.43 |
| 1902 | Pasta, Such As Spaghetti, Macaroni, Noodles, Lasagne, Etc; Couscous | 5% | 0.0084 | 4% | 0.0050 | -40.33 |
| 1904 | Prepared Foods Of Swollen Or Roasted Cereals, Etc | 5% | 0.0031 | 4% | 0.0052 | 70.88 |
| 1905 | Bread, Pastry, Cakes, Etc; Communion Wafers, Rice Paper, Etc | 5% | 0.0075 | 4% | 0.0112 | 49.66 |
| 2001 | Vegetables, Fruit, Etc, Preserved By Vinegar Or Acetic Acid | | - | 4% | 0.0024 | 100.00 |
| 2004 | Other Vegetables Preserved Other Than By Vinegar Or Acetic Acid, Frozen | 5% | 0.0100 | 4% | 0.0003 | -97.44 |
| 2009 | Fruit Juices (Incl. Grape Must) And Vegetable Juices, Unfermented Yeasts; Other Single-Cell Micro-Organisms, Dead; Prepared Baking | 5% | 0.1290 | 20% | 0.5258 | 307.55 |
| 2102 | Powders Sauces And Sauce Preparations; Mixed Condiments And Seasonings; | 5% | 0.0159 | 4% | 0.0401 | 152.52 |
| 2103 | Mustard | 5% | 0.0188 | 20% | 0.0444 | 135.49 |
| 2105 | Ice Cream | 5% | 0.0906 | 4% | 0.0684 | -24.49 |
| 2106 | Food Preparations Not Elsewhere Specified Or Included | 2% | 0.0752 | 0% | - | 100.00 |
| 2202 | Waters (Incl. Mineral And Aerated), With Added Sugar(Incl. Sweetened) | 5% | 0.0513 | 4% | 0.0120 | -76.61 |
| 2207 | Ethyl Alcohol, Undenatured Of >=80% Alcohol, Denatured Spirits | 2% | 0.0332 | 1% | 0.0512 | 54.49 |
| 2208 | Undenatured Ethyl Alcohol Of An Alcoholic Strength <80%; Spirits, Etc | 25% | 0.0000 | 0% | - | 100.00 |
| 2209 | Vinegar And Substitutes For Vinegar From Acetic Acid | 5% | 0.0001 | 4% | 0.0010 | 1778.18 |
| 2302 | Brans, Sharps And Other Residues, Derived From Working Of Ceareals, | 3% | 0.0002 | 0% | _ | -100.00 |

| Table 13 b: | Tanzania's Tariff Reduction Schedule Status for 2006 compared to 2005 | (Value in Million | USD) | | | |
|---------------------|---|-------------------|-------------------|-----------|-------------------|---------|
| Hs 4 digit Level | Description of Goods | RATE_2005 | CIF VALUE_2005 | RATE_2006 | CIF VALUE_2006 | %CHANGE |
| | Etc | | | | | |
| 2402 | Cigars, Cigarillos, Cigarettes, Etc, Of Tobacco Or Tobacco Substitutes Salt/Pure Sodium Chloride Whether Or Not Cont Ant-Caking | 25% | 0.0105 | 20% | 0.0297 | 182.48 |
| 2501 | Agents;Seawater | 5% | 0.2486 | 4% | 0.4987 | 100.61 |
| 2523 | Portland Cement, Aluminous Cement, Persulphate Cement, Etc | 5% | 0.0437 | 20% | 0.3097 | 609.22 |
| 3003 | Medicaments With >=2 Constituents Mixed Together, Not For Retail Sale | 10% | 0.5134 | 0% | 0.1186 | -76.90 |
| 3004 | Medicaments Of Mixed Or Unmixed Products, For Retail Sale | 10% | 6.1025 | 8% | 5.2479 | -14.00 |
| 3005 | Wadding, Gauze, Etc With Pharmaceutical Substances Or For Retail Sale | 10% | 0.0703 | 0% | 0.0043 | -93.85 |
| 3006 | Pharmaceutical Goods Specified In Note 3 To This Chapter | 10% | 0.0056 | 0% | 0.0004 | -92.90 |
| 3208 | Paints And Varnishes Based On Polymers In A Non-Aqueous Medium | 25% | 0.0446 | 20% | 0.0274 | -38.57 |
| 3209 | Paints And Varnishes, In An Aqueous Medium | 5% | 0.1315 | 20% | 0.1126 | -14.36 |
| 3211 | Prepared Driers | 5% | 0.0063 | 0% | - | -100.00 |
| 3212 | Pigments Used For Paint Making; Stamping Foils; Dyes; For Retail Sale | 5% | 0.0391 | 0% | - | -100.00 |
| 3214 | Glaziers Putty, Etc; Painters' Fillings; Non-Refractory Surfacing Preps | 25% | 0.0439 | 20% | 0.0282 | -35.73 |
| 3215 | Printing Ink, Writing Or Drawing Ink And Other Inks | 5% | 0.2922 | 1% | 0.1134 | -61.19 |
| 3303 | Perfumes And Toilet Water | 25% | 0.0266 | 20% | 0.0057 | 100.00 |
| 3304 | Beauty, Make-Up, Skin-Care (Incl. Suntan), Manicure Preparations | 25% | 0.3533 | 20% | 0.1333 | -62.26 |
| 3305 | Preparations For Use On The Hair | 25% | 0.1361 | 20% | 0.0559 | -58.92 |
| 3306 | Preparations For Oral Or Dental Hygiene (Incl. Denture Fixative) | 25% | 0.1745 | 20% | 0.1675 | 100.00 |
| 3307 | Shaving Preparations, Personal Deodorants, Etc, Nes; Room Deodorizers | 25% | 0.0578 | 20% | 0.0193 | -66.67 |
| 3401 | Soap; Organic Surface-Active Products In Bars, Etc; Paper With Soap,Etc Non-Soap Surface-Active Agents; Washing Preparations In Powder, | 25% | 0.4503 | 20% | 0.1768 | -60.74 |
| 3402 | Liquid Etc | 3% | 4.0880 | 2% | 2.8055 | -31.37 |
| 3405 | Polishes And Creams, Etc, For Footwear, Etc, Excluding Waxes Of 34.04 | 5% | 0.1824 | 4% | 0.2720 | 49.16 |
| 3406 | Candles, Tapes And The Likes | 3% | 0.0004 | 4% | 0.0074 | 1915.45 |
| 3505 | Dextrins And Other Modified Starches; Glues Based On Starches, Etc | 3% | 0.4715 | 2% | 0.2945 | -37.54 |
| 3506 | Prepared Glues And Adhesives, Nes; Products As Glues For Retail Sale | 3% | 0.0393 | 2% | 0.0310 | -21.10 |
| 3605 | Matches, Other Than Pyrotechnic Articles Of Heading No 3604 | 25% | 0.0113 | 0% | - | -100.00 |
| 3819 | Hydraulic Brake Fluids | 3% | 0.0010 | 2% | 0.0003 | -73.71 |
| 3917 | Tubes, Pipes And Hoses, And Fittings Therefor, Of Plastics | 5% | 0.1601 | 20% | 0.0733 | -54.20 |
| 3918 | Floor, Wall Or Ceiling Coverings Of Plastics, In Rolls Or Tiles | 5% | 0.0517 | 4% | 0.0084 | -83.72 |
| 3919 | Self-Adhesive Plates, Foil, Tape, Strip Of Plastics | 5% | 0.3145 | 4% | 0.1528 | -51.42 |
| 3920 | Other Plates, Of Plastics, Not Reinforced, Etc | 5% | 0.1879 | 0% | - | -100.00 |
| 3921 | Other Plates, Sheets, Film, Foil And Strip, Of Plastics | 5% | 0.5001 | 4% | 0.2654 | -46.93 |
| 3922 | Baths, Shower-Baths And Similar Sanitary Ware, Of Plastics | 5% | 0.0045 | 4% | 0.0431 | 865.69 |
| 3923 | Articles For Conveyance Or Packing Of Goods, Of Plastics | 25% | 1.3189 | 20% | 0.9048 | 100.00 |
| 3924 | Tableware, Kitchenware And Toilet Articles, Of Plastics | 25% | 0.1020 | 20% | 0.0752 | -26.28 |
| 3925 | Builders' Ware Of Plastics, Nes | 25% | 0.0159 | 20% | 0.0345 | 116.53 |
| 3926 | Other Articles Of Plastics, Nes | 5% | 0.0476 | 20% | 0.0204 | -57.07 |
| 4009 | Tubes, Pipes And Hoses, Of Vulcanized Rubber (Excl. Hard) | 3% | 0.0003 | 0% | _ | -100.00 |
| 4010 | Conveyor Or Transission Belts Or Belting, Of Vulcanised Rubber | 3% | 0.0047 | 2% | 0.0075 | 60.09 |
| 4011 | New Pneumatic Tyres, Of Rubber Retreaded Or Used Pneumatic Tyres Of Rubber; Solid Tyres, Of | 5% | 1.4461 | 4% | 2.4589 | 70.04 |
| 4012 | Rubber | 5% | 0.0051 | 0% | - | 100.00 |
| 4013 | Inner Tubes, Ofrubber | 5% | 0.1648 | 8% | 0.1105 | -32.95 |
| 4016 | Other Articles Of Vulcanized Rubber, Nes (Excl. Hard Rubber) | 5% | 0.0242 | 4% | 0.0116 | -52.23 |
| 4202 | Trunks, Suit-Cases; Handbags And Similar Items Of Leather, Etc | 5% | 0.0288 | 4% | 0.0192 | -33.39 |
| 4408 | Veneer Sheets And Sheets For Plywood, Etc, =<6Mm Thick | | _ | 2% | 0.0019 | 100.00 |
| 4410 | Particle Board And Similar Board Of Wood Or Other Ligneous Materials | 5% | 0.2342 | 0% | _ | -100.00 |

| Hs 4 digit | | | CIF | | CIF | |
|--------------|--|-------------|------------|-----------|------------|--------|
| Level | Description of Goods | RATE_2005 | VALUE_2005 | RATE_2006 | VALUE_2006 | %CHANG |
| 4411 | Fibreboard Of Wood Or Other Ligneous Materials | 5% | 0.2342 | 4% | 0.0584 | -75.0 |
| 1412 | Plywood, Veneered Panels And Similar Laminated Wood | 5% | 0.3299 | 4% | 0.3680 | 11.5 |
| 4413 | Densified Wood, In Blocks, Plates, Strips Or Profile Shapes | 5% | 0.0183 | 4% | 0.0011 | -94.1 |
| 1418 | Builders' Joinery And Carpentry Of Wood | 5% | 0.0984 | 4% | 0.0995 | 1.1 |
| 4419 | Tableware And Kitchenwear, Of Wood | 5% | 0.0013 | 4% | 0.0044 | 245.1 |
| 4801 | Newsprint,In Rolls Or Sheets | 1 | 0.0004 | 0% | - | -100.0 |
| 1803 | Toilet Or Facial Tissue Stock Uncoated Kraft Paper And Paperboard, In Rolls Or Sheets (Excl. | 2% | 0.0572 | 1% | 0.0268 | -53.0 |
| 1804 | 48.02+03) | 2% | 0.0249 | 1% | 0.0087 | -64.9 |
| 1811 | Paper, Paperboard, Etc, Coated, In Rolls Or Sheets, Nes | 2% | 0.0194 | 1% | 0.0071 | -63.3 |
| 1816 | Carbon Paper, Self-Copy Paper Duplicator Stencils Of Paper, Etc | 5% | 0.0006 | 4% | 0.0010 | 66.5 |
| 1817 | Envelopes, Letter Cards; Boxes, Etc, Of Paper, With Paper Stationery | 5% | 0.0063 | 4% | 0.0030 | -52.6 |
| 4818 | Toilet Paper, Bed Sheets, Etc, Articles Of Clothing, Of Paper | 5% | 0.0599 | 4% | 0.0914 | 52.6 |
| 1819 | Cartons, Boxes, Etc; Box Files, Etc, Of Paper, Paperboard, Etc Registers, Account Books, Etc; Albums For Samples, Of Paper, | 5% | 2.7229 | 12% | 1.8721 | -31.2 |
| 1820 | Paperboard | 5% | 0.1208 | 4% | 0.1153 | -4.5 |
| 1821 | Paper Or Paperboard Labels Of All Kinds, Whether Or Not Printed | 2% | 0.2176 | 1% | 0.0490 | -77.4 |
| 1823 | Other Paper, Cut To Size Or Shape; Articles Of Paper, Etc, Nes | 5% | 0.0208 | 4% | 0.0108 | -48. |
| 1909 | Printed Or Illustrated Postcards | 5% | 0.0040 | 4% | 0.0006 | -85.6 |
| 1910 | Calenders Of Any Kind | 5% | 0.0208 | 4% | 0.0163 | -21.8 |
| 5204 | Cotton Sewing Thread | 5% | 0.0194 | 4% | 0.0001 | -99.2 |
| 5208 | Woven Fabrics Of Cotton, With >=85% Cotton, But <200G/M2 | 5% | 0.0009 | 0% | - | -100. |
| 5212 | Other Woven Fabrics Of Cotton, Nes | 25% | 0.0007 | 0% | - | -100. |
| 309 | Woven Fabrics Of Flax | 3% | 0.0001 | 0% | - | -100. |
| 5510 | Yarn Of Artificial Staple Fibres, Not Put Up For Retail Sale | 2% | 0.0047 | 1% | 0.0280 | 500. |
| 5511 | Yarn (Excl. Sewing Thread) Of Man-Made Staple Fibres, For Retail Sale | 2% | 0.0091 | 1% | 0.0394 | 334.0 |
| 5515 | Other Woven Fabrics, <85% Synthetic Staple Fibres | 5% | 0.0186 | 0% | - | -100.0 |
| 5601 | Wadding Of Textile Materials And Articles Thereof; Textile Fibres, =<5Mm | 3% | 0.1308 | 3% | 0.1160 | -11.3 |
| 5603 | Nonwovens | 3% | 0.0005 | 2% | 0.0015 | 217. |
| 5604 | Rubber Thread And Cord, Textile Covered; Textile Yarn, Covered | 2% | 0.0032 | 0% | - | -100.0 |
| 6101 | Men'S Or Boys' Overcoats And Similar Articles, Knitted Or Crocheted | 5% | 0.0016 | 0% | - | -100.0 |
| 6102 | Woman'S Or Girls' Overcoats And Similar Articles, Knitted Or Crocheted | 5% | 0.0105 | 4% | 0.0075 | -28.3 |
| 6103 | Men'S Or Boys' Suits, Ensembles, Etc, Knitted Or Crocheted | 5% | 0.0091 | 4% | 0.0105 | 15.2 |
| 6104 | Women'S Or Girls' Suits, Ensembles, Etc, Knitted Or Crocheted | 5% | 0.0327 | 4% | 0.0145 | 100.0 |
| 6105 | Men'S Or Boys' Shirts, Knitted Or Crocheted | 5% | 0.0024 | 4% | 0.0082 | 242.5 |
| 6106 | Women'S Or Girls' Blouses, Etc, Knitted Or Crocheted | 5% | 0.0015 | 4% | 0.0106 | 605.4 |
| 6107 | Men'S Or Boys' Briefs And Similar Articles, Knitted Or Crocheted | 5% | 0.0018 | 4% | 0.0038 | 107.0 |
| 6108 | Women'S Or Girls' Panties And Similar Articles, Knitted Or Crocheted | 5% | 0.0020 | 4% | 0.0099 | 403.3 |
| 3109 | T-Shirts, Singlets And Other Vests, Knitted Or Crocheted | 5% | 0.1395 | 4% | 0.1869 | 34.0 |
| 6110 | Jerseys, Pullovers, Cardigans And Similar Articles, Knitted Or Crocheted | 5% | 0.0039 | 4% | 0.0122 | 100.0 |
| S111 | Babies' Garments And Clothing Accessories, Knitted Or Crocheted | | - | 4% | 0.0004 | 100.0 |
| 3112 | Track-Suits, Ski-Suits And Swimwear, Knitted Or Crocheted | | - | 4% | 0.0001 | 100.0 |
| 6114 | Other Garments, Knitted Or Crocheted, Nes | 5% | 0.4107 | 4% | 0.3682 | -10.3 |
| 6115 | Panty Hose, Tights, Etc, And Footwear, Knitted Or Crocheted | 5% | 0.0024 | 4% | 0.0067 | 183.8 |
| 6116 | Gloves, Mittens And Mitts, Knitted Or Crocheted | 3 /0 | 0.0024 | 4% | 0.0007 | 100.0 |
| | Other Made Up Clothing Or Parts Of Garments, Knitted Or Crocheted | 5% | 0.0084 | 4% | 0.0006 | 100.0 |
| 111/ | | J /0 | 0.0004 | T /0 | 0.0000 | 100. |
| 6117 6201 | Men'S Or Boys' Overcoats, And Similar Articles | 5% | 0.0016 | 4% | 0.0017 | 5. |

| | Tanzania's Tariff Reduction Schedule Status for 2006 compared to 2005 | (Value in Million | , , | | | |
|---------------------|--|-------------------|-------------------|-----------|-------------------|----------|
| Hs 4 digit Level | Description of Goods | RATE_2005 | CIF VALUE_2005 | RATE_2006 | CIF VALUE_2006 | %CHANGE |
| 6203 | Men'S Or Boys' Suits, Ensembles, Jackets, Blazers, Trousers, Etc | 5% | 0.0133 | 4% | 0.0262 | 97.00 |
| 6204 | Women'S Or Girls' Suits, Ensembles, Jackets, Dresses, Skirts, Etc | 5% | 0.0086 | 4% | 0.0121 | 40.98 |
| 6205 | Men'S Or Boys' Shirts | 5% | 0.0156 | 4% | 0.0227 | 45.28 |
| 6206 | Women'S Or Girls' Blouses, Shirts And Shirt-Blouses | 5% | 0.0081 | 4% | 0.0051 | -37.43 |
| 6207 | Men'S Or Boys' Underpants, Briefs, Nightshirts, Pyjamas, Etc | 5% | 0.0023 | 4% | 0.0023 | -3.38 |
| 6208 | Women'S Or Girls' Slips, Petticoats, Nightdresses, Pyjamas, Etc | 5% | 0.0012 | 4% | 0.0000 | -96.83 |
| 6209 | Bables' Garments And Clothing Accessories | 5% | 0.0114 | 4% | 0.0001 | -99.52 |
| 6210 | Garments, Made Up Of Fabrics Of 56.02, 56.03, 59.03, 59.06 Or 59.07 | 5% | 0.0005 | 4% | 0.0169 | 3241.11 |
| 6211 | Track Suits, Ski Suits And Swimwear; Other Than Garments | | - | 4% | 0.0001 | 100.00 |
| 6214 | Shawls, Scarves, Mufflers, Mantillas, Veils And The Like | 5% | 0.0016 | 4% | 0.0251 | 1488.94 |
| 6217 | Other Made Up Clothing Accessories; Parts Of Garments | 5% | 0.0044 | 4% | 0.0076 | 74.04 |
| 6301 | Blanketsand Travelling Rugs | 5% | 0.2481 | 4% | 0.1243 | -49.92 |
| 6302 | Bed Linen, Table Linen, Toilet Linen And Kitchen Linen | 5% | 0.1194 | 4% | 0.0876 | -26.68 |
| 6303 | Curtains (Incl. Drapes) And Interior Blinds; Curtain Or Bed Valances | 5% | 0.0376 | 4% | 0.0310 | -17.55 |
| 6304 | Other Furnishing Articles, Nes (Excl. Of 94.04) | 5% | 0.0037 | 4% | 0.0034 | -7.40 |
| 6305 | Sacks And Bags, Used For Packing Goods | 3% | 0.0250 | 12% | 0.0218 | -12.74 |
| 6306 | Tarpaulins, Etc; Tents; Sails; Camping Equipment | 5% | 0.2766 | 4% | 0.3178 | 14.89 |
| 6309 | Worn Clothing | 5% | 0.0702 | 4% | 0.0538 | -23.36 |
| 6401 | Waterproof Footwear | 5% | 0.0098 | 4% | 0.0142 | 100.00 |
| 6402 | Other Footwear With Outer Soles And Uppers Of Rubber Or Plastics | 5% | 1.2046 | 4% | 0.6627 | -44.99 |
| 6403 | Footwear, With Rubber, Plastics, Leather Soles, Leather Uppers | 5% | 0.0418 | 4% | 0.0408 | -2.29 |
| 6404 | Footwear With Rubber, Plastic, Leather Soles And Textile Uppers | 5% | 0.1065 | 4% | 0.0094 | -91.15 |
| 6405 | Other Footwear, Nes | 5% | 0.0556 | 4% | 0.0874 | 57.24 |
| 6406 | Parts Of Footwear; Removable In-Soles, Etc; Gaiters, Leggings, Etc | 2% | 0.0588 | 1% | 0.0373 | -36.50 |
| 6504 | Hats And Other Headgear, Plaited Whether Or Not Lined | 5% | 0.0027 | 4% | 0.0037 | 39.45 |
| 6505 | Hats And Other Headgear, Kintted Or Crocheted; Hair-Nets, Etc | 5% | 0.0100 | 4% | 0.0187 | 87.76 |
| 6506 | Other Headgear | 5% | 0.0019 | 4% | 0.0043 | 126.46 |
| 6601 | Umbrellas, Sun Umbrellas, Garden Umbrellas | 5% | 0.0052 | 0% | 0.0040 | -100.00 |
| 6810 | Articles Of Cement, Of Concrete Or Ofartificial Stone | 5% | 0.0032 | 4% | 0.0108 | 533.59 |
| 6811 | Articles Of Asbestos-Cement, Of Cellulose Fibre-Cement Or The Like | 5% | 0.0000 | 0% | 0.0100 | -100.00 |
| 6814 | Worked Mica And Articles Of Mica | 370 | 0.0000 | 4% | 0.0001 | 100.00 |
| 6904 | | 5% | 0.1417 | 4% | 0.0001 | -99.95 |
| 6905 | Ceramic Building Bricks, Flooring Blocks, Support Or Filler Tiles, Etc Roofing Tiles, Chimney-Pots And Other Ceramic Constructional Goods | 5% | 0.1417 | 4% | 0.0001 | 515.10 |
| | Unglazed Ceramic Flags, Paving, Hearth Or Wall Tiles; Mozaic Cubes, | | | | | |
| 6907 | Etc | 5% | 0.0127 | 4% | 0.0057 | -55.49 |
| 6908 | Glazed Ceramic Flags, Paving, Hearth Or Wall Tiles; Mozaic Cubes, Etc | 5% | 0.5338 | 4% | 58.8514 | 10925.60 |
| 6910 | Ceramic Sinks, Wash Basins, Baths And Other Sanitary Fixtures | 5% | 0.0012 | 4% | 0.0081 | 561.77 |
| 6911 | Tableware, Kithenware, Other Household Articles, Of Porcelain Or China | 5% | 0.0114 | 4% | 0.0227 | 98.68 |
| 6914 | Other Ceramic Articles | 5% | 0.0009 | 4% | 0.0014 | 65.67 |
| 7005 | Float Glass And Surface Ground Or Polished Glass, In Sheets | 3% | 0.0019 | 2% | 0.0009 | -51.19 |
| 7006 | Glass Of Heading No 70.03,70.04 Or 70.05 | 5% | 0.0008 | 0% | - | -100.00 |
| 7007 | Safety Glass, Consisting Of Toughened (Tempered) Or Laminated Glass | 5% | 0.1317 | 4% | 0.1273 | -3.30 |
| 7009 | Glass Mirrors (Incl. Rear-View Mirrors) | 5% | 0.0013 | 4% | 0.0025 | 84.40 |
| 7013 | Glassware Used For Table, Kitchen, Toilet, Office, Nes | 25% | 0.0297 | 20% | 0.0513 | 72.72 |
| 7019 | Glass Fibres (Incl. Glass Wool) And Articles Thereof (Eg Woven Fabrics) | 3% | 0.0054 | 2% | 0.0070 | 30.26 |
| 7209 | Cold-Rolled Iron Or Non-Alloy Steel, >=600Mm Wide | 2% | 2.3416 | 1% | 0.0009 | -99.96 |
| 7210 | Rolled Iron Or Non-Alloy Steel, >=600Mm Wide, Clad, Plated Or Coated | 5% | 2.6823 | 20% | 1.4254 | -46.86 |
| 7211 | Rolled Iron Or Non-Alloy Steel, <600Mm Wide, Not Clad, Plated Or | 3% | 0.0300 | 3% | 0.0162 | -46.04 |

| Hs 4 digit Level | Description of Coods | DATE 2005 | CIF | DATE 2000 | CIF | 0/ 01/41/05 |
|---------------------|---|-----------|------------------|-----------|------------------|---------------|
| | Description of Goods Coated | RATE_2005 | VALUE_2005 | RATE_2006 | VALUE_2006 | %CHANG |
| 7212 | | 3% | 1.0885 | 3% | 0.0016 | -99.8 |
| 7212 7213 | Rolled Iron Or Non-Alloy Steel, <600Mm Wide, Clad, Plated Or Coated Iron/Steel Bars Androds, Hot-Rolled, In Irregularly Wound Coils | 5% | 0.0030 | 3% 4% | 0.0010 | -34.7 |
| | | | | | | -34. -92. |
| 7214 7215 | Iron/Steel Bars And Rods, Forged, Etc (Incl. Twisted), Uncoiled | 5% | 0.2424 | 4% | 0.0183 | |
| 7215 7216 | Other Bars And Rods Of Iron Or Non-Alloy Steel | 3% | 0.0046 | 2% | 0.0174 | 277. |
| 7216 7017 | Angles, Shapes And Sections Of Iron Or Non-Alloy Steel | 3% | 0.3705 | 2% | 0.0785 | -78. |
| 7217 | Wire Of Iron Or Non-Alloy Steel | 3% | 0.0156 | 2% | 0.0089 | -42. |
| 7220 | Flat-Rolled Products Of Stainless Steel, <600Mm Wide | 3% | 0.0006 | 3% | 0.0069 | 1154. |
| 7222 | Other Bars And Rods Of Stainless Steel; Angles, Shapes And Sections | 3% | 0.0022 | 3% | 0.0137 | 533. |
| 7229 | Wire Of Other Alloy Steel | 3% | 0.0202 | 2% | 0.0891 | 340. |
| 7301 | Sheet Piling Of Iron Or Steel; Welded Angles, Etc, Of Iron Or Steel | 5% | 0.0028 | 4% | 0.0066 | 136. |
| 7303 | Tubes, Pipes And Hollow Profiles, Of Cast Iron | 5% | 0.0076 | 4% | 0.0150 | 96. |
| 7304 | Tubes, Pipes And Hollow Profiles, Seamless, Of Iron (Excl. Cast), Steel | 5% | 0.0195 | 4% | 0.0050 | -74. |
| 7306 | Other Tubes, Pipes And Hollow Profiles Of Iron Or Steel, Welded, Nes | 25% | 0.9194 | 20% | 2.3113 | 151. |
| 7307 | Tube Or Pipe Fittings Of Iron Or Steel | 25% | 0.4538 | 20% | 0.6684 | 47. |
| 7308 | Iron/Steel Structures And Parts Thereof; Plates, Rods Therefor | 5% | 0.0053 | 4% | 0.0294 | 458. |
| 7310 | Tanks, Casks, Drums, Cans (Excl. For Gas) Of Iron Or Steel, <300 L | 25% | 0.0056 | 20% | 0.0019 | -66 |
| 7311 | Containers For Compressed Or Liquified Gas, Of Iron Or Steel | 5% | 0.0582 | 4% | 0.0001 | -99 |
| 7312 | Stranded Wire, Cables Of Iron Or Steel, Not Electically Insulated | 10% | 0.0045 | 8% | 0.0195 | 337 |
| 7313 | Barbed Wire Of Iron Or Steel | 25% | 0.0009 | 20% | 0.0080 | 811 |
| 7314 | Cloth, Grill, Netting And Fencing Of Iron/Steel Wire; Expanded Metal | 25% | 0.0377 | 20% | 0.0377 | 0 |
| 7317 | Nails, Tacks, Drawing Pins Etc. Of Iron Or Steel | 25% | 0.0201 | 20% | 0.0182 | -9 |
| 7318 | Screws, Bolts, Nuts, Coach-Screws, Screw Books Of Iron Or Steel | 5% | 0.0007 | 4% | 0.0001 | -81 |
| 7319 | Sewing Needles, Knitting Needles, Bodkins Of Iron Or Steel, Nes | 5% | 0.0005 | 4% | 0.0003 | -44 |
| 7320 | Springs And Leaves For Springs, Of Iron Or Steel | 5% | 0.0429 | 4% | 0.0175 | -59 |
| 7321 | Stoves, Ranges, Grates, Cookers, Etc, (Non-Electric) Of Iron Or Steel | 5% | 0.0930 | 4% | 0.0138 | -85 |
| 7322 | Radiators For Central Heating (Non-Electric) Of Iron Or Steel | | - | 2% | 0.0030 | 100 |
| 7323 | Table, Kitchen Or Household Articles And Parts Thereof Of Iron Or Steel | 5% | 0.0588 | 4% | 0.0553 | -5. |
| 7324 | Sanitary Ware And Parts Thereof, Of Iron Or Steel | 5% | 0.0381 | 4% | 0.0162 | -57 |
| 7325 | Other Cast Articles Of Iron Or Steel | 5% | 0.0028 | 4% | 0.0206 | 638 |
| 7326 | Other Articles Of Iron Or Steel | | - | 4% | 0.0012 | 100 |
| 7411 | Copper Tubes And Pipes | 5% | 0.0022 | 4% | 0.0050 | 124 |
| 7604 | Aluminium Bars, Rods And Profiles | 3% | 0.3107 | 2% | 0.3170 | 2 |
| 7605 | Aluminium Wire | | - | 2% | 0.0628 | 100 |
| 7606 | Aluminium Plates, Sheets And Strip, >0.2Mm Thick | 3% | 0.6111 | 3% | 0.1215 | -80 |
| 7607 | Aluminium Foil, (Incl. Backed) =<0.2Mm Thick Without Backing | 2% | 0.0144 | 2% | 0.0029 | -80 |
| 7609 | Aluminium Tube Or Pipe Fittings | 5% | 0.0009 | 4% | 0.0001 | -88 |
| 7610 7615 | Aluminium Structures And Parts Of Structures; Plates, Rods Therefor Table, Kitchen, Household And Sanitary Articles Of Aluminium | 5% 5% | 0.0126 0.1197 | 4% 4% | 0.0271 0.2163 | 114 80 |
| 7616 7616 | Other Articles Of Aluminium | 5% | 0.1197 | 4% | 0.2103 | -54 |
| 8205 | Hand Tools, Nes; Blow Lamps; Vices, Clamps, Etc; Anvils, Etc | 5% | 0.0009 | 4% | 0.0006 | -28 |
| 8207 | Interchangeable Tools For Hand Or Machine-Tools | F0/ | | 4% | 0.0000 | 100. |
| 8305 8308 | Fittings For Loose-Leaf Binders Or Files, Letter Clips Of Base Metal Clasps Hooks For Clothing Etc, Rivets, Beads Of Base Metal | 5% 5% | 0.0000 0.0005 | 4% 4% | 0.0006 | 13800 -100 |
| 8309 | Stoppers, Caps And Lids, Capsules For Bottles Of Base Metal | 5% | 0.1276 | 4% | 0.0243 | -81 |
| 8310 | Sign-Plates, Name Plates, Etc Of Base Metal Excl Heading 9403 | 5% | 0.0087 | 4% | 0.0222 | 155 |
| 8311 8409 | Wire, Rods Electrodes Of Base Metal, Flux-Coated Or Cored, Etc Parts Suitable For Use With Engines Of 84.07 Or 84.08 | 3% 3% | 0.1631 0.0024 | 2% 2% | 0.1624 0.0001 | -0. -96 |
| 8413 | Pumps For Liquids; Liquid Elevators | 3% | 0.0024 | 2% | 0.0206 | 1827 |
| 8414 | Air/Vacuum Pumps, Air/Gas Compressors And Fans, Hoods With A Fan | 3% | 0.0094 | 3% | 0.0559 | 491 |

| Table 13 b: Tanzania's Tariff Reduction Schedule Status for 2006 compared to 2005 (Value in Million USD) Hs 4 digit CIF CIF | | | | | | | | | | |
|--|--|-----------|------------|-----------|------------|---------|--|--|--|--|
| Level | Description of Goods | RATE_2005 | VALUE_2005 | RATE_2006 | VALUE_2006 | %CHANGE | | | | |
| 8418 | Refrigerators, Freezers, Etc; Heat Pumps (Excl. Air Conditioners) | 5% | 0.0086 | 4% | 0.0301 | 250.86 | | | | |
| 8481 | Taps, Cocks, Valves And Similar Appliances For Pipes, Boiler Shells | 3% | 0.0023 | 3% | 0.0019 | -16.67 | | | | |
| 8482 | Ball Or Roller Bearings | 3% | 0.0004 | 3% | 0.0004 | 3.82 | | | | |
| 8484 | Gaskets And Similar Joints, Combined; Sets Or Assortments Thereof | 3% | 0.0027 | 3% | 0.0090 | 100.00 | | | | |
| 8504 | Electrical Transformers, Static Converters And Inductors | 3% | 0.0006 | 3% | 0.0009 | 100.00 | | | | |
| 8506 | Primary Cells And Primary Batteries | 25% | 0.0871 | 20% | 0.1192 | 36.91 | | | | |
| 8507 | Electric Accumulators (Incl. Separators Therefor) | 15% | 0.5168 | 12% | 0.5444 | 5.34 | | | | |
| 8509 | Electro-Mechanical Domestic Appliances With Electric Motor | 5% | 0.0063 | 4% | 0.0365 | 479.65 | | | | |
| 8516 | Electric Water And Space Heaters, Hair-Dressing Apparatus, Irons, Etc | 5% | 0.0080 | 4% | 0.0706 | 783.92 | | | | |
| 8517 | Electrical Apparatus For Line Telephony Or Line Telegraphy | 3% | 0.0060 | 3% | 0.0069 | 15.08 | | | | |
| 8518 | Microphones; Loudspeakers; Headphones; Electric Amplifiers | | - | 4% | 0.0009 | 100.00 | | | | |
| 8520 | Magnetic Tape Recorders And Other Sound Recording Apparatus | | - | 4% | 0.0018 | 100.00 | | | | |
| 8524 | Records, Tapes And Other Recorded Media For Sound | | - | 4% | 0.0000 | 100.00 | | | | |
| 8528 | Television Receivers (Incl. Video Monitors And Video Projectors) | 5% | 0.0659 | 4% | - | -100.00 | | | | |
| 8529 | Parts Suitable For Use With The Apparatus Of 85.25 To 85.28 | 3% | 0.0031 | 3% | 0.0155 | 403.24 | | | | |
| 8536 | Electrical Apparatus For Switching Electrical Circuits, =<1000V | 3% | 0.1107 | 3% | 0.0187 | -83.11 | | | | |
| 8537 | Boards Equipped With Two Or More Apparatus Of 85.35 Or 85.36 | 3% | 0.0873 | 3% | 0.0418 | -52.10 | | | | |
| 8539 | Electric Filament Or Discharge Lamps; Arc-Lamps | 5% | 0.0207 | 4% | 0.0225 | 8.70 | | | | |
| 8544 | Insulated Wire, Cable, Etc; Optical Fibre Cables | 5% | 0.2044 | 4% | 0.4158 | 100.00 | | | | |
| 8703 | Motor Cars And Other Motor Vehicles For The Transport Of Persons | | - | 20% | 0.0075 | 100.00 | | | | |
| 8707 | Bodies (Incl. Cabs) For The Motorvehicles Of 87.01 To 87.05 | 3% | 0.0537 | 2% | 0.0185 | -65.58 | | | | |
| 8708 | Parts And Accessories Of The Motor Vehicles Of 87.01 To 87.05 | 3% | 0.1233 | 2% | 0.0578 | -53.15 | | | | |
| 8709 | Works Trucks, Self-Propelled, Not Fitted With Lifting Equipment | 3% | 0.0012 | 2% | - | -100.00 | | | | |
| 8711 | Motocycles (Incl. Mopeds) And Cycles Fitted With An Auxiliary Motor | 5% | 0.0283 | 4% | 0.0150 | -46.98 | | | | |
| 8712 | Bicycles And Other Cycles Not Motorised | 5% | 0.0059 | 4% | 0.0240 | 306.98 | | | | |
| 8715 | Baby Carriages And Parts Thereof | 5% | 0.0002 | 4% | - | -100.00 | | | | |
| 8716 | Trailers And Semi-Trailers; Other Vehicles, Not Machanically Propelled | 3% | 0.0022 | 2% | 0.0205 | 849.79 | | | | |
| 9401 | Seats, Other Thanthose Of 94.02, And Parts Thereof | 5% | 0.0258 | 4% | 0.0085 | -66.88 | | | | |
| 9403 | Other Furniture And Parts Thereof | 5% | 0.4356 | 4% | 0.1146 | -73.70 | | | | |
| 9404 | Mattress Supports; Articles Of Bedding, Sprung, Stuffed, Etc | 5% | 0.1381 | 4% | 0.0894 | -35.27 | | | | |
| 9405 | Lamps And Lighting Fittings, Nes; Illuminated Signs, Name-Plates, Etc | 5% | 0.2079 | 4% | 0.0531 | -74.45 | | | | |
| 9504 | Articles For Funfair, Table Or Parlour Games | 5% | 0.0013 | 4% | 0.0022 | 75.91 | | | | |
| 9603 | Brooms, Brushes, Hand-Operated Mechanical Floor Sweepers, Etc | 5% | 0.0153 | 4% | 0.0073 | -52.10 | | | | |
| 9610 | Slates And Boards, With Writing Or Drawing, Surfaces | 5% | 0.0001 | 4% | 0.0000 | -69.39 | | | | |
| 9612 | Typewriter Or Similar Ribbons Inked Or Otherwise Prepared; Ink-Pads | 5% | 0.0000 | 4% | | -100.00 | | | | |
| | Total | | 47.7316 | | 95.0788 | 99.19 | | | | |

Source: Tanzania Revenue Authority

