Appendices

Appendix A Regional Economic Benefits from Harmonization of Axle Load Regulations in the East African Community

This appendix quantifies the economic benefits due to regional harmonization of axle load regulations in the East African Community (EAC), specifically focusing on transport fixed cost savings accruing from decreases in weighbridge crossing times.

The regional truck transport cost for a 40-foot freight container vehicle (at an average of 26 tonnes of freight per container) can be summarized as follows:

Total Transport Costs = (Variable Cost x *Travel Km*) + (Fixed Cost x *Travel Days*)

Variable costs include costs for fuel, lubricants, tyres, and other incidentals. Fixed costs consist of salary and equipment costs related to the operation of the vehicle. Table A-1 summarizes the variable costs (in USD/km) and fixed costs (USD/day) for the various corridors in the four regions of Sub-Saharan Africa.

		Variable Cost	Fixed Cost
Corridor	Route Gateway / Destination	(USD/km)	(USD/Day)
West Africa	Tema/Accra – Ouagandougou		
(Burkina Faso and Ghana)	(Burkina Faso)	1.51	30
	Tema/Accra – Bamako		
	(Mali)	1.67	36
Central Africa	Douala – N'Djamena		
(Cameroon and Chad)	(Chad)	1.31	49
	Doula – Bangui		
	(Central African Republic)	1.22	73
	Ngaoundere – N'Djamena		
	(Chad)	1.83	22
	Ngaoundere – Moundou		
	(Chad)	2.49	21
East Africa	Mombasa – Kampala		
(Uganda and Kenya)	(Uganda)	0.98	61
	Kampala – Kigali		
	(Rwanda)	1.47	40
Southern Africa	Lusaka – Johannesburg		
(Zambia)	(South Africa)	1.54	55
	Lusaka – Dar es Salaam		
	(Tanzania)	1.34	71

Table A-1: Truck¹ Operating Costs along Four African Corridors (2008)

Source: Africa Infrastructure Country Diagnostic, Transport Prices and Costs in Africa: A Review of the Main International Corridors, 2008.

The fixed and variable costs for East Africa Region (with respect to the Northern Corridor originating from Mombasa Port) can be attributed to the transport kilometers and transport days summarized in Table A-2.

¹ It is assumed that the term "heavy truck" in the AICD report and the 40-foot container (26 tonnes) vehicle are the same.

Table A-2: Freight Transport Time through the Northern Corridor (Mombasa Port–Kampala/Kigali) by a 40-foot Container Vehicle (2008)

Freight Destination (Originating from Mombasa Port)	Kampala	Kigali
Distance (km)	1,119	1,683
Number of Borders	1	2
Port Dwell Time (days)	14	12
Land Transport Time (days) ²	5	7
Driving Time (hours)	41	62
Border Crossing Time (hours)	8	10
Weighbridge Crossing Time (hours)	11	12
Clearance Time at ICD (days)	4	4
Total Transport Time (days)	23	23

Source: JICA and PADECO, *The Research on the Cross-Border Transport Infrastructure Phase 3*. Based on information from the Kenya Ports Authority (KPA), 2008; *Annual Review and Bulletin of Statistics*, 2007; East African Trade and Transport Facilitation Project (EATTFP), 2008; *Report on Inspection Tour on Northern Corridor*, and KPA, *A Study of the Central Corridor*, 2008

Combining the information from Tables A-1 and A-2, the average fixed and variable transport cost along the entire Northern Corridor is summarized in Table A-3.

Table A-3: Fixed and Variable Cost for a 40-foot Container Vehicle (2008)

Variable Costs	Mombasa-Kampala	Kampala–Kigali		
Distance (km)	1,119 km	562 km*		
Variable Cost (USD/km)	USD 0.98/km USD 1.47/k			
Average Variable Cost Along the Entire				
Northern Corridor	USD 1.14	4/km **		
Fixed Costs (Land Tranpsort)***	Mombasa–Kampala	Kampala–Kigali		
Driving Time (hours)	41	21		
Border Crossing Time (hours)	8	2		
Weighbridge Crossing Time (hours)	11	1		
Fixed Cost (USD/day)	61	41		
Fixed Cost (USD/hour)****	5.1	3.4		
Average Fixed Cost Along the Entire				
Northern Corridor (USD/hour)	USD 4.61/hour *****			

Note: * Calculated as 1,683 km - 1,119 km = 562 km;

** Calculated as [(1,119 km x USD 0.98/km) + (562 km x USD 1.47/km)] / 1,683 km;

*** Port/ICD Dwell Time omitted

****Truck Operation is assumed to be 12 hours/day;

***** Calculated as [(Total Land Transport 60hrs x USD 5.1/hr) + (24 hrs x USD 3.4/hr)] / 84 hrs Source: JICA Study Team

As Table A-3 is based on information derived from publications and traffic surveys from 2008, the weighted average inflation rate for the five EAC countries shown in Figure A-1 was applied to establish the current fixed and variable costs.

 $^{^2}$ The total land transport time is defined as the sum of driving time, border crossing time, and the time spent at weighbridge stations. An hour-to-day conversion was undertaken, assuming truck operations of 12 hours a day.

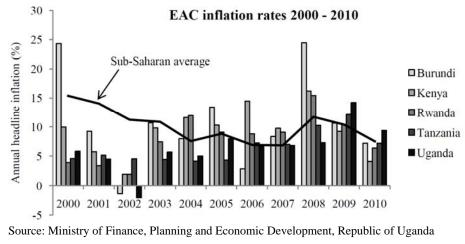


Figure A-1: EAC Weighted Average Inflation Rate

An average inflation rate from 2008-2010 was applied to the 2008 costs to derive the fixed and variable costs for 2011 as summarized in Table A-4.

Table A-4: Fixed and Variable Cost for a 40-foot Container Vehicle (2011)

Costs	
Average Variable Cost along the Northern Corridor (USD/km)	1.5
Average Fixed Cost along the Northern Corridor (USD/hour)	6.0
Source: JICA Study Team	

As Table A-3 suggests, regional harmonization of axle load regulations in the East African Community would directly lower the fixed costs of truck transport by specifically decreasing the land transport time attributed to weighbridge crossing time. As summarized in Table A-5, for the case of the route from Mombasa to Kampala, the fixed cost attributed to weighbridge crossing time is USD 66 per trip, and constitutes approximately 18.6% of total fixed costs for land transport (omitting Port/ICD dwell time). By harmonization of axle load regulation in the EAC, this cost of weighbridge crossing could be substantially thereby generating economic benefits due to lower regional transport costs, which will facilitate regional trade.

Fixed Costs (Land Tranpsort)	Mombasa–Kampala USD (hrs)	Kampala–Kigali USD (hrs)
Driving Time	240 (41)	126 (21)
Border Crossing Time	48 (8)	12 (2)
Weighbridge Crossing Time	66 (11)	6(1)
Average Fixed Cost along the Northern Corridor		_
(USD/hour)	6.0) ³
0	6.0) ³

Source: JICA Study Team

³ This value is also in the same range as the fixed costs derived from the JICA Cross-Border Transport Infrastructure Phase 3 Report (2008), in which the total fixed costs for forward land transport of a 40-foot container from Mombasa Port to Kamala is 400 USD for a 60 hours of transport time, which roughly equates to USD 6.7/hour/40-foot container.

Tables A-6 and A-7 show that the total annual volume of goods transported by road transport along the Northern and Central Corridors are 20.3 million tonnes and 7.1 million tonnes, respectively. These values roughly equate to 780,770 trips [assuming that one trip equals one 40-foot (26-tonne) container traveling from Mombasa to Kigali⁴] along the Northern Corridor road per year, and 273,080 trips along the Central Corridor [assuming that one trip equals one 40-foot (26 tonne) container travelling from Dar es Salaam to Kampala]. Within the EAC, weighbridges have been used mainly along the Northern and Central Corridors, thus economic benefits from harmonization of axle load regulations is speculated to affect traffic along the Northern and Central Corridors specifically.

	Traffic Volume
Type of Traffic	(000 tonnes)
Transit	5,509
Regional	2,974
Domestic	11,817
Total	20,300

Table A-6: Northern	Corridor	Road	Traffic	(2009)	
---------------------	----------	------	---------	--------	--

Source: USAID, Corridor Diagnostic Study of the Northern and Central Corridors of East Africa, by Nathan Associates Inc.

	Traffic Volume
Type of Traffic	(000 tonnes)
Transit	357
Regional	658
Domestic	5,617
Total	6,632

Table A-7:	Central	Corridor	Road	Traffic	(2009)
------------	---------	----------	------	---------	--------

Source: USAID, Corridor Diagnostic Study of the Northern and Central Corridors of East Africa, by Nathan Associates Inc.

Assuming that the Central Corridor will experience the same USD/time rate of savings as the Northern Corridor, the cost savings from weighbridge time savings would be as shown in Table A-8. A 10-minute decrease in weighbridge crossing time amounts to USD 1 cost saving per trip with an annual economic benefit calculated to USD 1 million within the EAC.⁵ Furthermore, a one-hour reduction in weighbridge crossing time amounts to USD 6 cost saving per trip with an annual economic benefit calculated to be USD 6.2 million within the EAC.

⁴ JICA and PADECO, *The Research on the Cross-Border Transport Infrastructure Phase 3.* Based on information from the Kenya Ports Authority (KPA), 2008; *Annual Review and Bulletin of Statistics*, 2007; East African Trade and Transport Facilitation Project (EATTFP), 2008; *Report on Inspection Tour on Northern Corridor*; and KPA, *A Study of the Central Corridor*, 2008.

⁵ As explained earlier, economic benefits from reductions in weighbridge crossing time in the EAC will mainly affect traffic along the Northern and Central Corridors.

Corridor	10 Minute Decrease	1 Hour Decrease
Northern Corridor	780,770	4,684,620
Central Corridor	273,080	1,638,460
EAC Total	1,053,850	6,323,080

Table A-8: Economic Benefits from Savingsfrom Weighbridge Crossing Time

Note: This calculation does not include benefits from time savings in the empty backhaul truck operation. Source: JICA Study Team

Table A-9 shows that small physical improvements (e.g., computerization, increased versatile portable weighing machines, an increased number of lanes) at weighbridges result in time savings ranging from 10 minutes to a few hours. Axle load harmonization within the EAC (and in the future with SADC and COMESA) would most likely contribute to more than a 10-minute decrease in weighbridge crossing time. This finding suggests that economic benefits resulting from transport savings from decreased weighbridge crossing times will be of the order of a few million USD annually, furthermore leading to greater implications in terms of regional trade facilitation.

Table A-9: Improvements in EAC Weighbridge Crossing Times

Weighbridges	Baseline	Dec 07	May 08	Jul 09	Improvements
Mariakani	6 hrs	10 hrs	8 hrs	5 hrs	Additional lane, computerization
Athi River	_	8 hrs	8 hrs	3 hrs	Increased number of weighing
(Mlolongo)					machines, computerization
Maai Mahiu	_	2 hrs	1 hrs	40 min	Only escorted trucks pass through
					March
Gilgil	_	3 hrs	1 hrs	1.5 hrs	Only escorted trucks pass through
					weighbridge
Eldoret	_	50 min	20 min	30 min	Versatile portable weighing
					machine as been introduces
Webuye					
Amagoro	—	50 min	20 min	30 min	Only verification of documents
(Malaba)					take place
Busia	—	_	-	—	_
Kisumu		_	-	—	_
Busitema	_	30 min	20 min	20 min	Versatile portable weighing
					machine is easing operations
Masaka (Lukaya)	—	_	—	—	_
Mbarara	_	20 min	10 min	10 min	360 degree turn to weighbridge
					may increase process time
Mubende	_	_	_	_	_

Source: East Africa Trade and Transport Facilitation Project (EATTFP), Report on Inspection Tour of Northern Corridor From Mombasa – Malaba – Kigali by the Seamless Transport Committee 4–12 July 2008.

Appendix B Regional Saving in Maintenance Cost from Eliminating Overloading

In Section 4.4 the methodology adopted in this study for estimating maintenance cost with or without overloading was described. It was based on the distribution of axle loads actually measured at a limited number of points in the road network are limited. Although overloading is said to be rampant in the region, and while actual records do show some overloading, the majority of loads are under the limit. Generally, there are fewer violations on roads with high traffic volumes and more violations on roads with low traffic volumes. Two traffic types were taken as axle load distribution patterns: Type T with high traffic volumes and low violation rates and Type UB with low traffic volumes and high violation rates. Table 4-25 shows the results of HDM-4 model runs. For Type T the ratio of maintenance cost with and without overloading turned out to be 1.21, i.e., maintenance cost for the without case was 82.6% of the case with overloading. Similarly, for Type UB the without overloading case resulted in a maintenance cost 89.3% of that in the with-overloading case. The third type, a medium-traffic type, was defined as the average of the two, which gives a maintenance cost without overloading of 86.2% of the case with overloading. As explained in Section 4.4, the case of without overloading was defined assuming that all cargo on the overloaded vehicles would be transferred to vehicles at the maximum axle load limit, i.e., "ideal" loading. The number of vehicles thus would be larger than in the overloading case since the total amount of cargo must be divided into smaller individual payloads.

Road networks of each Partner State were divided into three types: high, medium, and low traffic carrying sections. Table B-1 shows the distribution of road lengths that fall into the three types by country. Applying the above-mentioned reduction factors by traffic type to the distribution of traffic type for each country, overall cost reduction factors for each country were obtained as shown in the table.

		Medium		Average Cost
Country	High Traffic %	Traffic %	Low Traffic %	Reduction Factor
Burundi	25	38	67	0.865
Kenya	6	31	63	0.879
Rwanda	31	31	38	0.862
Tanzania	1	9	90	0.889
Uganda	0	10	90	0.890

Table B-1: Average Maintenance Cost Reduction Factor by Country
Due to No Overloading

Source: JICA Study Team

The HDM-4 model was run for each country with overloading to yield the maintenance cost for each country with existing, i.e., overloading conditions. The model was run for 20 years starting from the existing conditions and assuming 3% annual traffic growth. The model determines necessary maintenance activities to achieve a given road condition level (in this case an IRI of 4.0) and calculates maintenance cost. Maintenance cost under the ideal condition, i.e., without overloading, can be obtained by applying the cost reduction factor shown above to the maintenance cost for each country. Table B-2 shows the results.

		(USD million)
	Estimated Maintenance Cost for	Estimated Maintenance Cost without
Country	2011–2030	Overloading (Ideal Loading)
Burundi	20.38	17.62
Kenya	1,511.33	1,328.66
Rwanda	100.68	86.38
Tanzania	1,268.54	1,128.23
Uganda	1,306.23	1,162.20
Total	4,207.15	3,723.55
Source: JICA Team		

Table B-2: Maintenance Cost by Country

In 20 years the elimination of overloading would save USD 484 million for the EAC region, or USD 24 million per year.

As Table A-3 was based on information derived from publications and traffic surveys from 2008, the weighted average inflation rate for the five EAC countries shown in Figure A-1 was applied to establish the current fixed and variable costs.

Appendix C EAC Trunk Road Network Data

C.1 Traffic Volume Data

			Traffic Volume				
Road	Link	Length	Light	Medium	Heavy	Total	
T1	1	1	26280	6251	9	32540	
T1	10	2	36943	3579	0	40522	
T1	15	2	29693	14741	29	44463	
T1	20	1	41215	5750	221	47186	
T1	30	1	17841	6270	818	24929	
T1	35	1	28517	4962	235	33714	
T1	40	1	28930	5816	270	35016	
T1	45	2	17841	6271	823	24935	
T1	47	5	20116	5799	755	26670	
T1	50	3	11755	4187	615	16557	
T1	55	3	10659	4497	555	15711	
T1	70	2	7370	4039	678	12087	
T1	87	1	3988	2513	1023	7524	
T1	90	2	3633	1950	1230	6813	
T1	92	1	4198	3189	1422	8809	
T1	96	1	1218	953	368	2539	
T1	100	15	1251	1646	1053	3950	
T1	105	21	1964	1098	1005	4067	
T1	110	21	1888	1179	761	3828	
T1	112	7	1718	1339	827	3884	
Т3	605	43	1783	775	468	3026	
Т3	607	20	1013	459	395	1867	
Т3	610	3	318	243	125	686	
Т3	612	36	281	342	243	866	
Т3	615	33	300	198	111	609	
	Total	228					
١	Neigh	ted Average	3248.4	1297.7	511.6	5057.7	
Т3	620	14	272	316	181	769	
Т3	625	10	283	318	185	786	
Т3	630	14	272	320	192	784	
Т3	635	18	349	352	214	915	
Т3	640	17	511	300	217	1028	
Т3	641	1	431	258	170	859	
Т3	645	18	368	342	185	895	
Т3	650	12	505	575	231	1311	
Т3	653	0	965	311	260	1536	
Т3	654	1	6462	1309	381	8152	

Table C-1: Tanzania Traffic Data

Т3	655	26	240	218	181	639
Т3	660	19	156	272	222	650
Т3	665	22	194	179	364	737
Т3	670	10	181	266	211	658
Т3	675	0	69	77	164	310
T3	680	0	162	268	227	657
T3	685	27	122	179	385	686
Т3	690	38	246	216	269	731
Т3	695	2	67	100	145	312
Т3	698	27	289	278	251	818
Т3	700	33	179	233	222	634
Т3	705	7	169	230	229	628
T3	715	19	1614	1272	2943	5829
Т3	720	17	117	134	116	367
Т3	725	26	57	89	184	330
Т3	730	46	128	128	140	396
Т3	735	9	280	201	349	830
T3	740	1	219	166	314	699
Т3	745	21	216	238	299	753
T3	760	31	298	250	267	815
	Total	486				
	Weigh	ted Average	297.3	277.6	337.5	912.4
		<u> </u>				
T3	765	21	330	259	278	867
T3	770	21	445	391	343	1179
T3	775	7	227	175	188	590
T3	780	79	310	234	180	724
T3	790	47	709	437	311	1457
T3	792	8	230	117	193	540
T3	795	18	185	186	186	557
T3	800	16	300	159	195	654
	Total	217				
		ted Average	394.7	279.9	236.0	910.5
ТЗ	805	32	139	146	159	444
T3	810	38	192	75	74	341
T3	815	5	373	101	122	596
T3	820	19	140	83	144	367
10	Total	94	041		144	001
		ted Average	173.1	102.2	119.6	394.9
	weigh	iou Average	113.1	102.2	119.0	394.9

Source: Data from Tanzania

							Traffic \	/olume	
Region	Province	District	RoadID	Chainage	Distance	Light	Medium	Heavy	Total
3		Teso	A104	2.20	6.12	971	364	219	513
3		Nakuru	A104	10.04	7.33	8879	5646	871	5162
3		Bungoma	A104	16.86	3.48	786	607	330	576
3		Bungoma	A104	16.99	8.21	904	576	340	608
3		Bungoma	A104	33.28	8.24	1298	879	641	959
3	Western	Bungoma	A104	33.48	0.90	735	233	99	346
3		Bungoma	A104	35.08	1.02	2123	591	299	978
3		Bungoma	A104	35.51	2.99	2005	574	300	936
3		Bungoma	A104	41.05	2.89	1417	460	168	660
3		Bungoma	A104	41.30	8.37	1450	398	107	627
3	Western	Bungoma	A104	57.80	8.33	2092	744	227	982
3	Western	Bungoma	A104	57.96	0.63	1999	853	326	1029
3	Western	Bungoma	A104	59.05	3.29	1483	337	47	594
3		Bungoma	A104	64.53	2.97	1841	589	286	881
3		Lugari	A104	64.99	1.25	1044	509	286	606
3		Lugari	A104	67.02	1.16	1785	577	156	806
3	Western	Lugari	A104	67.30	2.09	1963	738	256	959
3		Lugari	A104	71.20	2.07	885	164	77	362
3		Lugari	A104	71.44	7.30	1550	499	173	712
	Western	Lugari	A104	85.80	7.28	1041	555	315	634
3	Western	Lugari	A104	85.99	5.23	1770	882	509	1046
				Total Length	91.13				
			•	Weig	hted Average	2051.2	975.8	343.1	3370.1
2	Rift Valley	Uasin Gishu	A104	96.26	5.92	1633	570	299	818
2	Rift Valley	Uasin Gishu	A104	97.84	5.43	2678	841	420	1279
2	Rift Valley	Uasin Gishu	A104	107.11	4.93	3115	1706	487	1708
2	Rift Valley	Uasin Gishu	A104	107.69	3.27	2117	1256	395	1218
2	Rift Valley	Uasin Gishu	A104	113.64	3.15	2163	813	358	1084
2	Rift Valley	Uasin Gishu	A104	114.00	5.76	1481	651	342	812
2	Rift Valley	Uasin Gishu	A104	125.16	6.99	6971	1435	568	2878
2	Rift Valley	Uasin Gishu	A104	127.97	1.65	1333	742	461	848
2	Rift Valley	Uasin Gishu	A104	128.47	2.64	5447	1266	684	2402
2	Rift Valley	Uasin Gishu	A104	133.25	2.81	3282	817	385	1452
2	Rift Valley	Uasin Gishu	A104	134.09	5.72	3058	801	390	1379
2	Rift Valley	Uasin Gishu	A104	144.70	5.69	5873	1537	610	2580
2	Rift Valley	Uasin Gishu	A104	145.48	2.50	3997	1292	494	1865
2	Rift Valley	Uasin Gishu	A104	149.70	2.42	1853	738	293	934
2	Rift Valley	Uasin Gishu	A104	150.32	10.15	1648	537	298	813
2	Rift Valley	Uasin Gishu	A104	170.01	10.08	1672	882	358	951
2	Rift Valley	Uasin Gishu	A104	170.47	3.76	1912	813	410	1027
2	Rift Valley	Uasin Gishu	A104	177.52	3.84	1349	581	288	726
2	Rift Valley	Uasin Gishu	A104	178.15	5.88	1081	815	433	779
2	Rift Valley	Uasin Gishu	A104	189.28	5.86	1120	806	302	727
2	Rift Valley	Uasin Gishu	A104	189.87	2.58	1145	522	232	620
2	Rift Valley	Koibatek	A104	194.45	4.02	2578	1531	485	1480
2	Rift Valley	Koibatek	A104	197.91	10.73	1622	1268	502	1111
2	Rift Valley	Koibatek	A104	215.91	9.92	2106	630	286	982
2	Rift Valley	Nakuru	A104	217.75	7.68	1381	659	287	762
2	Rift Valley	Nakuru	A104	231.27	6.99	1414	692	260	770
2	-	Nakuru	A104	231.72	0.85	3383	1545	655	1823
	Rift Valley	Nakuru	A104	232.96	0.81	3736	2130	789	2178
2		Nakuru	A104	233.35	2.88	3733	2132	789	2178
2	Rift Valley	Nakuru	A104	238.72	3.24	6084	1822	619	2750
2	-	Nakuru	A104	239.83	0.76	3179	1307	483	1623
2	Rift Valley	Nakuru	A104	240.25	7.34	3502	1378	501	1752
	Rift Valley	Nakuru	A104	254.51	7.45	2502	1673	555	1527
	Rift Valley	Nakuru	A104	255.15	5.74	2198	1522	553	1398

Table C-2: Kenya Traffic Data

-	1	1							
	Rift Valley	Nakuru	A104	266.57	5.34	5909	1928	579	2699
2	Rift Valley	Nakuru	A104	276.67	5.40	6003	2083	833	2890
2	Rift Valley	Nakuru	A104	277.37	4.00	7762	2441	870	3566
2	Rift Valley	Nakuru	A104	284.67	3.88	34228	3647	853	12239
2	Rift Valley	Nakuru	A104	285.14	2.48	22853	3848	890	8746
2	Rift Valley	Nakuru	A104	289.62	2.55	18181	3548	977	7223
2	Rift Valley	Nakuru	A104	290.23	1.22	2053	940	442	1120
2	Rift Valley	Nakuru	A104	292.06	1.16	13509	3250	1063	5700
2	Rift Valley	Nakuru	A104	292.55	12.36	9580	2116	760	3992
2	Rift Valley	Nakuru	A104	316.78	12.38	4259	2288	666	2327
2		Nakuru	A104	317.31	1.80	6994	2332	667	3203
2	Rift Valley	Nakuru	A104	320.38	1.77	3342	1342	492	1688
2		Nakuru	A104	320.84	8.75	3422	1360	497	1720
2		Nakuru	A104	337.88	8.68	5724	3063	950	3134
2	,	Nakuru	A104	338.21	2.35	5758	3055	890	3116
2		Nakuru	A104	342.57	4.78	8378	3076	871	3944
2	,	Nakuru	A104	347.77	2.93	5196	1067	60	1987
2	· · · · ·		A104		2.93				
	,	Nakuru	-	348.43		10004	3564	948	4635
2	,	Nakuru	A104	352.71	2.57	394	226	3	190
2	,	Nakuru	A104	353.57	9.22	778	285	6	332
2	,	Nakuru	A104	371.14	9.05	5812	1336	58	2257
1	Central	Nyandarua	A104	371.67	1.69	14228	2403	60	5237
1		Nyandarua	A104	374.52	1.54	3585	656	53	1351
1	Central	Nyandarua	A104	374.74	3.15	3567	662	61	1350
1	Central	Kiambu	A104	380.81	3.58	3602	649	46	1350
1	Central	Kiambu	A104	381.90	4.39	3534	676	75	1351
1	Central	Kiambu	A104	389.59	4.07	3669	622	17	1350
1	Central	Kiambu	A104	390.03	3.85	3400	730	133	135
1	Central	Kiambu	A104	397.30	4.06	3585	933	246	1518
1	Central	Kiambu	A104	398.16	3.22	3216	526	20	1184
1	Central	Kiambu	A104	403.74	3.03	4328	487	15	1520
1	Central	Kiambu	A104	404.21	1.19	9606	2080	794	3997
1	Central	Kiambu	A104	406.12	1.48	3400	730	133	135
1	Central	Kiambu	A104	407.17	6.05	3308	628	77	1268
1	Central	Kiambu	A104	418.22	5.56	7868	1936	798	3410
1	Central	Kiambu	A104	418.29	2.95	11525	2968	730	4858
1	Nairobi	Nairobi	A104	410.29	3.87	9570	1060	277	346
1	Nairobi	Nairobi	A104	424.11	7.32	42375	5610	874	1540
1		Nairobi	A104	438.76	6.40	100361	2652	709	32790
1	Nairobi	Nairobi	A104	438.82	0.76	116234	4613	749	38338
1	Nairobi	Nairobi	A104	440.28	0.79	2889	880	195	1262
1	Nairobi	Nairobi	A104	440.40	5.10	85560	4232	741	28540
1	Nairobi	Nairobi	A104	450.49	5.46	7140	947	142	2592
1	Nairobi	Nairobi	A104	451.32	6.06	9135	2762	928	410
				Total Length	365.83				
				Weig	hted Average	9027.3	1687.1	503.7	11218
	Eastern	Machakos	A109	0.33	0.91	6157	3671	1162	3534
4			1						
4	Coast	Mombasa	A109	1.49	6.75	12426	2933	1558	5484
			A109 A109			12426			
4	Eastern	Machakos	A109	13.84	6.58	12426 1458	2081	1617	180 ⁻
4 4 4	Eastern Eastern	Machakos Machakos	A109 A109	13.84 14.65	6.58 3.77	12426 1458 1432	2081 2074	1617 1614	180 179
4 4 4 4	Eastern Eastern Eastern	Machakos Machakos Machakos	A109 A109 A109	13.84 14.65 21.37	6.58 3.77 4.17	12426 1458 1432 4553	2081 2074 2671	1617 1614 1042	180 179 268
4 4 4 4 4	Eastern Eastern Eastern Eastern	Machakos Machakos Machakos Machakos	A109 A109 A109 A109	13.84 14.65 21.37 22.98	6.58 3.77 4.17 7.66	12426 1458 1432 4553 2312	2081 2074 2671 1799	1617 1614 1042 1041	180 179 268 172
4 4 4 4 4 4	Eastern Eastern Eastern Eastern Eastern	Machakos Machakos Machakos Machakos Machakos	A109 A109 A109 A109 A109 A109	13.84 14.65 21.37 22.98 36.70	6.58 3.77 4.17 7.66 6.86	12426 1458 1432 4553 2312 941	2081 2074 2671 1799 809	1617 1614 1042 1041 478	180 179 268 172 75
4 4 4 4 4 4 4 4	Eastern Eastern Eastern Eastern Eastern Eastern	Machakos Machakos Machakos Machakos Machakos Machakos	A109 A109 A109 A109 A109 A109 A109	13.84 14.65 21.37 22.98 36.70 36.71	6.58 3.77 4.17 7.66 6.86 0.01	12426 1458 1432 4553 2312 941 2512	2081 2074 2671 1799 809 1873	1617 1614 1042 1041 478 1121	180 179 268 172 75 184
4 4 4 4 4 4 4 4 4	Eastern Eastern Eastern Eastern Eastern Eastern Eastern	Machakos Machakos Machakos Machakos Machakos Machakos Machakos	A109 A109 A109 A109 A109 A109 A109 A109	13.84 14.65 21.37 22.98 36.70 36.71 36.72	6.58 3.77 4.17 7.66 6.86 0.01 4.75	12426 1458 1432 4553 2312 941 2512 2482	2081 2074 2671 1799 809 1873 941	1617 1614 1042 1041 478 1121 320	180 179 268 172 75 184 120
4 4 4 4 4 4 4 4 4 4 4	Eastern Eastern Eastern Eastern Eastern Eastern Eastern Eastern	Machakos Machakos Machakos Machakos Machakos Machakos Machakos	A109 A109 A109 A109 A109 A109 A109 A109	13.84 14.65 21.37 22.98 36.70 36.71 36.72 46.21	6.58 3.77 4.17 7.66 6.86 0.01 4.75 4.96	12426 1458 1432 2312 941 2512 2482 2676	2081 2074 2671 1799 809 1873 941 1825	1617 1614 1042 1041 478 1121 320 888	180 179 268 172 75 184 120 177
4 4 4 4 4 4 4 4 4 4 4 4 4	Eastern Eastern Eastern Eastern Eastern Eastern Eastern Eastern Eastern	Machakos Machakos Machakos Machakos Machakos Machakos Machakos Machakos Machakos	A109 A109 A109 A109 A109 A109 A109 A109	13.84 14.65 21.37 22.98 36.70 36.71 36.72 46.21 46.64	6.58 3.77 4.17 7.66 6.86 0.01 4.75 4.96 6.64	12426 1458 1432 4553 2312 941 2512 2482 2676 3004	2081 2074 2671 1799 809 1873 941 1825 2134	1617 1614 1042 1041 478 1121 320 888 1056	180 179 268 172 75 184 120 177 204
4 4 4 4 4 4 4 4 4 4 4 4 4	Eastern Eastern Eastern Eastern Eastern Eastern Eastern Eastern Eastern Eastern Eastern	Machakos Machakos Machakos Machakos Machakos Machakos Machakos Machakos Machakos Machakos Makueni Makueni	A109 A109 A109 A109 A109 A109 A109 A109	13.84 14.65 21.37 22.98 36.70 36.71 36.72 46.21 46.64 59.48	6.58 3.77 4.17 7.66 6.86 0.01 4.75 4.96 6.64 6.66	12426 1458 1432 4553 2312 941 2512 2482 2676 3004 4225	2081 2074 2671 1799 809 1873 941 1825 2134 3307	1617 1614 1042 1041 478 1121 320 888 1056 1794	180 179 268 172 755 184 120 177 204 313
4 4 4 4 4 4 4 4 4 4 4 4 4	Eastern Eastern Eastern Eastern Eastern Eastern Eastern Eastern Eastern Eastern Eastern	Machakos Machakos Machakos Machakos Machakos Machakos Machakos Machakos Machakos	A109 A109 A109 A109 A109 A109 A109 A109	13.84 14.65 21.37 22.98 36.70 36.71 36.72 46.21 46.64	6.58 3.77 4.17 7.66 6.86 0.01 4.75 4.96 6.64	12426 1458 1432 4553 2312 941 2512 2482 2676 3004	2081 2074 2671 1799 809 1873 941 1825 2134	1617 1614 1042 1041 478 1121 320 888 1056	180 179 268 172 75 184 120 177 204 313
4 4 4 4 4 4 4 4 4 4 4 4 4	Eastern Eastern Eastern Eastern Eastern Eastern Eastern Eastern Eastern Eastern Eastern Eastern Eastern	Machakos Machakos Machakos Machakos Machakos Machakos Machakos Machakos Machakos Machakos Makueni Makueni	A109 A109 A109 A109 A109 A109 A109 A109	13.84 14.65 21.37 22.98 36.70 36.71 36.72 46.21 46.64 59.48	6.58 3.77 4.17 7.66 6.86 0.01 4.75 4.96 6.64 6.66	12426 1458 1432 4553 2312 941 2512 2482 2676 3004 4225	2081 2074 2671 1799 809 1873 941 1825 2134 3307	1617 1614 1042 1041 478 1121 320 888 1056 1794	180 179 268 172 75 184 120 177 204 313 179
4 4 4 4 4 4 4 4 4 4 4 4 4 4 4	Eastern Eastern Eastern Eastern Eastern Eastern Eastern Eastern Eastern Eastern Eastern Eastern Eastern	Machakos Machakos Machakos Machakos Machakos Machakos Machakos Machakos Machakos Machakos Makueni Makueni	A109 A109 A109 A109 A109 A109 A109 A109	13.84 14.65 21.37 22.98 36.70 36.71 36.72 46.21 46.64 59.48 59.96	6.58 3.77 4.17 7.66 6.86 0.01 4.75 4.96 6.64 6.66 4.90	12426 1458 1432 4553 2312 941 2512 2482 2676 3004 4225 2685	2081 2074 2671 1799 809 1873 941 1825 2134 3307 1910	1617 1614 1042 1041 478 1121 320 888 1056 1794 825	180 179 268 172 75 184 120 177 204 313 179 200
4 4 4 4 4 4 4 4 4 4 4 4 4 4 4 4	Eastern Eastern Eastern Eastern Eastern Eastern Eastern Eastern Eastern Eastern Eastern Eastern Eastern Eastern Eastern	Machakos Machakos Machakos Machakos Machakos Machakos Machakos Machakos Machakos Makueni Makueni Makueni Makueni	A109 A109 A109 A109 A109 A109 A109 A109	13.84 14.65 21.37 22.98 36.70 36.71 36.72 46.21 46.64 59.48 59.96 69.29	6.58 3.77 4.17 7.66 6.86 0.01 4.75 4.96 6.64 6.66 4.90 4.88	12426 1458 1432 4553 2312 941 2512 2482 2676 3004 4225 2685 1896	2081 2074 2671 1799 809 1873 941 1825 2134 3307 1910 2247	1617 1614 1042 1041 478 1121 320 888 1056 1794 825 1657	180 179 268 172 75 184 120 177 204 313 179 200 191
4 4 4 4 4 4 4 4 4 4 4 4 4 4 4 4 4 4	Eastern Eastern Eastern Eastern Eastern Eastern Eastern Eastern Eastern Eastern Eastern Eastern Eastern Eastern Eastern Eastern Eastern	Machakos Machakos Machakos Machakos Machakos Machakos Machakos Machakos Machakos Makueni Makueni Makueni Makueni	A109 A109 A109 A109 A109 A109 A109 A109	13.84 14.65 21.37 22.98 36.70 36.71 36.72 46.21 46.64 59.48 59.96 69.29 69.72	6.58 3.77 4.17 7.66 6.86 0.01 4.75 4.96 6.64 6.66 4.90 4.88 7.79	12426 1458 1432 4553 2312 941 2512 2482 2676 3004 4225 2685 1896 1868	2081 2074 2671 1799 809 1873 941 1825 2134 3307 1910 2247 2129	1617 1614 1042 1041 478 1121 320 888 1056 1794 825 1657 1558	180 179 268 172 75 184 120 177 204 313 313 179 200 191 180
4 4 4 4 4 4 4 4 4 4 4 4 4 4 4 4 4 4 4	Eastern Eastern Eastern Eastern Eastern Eastern Eastern Eastern Eastern Eastern Eastern Eastern Eastern Eastern Eastern Eastern Eastern Eastern	Machakos Machakos Machakos Machakos Machakos Machakos Machakos Machakos Makueni Makueni Makueni Makueni Makueni Makueni	A109 A109 A109 A109 A109 A109 A109 A109	13.84 14.65 21.37 22.98 36.70 36.71 36.72 46.21 46.21 46.64 59.48 59.96 69.29 69.72 84.86 85.76	6.58 3.77 4.17 7.66 6.86 0.01 4.75 4.96 6.64 6.66 4.90 4.88 7.79 8.02 6.70	12426 1458 1432 4553 2312 941 2512 2482 2676 3004 4225 2685 1896 1868 2320 5382	2081 2074 2671 1799 809 1873 941 1825 2134 2134 3307 1910 2247 2129 1914 1765	1617 1614 1042 1041 478 1121 320 888 1056 1794 825 1657 1558 1136 1076	180 179 268 172 75 184 120 177 204 313 313 179 200 191 180 200 200 200 200 200
4 4 4 4 4 4 4 4 4 4 4 4 4 4 4 4 4 4 4	Eastern Eastern	Machakos Machakos Machakos Machakos Machakos Machakos Machakos Machakos Machakos Machakos Makueni Makueni Makueni Makueni Makueni Makueni	A109 A109 A109 A109 A109 A109 A109 A109	13.84 14.65 21.37 22.98 36.70 36.71 36.72 46.21 46.64 59.48 59.96 69.29 69.72 84.86 85.76 98.26	6.58 3.77 4.17 7.66 6.86 0.01 4.75 4.96 6.64 6.66 4.90 4.88 7.79 8.02 6.70 6.50	12426 1458 1432 4553 2312 941 2512 2482 2676 3004 4225 2685 1896 1868 2320 5382 8442	2081 2074 2671 1799 809 1873 941 1825 2134 3307 1910 2247 2129 1914 1765 1615	1617 1614 1042 1041 478 1121 320 888 1056 1794 825 1657 1558 1136 1076 1015	180 179 2684 1724 75: 1844 1200 1775 2045 313; 313; 179 2000 1915 1800 2700 3596
4 4 4 4 4 4 4 4 4 4 4 4 4 4 4 4 4 4 4	Eastern Eastern	Machakos Machakos Machakos Machakos Machakos Machakos Machakos Machakos Makueni Makueni Makueni Makueni Makueni Makueni	A109 A109 A109 A109 A109 A109 A109 A109	13.84 14.65 21.37 22.98 36.70 36.71 36.72 46.21 46.21 46.64 59.48 59.96 69.29 69.72 84.86 85.76	6.58 3.77 4.17 7.66 6.86 0.01 4.75 4.96 6.64 6.66 4.90 4.88 7.79 8.02 6.70	12426 1458 1432 4553 2312 941 2512 2482 2676 3004 4225 2685 1896 1868 2320 5382	2081 2074 2671 1799 809 1873 941 1825 2134 2134 3307 1910 2247 2129 1914 1765	1617 1614 1042 1041 478 1121 320 888 1056 1794 825 1657 1558 1136 1076	5484 1800 1799 2684 1722 753 753 753 753 753 753 2004 3132 2004 3132 1799 2000 1919 1919 1809 2700 3599 1622 1822

4 E	astern	Makueni	A109	144.99	33.66	1677	1638	1120	1519
4 E	astern	Makueni	A109	167.82	11.63	1859	1537	968	1478
4 E	astern	Makueni	A109	168.26	19.58	1555	1770	1270	1588
4 E	astern	Makueni	A109	206.99	19.86	1408	1529	1032	1362
4 E	astern	Makueni	A109	207.99	23.89	1689	1687	1207	1577
4 E	astern	Makueni	A109	254.76	23.72	652	1085	713	849
4 E	astern	Makueni	A109	255.43	5.41	1152	1624	1236	1404
4 E	astern	Makueni	A109	265.57	5.41	1339	1985	1118	1513
4 C	oast	Taita Taveta	A109	266.24	8.72	1183	1579	1117	1346
4 C	oast	Taita Taveta	A109	283.01	8.73	1090	1873	1351	1510
4 C	oast	Taita Taveta	A109	283.69	7.63	1122	1861	1340	1512
4 C	oast	Taita Taveta	A109	298.27	7.85	1016	1669	1222	1365
4 C	oast	Taita Taveta	A109	299.39	1.90	1243	1737	1254	1473
4 C	oast	Taita Taveta	A109	302.07	1.68	1427	1381	930	1278
4 C	oast	Taita Taveta	A109	302.75	1.12	823	1200	856	998
4 C	oast	Taita Taveta	A109	304.30	1.15	1336	1498	1169	138
4 C	oast	Taita Taveta	A109	305.05	1.40	1321	470	253	670
4 C	oast	Taita Taveta	A109	307.10	1.54	1173	1220	834	1108
4 C	oast	Taita Taveta	A109	308.14	12.63	851	1483	813	1066
4 C	oast	Taita Taveta	A109	332.36	29.40	1671	1403	950	1374
4 C	oast	Kw ale	A109	366.93	18.46	1799	1424	917	140
4 C	oast	Kw ale	A109	369.29	14.27	1797	1473	906	141
4 C	oast	Kw ale	A109	395.48	13.97	673	737	546	67
4 C	oast	Kw ale	A109	397.23	10.05	1577	1009	685	110
4 C	oast	Kw ale	A109	415.57	9.82	1277	1484	1060	131
4 C	oast	Kilifi	A109	416.86	3.29	1442	1509	1060	137
4 C	oast	Kilifi	A109	422.16	3.47	1888	1455	806	138
4 C	oast	Kilifi	A109	423.80	4.61	2523	1409	921	162
4 C	oast	Kilifi	A109	431.38	3.89	3128	1014	325	143
4 C	oast	Kilifi	A109	431.59	3.07	2284	1262	693	140
4 C	oast	Kilifi	A109	437.51	3.22	1889	1655	1052	155
4 C	oast	Kilifi	A109	438.02	0.26	3508	2137	1226	229
			•	Total Length	438.02				
				Weig	hted Average	1964.8018	1629.8736	1066.8527	4661.52

Source: Data from Kenya

			Traffic Volume				
Station	Traffic Count Station No	Road No	Light	Medium	Heavy	Total	
Kampala	2	A001	13950	2494	913	17357	
Kampala	5	A001	5634	1431	797	7862	
Jinja	120	A001	3403	977	716	5096	
Jinja	118	A001	2321	810	683	3814	
Tororo	126	A001	910	317	456	1683	
Tororo	128	A001	810	104	546	1460	
		Average	4504.7	1022.2	685.2	6212.0	
Mpigi	6	A002	7362	1917	202	9481	
Mpigi	8	A002	1456	940	128	2524	
Masaka	25	A002	1763	772	154	2689	
		Average	3527	1210	161	4898	
Masaka	26	A002	891	520	135	1546	
Kabale	62	A002	1051	422	144	1617	
		Average	971	471	140	1582	

Table C-3: Uganda Traffic Data

Source: Data from Uganda

				Small	Medium	Large	
Rd ID	Section	Туре	Length (km)				
RN1	GITIKINYONI-GITARAMA	Rural	42.343	1903	445	38	
RN1	GITARAMA-NYANZA	Rural	41.587	1153	183	32	
RN1	NYANZA-BUTARE	Rural	34.871	919	144	34	
RN1	BUTARE-MUKONI	Urban	3.59	2865	144	10	
RN1	MUKONI-AKANYARU	Rural	29.582	69	19	10	
Total Length 151.973							
		Wei	ghted Average	1138	214	29	
RN2	GATSATA- NYACYONGA	Urban	7.817	1969	948	121	
RN2	NYACYONGA-GASEKE	Rural	16.179	691	211	109	
RN2	GASEKE- RUKOMO	Rural	22.968	527	208	100	
RN2	RUKOMO-GATUNA	Rural	28.378	272	184	107	
		Total Length	75.342				
		Wei	ghted Average	616	276	107	
RN3	KIGALI-KANOMBE	Urban	9.25	3857	386	89	
RN3	KANOMBE-RUGENDE	Urban	16.56	3857	386	89	
RN3	RUGENDE-GISHARI	Rural	31.183	1633	378	82	
RN3	GISHARI-RWAMAGANA	Urban	3.373	1343	164	1	
RN3	RWAMAGANA-KAYONZA	Rural	14.026	1312	230	89	
RN3	KAYONZA-KIBUNGO	Rural	31.792	685	168	90	
RN3	KIBUNGO-KIBAYA	Rural	10.662	316	106	87	
RN3	KIBAYA-CYUNUZI	Rural	10.022	272	54	61	
RN3	CYUNUZI-RUSUMO	Rural	38.831	85	13	44	
		Total Length	165.699				
		Wei	ghted Average	1235	199	74	

Table C-4: Rwanda Traffic Data

Source: Data from Rwanda

	Location Lengt			Traffic Volume						
Route	CH.P	Station	(km)	Small	Medium	Large	Total			
RN 1	0									
RN 1	6	Kamenge	28.5	1089	689	57	1836			
RN 1	51	Bukeye	44	488	114	34	636			
RN 1	94	Kayanza	42.38	235	57	19	311			
RN 1	114.88									
	Weighte	d Average		543.8	235.7	34.0	813.5			

Table C-5: Burundi Traffic Data

Source: Data from Burundi

C.2 Axle Load Distribution Data

		1							
Cate	<u> </u>					of Axles			
Low (kg)	High (kg)	Total	1 Axle	2 Axles	3 Axles	4 Axles	5 Axles	6 Axles	7 Axles
0	1000	2	0	1	1	0	0	0	0
1000	2000	0	0	0	0	0	0	0	0
2000	3000	9	1	1	1	2	2	2	0
3000	4000	30	8	6	3	5	5	3	0
4000	5000	49	12	12	9	4	4	6	2
5000	6000	147	64	38	20	7	9	9	0
6000	7000	284	149	53	45	16	11	10	0
7000	8000	556	203	43	51	91	82	79	7
8000	9000	386	17	117	100	54	45	48	5
9000	10000	190	0	144	30	5	7	3	1
10000	11000	38	0	38	0	0	0	0	0
11000	12000	2	0	0	0	1	1	0	0
12000	13000	0	0	0	0	0	0	0	0
13000	14000	0	0	0	0	0	0	0	0
14000	15000	0	0	0	0	0	0	0	0
15000	16000	0	0	0	0	0	0	0	0
16000	17000	0	0	0	0	0	0	0	0
17000	18000	1	0	1	0	0	0	0	0
18000	19000	0	0	0	0	0	0	0	0
19000	20000	0	0	0	0	0	0	0	0
20000	21000	0	0	0	0	0	0	0	0
21000	22000	0	0	0	0	0	0	0	0
22000	23000	0	0	0	0	0	0	0	0
23000	24000	0	0	0	0	0	0	0	0
24000	25000	0	0	0	0	0	0	0	0
25000	26000	0	0	0	0	0	0	0	0
То	tal	1694	454	454	260	185	166	160	15

Table C-6: Axle Load Distribution Data in Tanzania

Source: Axle load data from Tanzania (Sample N = 454 vehicles)

Cate	gory			Nu	mber of A	xles		
Low (kg)	High (kg)	Total	1 Axle	2 Axles	3 Axles	4 Axles	5 Axles	6 Axles
0	1000	829	10	505	142	87	85	0
1000	2000	749	11	388	191	52	48	59
2000	3000	1251	23	581	371	96	74	106
3000	4000	2640	203	1199	637	236	175	190
4000	5000	8788	2535	3514	1126	680	420	513
5000	6000	28147	14993	6762	2009	1939	1005	1439
6000	7000	38699	18491	4185	3685	5334	3106	3898
7000	8000	55969	4562	5948	10878	11719	12320	10542
8000	9000	73600	925	12147	14630	13032	18174	14692
9000	10000	25377	34	3598	5705	5213	4168	6659
10000	11000	4910	10	1757	1498	1288	355	2
11000	12000	1628	0	665	527	353	82	1
12000	13000	630	1	301	201	110	17	0
13000	14000	249	0	136	79	25	9	0
14000	15000	105	0	64	23	16	2	0
15000	16000	44	0	33	8	2	1	0
16000	17000	10	0	8	1	1	0	0
17000	18000	7	0	4	1	1	1	0
18000	19000	4	0	3	0	1	0	0
19000	20000	0	0	0	0	0	0	0
20000	21000	0	0	0	0	0	0	0
21000	22000	0	0	0	0	0	0	0
22000	23000	0	0	0	0	0	0	0
23000	24000	0	0	0	0	0	0	0
24000	25000	0	0	0	0	0	0	0
25000	26000	0	0	0	0	0	0	0
To Source: Ayle	otal	243636	41798	41798	41712	40185	40042	38101

Source: Axle load data from Kenya (Sample N = 41,798 vehicles)

Cate	egory				Number	of Axles			
Low (kg)	High (kg)	Total	1 Axle	2 Axles	3 Axles	4 Axles	5 Axles	6 Axles	7 Axles
0	1000	180	2	147	13	12	3	3	0
1000	2000	152	8	54	30	34	17	9	0
2000	3000	524	77	124	77	116	61	59	10
3000	4000	1447	374	309	166	280	156	145	17
4000	5000	3483	1275	563	326	666	329	303	21
5000	6000	6968	3080	796	795	1025	718	515	39
6000	7000	9598	3634	979	1318	1316	1197	1035	119
7000	8000	11559	2216	2396	2484	1123	1678	1475	187
8000	9000	7181	624	1854	1958	715	974	1020	36
9000	10000	3160	167	1232	832	325	294	300	10
10000	11000	2065	75	1140	433	156	119	134	8
11000	12000	1199	12	675	281	79	76	68	8
12000	13000	589	6	289	176	36	31	40	11
13000	14000	501	6	234	144	39	34	36	8
14000	15000	343	1	195	91	16	13	17	10
15000	16000	272	1	145	75	25	11	9	6
16000	17000	190	0	119	38	8	11	13	1
17000	18000	154	2	107	23	12	3	5	2
18000	19000	112	1	82	14	4	5	5	1
19000	20000	64	1	42	8	10	2	1	0
20000	21000	37	0	24	11	2	0	0	0
21000	22000	13	0	6	4	3	0	0	0
22000	23000	5	0	0	4	1	0	0	0
23000	24000	7	0	2	0	4	0	1	0
24000	25000	25000 4		3	0	1	0	0	0
25000			0	0	0	0	0	0	0
	otal	49807	11562	11517	9301	6008	5732	5193	494

Table C-8: Axle Load Distribution Data in Uganda

Source: Axle load data from Uganda (Sample N = 11,525 vehicles)

Cate	gory				Number	ofAxles			
Low (kg)	High (kg)	Total	1 Axle	2 Axles	3 Axles	4 Axles	5 Axles	6 Axles	7 Axles
0	1000	3	1	2	0	0	0	0	0
1000	2000	48	21	22	1	2	1	1	0
2000	3000	198	118	53	8	8	8	3	0
3000	4000	152	69	45	16	7	9	4	2
4000	5000	99	43	36	12	3	1	3	1
5000	6000	79	38	29	5	2	2	2	1
6000	7000	83	29	34	13	4	1	1	1
7000	8000	80	24	30	10	5	6	5	0
8000	9000	63	8	28	7	8	7	3	2
9000	10000	54	4	15	6	5	9	9	6
10000	11000	49	4	18	9	5	5	5	3
11000	12000	37	2	13	3	8	4	6	1
12000	13000	22	0	9	2	1	4	6	0
13000	14000	16	0	9	3	2	0	0	2
14000	15000	18	0	9	5	2	1	0	1
15000	16000	6	0	1	3	1	0	1	0
16000	17000	4	0	2	1	0	0	1	0
17000	18000	5	0	4	1	0	0	0	0
18000	19000	1	0	1	0	0	0	0	0
19000	20000	0	0	0	0	0	0	0	0
20000	21000	1	0	1	0	0	0	0	0
21000	22000	0	0	0	0	0	0	0	0
22000	23000	0	0	0	0	0	0	0	0
23000	24000	0	0	0	0	0	0	0	0
24000	24000 25000		0	0	0	0	0	0	0
25000 26000		0	0	0	0	0	0	0	0
Тс	otal	1018	361	361	105	63	58	50	20

Table C-9: A	Axle Load	Distribution	Data in	Burundi

Source: Axle load data in Burundi (Sample N = 361 vehicles)

Appendix D Japanese Design Standards

Items	Japan
Design Standards	Manual for Asphalt Pavement (1998)
Principle of Design Method	Method based on the AASHO Road Test and experiments in Japan
Outline of Design	(i) Evaluate subgrade using the California Bearing Ratio (CBR).
Method	(ii) Total thickness of asphalt concrete called T_A , which assumes that necessary thickness of pavement is composed of only asphalt concrete, is determined by accumulated heavy traffic volume and the strength of subgrade.
	(iii) Thickness of each layer is determined utilizing coefficients of relative strengths of each layer's material based on AASHO Road Test and the above T_A value.
Traffic Volume for Design	(i) Design traffic volume for pavement is determined by calculating average traffic volume of heavy vehicle in the design period utilizing the growth factor and the latest traffic volume data.
	 (ii) Above T_A is calculated by converting the design traffic volume for pavement into accumulated number of standard axle loads of which standard is equivalent to 49 kN.

D.1 Japanese Pavement Design Standards

Source: Japan Road Association, Manual for Asphalt Pavement, 1998

D.2 Japanese Bridge Design Standards

Items	Japan
Design Standard	Specifications For Highway Bridges
Design Method	Permissible Stress Design Method
Design Period	Not specified
Live Load	A loading and B loading
Loading Carriageway	Not specified
Width: B(m)	
Uniformly Distributed	$@3.5 \text{ kN/m}^2 + @10 \text{ kN/m}^2 \text{ on } 10 \text{ m of length}$
Load (UDL)	
Truck Load	$200 \text{ kN} \times \text{k} (1 \text{ axle})$
	k: Extra coefficient
	k = 1.0 (L < 4m), k = L/32 + 7/8 (4 m < L)
Impact Load	Impact factor
Live Load for Slab	2@100 kN
Design	(Wheel load, $20 \text{ cm} \times 50 \text{ cm}$)

Source: Japan Road Association, Specifications for Highway Bridges

Maintenance Cost Estimates, Input Data, and Appendix E **Modelling Results**

Funding Needs Estimation using HDM-4 E.1

E.1.1 **Common Maintenance Configuration for the HDM-4 Model**

Maintenance Options and Scenarios

	Condition	Economic cost	Type 1	Type 2	Type 3	Type 4
Crack seal	Apply >10% of surface	5 USD/sqm	v			
Patch	Apply 10 potholes per km	12 USD/sqm	v	v	v	v
Reseal	Apply >20% damaged	34 USD/sqm		v		v
Overlay	Apply when IRI>5	45 USD/sqm			v	
Reconstruct	Apply when IRI>8	86 USD/sqm				V

Note: These unit rates are based on to the prices in Rwanda, where all of unit rates for maintenance work were collected.

Economic Cost Configuration by Country

	Condition	Rwanda, Uganda, Burundi	Kenya and Tanzania
Crack seal	Apply >10 % of surface	5 USD/sqm	3.5 USD/sqm
Patch	Apply 10 potholes per km	12 USD/sqm	9 USD/sqm
Reseal	Apply >20% damaged	34 USD/sqm	24 USD/sqm
Overlay	Apply when IRI>5	45 USD/sqm	31 USD/sqm
Reconstruct	Apply when IRI>8	86 USD/sqm	60 USD/sqm

Basic Configurations of Vehicles

Type UB loading

Motorised Vehicle Types						Tyre	Tyre Retread		Annua		Private		Work Related		Oper
Name	Base Type	PCSE	No.of Mo.of		Tyre Type	Base Recaps	Cost (%)	Annual Km	Work Hours	_		Pass- engers	Trip: (%)	ESALF	Weigh Life (t) Model
1_6 axle(Present)	Articulated Truck	3.00	22	6	Bias ply	1.30	15.00	86,000	2,050	14	0	0	0.00	5.85	42.71 Optimal
1_4-5 axle(Present)	Articulated Truck	2.50	16	4	Bias ply	1.30	15.00	86,000	2,050	14	0	0	0.00	4.84	33.47 Optimal
1_3 axle(Present)	Heavy Truck	1.60	10	3	Bias ply	1.30	15.00	86,000	2,050	14	0	0	0.00	5.88	24.25 Optimal
1_2 axle(Present)	Medium Truck	1.40	6	2	Bias ply	1.30	15.00	40,000	1,200	12	0	0	0.00	4.28	15.89 Optimal
0_Cars	Medium Car	1.00	4	2	Radial ply	1.30	15.00	23,000	550	10	100	1	75.00	0.00	1.20 Constant
0_Pickup	Light Goods	1.00	4	2	Bias ply	1.30	15.00	30,000	1,300	8	0	0	0.00	0.01	1.50 Optimal
0_SmallBus	Mini Bus	1.20	4	2	Radial ply	1.30	15.00	30,000	750	8	0	10	75.00	0.01	1.50 Optimal
0_Bus	Heavy Bus	1.60	10	3	Bias ply	1.30	15.00	70,000	1,750	12	0	40	75.00	0.80	10.00 Optimal

Type T Loading

Motorised Vehicle Types

Motorised Vehicle Types						Туге	Tyre Retread		Annua		Private		Work Related		Oper	
Name	Base Type	PC SE	No.of Wheels		Tyre Type	Base Recaps	Cost (%)	Annual K m	Work Hours		Use (%)	Pass- engers	Trip: (%)	ESALF	Weigh L (t) N	Life Model
1_6 axle(Present)	Articulated Truck	3.00	22	6	Bias ply	1.30	15.00	86,000	2,050	14	0	0	0.00	4.56	44.00 O	optimal
1_4-5 axle(Present)	Articulated Truck	2.50	16	4	Bias ply	1.30	15.00	86,000	2,050	14	0	0	0.00	2.86	29.67 0	Optimal
1_3 axle(Present)	Heavy Truck	1.60	10	3	Bias ply	1.30	15.00	86,000	2,050	14	0	0	0.00	2.49	22.46 0	Optimal
1_2 axle(Present)	Medium Truck	1.40	6	2	Bias ply	1.30	15.00	40,000	1,200	12	0	0	0.00	2.57	16.47 0	Optimal
0_Cars	Medium Car	1.00	4	2	Radial ply	1.30	15.00	23,000	550	10	100	1	75.00	0.00	1.20 C	Constant
0_Pickup	Light Goods	1.00	4	2	Bias ply	1.30	15.00	30,000	1,300	8	0	0	0.00	0.01	1.50 0	Optimal
0_SmallBus	Mini Bus	1.20	4	2	Radial ply	1.30	15.00	30,000	750	8	0	10	75.00	0.01	1.50 0	Optimal
0_Bus	Heavy Bus	1.60	10	3	Bias ply	1.30	15.00	70,000	1,750	12	0	40	75.00	0.80	10.00 O	optimal

E.1.2 Dataset for HDM-4 Analysis for Burundi

Traffic volume/composition, length, and pavement condition for the target network

Loc	ation	Length	- B				an (67		e-1	d	-	0	c1	0	Total		Condition	
CHLP	Station	(km)	00		ų Ling	-	00	0 00	000	0-0-00	0 0.000	0 00 0	0 00 0 0	0-00-000	0 00 0 00	Vehicle	Good	Fair	Poor
0																			
6	Kamenge	28.5	438	399	252	54	497	136	2	0	3	0	2	29	23	1836	22.3	6.2	0
			438	399	252	54	497	13	7		4			5	2				
			23.9%	21.7%	13.7%	3.0%	27.1%	7.5	%		0.3	%		2.8	3%				
51	Bukeye	44	183	189	116	25	78	12	0	1	1	0	1	29	3	636	44.0	0.0) 0
			183	189	116	25	78	1	2					3	2				
			28.7%	29.7%	18.2%	3.9%	12.2%	1.9	%		0.5	%		5.0)%				
94	Kayanza	42.38	152	73	10	19	29	7	2	1	1	1	0	13	3	311	40.1	2.3	3 0
			152	73	10	19	29	9)		3			1	6				
			48.9%	23.5%	3.2%	6.1%	9.4%	2.8	%		1.0	%		5.2	2%				
114.88																			
		114.88	234.8	198.4	110.6	30.0	163.9	40.9	0.9	0.5	1.1	0.5	0.8	23.1	8.0	813.7	106	g	1

Result of optimized maintenance programme (with Type UB Loading)

$H \ D \ M$ - 4 Work Programme Unconstrained by Year

Study Name: 6. Burundi Present Case Run Date: 04-04-2011

All costs are expressed in: US Dollar (millions)

Year	Section	Road Class	Length (km)	AADT	Surface Class	Work Description	NPV/CAP	Financia Costs	Cum Costs
2012	01_RN1-1-2 Fair Condition	Primary or Trunk	6.2	1947	Bituminous	Overlay 50mm at 6 IRI	0.443	2.170	2.170
2014	02_RN1-2	Primary or Trunk	44.0	715	Bituminous	Reseal at 30% surface d	-0.703	1.540	3.710
	03_RN1-3-2 Fair Condition	Primary or Trunk	2.3	350	Bituminous	Overlay 50mm at 6 IRI	-0.819	0.805	4.515
2015	03_RN1-3-1 Good Condition	Primary or Trunk	40.1	360	Bituminous	Reseal at 30% surface d	-0.863	1.404	5.919
2021	01_RN1-1-1 Good Condition	Primary or Trunk	22.3	2541	Bituminous	Overlay 50mm at 6 IRI	0.049	7.805	13.724
2024	02_RN1-2	Primary or Trunk	44.0	962	Bituminous	Reseal at 30% surface d	-0.703	1.540	15.264
	03_RN1-3-1 Good Condition	Primary or Trunk	40.1	470	Bituminous	Reseal at 30% surface d	-0.863	1.404	16.667
2025	01_RN1-1-2 Fair Condition	Primary or Trunk	6.2	2860	Bituminous	Overlay 50mm at 6 IRI	0.443	2.170	18.837
2029	02_RN1-2	Primary or Trunk	44.0	1115	Bituminous	Reseal at 30% surface d	-0.703	1.540	20.377

Year	Cost	NPV
2011	0	0.496488
2012	2.17	
2013	0	
2014	2.345	
2015	1.4035	
2016	0	
2017	0	
2018	0	
2019	0	
2020	0	
2021	7.805	
2022	0	
2023	0	
2024	2.9435	
2025	2.17	
2026	0	
2027	0	
2028	0	
2029	1.54	
2030	0	
Total	20.38	
annual	1.02	

Result of optimized maintenance programme (with Type T Loading)

$H \ D \ M$ - 4 Work Programme Unconstrained by Year

Study Name: 6. Burundi TKmodel Run Date: 02-08-2011

All costs are expressed in: US Dollar (millions)

HIGHWAY DEVELOPMENT & MANAGEMENT

Year	Section	Road Class	Length (km)	AADT	Surface Class	Work Description	NPV/CAP	Financia Costs	Cum Costs
2013	01_RN1-1-2 Fair Condition	Primary or Trunk	6.2	2006	Bituminous	Overlay 50mm at 6 IRI	0.294	2.170	2.170
2014	02_RN1-2	Primary or Trunk	44.0	715	Bituminous	Reseal at 30% surface dam	-0.658	1.540	3.710
	03_RN1-3-2 Fair Condition	Primary or Trunk	2.3	350	Bituminous	Overlay 50mm at 6 IRI	-0.821	0.805	4.515
2015	03_RN1-3-1 Good Condition	Primary or Trunk	40.1	360	Bituminous	Reseal at 30% surface dam	-0.900	1.404	5.919
2024	01_RN1-1-1 Good Condition	Primary or Trunk	22.3	2777	Bituminous	Overlay 50mm at 6 IRI	-0.246	7.805	13.724
	02_RN1-2	Primary or Trunk	44.0	962	Bituminous	Reseal at 30% surface dam	-0.658	1.540	15.264
2025	03_RN1-3-1 Good Condition	Primary or Trunk	40.1	484	Bituminous	Reseal at 30% surface dam	-0.900	1.404	16.667
2029	01_RN1-1-2 Fair Condition	Primary or Trunk	6.2	3219	Bituminous	Overlay 50mm at 6 IRI	0.294	2.170	18.837
2030	03_RN1-3-1 Good Condition	Primary or Trunk	40.1	561	Bituminous	Reseal at 30% surface dam	-0.900	1.404	20.241

Year	Cost	NPV
2011	0.00	0.441472
2012	0.00	
2013	2.17	
2014	2.35	
2015	1.40	
2016	0.00	
2017	0.00	
2018	0.00	
2019	0.00	
2020	0.00	
2021	0.00	
2022	0.00	
2023	0.00	
2024	9.35	
2025	1.40	
2026	0.00	
2027	0.00	
2028	0.00	
2029	2.17	
2030	1.40	
Total	20.24	
annual	1.01	

E.1.3 Dataset for HDM-4 Analysis for Kenya

	Car	Pick-up - Utility	4WD - Jeep	Minibus - Matatu	Small Bus	Large Bus	Medium Truck	Heavy Truck	Articulated Truck
Low	21.5%	10.6%	12.2%	18.6%	2.8%	2.0%	11.9%	11.3%	9.1%
Medium	23.7%	6.5%	9.4%	12.1%	4.7%	2.6%	9.1%	16.8%	15.0%
High	36.7%	8.0%	13.0%	25.5%	2.9%	1.6%	7.1%	3.1%	2.1%

Traffic volume/composition

Result of optimized maintenance programme with Type UB loading

$H \ D \ M$ - 4 Work Programme Unconstrained by Year

HIGHWAY DEVELOPMENT & MANAGEMENT

Study Name: 4. Kenya present case Run Date: 04-04-2011

All costs are expressed in: US Dollar (millions)

								F 1	0
Year	Section	Road Class	Length (km)	AADT	Surface Class	Work Description	NPV/CAP	Financia Costs	Cum Costs
2011	02_AM_Paved High	n Traffic Fair Primary or Trunk	12.0	36726	Bituminous	Overlay 50mm at 5 IRI	42.703	4.200	4.200
	06_AM_Paved Mid	dle Traffic PcPrimary or Trunk	271.0	5972	Bituminous	Reconstruct at 9 IRI	15.380	0.027	4.227
	05_AM_Paved Mid	dle Traffic FaPrimary or Trunk	39.0	5972	Bituminous	Overlay 50mm at 5.5 IRI	8.622	13.650	17.877
	09_AM_Paved Low	Traffic PoorPrimary or Trunk	1,048.0	1030	Bituminous	Overlay 50mm at 6 IRI	1.597	366.800	384.677
2013	01_AM_Paved High	n Traffic GooPrimary or Trunk	32.0	38963	Bituminous	Overlay 50mm at 5 IRI	35.186	11.200	395.877
	08_AM_Paved Low	Traffic Fair (Primary or Trunk	92.0	1092	Bituminous	Overlay 50mm at 6 IRI	0.023	32.200	428.077
2015	04_AM_Paved Mid	dle Traffic G(Primary or Trunk	276.0	6722	Bituminous	Overlay 50mm at 5.5 IRI	9.050	96.600	524.677
2017	02_AM_Paved High	n Traffic Fair Primary or Trunk	12.0	43853	Bituminous	Overlay 50mm at 5 IRI	42.703	4.200	528.877
	06_AM_Paved Mid	dle Traffic PcPrimary or Trunk	271.0	7132	Bituminous	Overlay 50mm at 5.5 IRI	15.380	94.850	623.727
	05_AM_Paved Mid	dle Traffic FaPrimary or Trunk	39.0	7132	Bituminous	Overlay 50mm at 5.5 IRI	8.622	13.650	637.377
2019	01_AM_Paved High	n Traffic GooPrimary or Trunk	32.0	46524	Bituminous	Overlay 50mm at 5 IRI	35.186	11.200	648.577
2021	04_AM_Paved Mid	dle Traffic G(Primary or Trunk	276.0	8027	Bituminous	Overlay 50mm at 5.5 IRI	9.050	96.600	745.177
2023	02_AM_Paved High	n Traffic Fair Primary or Trunk	12.0	52363	Bituminous	Overlay 50mm at 5 IRI	42.703	4.200	749.377
	06_AM_Paved Mid	dle Traffic PcPrimary or Trunk	271.0	8516	Bituminous	Overlay 50mm at 5.5 IRI	15.380	94.850	844.227
	05_AM_Paved Mid	dle Traffic FaPrimary or Trunk	39.0	8516	Bituminous	Overlay 50mm at 5.5 IRI	8.622	13.650	857.877
2024	01_AM_Paved High	n Traffic GooPrimary or Trunk	32.0	53934	Bituminous	Overlay 50mm at 5 IRI	35.186	11.200	869.077
	07_AM_Paved Low	Traffic Goo(Primary or Trunk	65.0	1512	Bituminous	Overlay 50mm at 6 IRI	-0.449	22.750	891.827
2025	09_AM_Paved Low	Traffic PoorPrimary or Trunk	1,048.0	1557	Bituminous	Overlay 50mm at 6 IRI	1.597	366.800	1,258.627
2027	04_AM_Paved Mid	dle Traffic G(Primary or Trunk	276.0	9584	Bituminous	Overlay 50mm at 5.5 IRI	9.050	96.600	1,355.227
2028	02_AM_Paved High	n Traffic Fair Primary or Trunk	12.0	56451	Bituminous	Overlay 50mm at 5 IRI	42.703	4.200	1,359.427
2029	01_AM_Paved High	n Traffic GooPrimary or Trunk	32.0	56451	Bituminous	Overlay 50mm at 5 IRI	35.186	11.200	1,370.627
	06_AM_Paved Mid	dle Traffic PcPrimary or Trunk	271.0	10168	Bituminous	Overlay 50mm at 5.5 IRI	15.380	94.850	1,465.477
	08_AM_Paved Low	Traffic Fair (Primary or Trunk	92.0	1753	Bituminous	Overlay 50mm at 6 IRI	0.023	32.200	1,497.677
2030	05_AM_Paved Mid	dle Traffic FaPrimary or Trunk	39.0	10473	Bituminous	Overlay 50mm at 5.5 IRI	8.622	13.650	1,511.327

Year	Cost	NPV
2011	384.7	40.0
2012	0.0	
2013	43.4	
2014	0.0	
2015	96.6	
2016	0.0	
2017	112.7	
2018	0.0	
2019	11.2	
2020	0.0	
2021	96.6	
2022	0.0	
2023	112.7	
2024	33.9	
2025	366.8	
2026	0.0	
2027	96.6	
2028	4.2	
2029	138.3	
2030	13.6	
Total	1511.3	
annual	75.6	

Result of optimized maintenance programme with Type T loading

$H \ D \ M$ - 4 Work Programme Unconstrained by Year

HIGHWAY DEVELOPMENT & MANAGEMENT

 Study Name:
 4-2. Kenya present case with Tk model

 Run Date:
 02-08-2011

All costs are expressed in: US Dollar (millions)

Year	Section	Road Class	Length (km)	AADT	Surface Class	Work Description	NPV/CAP	Financia Costs	Cum Costs
2011	02_AM_Paved High T	raffic Fair ConPrimary or Trunk	12.0	36726	Bituminous	Overlay 50mm at 5 IRI	44.391	4.200	4.200
	06_AM_Paved Middle	Traffic Poor CPrimary or Trunk	271.0	5972	Bituminous	Reconstruct at 9 IRI	23.471	0.027	4.227
	05_AM_Paved Middle	Traffic Fair CoPrimary or Trunk	39.0	5972	Bituminous	Overlay 50mm at 5.5 IRI	11.300	13.650	17.877
	09_AM_Paved Low T	raffic Poor CoPrimary or Trunk	1,048.0	1030	Bituminous	Overlay 50mm at 6 IRI	1.492	366.800	384.677
2012	04_AM_Paved Middle	Traffic Good (Primary or Trunk	276.0	6152	Bituminous	Reseal at 30% surface dam	11.936	9.660	394.337
2013	08_AM_Paved Low T	raffic Fair ConPrimary or Trunk	92.0	1092	Bituminous	Overlay 50mm at 6 IRI	0.688	32.200	426.537
	07_AM_Paved Low T	raffic Good CoPrimary or Trunk	65.0	1092	Bituminous	Reseal at 30% surface dam	0.136	2.275	428.812
2014	01_AM_Paved High T	raffic Good CcPrimary or Trunk	32.0	40132	Bituminous	Overlay 50mm at 5 IRI	47.294	11.200	440.012
2017	02_AM_Paved High T	raffic Fair ConPrimary or Trunk	12.0	43853	Bituminous	Overlay 50mm at 5 IRI	44.391	4.200	444.212
	04_AM_Paved Middle	Traffic Good (Primary or Trunk	276.0	7132	Bituminous	Reseal at 30% surface dam	11.936	9.660	453.872
2018	06_AM_Paved Middle	Traffic Poor CPrimary or Trunk	271.0	7346	Bituminous	Overlay 50mm at 5.5 IRI	23.471	94.850	548.722
2019	05_AM_Paved Middle	Traffic Fair CoPrimary or Trunk	39.0	7566	Bituminous	Overlay 50mm at 5.5 IRI	11.300	13.650	562.372
2020	01_AM_Paved High T	raffic Good CcPrimary or Trunk	32.0	47920	Bituminous	Overlay 50mm at 5 IRI	47.294	11.200	573.572
2022	04_AM_Paved Middle	Traffic Good (Primary or Trunk	276.0	8267	Bituminous	Overlay 50mm at 5.5 IRI	11.936	96.600	670.172
2023	02_AM_Paved High T	raffic Fair ConPrimary or Trunk	12.0	52363	Bituminous	Overlay 50mm at 5 IRI	44.391	4.200	674.372
	07_AM_Paved Low T	raffic Good CoPrimary or Trunk	65.0	1468	Bituminous	Reseal at 30% surface dam	0.136	2.275	676.647
2025	01_AM_Paved High T	raffic Good CcPrimary or Trunk	32.0	55552	Bituminous	Overlay 50mm at 5 IRI	47.294	11.200	687.847
	06_AM_Paved Middle	Traffic Poor CPrimary or Trunk	271.0	9034	Bituminous	Overlay 50mm at 5.5 IRI	23.471	94.850	782.697
	05_AM_Paved Middle	Traffic Fair CoPrimary or Trunk	39.0	9034	Bituminous	Overlay 50mm at 5.5 IRI	11.300	13.650	796.347
2028	04_AM_Paved Middle	Traffic Good (Primary or Trunk	276.0	9872	Bituminous	Overlay 50mm at 5.5 IRI	11.936	96.600	892.947
	09_AM_Paved Low T	raffic Poor CoPrimary or Trunk	1,048.0	1702	Bituminous	Overlay 50mm at 6 IRI	1.492	366.800	1,259.747
	07_AM_Paved Low T	raffic Good CoPrimary or Trunk	65.0	1702	Bituminous	Reseal at 30% surface dam	0.136	2.275	1,262.022
2029	02_AM_Paved High T	raffic Fair ConPrimary or Trunk	12.0	56451	Bituminous	Overlay 50mm at 5 IRI	44.391	4.200	1,266.222

Year	Cost	NPV
2011	4.2	29.8
2012	9.7	
2013	48.1	
2014	378.0	
2015	0.0	
2016	0.0	
2017	13.9	
2018	94.9	
2019	13.7	
2020	11.2	
2021	0.0	
2022	96.6	
2023	6.5	
2024	0.0	
2025	119.7	
2026	0.0	
2027	0.0	
2028	465.7	
2029	4.2	
2030	0.0	
Total	1266.2	
annual	63.3	

E.1.4 Dataset for HDM-4 Analysis for Rwanda

Sections,	length,	traffic	volume	, vehic	le com	position	, and in	nitial p	oavement (conditio	on	
	-											

Length (km)	Cars	Pick up	Minibus& Jeep4x4	Bus	2 Axles Truck	3 Axles Truck	Trailer- Truck	Trailer	TOTAL without Motorcycles	Good	Fair	Poor
42.343	250	61	1592	32	366	47	14	24	2386	42.343	0	0
	10.5%	2.6%	66.7%	1.3%	15.3%	2.0%	0.6%	1.0%				
41.587	151	28	974	15	147	21	15	17	1368	41.587	0	0
	11.0%	2.0%	71.2%	1.1%	10.7%	1.5%	1.1%	1.2%				
34.871	101	15	803	16	111	17	15	19	1097	34.871	0	0
	9.2%	1.4%	73.2%	1.5%	10.1%	1.5%	1.4%	1.7%				
3.59	954	123	1788	9	120	15	4	6	3020	3.59	0	0
	31.6%	4.1%	59.2%	0.3%	4.0%	0.5%	0.1%	0.2%				
29.582	21	3	45	6	4	9	3	7	104	27.982	1.6	0
	21.4%	3.1%	45.9%	6.1%	4.1%	9.2%	3.1%	7.1%				
7.817	480	97	1392	30	763	155	74	47	3038	7.817	0	0
	15.8%	3.2%	45.8%	1.0%	25.1%	5.1%	2.4%	1.5%				
16.179	106	88	497	29	130	52	60	49	1012	16.179	0	0
	10.5%	8.7%	49.2%	2.9%	12.9%	5.1%	5.9%	4.8%				
22.968	93	73	361	30	122	56	55	45	836	22.968	0	0
	11.1%	8.7%	43.2%	3.6%	14.6%	6.7%	6.6%	5.4%				
28.378	67	5	200	32	95	57	60	47	561	26.578	0	1.8
	11.9%	0.9%	35.5%	5.7%	16.9%	10.1%	10.7%	8.3%				
9.25	784	416	2657	133	237	16	82	7	4334	9.25	0	0
	18.1%	9.6%	61.3%	3.1%	5.5%	0.4%	1.9%	0.2%				
16.56	784	416	2657	133	237	16	82	7	4334	16.56	0	0
	18.1%	9.6%	61.3%	3.1%	5.5%	0.4%	1.9%	0.2%				
31.183	251	91	1291	44	317	17	76	6	2093	31.183	0	0
	12.0%	4.3%	61.7%	2.1%	15.1%	0.8%	3.6%	0.3%				
3.373	198	48	1097	38	124	2	1	0	1506	3.373	0	0
	13.1%	3.2%	72.7%	2.5%	8.2%	0.1%	0.1%	0.0%				
14.026	167	254	891	96	127	7	82	7	1632	14.026	0	0
	10.2%	15.6%	54.6%	5.9%	7.8%	0.4%	5.0%	0.4%				
31.792	90	37	558	1	164	3	85	5	944	24.792	7	0
	9.5%	3.9%	59.2%	0.1%	17.4%	0.3%	9.0%	0.5%				
10.662	28	14	274	3	99	4	82	5	509	10.662	0	0
	5.5%	2.8%	53.8%	0.6%	19.4%	0.8%	16.1%	1.0%				
10.022	26	8	238	1	50	3	56	5	387	8.922	1.1	0
	6.7%	2.1%	61.5%	0.3%	12.9%	0.8%	14.5%	1.3%				
38.831	12	4	69	0	7	6	39	5	365	27.231	11.6	0
	8.5%	2.8%	48.6%	0.0%	4.9%	4.2%	27.5%	3.5%				
26.501	61	38	413	31	61	6	10	8	628	24.901	1.6	0
	9.7%	6.1%	65.8%	4.9%	9.7%	1.0%	1.6%	1.3%				
26.228	32	10	319	6	81	8	12	10	479	26.228	0	0
	6.7%	2.1%	66.7%	1.3%	16.9%	1.7%	2.5%	2.1%				
62.645	17	6	106	7	25	11	8	5	184	27.945	23.6	11.1
	9.2%	3.2%	57.3%	3.8%	13.5%	5.9%	4.3%	2.7%				
25.765	37	8	288	15	86	18	14	16	481	4.665	13.6	7.5
	7.7%	1.7%	59.8%	3.1%	17.8%	3.7%	2.9%	3.3%				
4.79	186	26	285	0	91	6	10	11	616	4.79	0	0
	30.2%	4.2%	46.3%	0.0%	14.8%	1.0%	1.6%	1.8%				

HDM analysis results (work programme for Rwanda and cumulative cost for maintenance with Type UB loading)

Н					100% 1 of	f 1			
HIGHWAY	DEVELOPMENT & MANAGEMENT	Work Pro Study Name: 5.1 Run Date: 04	Rwanda Pres		constra	ined by Year			
All costs ar Year	e expressed in: US Dollar (millio Section	ns) Road Class	Length (km)	AADT	Surface Class	Work Description	NPV/CAP	Financia Costs	Cum Costs
2011	09_RN2-4-2 Poor Condition	Primary or Trunk	1.8	577	Bituminous	Overlay 50mm at 6 IRI	0.106	0.630	0.630
	22_RN6-4-3 Poor Condition	Primary or Trunk	7.5	495	Bituminous	Overlay 50mm at 6 IRI	-0.196	2.625	3.255
	21_RN6-3-3 Poor Condition	Primary or Trunk	11.1	189	Bituminous	Overlay 50mm at 6 IRI	-0.722	3.885	7.140
2012	11_RN3-2	Primary or Trunk	16.6	4597	Bituminous	Reseal at 30% surface d	8.869	0.580	7.720
	10_RN3-1	Primary or Trunk	9.3	4597	Bituminous	Reseal at 30% surface d	8.867	0.324	8.043
	04_RN1-4	Primary or Trunk	3.6	3203	Bituminous	Reseal at 30% surface d	0.342	0.126	8.169
2013	14_RN3-5	Primary or Trunk	14.0	1783	Bituminous	Reseal at 30% surface d	0.045	0.491	8.660
	07_RN2-2	Primary or Trunk	16.2	1105	Bituminous	Reseal at 30% surface d	-0.028	0.566	9.226
	15_RN3-6-2 Fair Condition	Primary or Trunk	7.0	1031	Bituminous	Overlay 50mm at 6 IRI	-0.268	2.450	11.676
	02_RN1-2	Primary or Trunk	41.6	1494	Bituminous	Reseal at 30% surface d	-0.292	1.456	13.132
	13_RN3-4	Primary or Trunk	3.4	1645	Bituminous	Reseal at 30% surface d	-0.300	0.118	13.250
	03_RN1-3	Primary or Trunk	34.9	1198	Bituminous	Reseal at 30% surface d	-0.457	1.220	14.470
	18_RN3-9-2 Fair Condition	Primary or Trunk	11.6	398	Bituminous	Overlay 50mm at 6 IRI	-0.597	4.060	18.530
	22_RN6-4-2 Fair Condition	Primary or Trunk	13.6	525	Bituminous	Overlay 50mm at 6 IRI	-0.627	4.760	23.290
2014	09_RN2-4-1 Good Condition	Primary or Trunk	26.6	631	Bituminous	Reseal at 30% surface d	-0.310	0.931	24.221
	15_RN3-6-1 Good Condition	Primary or Trunk	24.8	1062	Bituminous	Reseal at 30% surface d	-0.316	0.868	25.089
	16_RN3-7	Primary or Trunk	10.7	572	Bituminous	Reseal at 30% surface d	-0.495	0.375	25.464
	19_RN6-1-2 Fair Condition	Primary or Trunk	1.6	706	Bituminous	Overlay 50mm at 6 IRI	-0.596	0.560	26.024
	18_RN3-9-1 Good Condition	Primary or Trunk	27.2	410	Bituminous	Reseal at 30% surface d	-0.674	0.952	26.976
	17_RN3-8-2 Fair Condition	Primary or Trunk	1.1	435	Bituminous	Overlay 50mm at 6 IRI	-0.675	0.385	27.361
	19_RN6-1-1 Good Condition	Primary or Trunk	24.9	706	Bituminous	Reseal at 30% surface d	-0.678	0.872	28.232
	20_RN6-2	Primary or Trunk	26.2	539	Bituminous	Reseal at 30% surface d	-0.710	0.917	29.149
	22_RN6-4-1 Good Condition	Primary or Trunk	4.7	541	Bituminous	Reseal at 30% surface d	-0.726	0.165	29.314
	23_RN6-5	Primary or Trunk	4.8	693	Bituminous	Reseal at 30% surface d	-0.759	0.168	29.482
	21_RN6-3-2 Fair Condition	Primary or Trunk	23.6	207	Bituminous	Overlay 50mm at 6 IRI	-0.856	8.260	37.742
	- 05_RN1-5-2 Fair Condition	Primary or Trunk	1.6	117	Bituminous	Overlay 50mm at 6 IRI	-0.914	0.560	38.302
2015	17 RN3-8-1 Good Condition	Primary or Trunk	8.9	448	Bituminous	Reseal at 30% surface d	-0.805	0.312	38.613
	21 RN6-3-1 Good Condition	Primary or Trunk	27.9	213	Bituminous	Reseal at 30% surface d	-0.927	0.977	39,590

V IE	w Rep		Window Help								
3	! of 8	► H	🔳 🖉 🎒 🐔 🌆 🤒	* •	Tot	at 1	100% 1	of 1			
ed		HDM-4	Work Programme Unconstrain	ed by Year							
- 1	1.1	2019	06_RN2-1	Primary or Trunk	7.8	3963	Bituminous	Overlay 50mm at 6 IRI	0.965	2,737	42.327
		2013	11_RN3-2	Primary or Trunk	16.6	5999	Bituminous	Reseal at 30% surface d	8.869	0.580	42.907
		2021	10 RN3-1	Primary or Trunk	9.3	5999	Bituminous	Reseal at 30% surface d	8.867	0.324	43.230
		2022	04 RN1-4	Primary or Trunk	3.6	4305	Bituminous	Reseal at 30% surface d	0.342	0.126	43.356
		LULL	07 RN2-2	Primary or Trunk	16.2	1442		Reseal at 30% surface d	-0.028	0.566	43.922
			09 RN2-4-1 Good Condition	Primary or Trunk	26.6	799	Bituminous	Reseal at 30% surface d	-0.310	0.931	44.853
			15_RN3-6-1 Good Condition	Primary or Trunk	24.8	1345	Bituminous	Reseal at 30% surface d	-0.316	0.868	45,721
		2023	14_RN3-5	Primary or Trunk	14.0	2396		Reseal at 30% surface d	0.045	0.491	46.212
		2020	01_RN1-1	Primary or Trunk	42.3	3503		Overlay 50mm at 6 IRI	-0.080	14.819	61.031
			02 RN1-2	Primary or Trunk	41.6	2008		Reseal at 30% surface d	-0.292	1.456	62.487
			13 RN3-4	Primary or Trunk	3.4	2211	Bituminous	Reseal at 30% surface d	-0.300	0.118	62.605
			03 RN1-3	Primary or Trunk	34.9	1610	Bituminous	Reseal at 30% surface d	-0.457	1.220	63.825
			16 RN3-7	Primary or Trunk	10.7	747	Bituminous	Reseal at 30% surface d	-0.495	0.375	64.200
		2024	12 RN3-3	Primary or Trunk	31.2	3165	Bituminous	Overlay 50mm at 6 IRI	-0.269	10.913	75,113
		2021	18 RN3-9-1 Good Condition	Primary or Trunk	27.2	552	Bituminous	Reseal at 30% surface d	-0.674	0.952	76.065
			19 RN6-1-1 Good Condition	Primary or Trunk	24.9	949	Bituminous	Reseal at 30% surface d	-0.678	0.872	76.936
			20 RN6-2	Primary or Trunk	26.2	724	Bituminous	Reseal at 30% surface d	-0.710	0.917	77.853
			22 RN6-4-1 Good Condition	Primary or Trunk	4.7	727		Reseal at 30% surface d	-0.726	0.165	78.018
			23 RN6-5	Primary or Trunk	4.8	931	Bituminous	Reseal at 30% surface d	-0.759	0.168	78,186
			17 RN3-8-1 Good Condition	Primary or Trunk	8.9	585	Bituminous	Reseal at 30% surface d	-0.805	0.312	78,497
- 1		2025	08 RN2-3	Primary or Trunk	23.0	1302		Overlay 50mm at 6 IRI	-0.686	8 050	86.547
		2020	21_RN6-3-1 Good Condition	Primary or Trunk	27.9	286	Bituminous	Reseal at 30% surface d	-0.927	0.977	87.524
		2026	11_RN3-2	Primary or Trunk	16.6	6954	Bituminous	Reseal at 30% surface d	8.869	0.580	88,103
		2020	10 RN3-1	Primary or Trunk	9.3	6954	Bituminous	Reseal at 30% surface d	8.867	0.324	88.427
- 1			22 RN6-4-3 Poor Condition	Primary or Trunk	7.5	771	Bituminous	Reseal at 40% surface d	-0.196	0.263	88.690
		2027	09 RN2-4-2 Poor Condition	Primary or Trunk	1.8	927	Bituminous	Overlay 50mm at 6 IRI	0.106	0.263	89.320
		2021	07 RN2-2	Primary or Trunk	16.2	1672		Reseal at 30% surface d	-0.028	0.566	89.886
- 11			21 RN6-3-3 Poor Condition	Primary or Trunk	10.2	304	Bituminous	Reseal at 40% surface d	-0.722	0.389	90.274
- 1		2028	06 RN2-1	Primary or Trunk	7.8	5171		Overlay 50mm at 6 IRI	0.965	2.737	93.011
		2020	14 RN3-5	Primary or Trunk	14.0		Bituminous	Reseal at 30% surface d	0.045	0.491	93.503
			02_RN1-2	Primary or Trunk	41.6	2328	Bituminous	Reseal at 30% surface d	-0.292	1.456	94,958
						2320	Bituminous	Reseal at 30% surface d	-0.292	1.450	94.950
		2029	03_RN1-3	Primary or Trunk	34.9 26.6	983	Bituminous	Reseal at 30% surface d Reseal at 30% surface d	-0.457	0.931	96.179 97.110
- 1		2029	09_RN2-4-1 Good Condition	Primary or Trunk							
			15_RN3-6-1 Good Condition	Primary or Trunk	24.8	1655	Bituminous	Reseal at 30% surface d	-0.316	0.868	97.978
- 1			18_RN3-9-1 Good Condition	Primary or Trunk	27.2	640	Bituminous	Reseal at 30% surface d	-0.674	0.952	98.930 99.094
			22_RN6-4-1 Good Condition	Primary or Trunk	4.7	843	Bituminous	Reseal at 30% surface d	-0.726		
			23_RN6-5	Primary or Trunk	4.8	1080	Bituminous	Reseal at 30% surface d	-0.759	0.168	99.262

<u>HDM-4</u> 2029	Work Programme Unconstrain 17_RN3-8-1 Good Condition			8.9	070 5	lituminous	Reseal at 30%		-0.805	0.312	99.574
2029	04_RN1-4	Primary or Trunk				lituminous	Reseal at 30%		0.342	0.312	99.699
	21_RN6-3-1 Good Condition	Primary or Trunk	:	27.9	332 E	lituminous	Reseal at 30%	surface d	-0.927	0.977	100.676

Year	Cost	NPV
2011	7.14	2.60
2012	1.03	
2013	15.12	
2014	15.01	
2015	1.29	
2016	0.00	
2017	0.00	
2018	0.00	
2019	2.74	
2020	0.00	
2021	0.90	
2022	2.49	
2023	18.48	
2024	14.30	
2025	9.03	
2026	1.17	
2027	1.58	
2028	5.90	
2029	3.40	
2030	1.10	
Total	100.68	
annual	5.03	

HDM analysis results (work programme for Rwanda and cumulative cost for maintenance with Type T loading)

HWAY I	DEVELOPMENT & MANAGEMENT	Study Name: 8 Run Date: (5. Rwanda Pre:)2-08-2011	sent Case	e(Tmodel)				
osts ar	e expressed in: US Dollar (r	nillions)							
Year	Section	Road Class	Length (km)	AADT	Surface Class	Work Description	NPV/CAP	Financial Costs	Cum. Costs
2011	09_RN2-4-2 Poor Condition	Primary or Trunk	1.8	577	Bituminous	Overlay 50mm at 6 IRI	0.098	0.630	0.630
	22_RN6-4-3 Poor Condition	Primary or Trunk	7.5	495	Bituminous	Overlay 50mm at 6 IRI	-0.214	2.625	3.255
	21_RN6-3-3 Poor Condition	Primary or Trunk	11.1	189	Bituminous	Overlay 50mm at 6 IRI	-0.718	3.885	7.140
2012	11_RN3-2	Primary or Trunk	16.6	4597	Bituminous	Reseal at 30% surface dar	6.964	0.580	7.720
	10_RN3-1	Primary or Trunk	9.3	4597	Bituminous	Reseal at 30% surface dar	6.963	0.324	8.043
	01_RN1-1	Primary or Trunk	42.3	2531	Bituminous	Reseal at 30% surface dar	D.837	1.482	9.525
	12_RN3-3	Primary or Trunk	31.2	2220	Bituminous	Reseal at 30% surface dar	0.370	1.091	10.617
	04_RN1-4	Primary or Trunk	3.6	3203	Bituminous	Reseal at 40% surface dar	0.350	0.126	10.742
2013	14_RN3-5	Primary or Trunk	14.0	1783	Bituminous	Reseal at 30% surface dar	-0.128	0.491	11.233
	07_RN2-2	Primary or Trunk	16.2	1105	Bituminous	Reseal at 30% surface dar	-0.236	0.566	11.800
	02_RN1-2	Primary or Trunk	41.6	1494	Bituminous	Reseal at 30% surface dar	-0.256	1.456	13.255
	15_RN3-6-2 Fair Condition	Primary or Trunk	7.0	1031	Bituminous	Overlay 50mm at 6 IRI	-0.307	2.450	15.705
	13_RN3-4	Primary or Trunk	3.4	1645	Bituminous	Reseal at 30% surface dar	-D.398	0.118	15.823
	03_RN1-3	Primary or Trunk	34.9	1198	Bituminous	Reseal at 30% surface dar	-0.421	1.220	17.044
2014	08_RN2-3	Primary or Trunk	23.0	940	Bituminous	Reseal at 30% surface dar	-0.167	0.805	17.849
	09_RN2-4-1 Good Condition	Primary or Trunk	26.6	631	Bituminous	Reseal at 30% surface dar	-0.303	0.931	18.780
	15_RN3-6-1 Good Condition	Primary or Trunk	24.8	1062	Bituminous	Reseal at 30% surface dar	-0.481	D.868	19.648
	16_RN3-7	Primary or Trunk	10.7	572	Bituminous	Reseal at 30% surface dar	-0.572	0.375	20.022
	18_RN3-9-2 Fair Condition	Primary or Trunk	11.6	410	Bituminous	Overlay 50mm at 6 IRI	-0.603	4.060	24.082
	19_RN6-1-2 Fair Condition	Primary or Trunk	1.6	706	Bituminous	Overlay 50mm at 6 IRI	-0.607	0.560	24.642
	18_RN3-9-1 Good Condition	Primary or Trunk	27.2	410	Bituminous	Reseal at 30% surface dar	-0.626	0.952	25.594
	22_RN6-4-2 Fair Condition	Primary or Trunk	13.6	541	Bituminous	Overlay 50mm at 6 IRI	-0.630	4.760	30.354
	17_RN3-8-2 Fair Condition	Primary or Trunk	1.1	435	Bituminous	Overlay 50mm at 6 IRI	-D.685	0.385	30.739
	21_RN6-3-2 Fair Condition	Primary or Trunk	23.6	207	Bituminous	Overlay 50mm at 6 IRI	-0.859	8.260	38.999
	05_RN1-5-2 Fair Condition	Primary or Trunk	1.6	117	Bituminous	Overlay 50mm at 6 IRI	-0.915	0.560	39.559
2015	22_RN6-4-1 Good Condition	Primary or Trunk	4.7	557	Bituminous	Reseal at 40% surface dar	-0.762	D.165	39.724
	17_RN3-8-1 Good Condition	Primary or Trunk	8.9	448	Bituminous	Reseal at 30% surface dar	-0.771	0.312	40.035
	19 RN6-1-1 Good Condition	Primary or Trunk	24.9	728	Bituminous	Reseal at 40% surface dar	-0.772	0.872	40.907

015	23_RN6-5	Primary or Trunk	4.8	714	Bituminous	Reseal at 40% surface dar	-0.796	D.168	41.075
	20_RN6-2	Primary or Trunk	26.2	665	Bituminous	Reseal at 40 % surface dar	-0.805	0.917	41.992
21	11_RN3-2	Primary or Trunk	16.6	5999	Bituminous	Reseal at 30% surface dar	6.964	D.58D	42.571
	10_RN3-1	Primary or Trunk	9.3	5999	Bituminous	Reseal at 30% surface dar	6.963	D.324	42.895
	06_RN2-1	Primary or Trunk	7.8	4205	Bituminous	Overlay 50mm at 6 IRI	1.119	2.736	45.631
	01_RN1-1	Primary or Trunk	42.3	3302	Bituminous	Reseal at 30% surface dar	0.837	1.482	47.113
22	12_RN3-3	Primary or Trunk	31.2	2984	Bituminous	Reseal at 30 % surface dar	0.370	1.091	48.204
	04_RN1-4	Primary or Trunk	3.6	4305	Bituminous	Reseal at 40 % surface dar	0.350	D.126	48.330
23	14_RN3-5	Primary or Trunk	14.0	2396	Bituminous	Reseal at 30 % surface dar	-0.128	D.491	48.821
	08_RN2-3	Primary or Trunk	23.D	1227	Bituminous	Reseal at 30 % surface dar	-0.167	0.805	49.626
	07_RN2-2	Primary or Trunk	16.2	1486	Bituminous	Reseal at 30 % surface dar	-0.236	D.566	50.192
	02_RN1-2	Primary or Trunk	41.6	2008	Bituminous	Reseal at 30 % surface dar	-0.256	1.456	51.648
	09_RN2-4-1 Good Condition	Primary or Trunk	26.6	823	Bituminous	Reseal at 30 % surface dar	-0.303	D.931	52.579
	13_RN3-4	Primary or Trunk	3.4	2211	Bituminous	Reseal at 30% surface dar	-0.398	D.118	52.697
	03_RN1-3	Primary or Trunk	34.9	1610	Bituminous	Reseal at 30% surface dar	-0.421	1.220	53.917
24	15_RN3-6-1 Good Condition	Primary or Trunk	24.8	1427	Bituminous	Reseal at 30% surface dar	-0.481	D.868	54.785
	16_RN3-7	Primary or Trunk	10.7	769	Bituminous	Reseal at 30 % surface dar	-0.572	0.375	55.16D
	18_RN3-9-1 Good Condition	Primary or Trunk	27.2	552	Bituminous	Reseal at 30% surface dar	-0.626	D.952	56.112
	17_RN3-8-1 Good Condition	Primary or Trunk	8.9	585	Bituminous	Reseal at 30 % surface dar	-0.771	D.312	56.423
25	22_RN6-4-1 Good Condition	Primary or Trunk	4.7	749	Bituminous	Reseal at 40 % surface dar	-0.762	D.165	56.588
	19_RN6-1-1 Good Condition	Primary or Trunk	24.9	978	Bituminous	Reseal at 40 % surface dar	-0.772	D.872	57.459
	23_RN6-5	Primary or Trunk	4.8	959	Bituminous	Reseal at 40 % surface dar	-0.796	D.168	57.627
	20_RN6-2	Primary or Trunk	26.2	746	Bituminous	Reseal at 40 % surface dar	-0.805	0.917	58.544
26	22_RN6-4-3 Poor Condition	Primary or Trunk	7.5	771	Bituminous	Reseal at 40 % surface dar	-0.214	0.263	58.807
27	12_RN3-3	Primary or Trunk	31.2	3459	Bituminous	Reseal at 30 % surface dar	0.370	1.091	59.898
28	11_RN3-2	Primary or Trunk	16.6	7378	Bituminous	Reseal at 30 % surface dar	6.964	0.580	60.478
	10_RN3-1	Primary or Trunk	9.3	7378	Bituminous	Reseal at 30 % surface dar	6.963	0.324	60.802
	01_RN1-1	Primary or Trunk	42.3	4062	Bituminous	Reseal at 30 % surface dar	0.837	1.482	62.284
	14_RN3-5	Primary or Trunk	14.0	2778	Bituminous	Reseal at 30 % surface dar	-0.128	0.491	62.774
	07_RN2-2	Primary or Trunk	16.2	1722	Bituminous	Reseal at 30 % surface dar	-0.236	D.566	63.341
29	09_RN2-4-2 Poor Condition	Primary or Trunk	1.8	983	Bituminous	Overlay 50mm at 6 IRI	0.098	0.630	63.971
	15_RN3-6-1 Good Condition	Primary or Trunk	24.8	1655	Bituminous	Reseal at 30 % surface dar	-0.481	D.868	64.839
	ersion 1.30								age 2 of 2

Year	Cost	NPV
2011	7.1	2.0
2012	3.6	
2013	6.3	
2014	22.5	
2015	2.4	
2016	0.0	
2017	0.0	
2018	0.0	
2019	0.0	
2020	0.0	
2021	5.1	
2022	1.2	
2023	5.6	
2024	2.5	
2025	2.1	
2026	0.3	
2027	1.1	
2028	3.4	
2029	1.5	
2030	0.0	
Total	64.8	
annual	3.2	

E.1.5 Dataset for HDM-4 Analysis for Tanzania

Traffic	composition

	Cars	PUs Vans	Small Buses	Large Buses	Light Lorries	Med. Lorries	Heavy Lorries	V.H. Lorries
Low	16.6%	20.7%	11.0%	14.1%	8.4%	10.0%	12.7%	6.6%
Medium	19.0%	24.7%	22.2%	8.1%	6.3%	6.9%	5.7%	7.1%
High	35.2%	21.7%	21.1%	13.1%	4.6%	2.6%	1.3%	0.5%

HDM analysis results (work programme for Tanzania and cumulative cost for maintenance with Type UB loading)

-										
	ТΤ		Work Pro	aromm	. 11n	oonstra	ined by Year			
	Η.	D M - 4	WOIKFIO	yrannin	e 011	constrai	ineu by real			
H	IGHWAY I	DEVELOPMENT & MANAGEMENT	Study Name: 7.							
<u> </u>			Run Date: 04	-04-2011						
All	costs are	e expressed in: US Dollar (r	nillions)							
	Year	Section	Road Class	Length (km)	AADT	Surface Class	Work Description	NPV/CAP	Financia Costs	Cum Costs
	2011	14_ST_Paved Medium Tr	affic F.Primary or Trunk	82.0	9794	Bituminous	Overlay 50mm at 5.5 IRI	16.473	28.700	28.700
	2012	17_ST_Paved Low Traffic	Fair (Primary or Trunk	309.0	1276	Bituminous	Overlay 50mm at 6 IRI	3.517	108.150	136.850
	2013	16_ST_Paved Low Traffic	GoodPrimary or Trunk	922.0	1314	Bituminous	Reseal at 40% surface d	4.752	32.270	169.120
		08_AM_Paved Low Traffi	c Fair (Primary or Trunk	35.0	1314	Bituminous	Overlay 50mm at 6 IRI	0.949	12.250	181.370
	2014	01_AM_Paved High Traffi	c GooPrimary or Trunk	24.0	29708	Bituminous	Overlay 50mm at 5 IRI	43.720	8.400	189.770
	2015	04_AM_Paved Middle Tra	affic G(Primary or Trunk	115.0	11023	Bituminous	Overlay 50mm at 5.5 IRI	15.139	40.250	230.020
	2016	13_ST_Paved Medium Tr	affic GPrimary or Trunk	33.0	11354	Bituminous	Overlay 50mm at 5.5 IRI	17.364	11.550	241.570
	2017	14_ST_Paved Medium Tr	affic F Primary or Trunk	82.0	11694	Bituminous	Overlay 50mm at 5.5 IRI	16.473	28.700	270.270
	2020	01_AM_Paved High Traffi	c GooPrimary or Trunk	24.0	35474	Bituminous	Overlay 50mm at 5 IRI	43.720	8.400	278.670
		16_ST_Paved Low Traffic	GoodPrimary or Trunk	922.0	1616	Bituminous	Reseal at 40% surface d	4.752	32.270	310.940
	2021	13_ST_Paved Medium Tr	affic GPrimary or Trunk	33.0	13162	Bituminous	Overlay 50mm at 5.5 IRI	17.364	11.550	322.490
		04_AM_Paved Middle Tra	affic G(Primary or Trunk	115.0	13162	Bituminous	Overlay 50mm at 5.5 IRI	15.139	40.250	362.740
	2022	07_AM_Paved Low Traffic	c GoodPrimary or Trunk	986.0	1715	Bituminous	Overlay 50mm at 6 IRI	0.211	345.100	707.840
	2023	14_ST_Paved Medium Tr		82.0		Bituminous	Overlay 50mm at 5.5 IRI	16.473	28.700	736.540
	2025	16_ST_Paved Low Traffic		922.0		Bituminous	Overlay 50mm at 6 IRI	4.752		1,059.240
	2026	01_AM_Paved High Traffi		24.0	42357	Bituminous	Overlay 50mm at 5 IRI	43.720		1,067.640
		17_ST_Paved Low Traffic		309.0	1930	Bituminous	Overlay 50mm at 6 IRI	3.517		1,175.790
	2027	13_ST_Paved Medium Tr		33.0	15716	Bituminous	Overlay 50mm at 5.5 IRI	17.364		1,187.340
		04_AM_Paved Middle Tra		115.0	15716	Bituminous	Overlay 50mm at 5.5 IRI	15.139		1,227.590
		08_AM_Paved Low Traffi		35.0	1988	Bituminous	Overlay 50mm at 6 IRI	0.949		1,239.840
	2029	14_ST_Paved Medium Tr	affic FPrimary or Trunk	82.0	16674	Bituminous	Overlay 50mm at 5.5 IRI	16.473	28.700	1,268.540
	2025	14_31_Paved Medium II	anic r Prinary of Trunk	02.0	10074	Bitaminous	Overlay sommat s.s inc	10.475	20.700	1,200.340

Type	UB
------	----

Year	Cost	NPV
2011	28.7	28.0
2012	108.2	
2013	44.5	
2014	8.4	
2015	40.3	
2016	11.6	
2017	28.7	
2018	0.0	
2019	0.0	
2020	40.7	
2021	51.8	
2022	345.1	
2023	28.7	
2024	0.0	
2025	322.7	
2026	116.6	
2027	64.1	
2028	0.0	
2029	28.7	
2030	0.0	
Total	1268.5	
annual	63.4	

HDM analysis results (work programme for Tanzania and cumulative cost for maintenance with Type T loading)

		Run Date: 0		lmodel					
All costs a Year	re expressed in: US Dol Section	llar (millions) Road Class	Length	AADT	Surface Class	Work Description	NPV/CAP	Financia Costs	Cum Costs
2011	14 ST Payed Medium T	Traffic Fair CPrimary or Trunk	(km) 82.0	9794	Bituminous	Overlay 50mm at 5.5 IRI	21.867	28,700	28,700
2011		ffic Fair Con/Primary or Trunk	309.0	1276		Overlay 50mm at 6 IRI	3.510	108.150	136.850
2013		fic Fair ConPrimary or Trunk	35.0	1314		Overlay 50mm at 6 IRI	1.943	12.250	149,100
2015		ffic Good CcPrimary or Trunk	24.0	30600		Overlay 50mm at 5 IRI	43.534	8.400	157.500
2016		raffic Good Primary or Trunk	115.0	11354	Bituminous	Overlay 50mm at 5.5 IRI	14.519	40,250	197,750
2017		Fraffic Good Primary or Trunk	33.0	11694	Bituminous	Overlay 50mm at 5.5 IRI	17,152	11.550	209.300
2018		Fraffic Fair CPrimary or Trunk	82.0	12045	Bituminous	Overlay 50mm at 5.5 IRI	21.867	28,700	238.000
2019		ffic Good CoPrimary or Trunk	922.0	1569	Bituminous	Overlay 50mm at 6 IRI	5.498	322.700	560.700
2021		ffic Good CcPrimary or Trunk	24.0	36538	Bituminous	Overlay 50mm at 5 IRI	43.534	8.400	569.100
2022		Traffic Good Primary or Trunk	33.0	13557	Bituminous	Overlay 50mm at 5.5 IRI	17.152	11.550	580.650
2023	04_AM_Paved Middle T	raffic Good Primary or Trunk	115.0	13964	Bituminous	Overlay 50mm at 5.5 IRI	14.519	40.250	620.900
2025	14_ST_Paved Medium T	Traffic Fair CPrimary or Trunk	82.0	14814	Bituminous	Overlay 50mm at 5.5 IRI	21.867	28.700	649.600
	07_AM_Paved Low Tra	affic Good CcPrimary or Trunk	986.0	1874	Bituminous	Overlay 50mm at 6 IRI	-0.247	345.100	994.700
2027	01_AM_Paved High Tra	ffic Good CcPrimary or Trunk	24.0	43628	Bituminous	Overlay 50mm at 5 IRI	43.534	8.400	1,003.100
2028	13_ST_Paved Medium T	Traffic Good Primary or Trunk	33.0	16188	Bituminous	Overlay 50mm at 5.5 IRI	17.152	11.550	1,014.650
	17_ST_Paved Low Trat	ffic Fair Con/Primary or Trunk	309.0	2048	Bituminous	Overlay 50mm at 6 IRI	3.510	108.150	1,122.800
2029	04_AM_Paved Middle T	raffic Good (Primary or Trunk	115.0	16674	Bituminous	Overlay 50mm at 5.5 IRI	14.519	40.250	1,163.050

Type T

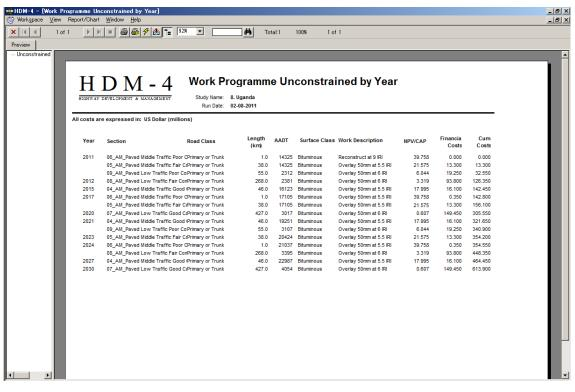
Cost	NPV
28.7	26.3
108.2	
12.3	
0.0	
8.4	
40.3	
11.6	
28.7	
322.7	
0.0	
8.4	
11.6	
40.3	
0.0	
373.8	
0.0	
8.4	
119.7	
40.3	
0.0	
1163.0	
58.2	
	28.7 108.2 12.3 0.0 8.4 40.3 11.6 28.7 322.7 0.0 8.4 11.6 40.3 0.0 373.8 0.0 373.8 0.0 8.4 119.7 40.3 0.0 1163.0

E.1.6 Dataset for HDM-4 Analysis for Uganda

Traffic Composition

	Saloon					Medium/Large	
	cars and	Light	Small		Light Single	Single Unit	Truck Trailer
	Taxies	Goods	Buses	Buses	Unit Truck	Truck	and Semi Trailer
Low	18.4%	22.2%	22.6%	4.3%	8.1%	12.7%	11.7%
Medium	27.5%	23.6%	29.1%	1.2%	6.8%	7.7%	4.0%

HDM Analysis results (work programme for Uganda and cumulative cost of maintenance with Type UB loading)



Year	Cost	NPV
2011	0.0	14.0
2012	107.1	
2013	19.3	
2014	0.0	
2015	16.1	
2016	0.0	
2017	0.4	
2018	13.3	
2019	0.0	
2020	149.5	
2021	16.1	
2022	19.3	
2023	13.3	
2024	0.4	
2025	93.8	
2026	0.0	
2027	16.1	
2028	0.0	
2029	0.0	
2030	149.5	
Total	613.9	
annual	30.7	

HDM Analysis results (work programme for Uganda and cumulative cost of maintenance with Type T loading)

Ц Ц	DM-4 Work F	Programm	ie Un	constrai	ined by Year			
	Y DEVELOPMENT & MANAGEMENT Study Name	8. Uganda-Type		oonotra	incu by rour			
All costs	are expressed in: US Dollar (millions)							
Year	Section Road Class	Length (km)	AADT	Surface Class	Work Description	NPV/CAP	Financia Costs	Cum Costs
2011	06_AM_Paved Middle Traffic Poor CPrimary or Trunl	k 1.0	14325	Bituminous	Reconstruct at 9 IRI	41.795	0.000	0.000
	05_AM_Paved Middle Traffic Fair CoPrimary or Trun	k 38.0	14325	Bituminous	Overlay 50mm at 5.5 IRI	21.732	13.300	13.300
	09_AM_Paved Low Traffic Poor CoPrimary or Trun	k 55.0	2312	Bituminous	Overlay 50mm at 6 IRI	6.162	19.250	32.550
2012	04_AM_Paved Middle Traffic Good Primary or Trun	46.0 x	14755	Bituminous	Reseal at 30% surface dam	24.548	1.610	34.160
2013	08_AM_Paved Low Traffic Fair ConPrimary or Trun	x 268.0	2453	Bituminous	Overlay 50mm at 6 IRI	2.766	93.800	127.960
2017	04_AM_Paved Middle Traffic Good (Primary or Trun	k 46.0	17105	Bituminous	Reseal at 30% surface dam	24.548	1.610	129.570
2019	06_AM_Paved Middle Traffic Poor CPrimary or Trun	k 1.0	18146	Bituminous	Overlay 50mm at 5.5 IRI	41.795	0.350	129.920
	05_AM_Paved Middle Traffic Fair C(Primary or Trun)			Bituminous	Overlay 50mm at 5.5 IRI	21.732	13.300	143.220
2022	04_AM_Paved Middle Traffic Good (Primary or Trun)				Overlay 50mm at 5.5 IRI	24.548	16.100	159.320
	07_AM_Paved Low Traffic Good C(Primary or Trun)				Overlay 50mm at 6 IRI	1.156	149.450	308.770
2024	09_AM_Paved Low Traffic Poor CoPrimary or Trun				Overlay 50mm at 6 IRI	6.162	19.250	328.020
2026	06_AM_Paved Middle Traffic Poor CPrimary or Trunk				Overlay 50mm at 5.5 IRI	41.795	0.350	328.370
	05_AM_Paved Middle Traffic Fair CcPrimary or Trun				Overlay 50mm at 5.5 IRI	21.732	13.300	341.670
2027 2029	08_AM_Paved Low Traffic Fair ConPrimary or Trun 04_AM_Paved Middle Traffic Good (Primary or Trun)			Bituminous Bituminous	Overlay 50mm at 6 IRI Overlay 50mm at 5.5 IRI	2.766 24.548	93.800 16.100	435.470 451.570

Year	Cost	NPV
2011	32.6	11.0
2012	1.6	
2013	93.8	
2014	0.0	
2015	0.0	
2016	0.0	
2017	1.6	
2018	0.0	
2019	13.7	
2020	0.0	
2021	0.0	
2022	165.6	
2023	0.0	
2024	19.3	
2025	0.0	
2026	13.7	
2027	93.8	
2028	0.0	
2029	16.1	
2030	0.0	
Total	451.6	
annual	22.6	

E.2 Analysis of Overloading Measurement Records by Country

E.2.1 Uganda

The recorded axle loads of each axle of all passing traffic at two weighbridge stations, Mbaraba and Masaka, located along the Central Corridor, shown as below, were recorded in the following format.

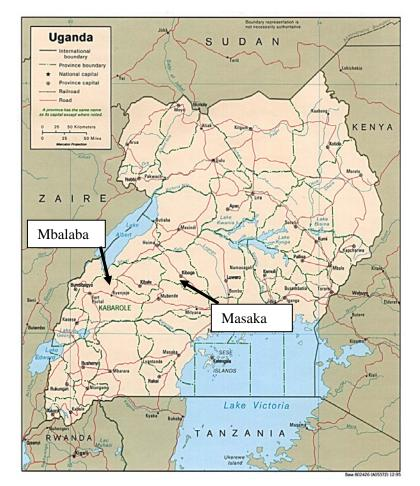


Figure E-1: Location of Measurement

Items	Actual record as example	Notes by the study team
Ticket_No	28	
Axle_Format		
Units_Measure	kg	
Axle 1	6900	Recorded by each axle, no group
Axle 2	8400	measurement. For this case, Axle 2,3,4
Axle 3	8250	and 6 are overloading
Axle 4	8350	_
Axle 5	7700	_
Axle 6	8200	
Axle 7		
Axle 8		
Axle 9		
Axle_Groups	4,5,6	Just shows the number of axle
GVW(Kgs)	47800	
OverWeight_(Kgs)	250	
PGOW_(%)	1.04	
Mobile Station	LUKAYA	
Cargo_Type	FUEL	Over 250 kinds of goods are recorded;
		there is no standardized manner in
		record.
Permit_No	J594***	(The asterisks are for protection of
Driver's_Signature	MWEBAZE***	personal information)
WB_Operator's_Name	SOOXXX	
WB_Controller's_Name		
Action Taken	SM-S2T8T12 (1*12-222)	
WB_Controller's_Signature		

Table E-1: Measurement Record Format for Uganda

The measurements covered the period from June to August 2010, measured 11,572 freight vehicles, and detected about 57% of freight traffic exceeding axle load and/or GVM limits. The following tables summarize the measurements.

# of	# of Measured	# of Overloading	Share of	ESAL per	GVM per
Axles	Vehicles	Vehicles	Overloading	vehicle	Vehicle
2	2271	1462	64.4%	4.28	15887.1
3	3293	1782	54.1%	5.88	24245.0
4	276	121	43.8%	3.13	27495.5
5	539	289	53.6%	5.73	36532.9
6	4699	2606	55.5%	5.76	42707.0
7	494	317	64.2%	13.85	56167.3

Table E-2: Summary of Freight Vehicle Overloading Measurements in Uganda

Source: JICA Study Team and Uganda National Road Authority

Table E-3: Overloading Measurement Results by Weighbridge Stations

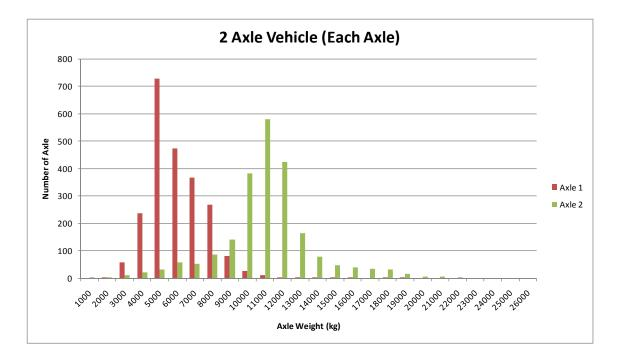
	Summary of GVM and ESAL data (Mbarara Weighbridge, Uganda)								
		Total		Ove	erweight Vehi	cle	Nor	-Overweight	Vehicle
	# of Vehi.	Ave. GMV	Ave. ESAL	# of Vehi.	Ave. GMV	Ave. ESA	# of Vehi.	Ave. GMV	Ave. ESAL
2 Axle	632	14382.6	3.13	312	16870.2	5.06	320	11912.3	1.23
3 Axle	1459	22717.5	3.85	562	26024.4	7.16	897	20645.7	1.77
4 Axle	183	27509.0	3.15	81	29477.8	4.37	102	25945.6	2.22
5 Axle	366	35715.7	5.17	172	39517.4	7.72	194	32345.1	2.91
6 Axle	2313	41119.3	4.55	1045	44933.0	6.52	1268	37976.3	2.93
7 Axle	71	48758.5	5.20	43	52007.0	6.40	28	43769.6	3.36
		Summa	ry of GVM ar	nd ESAL dat	a (Masaka W	eighbridge,	Uganda)		
		Total		Ove	Overweight Vehicle		Non-Overweight		Vehicle
	# of Vehi.	Ave. GMV	Ave. ESAL	# of Vehi.	Ave. GMV	Ave. ESA	# of Vehi.	Ave. GMV	Ave. ESAL
2 Axle	1639	16467.2	4.72	1150	17742.9	6.03	489	13467.2	1.66
3 Axle	1834	25460.2	7.49	1220	27802.2	10.20	614	20806.6	2.12
4 Axle	93	27468.8	3.09	40	29586.3	4.22	53	25870.8	2.23
5 Axle	173	38261.8	6.92	117	41248.3	8.80	56	32022.3	2.99
6 Axle	2386	44246.1	6.93	1561	47340.0	8.84	825	38392.1	3.32
7 Axle	423	57410.9	15.30	274	62140.3	20.50	149	48713.8	5.73

Source: JICA Study Team and Uganda National Road Authority

The following chart presents a summary of loading per axle by vehicle type. For example, examining the axle loading of 2-axle vehicles, it was found that 63% of vehicles exceeded its rear axle weight limits (10 tonnes), but only 6% of the front axles exceeded the limit (8

		Overload	Total	Share
:	GVM	801	2261	35%
	1 axle	128	2261	6%
,	2 axle	1428	2261	63%

tonnes), and 35% of vehicles violated the GVM regulation. This suggests that 30% of overloaded freight is caused by overloading of the rear axle, and damage to pavement by overloading can be alleviated by improving the loading distribution.



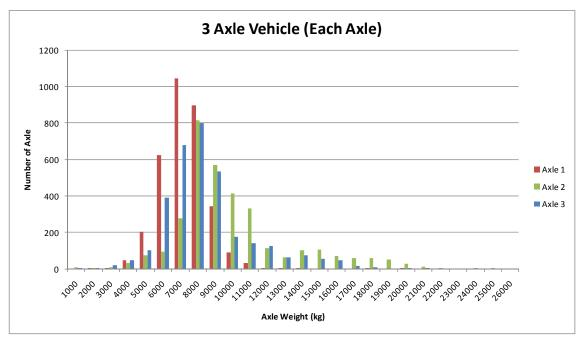
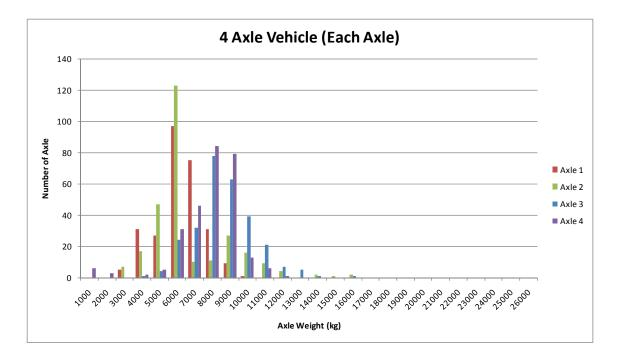


Figure E-2: Axle Load Distribution by Freight Vehicle Types (UGANDA)



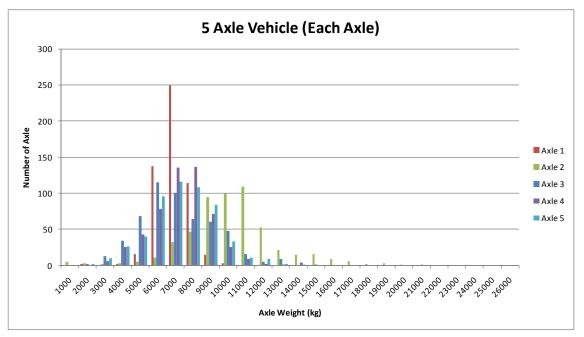
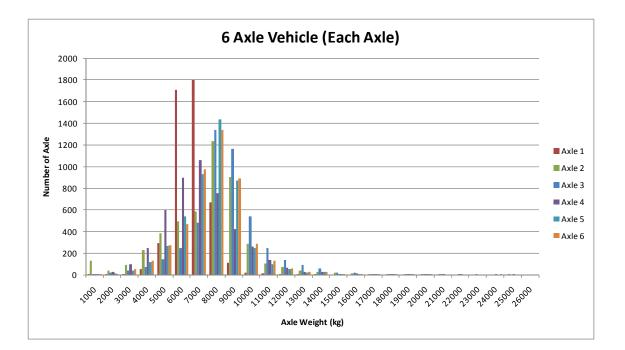


Figure E-2: Axle Load Distribution by Freight Vehicle Types (UGANDA) (continued)



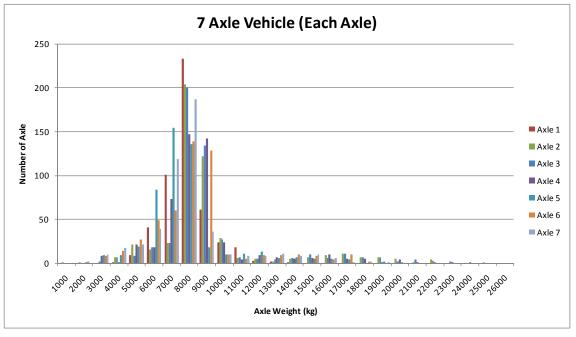


Figure E-2: Axle Load Distribution by Freight Vehicle Types (UGANDA) (continued)

The JICA Study Team also examined the types of goods involved in overloading as shown in the following table, which lists the top goods groups involved at each location. Overloading is higher in Masaka. Major overloading items at Masaka are fuel, cement, beer, matoke, and coffee. The rate of overloading exceeds 50% for several goods types, e.g., coffee, cassava, bitumen, and salt. For Mbaraba, the major overloaded goods are fuel and construction materials (e.g., cement, limestone). Also, the rate of overloading is high among transporters of construction materials.

This set of measurement records is extensive, which suggests strengthening of measurement by industry. It covers only freight movements over months; however, other seasonal agro products should be been monitored.

Masaka	Not OL	OL	Total	OL rate
Fuel	769	436	1205	36%
Cement	409	170	579	29%
Beer	320	132	452	29%
Assorted	193	136	329	41%
Matooke	139	89	228	39%
Coffee	54	126	180	70%
Soda	91	58	149	39%
Soap	93	43	136	32%
Timber	60	59	119	50%
Steel	50	57	107	53%
Water	43	54	97	56%
Sugar	34	49	83	59%
Posho	35	38	73	52%
Beans	37	33	70	47%
Oil	26	32	58	55%
Salt	20	33	53	62%
Cassava	10	37	47	79%
Bitumen	16	26	42	62%
Tea	20	21	41	51%

Table E-4: State of Overloading by Goods (Masaka)

Table E-5: State of Overloading by	y Goods (Mbaraba)
------------------------------------	-------------------

Mbalaba	Not OL	OL	Total	OL rate
Cement	1093	302	1395	22%
Pozzolana	714	178	892	20%
Fuel	241	84	325	26%
Limestone	105	136	241	56%
Beer	132	54	186	29%
Salt	98	34	132	26%
Assorted Goods	98	26	124	21%
Food	56	15	71	21%
Millet	36	7	43	16%
Maize	67	7	74	9%
Coffee	26	5	31	16%
Soda	44	11	55	20%
Sand	10	15	25	60%
Tyres	19	5	24	21%
Empty	22		22	0%
Plastics	18	2	20	10%
Rice	19	1	20	5%

E.2.2 Tanzania

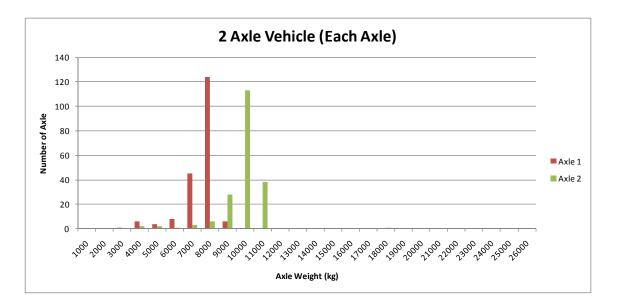
Tanzania's overloading measurements were collected at the Kibaha weighbridge on 12 July 2010 (Monday), located along the A7 central corridor, 30 km from the Dar es Salaam. The records were collected in the following format, by stopping all freight vehicles in both directions. A total of 454 records were collected.

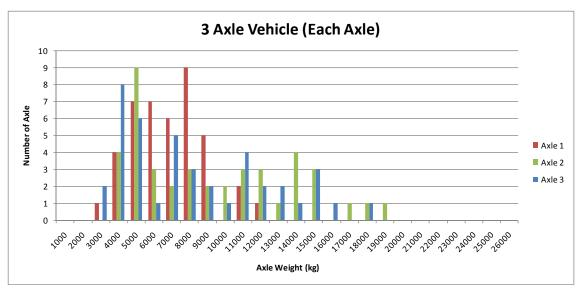
Item	1	2	Notes
Date	12/07/2010	12/07/2010	
Weighbridge Station	SOUTH	SOUTH	
Ticket Number	1304186	1304187	
Time	0:01	0:05	Showing 24-hour operation
Vehicle Reg.No.	T 153 XXX	T 190 XXX	
Axle Configuration	1-22+2-22	1-22-222	
Axle Grp.Wt1 (Kg)	6500	6600	Measured by axle group, and the
Axle Grp.Wt2 (Kg)	18050	11650	JICA Study Team estimated weight
Axle Grp.Wt3 (Kg)	8550	17600	per axle.
Axle Grp.Wt4 (Kg)	17950		
Total GVM (Kg)	51050	35850	

The following table is a summary of measurement records. This shows that 29.1% of freight vehicles are overloaded, and heavier vehicles had a high ratio of overloading.

		Total		0	verweight Ve	hicle	Non	-Overweight	Vehicle	OL Ratio
	# of Vehi.	Ave. GVM	Ave. ESAL	# of Vehi.	Ave. GVM	Ave. ESAL	# of Vehi.	Ave. GVM	Ave. ESAL	
2 Axle	194	16470.9	2.57	45	17475.6	3.44	149	16167.4	2.31	23.2%
3 Axle	75	22456.0	2.49	16	24465.6	3.33	59	22456.0	2.27	21.3%
4 Axle	19	26881.6	2.14	6	27416.7	2.23	13	26634.6	2.10	31.6%
5 Axle	6	38500.0	5.12	3	41950.0	7.43	3	35050.0	2.82	50.0%
6 Axle	145	44033.8	4.56	56	47508.0	5.81	89	41847.8	3.77	38.6%
7 Axle	15	49690.0	5.06	6	53541.7	6.05	9	47122.2	4.40	40.0%
	454			132			322			29.1%

The distribution of load per axle is illustrated in the following charts. Compared with Uganda, the records show good compliance to the limit value. Figures for 4 and 5 axles have been omitted due to the small number of samples.





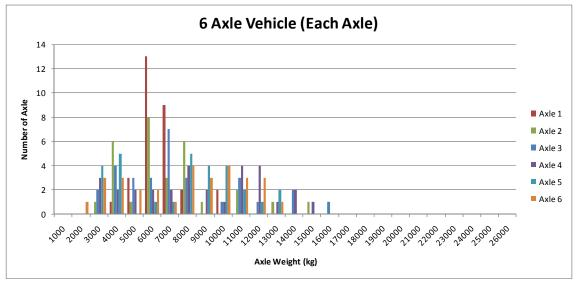


Figure E-3: Axle Loading Distribution by Freight Vehicle Types (Tanzania)

E.2.3 Burundi

Overloading measurement results were collected from several weighbridges in the country, without information on the location of weighbridges. A total of 361 records were collected. The following summary shows that the overloading rate was 28%, and heavier vehicles particularly those of 6 and 7 axles, had a higher overloading tendency.

		Total		0	verweight Ve	hicle	Non	-Overweight	Vehicle	OL Ratio
	# of Vehi.	Ave. GVM	Ave. ESAL	# of Vehi.	Ave. GVM	Ave. ESAL	# of Vehi.	Ave. GVM	Ave. ESAL	
2 Axle	256	9172.1	0.87	38	18185.8	2.77	218	7601.0	0.29	14.8%
3 Axle	42	23050.2	7.23	22	30284.1	13.21	20	15093.0	0.65	52.4%
4 Axle	4	27310.0	7.03	2	39070.0	13.78	2	15550.0	0.27	50.0%
5 Axle	9	21504.4	1.29	1	38920.0	7.97	8	19327.5	0.46	11.1%
6 Axle	30	42313.2	7.83	20	50837.8	11.35	10	25264.0	0.78	66.7%
7 Axle	20	63319.5	19.03	18	67097.2	21.06	2	29320.0	0.71	90.0%
	361			101			260			28.0%

Table E-7: Summary of Freight Vehicle Overloading Measurement in Burundi

The distribution of load per axle is illustrated in the following charts. The records for 2-axle vehicles show compliance with the limit value. The figures for 4 and 5 axles have been omitted due to the small sample size.

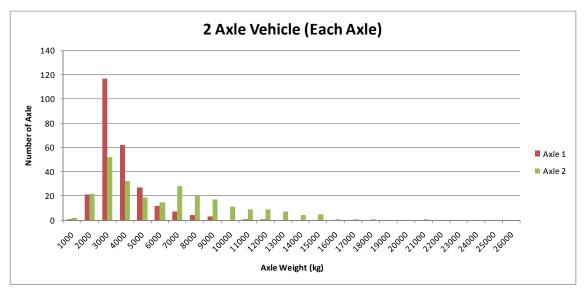
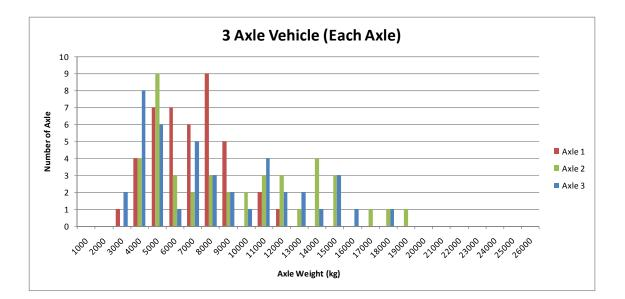


Figure E-4: Axle Loading Distribution by Freight Vehicle Types (Burundi)



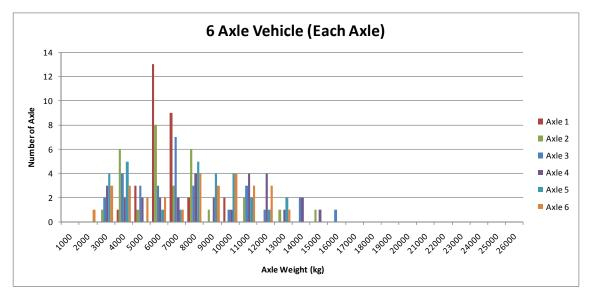


Figure E-4: Axle Loading Distribution by Freight Vehicle Types (Burundi) (continued)

E.2.4 Kenya

Over 40,000 measurement results were provided by the Kenyan authority without information on the location of weighbridges. The following summary shows the overloading rate as 61%, which is the highest among the countries. Note that the data for 6-axle freight vehicle accounts for over 90% of measurements, and the JICA Study Team requested an explanation of background for this occurrence.

		Total		0	verweight Ve	hicle	Non	-Overweight	Vehicle	
	# of Vehi.	Ave. GVM	Ave. ESAL	# of Vehi.	Ave. GVM	Ave. ESAL	# of Vehi.	Ave. GVM	Ave. ESAL	OL Ratio
2 Axle	86	14348.9	2.33	35	16770.9	3.81	51	12686.8	1.31	41%
3 Axle	1,527	23431.3	2.89	741	23718.6	3.21	786	23718.6	3.21	49%
4 Axle	143	29484.7	3.73	70	30829.4	4.34	73	28195.1	3.15	49%
5 Axle	1,941	39179.2	6.03	1,359	39611.7	6.54	582	38169.2	4.82	70%
6 Axle	38,101	45006.9	5.40	23,098	45298.5	5.76	15,003	44557.9	4.83	61%
7 Axle	-	-	-	-	-	-	-	-	-	
	41,798			25,303						61%

Table E-8: Summary of Freight Vehicle Overloading Measurement in Kenya

The distribution of load per axle is illustrated in the following charts. The records for 2-axle vehicle show its compliance to the limit value.

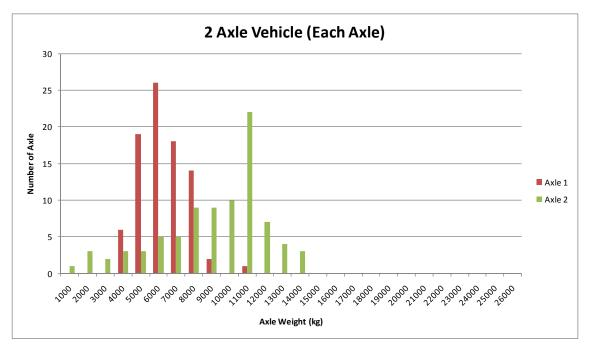
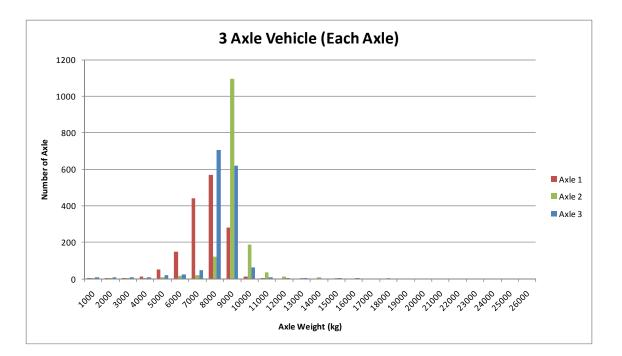


Figure E-5: Axle Loading Distribution by Freight Vehicle Types (Kenya)



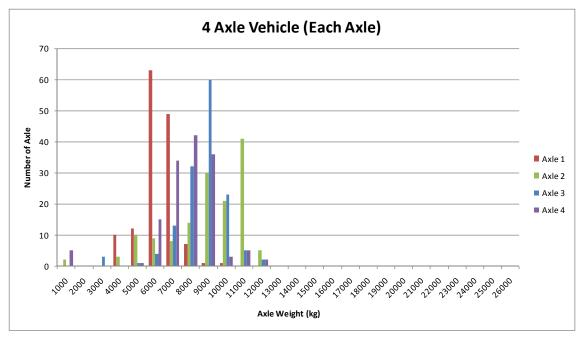
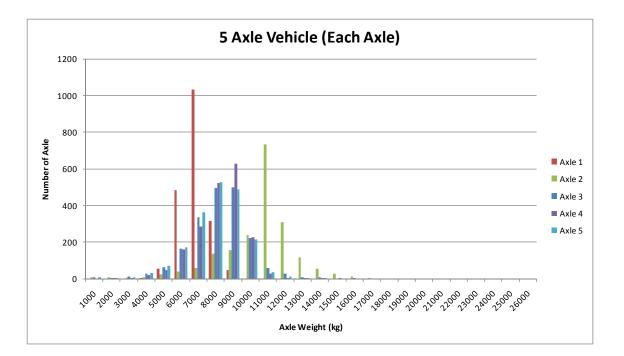


Figure E-5: Axle Loading Distribution by Freight Vehicle Types (Kenya) (continued)



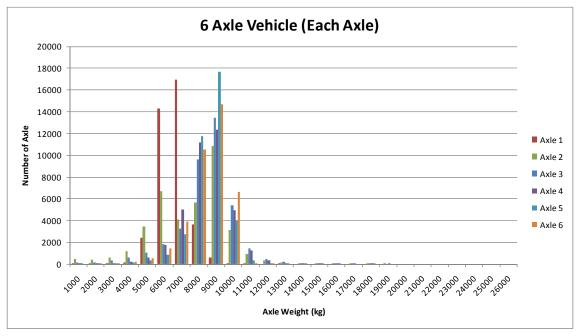


Figure E-5: Axle Loading Distribution by Freight Vehicle Types (Kenya) (continued)

E.3 Assumptions in the Analysis With/Without Overloading

E.3.1 Input Data

(1) Sample Network for Analysis

Name	Condition Year	Length (km)	Roughness IRI (m/km)	Total Cracking Area (%)	Ravelled Area (%)	Edge Break (m ² /km)	Rut Depth (mm)	ADT (veh.)
01_AM_Paved	I cui	(1111)		111cu (70)	111 cu (70)	(111 / 1111)	(1111)	((CIII)
High Traffic								
Good Condition	2010	32.00	3.00	1.00	1.00	0.00	0.00	10,000
02_AM_Paved								
High Traffic								
Fair Condition	2010	12.00	5.50	5.00	5.00	8.00	5.00	10,000
03_AM_Paved								
High Traffic								
Poor Condition	2010	80.00	8.00	10.00	15.00	50.00	10.00	10,000

(2) Traffic Composition

		TYPE	E TK (%)	ТҮРЕ	L UB (%)
		with OL	without OL	with OL	without OL
Common for both cases	Cars	35.1	35.1	35.1	35.1
(passenger traffic)	Pick up	21.7	21.7	21.7	21.7
	Minibus	21.1	21.1	21.1	21.1
	Bus	13.1	13.1	13.1	13.1
Composition for	2 Axles Truck	3.8		1.8	
overloading cases	3 Axles Truck	1.5		2.6	
referring to actual status	Trailer	0.5		0.6	
	Trailer-Truck	3.2		4.0	
Composition for	2 Axles Truck		3.0		0.6
non-overloaded vehicles	3 Axles Truck		1.2		1.1
	Trailer		0.3		0.3
	Trailer-Truck		2.0		1.8
Composition of ideal	2 Axles Truck		0.9		1.1
loading vehicles	3 Axles Truck		0.3		1.5
replacing overloading	Trailer		0.2		0.3
amount	Trailer-Truck		1.2		2.2

(due to rounding)

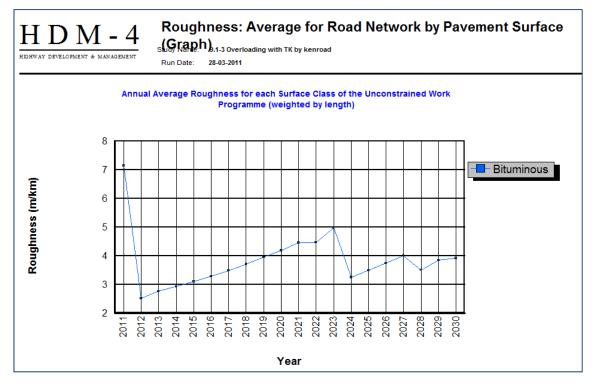
(3) Specification for ESAL and GVM

		ТҮР	ЕТ	TYPE	E UB
		GVM (kg)	ESAL	GVM (kg)	ESAL
Overloading	2 Axles Truck	17,475	3.44	19,735	4.28
cases referring to	3 Axles Truck	24,465	3.33	28,953	5.88
actual status	Trailer	29,670	2.86	34,244	4.85
	Trailer-Truck	47,508	5.81	48,455	5.76
Non-overloaded	2 Axles Truck	16,167	2.31	15,162	1.49
vehicles	3 Axles Truck	22,456	2.27	21,865	1.91
	Trailer	28,212	2.24	29,462	2.66
	Trailer-Truck	41,847	3.77	41,452	3.09
Ideally loaded	2 Axles Truck	18,000	3.18	18,000	3.18
vehicles	3 Axles Truck	24,000	2.77	24,000	2.77
	Trailer	35,000	4.19	35,000	4.19
	Trailer-Truck	48,000	5.54	48,000	5.54

E.3.2 Analysis Results

(1) With Overloading Case for Type T

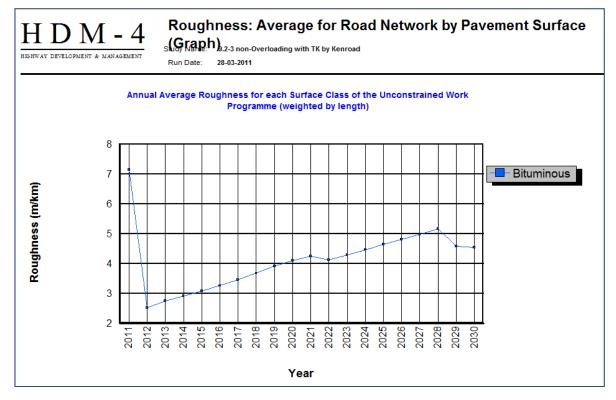
1. Progress of IRI during the project period



		MENT Study Name: 9.1-	Indiwal Development & MANAGERAL										
ll costs an	e expressed in: US Do	llar (millions)											
Year	Section	Road Class	Length (km)	AADT	Surface Class	Work Description	NPV/CAP	Financia Costs	Cum Costs				
2011	03_AM_Paved High	Traffic PooPrimary or Trunk	80.0	10300	Bituminous	Reconstruct at 8 IRI	18.975	56.000	56.000				
	02_AM_Paved High	Traffic Fair Primary or Trunk	12.0	10300	Bituminous	Overlay 50mm at 5 IRI	14.936	4.200	60.200				
2012	01_AM_Paved High	Traffic GooPrimary or Trunk	32.0	10609	Bituminous	Reseal at 20% surface d	27.130	1.120	61.320				
2018	01_AM_Paved High	Traffic GooPrimary or Trunk	32.0	12667	Bituminous	Reseal at 20% surface d	27.130	1.120	62.440				
2021	02_AM_Paved High	Traffic Fair Primary or Trunk	12.0	13842	Bituminous	Overlay 50mm at 5 IRI	14.936	4.200	66.640				
2023	01_AM_Paved High	Traffic GooPrimary or Trunk	32.0	14685	Bituminous	Reseal at 20% surface d	27.130	1.120	67.760				
	03_AM_Paved High	Traffic PooPrimary or Trunk	80.0	14685	Bituminous	Overlay 50mm at 5 IRI	18.975	28.000	95.760				
2027	01_AM_Paved High	Traffic GooPrimary or Trunk	32.0	16528	Bituminous	Overlay 50mm at 5 IRI	27.130	11.200	106.960				
2029	02_AM_Paved High	Traffic Fair Primary or Trunk	12.0	17535	Bituminous	Overlay 50mm at 5 IRI	14.936	4.200	111.160				

(2) Without Overloading Case for Type T

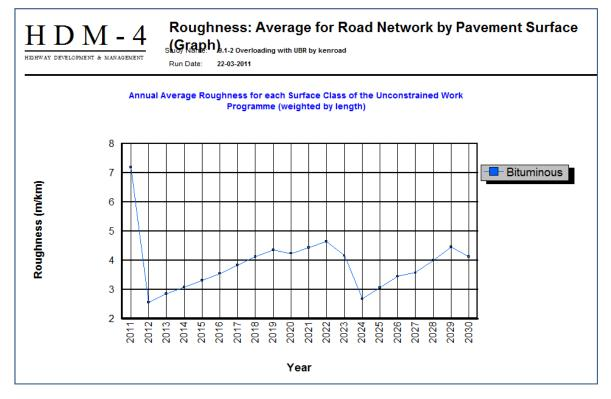
1. Progress of IRI during the project period



HIGHWAY DEVELOPMENT & MANAGEMENT HIGHWAY DEVELOPMENT & MANAGEMENT HIGHWAY DEVELOPMENT & MANAGEMENT HIGHWAY DEVELOPMENT & MANAGEMENT Study Name: 9.2-3 non-Overloading with TK by Kenroad Run Date: 04-04-2011										
costs ai	re expressed in: US Dollar (mil	lions)								
Year	Section	Road Class	Length (km)	AADT	Surface Class	Work Description	NPV/CAP	Financia Costs	Cum Costs	
2011	02_AM_Paved High Traffic F	air Primary or Trunk	12.0	10300	Bituminous	Reseal at 20% surface d	106.907	0.420	0.420	
	03_AM_Paved High Traffic F	ooPrimary or Trunk	80.0	10300	Bituminous	Reconstruct at 8 IRI	24.509	56.000	56.420	
2017	02_AM_Paved High Traffic F	air Primary or Trunk	12.0	12298	Bituminous	Reseal at 20% surface d	106.907	0.420	56.840	
2019	03_AM_Paved High Traffic F	ooPrimary or Trunk	80.0	13047	Bituminous	Reseal at 20% surface d	24.509	2.800	59.640	
2023	02_AM_Paved High Traffic F	air Primary or Trunk	12.0	14685	Bituminous	Reseal at 20% surface d	106.907	0.420	60.060	
2024	03_AM_Paved High Traffic F	ooPrimary or Trunk	80.0	15125	Bituminous	Reseal at 20% surface d	24.509	2.800	62.860	
2028	02_AM_Paved High Traffic F	air Primary or Trunk	12.0	17024	Bituminous	Reseal at 20% surface d	106.907	0.420	63.280	
2020										

(3) With Overloading Case for Type UB

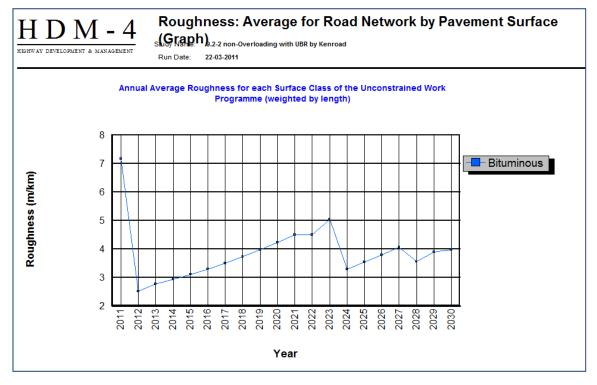
1. Progress of IRI during the project period



HIGHWAY DEVELOPMENT & MANAGEMENT Study Name: 9.1-2 Overloading with UBR by kenroad Run Date: 04-04-2011										
costs ar	e expressed in: US Do	lar (millions)								
Year	Section	Road Class	Length (km)	AADT	Surface Class	Work Description	NPV/CAP	Financia Coste	Cum Cost	
2011	03_AM_Paved High	Traffic PooPrimary or Trunk	80.0	10300	Bituminous	Reconstruct at 8 IRI	19.020	56.000	56.000	
	02_AM_Paved High	Traffic Fair Primary or Trunk	12.0	10300	Bituminous	Overlay 50mm at 5 IRI	15.574	4.200	60.200	
2012	01_AM_Paved High	Traffic GooPrimary or Trunk	32.0	10609	Bituminous	Reseal at 20% surface d	16.662	1.120	61.320	
2017	01_AM_Paved High	Traffic GooPrimary or Trunk	32.0	12298	Bituminous	Reseal at 20% surface d	16.662	1.120	62.440	
2018	03_AM_Paved High	Traffic PooPrimary or Trunk	80.0	12667	Bituminous	Reseal at 20% surface d	19.020	2.800	65.240	
2019	02_AM_Paved High	Traffic Fair Primary or Trunk	12.0	13047	Bituminous	Overlay 50mm at 5 IRI	15.574	4.200	69.440	
2022	01_AM_Paved High	Traffic GooPrimary or Trunk	32.0	14257	Bituminous	Overlay 50mm at 5 IRI	16.662	11.200	80.640	
2023	03_AM_Paved High	Traffic PooPrimary or Trunk	80.0	14685	Bituminous	Overlay 50mm at 5 IRI	19.020	28.000	108.640	
2026	02_AM_Paved High	Traffic Fair Primary or Trunk	12.0	16047	Bituminous	Overlay 50mm at 5 IRI	15.574	4.200	112.840	
2029	01 AM Rayed High	Traffic GooPrimary or Trunk	32.0	17535	Bituminous	Overlay 50mm at 5 IRI	16.662	11,200	124.040	

(4) Without Overloading Case for Type UB

1. Progress of IRI during the project period



HWAY	DEVELOPMENT & MANAGEMEN		-2 non-Overio 04-2011	ading wit	th UBR by Kenroa	d			
ostsar Year	re expressed in: US Dollar Section	(millions) Road Class	Length (km)	AADT	Surface Class	Work Description	NPV/CAP	Financia Costs	Cum Costs
2044	02 AM David Link Ter	# Des Drivers as Truels		40200	Diturcia	Descention at 0 (D)	19.637	56.000	56.000
2011		affic PooPrimary or Trunk affic Fair Primary or Trunk	80.0 12.0	10300 10300	Bituminous Bituminous	Reconstruct at 8 IRI Overlay 50mm at 5 IRI	19.637	4.200	60.200
2012		ffic GooPrimary or Trunk	32.0	10500	Bituminous	Reseal at 20% surface d	28.227	4.200	61.320
2012		ffic GooPrimary or Trunk	32.0	12667	Bituminous	Reseal at 20% surface d	28.227	1.120	62.440
2021		ffic Fair Primary or Trunk	12.0	13842	Bituminous	Overlay 50mm at 5 IRI	15.539	4.200	66.640
2023		ffic GooPrimary or Trunk	32.0	14685	Bituminous	Reseal at 20% surface d	28.227	1.120	67.760
		ffic PooPrimary or Trunk	80.0	14685	Bituminous	Overlay 50mm at 5 IRI	19.637	28.000	95.760
2027		ffic GooPrimary or Trunk	32.0	16528	Bituminous	Overlay 50mm at 5 IRI	28.227	11.200	106.960
2029		ffic Fair Primary or Trunk	12.0	17535	Bituminous	Overlay 50mm at 5 IRI	15.539	4.200	111.160

Appendix F Overloading Charge Estimates, Input Data, and Calculation Results

F.1 Estimation using the Results of the Funding Needs Estimation

Using the input data of the HDM Model for the Funding Needs Estimation by applying Type T loading (low rate of overloading), described in Section 4.3 and Appendix D.1, the sum of the number of ESALs per day at each section and the length of each section (km) of the model road network in this HDM analysis was calculated, which was converted to the total number of ESALs per day for the model road network. Then, assuming 3% annual traffic growth, the total number of ESALs over the 20-year analysis period for each model road network was estimated. The level of responsibility of a vehicle axle for road maintenance cost per ESAL per km was estimated from the road maintenance cost for the analysis period per km calculated in Section 4.3 and the average ESAL for that period. This estimation was conducted for both Power 4.0 Case and Power 4.5 Case as described in Section 4.5.

The data used for this calculation and the calculation results for both the Power 4.0 Case and Power 4.5 Case are presented on the following pages.

F.1.1 Power 4.0 Case (Type T)

Common Assumption of Average ESAL

Vehicle Type	Cars	Pickup	Small Bus	Bus	2 Axle	2.5 Axle	3 Axle	4.5 Axle	6 Axle
ESAL	0.00	0.01	0.01	0.80	2.57	2.55	2.49	2.86	4.56

Calculation Result of the Total Number of ESALs*km per Day (2010) and Input Data of HDM Model Used for this Calculation

					Traf	fic Comp	osition				R	oad Le	ngth (kr	n)	ESALs*
Country	Traffic Volume	Cars	Pickup	Small Bus	Bus	2 Axle	2.5 Axle	3 Axle	4.5 Axle	6 Axle	Good	Fair	Poor	Total	km/day (2010)
Kenya	35,657	36.7%	21.0%	28.4%	1.6%	-	7.1%	-	3.1%	2.1%	32	12	80	124	1,696,081
	5.799	23.7%	15.9%	16.8%	2.6%	-	9.1%	-	16.8%	15.0%	276	39	271	586	4,835,055
	1,000	21.5%	22.8%	21.4%	2.0%	-	11.9%	-	11.3%	9.1%	65	92	1,048	1,205	1,281,548
Tanzania	26,396	35.2%	21.7%	21.1%	13.1%	4.6%	-	2.6%	1.3%	0.5%	24	-	-	24	221,565
	9,509	19.0%	24.7%	22.2%	8.1%	6.3%	-	6.9%	5.7%	7.1%	148	82	-	230	1,944,682
	1,203	16.6%	20.7%	11.0%	14.1%	8.4%	-	10.0%	12.7%	6.6%	1,908	344	_	2,252	3,370,676
Burundi	1,836	23.9%	21.7%	13.7%	3.0%	27.1%	-	7.5%	0.3%	2.8%	22	6	0	29	54,797
	636	28.7%	29.7%	18.2%	3.9%	12.2%	-	1.9%	0.5%	5.0%	44	0	0	44	17,854
	311	48.9%	23.5%	3.2%	6.1%	9.4%	-	2.8%	1.0%	5.2%	40	2	0	42	8,294
Rwanda	2,386	10.5%	2.6%	66.7%	1.3%	15.3%	-	2.0%	0.6%	1.0%	42	0	0	42	52,918
	1,368	11.0%	2.0%	71.2%	1.1%	10.7%	-	1.5%	1.1%	1.2%	42	0	0	42	23,817
	1,097	9.2%	1.4%	73.2%	1.5%	10.1%	-	1.5%	1.4%	1.7%	35	0	0	35	16,677
	3,020	31.6%	4.1%	59.2%	0.3%	4.0%	-	0.5%	0.1%	0.2%	4	0	0	4	1,476
	104	21.4%	3.1%	45.9%	6.1%	4.1%	-	9.2%	3.1%	7.1%	28	2	0	30	2,464
	3,038	15.8%	3.2%	45.8%	1.0%	25.1%	-	5.1%	2.4%	1.5%	8	0	0	8	21,989
	1,012	10.5%	8.7%	49.2%	2.9%	12.9%	-	5.1%	5.9%	4.8%	16	0	0	16	14,379
	836	11.1%	8.7%	43.2%	3.6%	14.6%	-	6.7%	6.6%	5.4%	23	0	0	23	19,409
	561	11.9%	0.9%	35.5%	5.7%	16.9%	-	10.1%	10.7%	8.3%	27	0	2	28	22,617
	4,334	18.1%	9.6%	61.3%	3.1%	5.5%	-	0.4%	1.9%	0.2%	9	0	0	9	9,743
	4,334	18.1%	9.6%	61.3%	3.1%	5.5%	-	0.4%	1.9%	0.2%	17	0	0	17	17,442
	2,093	12.0%	4.3%	61.7%	2.1%	15.1%	-	0.8%	3.6%	0.3%	31	0	0	31	35,896
	1,506	13.1%	3.2%	72.7%	2.5%	8.2%	-	0.1%	0.1%	0.0%	3	0	0	3	1,241
	1,632	10.2%	15.6%	54.6%	5.9%	7.8%	-	0.4%	5.0%	0.4%	14	0	0	14	9,805

					Traf	fic Comp	osition				R	oad Le	ngth (kı	n)	ESALs*
	Traffic			Small											km/day
Country	Volume	Cars	Pickup	Bus	Bus	2 Axle	2.5 Axle	3 Axle	4.5 Axle	6 Axle	Good	Fair	Poor	Total	(2010)
	944	9.5%	3.9%	59.2%	0.1%	17.4%	-	0.3%	9.0%	0.5%	25	7	0	32	22,334
	509	5.5%	2.8%	53.8%	0.6%	19.4%	-	0.8%	16.1%	1.0%	11	0	0	11	5,620
	387	6.7%	2.1%	61.5%	0.3%	12.9%	-	0.8%	14.5%	1.3%	9	1	0	10	3,229
	365	8.5%	2.8%	48.6%	0.0%	4.9%	-	4.2%	27.5%	3.5%	27	12	0	39	16,770
	628	9.7%	6.1%	65.8%	4.9%	9.7%	-	1.0%	1.6%	1.3%	25	2	0	27	7,054
	479	6.7%	2.1%	66.7%	1.3%	16.9%	-	1.7%	2.5%	2.1%	26	0	0	26	8,310
	184	9.2%	3.2%	57.3%	3.8%	13.5%	-	5.9%	4.3%	2.7%	28	24	11	63	8,978
	481	7.7%	1.7%	59.8%	3.1%	17.8%	-	3.7%	2.9%	3.3%	5	14	8	26	10,128
	616	30.2%	4.2%	46.3%	0.0%	14.8%	-	1.0%	1.6%	1.8%	5	0	0	5	1,587
Uganda	13,908	27.5%	23.6%	29.1%	1.2%	6.8%	-	7.7%	0.5%	3.5%	46	38	1	84	653,432
	2,245	18.4%	22.2%	22.6%	4.3%	8.1%	-	12.7%	1.6%	10%	427	268	55	750	1,801,684

Calculation Result of the Total Number of ESALs for the Model Road Network for 20 years (2010-2030)

		T	otal ESALs for 20 Yea	rs	
Year	Kenya	Tanzania	Burundi	Rwanda	Uganda
2010	1,489,102	806,455	257,180	226,124	1,074,239
2011	1,533,775	830,649	264,895	232,908	1,106,466
2012	1,579,788	855,568	272,842	239,895	1,139,660
2013	1,627,181	881,235	281,027	247,092	1,173,850
2014	1,675,997	907,672	289,458	254,505	1,209,066
2015	1,726,277	934,903	298,142	262,140	1,245,338
2016	1,778,065	962,950	307,086	270,004	1,282,698
2017	1,831,407	991,838	316,299	278,104	1,321,179
2018	1,886,349	1,021,593	325,788	286,447	1,360,814
2019	1,942,940	1,052,241	335,561	295,041	1,401,638
2020	2,001,228	1,083,808	345,628	303,892	1,443,688
2021	2,061,265	1,116,323	355,997	313,009	1,486,998
2022	2,123,103	1,149,812	366,677	322,399	1,531,608
2023	2,186,796	1,184,307	377,677	332,071	1,577,556
2024	2,252,400	1,219,836	389,007	342,033	1,624,883

	Total ESALs for 20 Years											
Year	Kenya	Tanzania	Burundi	Rwanda	Uganda							
2025	2,319,972	1,256,431	400,678	352,294	1,673,630							
2026	2,389,571	1,294,124	412,698	362,863	1,723,838							
2027	2,461,258	1,332,948	425,079	373,749	1,775,554							
2028	2,535,096	1,372,936	437,831	384,961	1,828,820							
2029	2,611,149	1,414,124	450,966	396,510	1,883,685							
Total (20 years)	40,012,715	21,669,755	6,910,515	6,076,037	28,865,207							

Responsibility of a Vehicle Axle per ESAL for Road Maintenance Cost

Country	M. Cost (\$) ('10-'30)	Road Length (km)	M. Cost (US\$)/ km ('10-'30)	ESALs*km/day (2010)	Total ESALs/day (2010)	Total ESALs ('10-'30) with 3% annual traffic growth	M. Cost (US\$)/ ESAL/km)	M. Cost (US\$)/ ESAL/100 km
Kenya	1,266,200,000	1,915	661201.04	7,812,683	4,080	40,012,715	0.0165	1.65
Tanzania	1,163,000,000	2,506	464086.19	5,536,923	2,209	21,669,755	0.0214	2.14
Burundi	20,200,000	115	175835.65	80,945	705	6,910,515	0.0254	2.54
Rwanda	64,800,000	539	120235.35	333,885	620	6,076,037	0.0198	1.98
Uganda	451,600,000	834	541364.78	2,455,116	2,943	28,865,207	0.0188	1.88
Average	-	-	392,544.60	3,243,910	2,111	20,706,846	0.0204	2.04

F.1.2 Power 4.5 Case (Type T)

Common Assumption of Average ESAL Vehicle Type Cars Pickup Small Bus Bus 2 Axle 2.5 Axle 3 Axle 4.5 Axle ESAL 0.00 0.01 0.01 0.68 2.76 2.68 2.49 2.85

Calculation Result of the Total Number of ESALs*km per Day (2010) and Input Data of HDM Model Used for this Calculation

					Traf	fic Comp	osition				R	oad Ler	ngth (km	1)	ESALs*
	Traffic			Small	1141	iie comp	ostion						igui (iii	-)	km/day
Country	Volume	Cars	Pickup	Bus	Bus	2 Axle	2.5 Axle	3 Axle	4.5 Axle	6 Axle	Good	Fair	Poor	Total	(2010)
Kenya	35,657	36.7%	21.0%	28.4%	1.6%	-	7.1%	-	3.1%	2.1%	32	12	80	124	1,710,391
-	5,799	23.7%	15.9%	16.8%	2.6%	-	9.1%	-	16.8%	15.0%	276	39	271	586	4,820,430
	1,000	21.5%	22.8%	21.4%	2.0%	-	11.9%	-	11.3%	9.1%	65	92	1,048	1,205	1,286,470
Tanzania	26,396	35.2%	21.7%	21.1%	13.1%	4.6%	-	2.6%	1.3%	0.5%	24	-	-	24	215,128
	9,509	19.0%	24.7%	22.2%	8.1%	6.3%	-	6.9%	5.7%	7.1%	148	82	-	230	1,932,229
	1,203	16.6%	20.7%	11.0%	14.1%	8.4%	-	10.0%	12.7%	6.6%	1,908	344	-	2,252	3,346,105
Burundi	1,836	23.9%	21.7%	13.7%	3.0%	27.1%	-	7.5%	0.3%	2.8%	22	6	0	29	57,031
	636	28.7%	29.7%	18.2%	3.9%	12.2%	-	1.9%	0.5%	5.0%	44	0	0	44	18,196
	311	48.9%	23.5%	3.2%	6.1%	9.4%	-	2.8%	1.0%	5.2%	40	2	0	42	8,364
Rwanda	2386	10.5%	2.6%	66.7%	1.3%	15.3%	-	2.0%	0.6%	1.0%	42	0	0	42	55,197
	1368	11.0%	2.0%	71.2%	1.1%	10.7%	-	1.5%	1.1%	1.2%	42	0	0	42	24,612
	1097	9.2%	1.4%	73.2%	1.5%	10.1%	-	1.5%	1.4%	1.7%	35	0	0	35	17,135
	3020	31.6%	4.1%	59.2%	0.3%	4.0%	-	0.5%	0.1%	0.2%	4	0	0	4	1,517
	104	21.4%	3.1%	45.9%	6.1%	4.1%	-	9.2%	3.1%	7.1%	28	2	0	30	2,442
	3038	15.8%	3.2%	45.8%	1.0%	25.1%	-	5.1%	2.4%	1.5%	8	0	0	8	22,971
	1012	10.5%	8.7%	49.2%	2.9%	12.9%	-	5.1%	5.9%	4.8%	16	0	0	16	14,600
	836	11.1%	8.7%	43.2%	3.6%	14.6%	-	6.7%	6.6%	5.4%	23	0	0	23	19,710
	561	11.9%	0.9%	35.5%	5.7%	16.9%	-	10.1%	10.7%	8.3%	27	0	2	28	22,866
	4334	18.1%	9.6%	61.3%	3.1%	5.5%	-	0.4%	1.9%	0.2%	9	0	0	9	9,845
	4334	18.1%	9.6%	61.3%	3.1%	5.5%	-	0.4%	1.9%	0.2%	17	0	0	17	17,625
	2093	12.0%	4.3%	61.7%	2.1%	15.1%	-	0.8%	3.6%	0.3%	31	0	0	31	37,297
	1506	13.1%	3.2%	72.7%	2.5%	8.2%	-	0.1%	0.1%	0.0%	3	0	0	3	1,284
	1632	10.2%	15.6%	54.6%	5.9%	7.8%	-	0.4%	5.0%	0.4%	14	0	0	14	9,870

6 Axle

4.49

					Traf	fic Comp	osition				R	oad Ler	ngth (kn	l)	ESALs*
	Traffic			Small											km/day
Country	Volume	Cars	Pickup	Bus	Bus	2 Axle	2.5 Axle	3 Axle	4.5 Axle	6 Axle	Good	Fair	Poor	Total	(2010)
	944	9.5%	3.9%	59.2%	0.1%	17.4%	-	0.3%	9.0%	0.5%	25	7	0	32	23,154
	509	5.5%	2.8%	53.8%	0.6%	19.4%	-	0.8%	16.1%	1.0%	11	0	0	11	5,780
	387	6.7%	2.1%	61.5%	0.3%	12.9%	-	0.8%	14.5%	1.3%	9	1	0	10	3,298
	365	8.5%	2.8%	48.6%	0.0%	4.9%	-	4.2%	27.5%	3.5%	27	12	0	39	16,779
	628	9.7%	6.1%	65.8%	4.9%	9.7%	-	1.0%	1.6%	1.3%	25	2	0	27	7,177
	479	6.7%	2.1%	66.7%	1.3%	16.9%	-	1.7%	2.5%	2.1%	26	0	0	26	8,621
	184	9.2%	3.2%	57.3%	3.8%	13.5%	-	5.9%	4.3%	2.7%	28	24	11	63	9,151
	481	7.7%	1.7%	59.8%	3.1%	17.8%	-	3.7%	2.9%	3.3%	5	14	8	26	10,421
	616	30.2%	4.2%	46.3%	0.0%	14.8%	-	1.0%	1.6%	1.8%	5	0	0	5	1,656
Uganda	13,908	27.5%	23.6%	29.1%	1.2%	6.8%	-	7.7%	0.5%	3.5%	46	38	1	84	660,697
	2,245	18.4%	22.2%	22.6%	4.3%	8.1%	-	12.7%	1.6%	10%	427	268	55	750	1,803,071

Calculation Result of the Total Number of ESALs for the Model Road Network for 20 years (2010-2030)

		To	tal ESALs for 20 Year	rs	
Year	Kenya	Tanzania	Burundi	Rwanda	Uganda
2010	1,489,980	800,125	265,586	232,301	1,078,025
2011	1,534,679	824,129	273,553	239,270	1,110,366
2012	1,580,720	848,853	281,760	246,448	1,143,677
2013	1,628,141	874,318	290,213	253,841	1,177,987
2014	1,676,985	900,548	298,919	261,456	1,213,327
2015	1,727,295	927,564	307,887	269,300	1,249,726
2016	1,779,114	955,391	317,123	277,379	1,287,218
2017	1,832,487	984,053	326,637	285,701	1,325,835
2018	1,887,462	1,013,574	336,436	294,272	1,365,610
2019	1,944,086	1,043,982	346,529	303,100	1,406,578
2020	2,002,408	1,075,301	356,925	312,193	1,448,775
2021	2,062,481	1,107,560	367,633	321,558	1,492,239
2022	2,124,355	1,140,787	378,662	331,205	1,537,006
2023	2,188,086	1,175,011	390,022	341,141	1,583,116
2024	2,253,728	1,210,261	401,722	351,376	1,630,609

	Total ESALs for 20 Years											
Year	Kenya	Tanzania	Burundi	Rwanda	Uganda							
2025	2,321,340	1,246,569	413,774	361,917	1,679,528							
2026	2,390,980	1,283,966	426,187	372,774	1,729,914							
2027	2,462,710	1,322,485	438,973	383,958	1,781,811							
2028	2,536,591	1,362,159	452,142	395,476	1,835,265							
2029	2,612,689	1,403,024	465,706	407,341	1,890,323							
Total (20 years)	40,036,315	21,499,660	7,136,390	6,242,006	28,966,934							

Responsibility of a Vehicle Axle per ESAL for Road Maintenance Cost

F-7

Country	M. Cost (\$) ('10-'30)	Road Length (km)	M. Cost (US\$)/km ('10-'30)	ESALs*km/day (2010)	Total ESALs/ day (2010)	Total ESALs ('10-'30) with 3% annual traffic growth	M. Cost (US\$)/ ESAL/km)	M. Cost (US\$)/ ESAL/100km
Kenya	1,266,200,000	1,915	661201.04	7,817,291	4,082	40,036,315	0.0165	1.65
Tanzania	1,163,000,000	2,506	464086.19	5,493,461	2,192	21,499,660	0.0216	2.16
Burundi	20,200,000	115	175835.65	83,590	728	7,136,390	0.0246	2.46
Rwanda	64,800,000	539	120235.35	343,005	636	6,242,006	0.0193	1.93
Uganda	451,600,000	834	541364.78	2,463,768	2,953	28,966,934	0.0187	1.87
Average	-	-	392,544.60	3,240,223	2,118	20,776,261	0.0201	2.01

F.2 Estimation Using the Results of the Analysis With/Without Overloading

For both Types T (low rate of overloading) and UB (high rate overloading), overloaded axles were extracted from the axles of all vehicles weighed at sample weighbridge stations, and the sum of the overloaded proportion of ESALs of those overloaded axles (i.e., the sum of the difference between the ESALs of overloaded axles and ESALs at the axle load limits) by number of axles by vehicle type were calculated. Then, adapting the sum of the overloaded proportion of ESALs to the number of vehicles weighed, the sum of the overloaded proportion of ESALs per day under the assumptions of with/without HDM-4 analysis, described in Section 4.4 and Appendix D.2, was estimated. Converting the total overloaded proportion of ESALs per day to a 20-year period with 3% annual traffic growth, the overloaded proportion of ESALs of the "target" section of 124 km in the analysis period was calculated. Finally, the level of responsibility of an overloaded axle for road maintenance cost per overloaded proportion of ESAL per km was estimated from the difference of the road maintenance cost between the with and without cases, and the total overloaded proportion of ESALs of overloaded proportion of ESALs of overloaded proportion of ESAL per km was estimated from the difference of the road maintenance cost between the with and without cases, and the total overloaded proportion of ESALs of overloaded axles described above.

The data used for this calculation and calculation results for both Types T and UB are as follows.

F.2.1 Type T

Sum of Overloaded Portion of ESALs of Overloaded Axles	(Actual Data from Tanzania)

Vehicle	Configuration	Axle 1	Axle 2	Axle 3	Axle 4	Axle 5	Axle 6	Total	# of Vehicles Weighted
2 Axle	1*2	5.88	116.81	-	-	-	-	122.69	194
3 Axle	1*22	7.03	14.39	14.39	-	-	-	35.80	75
4 Axle	11*22	1.94	3.63	0.00	0.00	-	-	5.58	19
5 Axle	1*2-222	0.00	0.00	1.53	7.78	7.78		17.10	6
6 Axle	1*22-222	2.04	32.29	32.29	49.40	48.26	48.26	212.55	145
Total	-	-	-	-	-	-	-	393.71	439

Sum of Overloaded Proportion of ESALs of Overloaded Axles per Day (2010) under the Assumption of With/Without Analysis

Vehicle	Configuration	Axle 1	Axle 2	Axle 3	Axle 4	Axle 5	Axle 6	Total	ADT by Vehicle Category
2 Axle	1*2	0.65	56.33	-	-	-	-	56.98	380
3 Axle	1*22	1.11	12.13	12.13	-	-	-	25.37	150
4 Axle	11*22	0.96	3.75	0.00	0.00	-	-	4.72	38
5 Axle	1*2-222	0.00	0.00	1.21	10.02	10.02	-	21.25	12
6 Axle	1*22-222	0.43	30.45	30.45	15.14	14.67	14.67	105.80	320
Total	-	-	-	-	-	-	-	214.11	900

Sum of Overloaded Proportion of ESALs of Overloaded Axles for 20 years (2010-2029) under the Assumption of With/Without Analysis

	Overloaded ESALs
Year	(with 3% annual traffic growth)
2010	78,150
2011	80,494
2012	82,909
2013	85,397
2014	87,958
2015	90,597
2016	93,315
2017	96,115
2018	98,998
2019	101,968
2020	105,027
2021	108,178
2022	111,423
2023	114,766
2024	118,209
2025	121,755
2026	125,408
2027	129,170
2028	133,045
2029	137,036
Total (20 years)	2,099,919

Responsibility of Overloaded Proportion of ESALs for Road Maintenance Cost

Mainter	nance Cost for 20	years (US\$)	Responsibility per	Overloaded Axle
With Case	Without Case	With - Without	(US\$/124km/ESAL)	(US\$/km/ESAL)
111,160,000	91,560,000	19,600,000	9.333694095	0.075271727

F.2.2 Type UB

Sum of Overloaded Proportion of ESALs of Overloaded Axles (Actual Data from Mbarara and Masaka Weighbridges)

Vehicle	Configuration	Axle 1	Axle 2	Axle 3	Axle 4	Axle 5	Axle 6	Total	# of Vehicles Weighted
2 Axle	1*2	275.48	7,852.28	-	-	-	-	8,127.76	2,271
3 Axle	1*22	712.55	10,503.30	4,213.53	-	-	-	15,429.38	3,293
4 Axle	11*22	35.71	110.22	213.42	107.25	-	-	466.60	276
5 Axle	1*2-222	22.24	1,271.12	290.47	166.69	189.23	-	1,939.75	539
6 Axle	1*22-222	238.58	3,444.38	5,694.74	2,957.85	2,363.29	2,491.09	17,189.93	4,699
Total	-	-	-	-	-	-	-	43,153.42	11,078

Sum of Overloaded Proportion of ESAL of Overloaded Axles per Day (2010) under the Assumption of With/Without Analysis

Vehicle	Configuration	Axle 1	Axle 2	Axle 3	Axle 4	Axle 5	Axle 6	Total	ADT by Vehicle Category
2 Axle	1*2	12.53	368.45	-	-	-	-	380.98	180
3 Axle	1*22	21.72	715.97	252.80	-	-	-	990.50	260
4 Axle	11*22	1.19	7.40	8.56	2.65	-	-	19.81	20
5 Axle	1*2-222	0.41	54.52	13.28	5.94	6.92	-	81.07	40
6 Axle	1*22-222	7.95	188.11	320.95	186.21	117.97	129.48	950.67	400
Total	-	-	-	-	-	-	-	2,423.02	900

Sum of Overloaded Proportion of ESALs of Overloaded Axles for 20 years (2010–2029) under the Assumption of With/Without Analysis

	Overloaded ESAL
Year	(with 3% annual traffic growth)
2010	884,403
2011	910,936
2012	938,264
2013	966,412
2014	995,404
2015	1,025,266
2016	1,056,024
2017	1,087,705
2018	1,120,336
2019	1,153,946
2020	1,188,564
2021	1,224,221
2022	1,260,948
2023	1,298,776
2024	1,337,740
2025	1,377,872
2026	1,419,208
2027	1,461,784
2028	1,505,638
2029	1,550,807
Total (20 years)	23,764,253

Responsibility of Overloaded Proportion of ESALs for Road Maintenance Cost

Mainter	nance Cost for 20	years (US\$)	Responsibility per	Overloaded Axle
With Case	Without Case	With - Without	(US\$/ 124km/ ESAL)	(US\$/ km/ ESAL)
124,040,000	111,160,000	12,880,000	0.541990535	0.004370891

Appendix G Axle Load Limit Analysis, Input Data, and Modelling Results

(1) Axle Load and GVM Specifications of an "Ideal" Vehicle for a Various ESALs

1) ESAL=6

	•															
Vehicle	Configurat	No.1	No.2	No.3	No.4	No.5	No.6	No.7	GVW	ESAL	GVM	ESAL	total carryin	vehicle nu	mber	ratio
2 Axle	1*2	6000	8000						14000	1.22	12908	1.025008	3195350	248	2axle	41.5%
3 Axle	1*22	6000	6000	6000					18000	0.88	16596	0.739101	1684200	101	3axle	17.0%
4 Axle	11*22	4000	4000	6000	6000				20000	0.70	18440	0.590064	510750	28	4-5axle	6.0%
5 Axle	1*2-222	6000	8000	6000	6000	6000			32000	2.10	29504	1.764108	231000	8	6axle	35.5%
6 Axle	1*22-222	6000	6000	6000	6000	6000	6000		36000	1.76	33192	1.478201	6384900	192		
7 Axle	1*22+22*2	6000	6000	6000	6000	6000	6000	6000	42000	2.05	38724	1.724568	745350	19		

2) ESAL=8

Vehicle	Configurat	No.1	No.2	No.3	No.4	No.5	No.6	No.7	GVW	ESAL	GVM	ESAL	total carryin	vehicle nu	mber	ratio
2 Axle	1*2	8000	10000						18000	3.18	16596	2.67962	3195350	193	2axle	42.5%
3 Axle	1*22	8000	8000	8000					24000	2.77	22128	2.335923	1684200	76	3axle	16.8%
4 Axle	11*22	6000	6000	8000	8000				28000	2.43	25816	2.050016	510750	20	4-5axle	5.7%
5 Axle	1*2-222	8000	10000	8000	8000	8000			42000	5.96	38724	5.015543	231000	6	6axle	35.0%
6 Axle	1*22-222	8000	8000	8000	8000	8000	8000		48000	5.55	44256	4.671846	6384900	144		
7 Axle	1*22+22*2	8000	8000	8000	8000	8000	8000	8000	56000	6.47	51632	5.450487	745350	14		

3) ESAL=10

Vehicle	Configurat	No 1	No.2	No.3	No.4	No.5	No.6	No.7	GVW	ESAL	GVM	ESAL	total carryin	vehicle nu	mber	ratio
2 Axle	1*2	10000	12000						22000	-	20284	-	,		2axle	43.1%
3 Axle	1*22	10000	10000	10000					30000	6.77	27660	5.702937	1684200	61	3axle	16.7%
4 Axle	11*22	8000	8000	10000	10000				36000	6.36	33192	5.35924	510750	15	4-5axle	5.5%
5 Axle	1*2-222	10000	12000	10000	10000	10000			52000	13.71	47944	11.54579	231000	5	6axle	34.7%
6 Axle	1*22-222	10000	10000	10000	10000	10000	10000		60000	13.55	55320	11.40587	6384900	115		
7 Axle	1*22+22*2	10000	10000	10000	10000	10000	10000	10000	70000	15.80	64540	13.30685	745350	12		

4) ESAL=12

Vehicle	Configurat	No.1	No.2	No.3	No.4	No.5	No.6	No.7	GVW	ESAL	GVM	ESAL	total carryin	vehicle nu	mber	ratio
2 Axle	1*2	12000	14000						26000	13.35	23972	11.24467	3195350	133	2axle	43.5%
3 Axle	1*22	12000	12000	12000					36000	14.04	33192	11.82561	1684200	51	3axle	16.6%
4 Axle	11*22	10000	10000	12000	12000				44000	13.88	40568	11.6857	510750	13	4-5axle	5.4%
5 Axle	1*2-222	12000	14000	12000	12000	12000			62000	27.40	57164	23.07028	231000	4	6axle	34.5%
6 Axle	1*22-222	12000	12000	12000	12000	12000	12000		72000	28.09	66384	23.65122	6384900	96		
7 Axle	1*22+22*2	12000	12000	12000	12000	12000	12000	12000	84000	32.77	77448	27.59309	745350	10		

5) ESAL=14

Vehicle	Configurati	No.1	No.2	No.3	No.4	No.5	No.6	No.7	GVW	ESAL	GVM	ESAL	total carryir	vehicle nu	mber	ratio
2 Axle	1*2	14000	16000						30000	23.47	27660	19.76106	3195350	116	2axle	43.8%
3 Axle	1*22	14000	14000	14000					42000	26.02	38724	21.9084	1684200	43	3axle	16.5%
4 Axle	11*22	12000	12000	14000	14000				52000	26.71	47944	22.48934	510750	11	4-5axle	5.4%
5 Axle	1*2-222	14000	16000	14000	14000	14000			72000	49.49	66384	41.66946	231000	3	6axle	34.4%
6 Axle	1*22-222	14000	14000	14000	14000	14000	14000		84000	52.04	77448	43.8168	6384900	82		
7 Axle	1*22+22*2	14000	14000	14000	14000	14000	14000	14000	98000	60.71	90356	51.1196	745350	8		

(2) HDM Results for the ADT 10,000 Case

- 1. IRI 4 ESAL 6 case
- 2. IRI 4 ESAL 8 case
- 3. IRI 4 ESAL 10 case
- 4. IRI 4 ESAL 12 case
- 5. IRI 4 ESAL 14 case
- 6. IRI 7 ESAL 6 case
- 7. IRI 7 ESAL 8 case
- 8. IRI 7 ESAL 10 case
- 9. IRI 7 ESAL 12 case
- 10. IRI 7 ESAL 14 case

(3) HDM Results for the ADT 10,000 Case

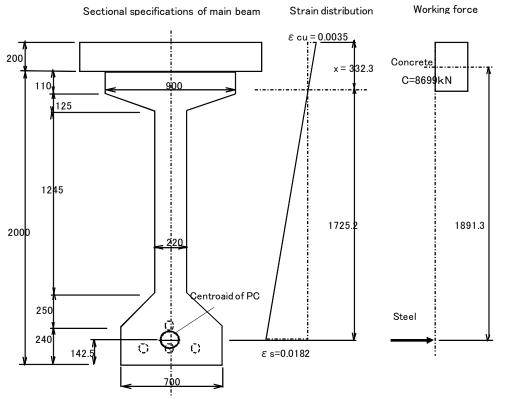
- 1. IRI 4 ESAL 6 case
- 2. IRI 4 ESAL 8 case
- 3. IRI 4 ESAL 10 case
- 4. IRI 4 ESAL 12 case
- 5. IRI 4 ESAL 14 case
- 6. IRI 7 ESAL 6 case
- 7. IRI 7 ESAL 8 case
- 8. IRI 7 ESAL 10 case
- 9. IRI 7 ESAL 12 case
- 10. IRI 7 ESAL 14 case

(4) HDM Results for the ADT 10,000 Case

- 1. IRI 4 ESAL 6 case
- 2. IRI 4 ESAL 8 case
- 3. IRI 4 ESAL 10 case
- 4. IRI 4 ESAL 12 case
- 5. IRI 4 ESAL 14 case
- 6. IRI 7 ESAL 6 case
- 7. IRI 7 ESAL 8 case
- 8. IRI 7 ESAL 10 case
- 9. IRI 7 ESAL 12 case
- 10. IRI 7 ESAL 14 case

Appendix H Bridge Strength Evaluation Data

Consideration on the ultimate limit state (main beam at the center of bridge span) was based on the following:



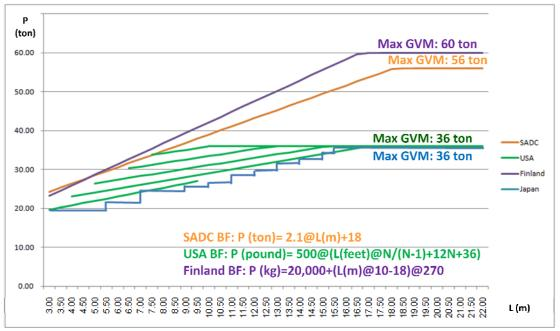
Calculation of resisting bending moment

d	Effective Hight	mm	2057.5
W1	Compression Flunge	mm	2450
t1	Thickness of Slab	mm	200
W2	Thickness of Web	mm	220
х	Neutral Axis from Top	mm	332.3
σck	Concrete Slab	N/mm2	30
σck	Concrete Beam	N/mm2	40
εcu	Stress Limitation of Cond	2	0.0035
А	Resistance area	mm2	609070
C=0.67/1.5*fcu*A			
=0.447fcu*A		kN	8699.9
Ер	Young Modulous Steel	N/mm2	200000
Ap	Area of PC tendon	mm2	5376
es	(Traial calculation)		0.182
	σpu	N/mm2	1860
Т	Т=0.87ори*Ар	kN	8699.44
	Z=d-0.5x	mm	1891.35
Mr	Mrc=C*Z	kNm	16454.6
	Mrt=T*Z	kNm	16453.7

Appendix I Comparison of Bridges Formulas in the World and Historical Course of Events Leading to SADC Axle Load Limits

I.1 Comparison of Bridge Formulas in the World

Figure I-1 presents a comparison of bridge formulas in the world.



P: GVM limit; L: extreme axle spacing; N: number of axles

* Japan does not have a bridge formula but stipulates GVM limits for ranges of max wheelbase.

Figure I-1: Comparison of Bridge Formulas in the World

I.2 Historical Course of Events Leading to SADC Axle Load Limits and the Bridge Formula

Generally axle mass limits in Africa are low in relation to international practice, while gross vehicle/combination mass limits are higher. The historical development of these limits is set out in this appendix.

(1) Origins of Single, Tandem, and Tridem Axle Mass Limits

For many years in South Africa, the single axle mass limit for an axle with dual tyres was set at 8.2 tonnes,¹ while limit for a tandem axle unit was set at 16.4 tonnes (i.e., 8.2 tonnes \times 2). Also, historically (i.e., prior to the introduction of a bridge formula in South Africa in the early 1970s), the tridem axle unit was 24.6 tonnes (i.e., 8.2 tonnes \times 3). With the application of the bridge formula, the axle load limit for the tridem axle unit with an extreme axle spacing of 2.72 m was set at 20.9 tonnes.²

¹ The limit for the rear axle of a bus was set higher at 10.2 tonnes, perhaps because the government owned railway buses.

 $^{^{2}}$ However, in many parts of South Africa, the bridge formula was not applied and a load limit of 24.6 tonnes was applied for the tridem axle unit.

Early international studies showed that an axle with air suspension caused 15% less road wear than an axle with a steel suspension, presupposing (of course) that the shock absorbers in the air suspension were working efficiently. Furthermore, on average, under dynamic conditions, single axle loadings varied by plus or minus 25% of the static load, while axles in tandem axle units varied by 15%. Axles in tridem axle units generally caused less road deterioration than axles in tandem axle units. In fact, it was shown that axles in a well-designed tridem axle unit caused less road wear than single axles.³

A number of significant studies, working group reports, and symposia relating to axle mass limits were undertaken in Africa and globally between 1986 and 1993 as summarized below:

C.R. Freeme, Simplification of Regulations, June⁴ 1986

High tyre pressures (around 1,000 kilopascals) can reduce pavement life by 60%-70%.

Canadian Vehicle Weights and Dimensions Study, 1986

Recommendations were limits of 10 tonnes for single, 17 tonnes for tandem, and 24 tonnes for tridem axle units.

Council of Ministers, Canada, 1988

Noted the following existing regulations:

- (i) steering 5.5 tonnes (long nose);
- (ii) single with duals, 9.1 tonnes;
- (iii) tandem with duals, 17.0 tonnes (1.2–1.85 m spacing); and
- (iv) tridem with duals, 21.0 tonnes (2.4–3.0 m) spacing, 23.0 tonnes (3.0–3.6m), and 24.0 tonnes (3.6–3.7m).

South African Technical Working Group, May 1991

The recommendations from this Working Group were to:

- (i) increase the articulated vehicle length from 17.0 to 18.5 m, for increased efficiency without causing any real detriment; and
- (ii) increase the vehicle combination length from 20 m to 22 m, for increased efficiency without causing any real detriment.

Van Wyk & Louw Inc., Consequences in the Increases of Legal Axle Loads, September 1991

Recommendations from this study were as follows:

- (i) There was economic justification to increase the legal load limits.
- (ii) Although limits of 10.2 tonnes (single), 20.4 tonnes (tandem), and 24 tonnes (tridem) offered the highest benefit/cost ratios, load limits of 10 tonnes, 18 tonnes, and 21 tonnes, respectively, were recommended.

South African Department of Transport Working Group on Dimensions and Loads, February 1992

The road transport industry recommended load limits of 10 tonnes (single), 18 tonnes (tandem), 24 tonnes (tridem), and 56 tonnes (gross vehicle/combination mass), as it could be shown that

³ NITRR Technical Note TP/39/86, Council for Scientific and Industrial Research (CSIR), 1986.

⁴ Months cited where available.

there would be a financial net benefit to the country if mass limits were increased. A regulation was drafted that would increase axle mass limits on the condition that overloading was being reduced and additional funds were being appropriated for increased road maintenance. The increases agreed were 9, 18 and 21 tonnes, respectively. The Working Group agreed that these limits would be reviewed with long-term application the ultimate goal.

Third International Symposium on Heavy Vehicle Weights, United Kingdom, August 1992

Most delegates at this symposium spoke of 24 tonnes as the optimum for a tridem axle unit, irrespective of other axle limitations. The United Kingdom was undertaking a bridge strengthening program to allow for a 24-tonne tridem.

Carl Bro International, Axle Load Study for Southern Africa, May 1993

The objective was to harmonize load limits in Southern Africa. The main outcome was an estimated optimum mass limit for the single axle with dual tyres of 13 tonnes; however, allowing a safety margin, 12 tonnes was recommended. Since the Highway Design and Maintenance Standards Model (HDM-III) assumed that 15.1 tonnes on a tandem axle was equivalent to 2 equivalent standard axles (ESAs)⁵ for road wear, 24/15.1 for a tandem axle unit was found to be roughly equal to 13/8.16 for a single axle. Hence, 24 tonnes was estimated as the correct loading for a tandem axle unit. The optimum single, tandem, and tridem limits varied from 12, 17, and 24 tonnes, to 12, 22, and 33 tonnes. The consultants recommended a compromise between the two, presumably 12, 19.5, and 28.5 tonnes, although no figures were given.

(2) Origins of the SADC Bridge Formula

The origins of the bridge formula may be traced from the 1970s to the 1990s, as below. It is on this basis that SADC has been guiding the region forward, as also described at the end of this subsection.

<u>Origin of the $1.8 \times L + 16,000$ Bridge Formula, 1970–71</u>

In 1970–71 the South African Department of Transport formed a committee chaired by E.B. Cloete to update existing load regulations to protect the nation's bridges. While the committee found that South Africa needed to follow act to protect its bridges as did overseas countries, the committee also found that the overseas systems were very complex. For example, the United States formula was $W = 500 \times (L \times N/(N - 1) + 12N + 36)$, where L was the spacing in feet, N being the number of axles, and W the weight in pounds. Therefore, a simpler formula was required and N.O. Marriott of the Cape Provincial Administration and a member of the committee came up with a solution. He placed two reference points on a graph of allowable mass (y axis) against distance between axles (x axis). A tandem axle unit was allowed to be loaded to 16 tonnes and so he placed the first reference point at zero distance and 16 tonnes.

At the other end of the scale, a 20 m long vehicle combination should be allowed a gross combination mass (GCM) of 50 tonnes. Since the extreme axle spacing for a 20 m vehicle combination was about 18.5 m, he placed the reference point at 18.5 m extreme axle spacing, with a GCM of 50 tonnes. A straight line was drawn between the two reference points and this line was defined by the equation $1.8 \times L + 16$. This formula was subsequently introduced into South Africa's regulations as the bridge formula. Figure I-2 illustrates this derivation of the South African bridge formula graphically.

⁵ An ESA refers to the number of standard axle loads that are equivalent in damaging effect on a pavement to a given vehicle or axle loading.

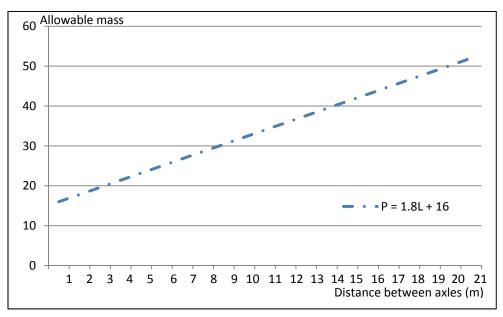


Figure I-2: Derivation of the South African Bridge Formula

Canadian Vehicle Weights and Dimensions Study, 1986, and Council of Ministers Decision, Canada, 1988

Based on the 1986 study,⁶ in 1988 the Canadian Council of Ministers of Transportation agreed on certain vehicle configurations and mass limits. Included was a B-double or B-Train double (equivalent to the interlink), with a GCM limit of 62.5 tonnes. The minimum extreme axle spacing was set at 18.75 m. Applying the 1.8 L + 16 bridge formula, the 18.75 m extreme axle spacing gives a GCM limit of 49.75 tonnes. Using the 2.1 L + 18 bridge formula proposed for East and Southern Africa, the 18.75 m extreme axle spacing gives a GCM limit of 57.4 tonnes, less than the Canadian limit of 62.5 tonnes.

South African Technical Working Group. May 1991

The recommendations from this Working Group were to (i) increase the articulated vehicle length from 17.0 to 18.5 m, for increased efficiency without any detriment; and (ii) increase the vehicle combination length from 20 m to 22 m, for increased efficiency and again with no detriment. The increased length of a vehicle combination meant an increase in the GCM to around 52 tonnes.

Peter Buckland, North American and British Long-Span Bridge Mass, Journal of Structural Engineering, October 1991⁷

Buckland showed that the British Standard BS5400 1978 (to which many of the bridges in East and Southern Africa were designed) allowed higher loadings than the American AASHTO 1983 and the Canadian CAN/CSA-S6-88 1988 standards. Yet, as indicated above, the Canadians allowed their B-Double a higher bridge loading than what is being proposed for East and Southern Africa even though there bridges were designed for a lesser loading.

⁶ The study found that "[a]mong the B-doubles [i.e., interlinks], the eight-axle variety, with tridem centre-group, offers the greatest productivity advantages while suffering no significant loss in dynamic performance relative to the five-axle truck tractor semi-trailer. Recognizing the safety benefits of the reduced exposure which accompanies increased payload capacity plus high performance, yet simplicity, of this vehicle combination, the eight-axle B-doubles (interlink) is looked upon as the closest to ideal configuration of the overall group of vehicles."

⁷ http://cedb.asce.org/cgi/WWWdisplay.cgi?73321.

For a tandem axle unit in South Africa, using the original bridge formula of 1.8L + 16 and an axle spacing of 1.36 m, the mass limit would be 18.5 tonnes, which is in excess of the original 16 tonnes and the proposed 18 tonnes. However, the 1.8L + 16 bridge formula limited the tridem axle unit (spacing 2.72 m) to 20.9 tonnes. Retaining this formula meant that the transporters and trailer manufactures would spread the tridem axle unit out to over 4 m to achieve the 24-tonne mass limit (i.e., the sum of 3×8 tonne axles). Such a wide-spaced axle unit would be legal (as it was not considered an axle unit), but it would not be desirable because: (i) it would create considerable scuffing unless expensive and complex steering axles were included; and (ii) it would be very difficult to retain equal massing on the three axles. This was one justification to upgrade the original bridge formula.

Technical Methods for Highways (TMH) 7 Code of Practice, 1981, assumes a constant limiting value of 3.6 tonnes per m (36 kN/m).⁸ As shown in Figure I-3 below, with an extreme axle spacing of around 9.5 m, the original bridge formula gave higher mass limits, while the gross vehicle mass/gross combination mass was controlled by the sum of the axle mass limits. Above an extreme axle spacing of around 9.5 m, and for the heavy vehicle combinations, the original bridge formula reduced the bridge loading below that of TMH7.

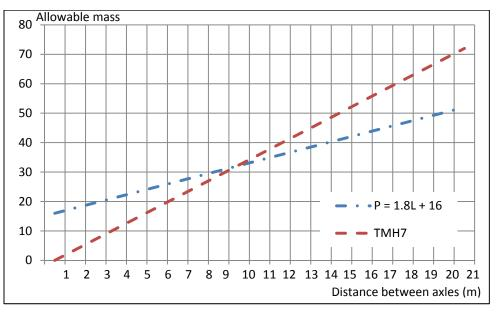


Figure I-3: Comparison of TMH 7 and the Original Bridge Formula

It can be shown that a line of jam-packed 4×2 trucks results in a bridge loading of around 4.2 tonnes per m while a line of jam-packed 6×4 trucks results in a bridge loading of around 3.6 tonnes per m. However, this does not consider the practical situation where: (i) other vehicle types of vehicles are interspersed, (ii) vehicles are partly laden or empty, and (iii) there is a reasonable distance between moving vehicles. It can be seen from Figure I-3 above that a 7-axle vehicle combination (truck and trailer, or interlink) of 20 m length is controlled by the bridge formula and therefore causes considerably less wear to the roads than does smaller heavy vehicles.

⁸ BS5400 takes into consideration high mass per unit length. It also considers impact massing.

Van Wyk & Louw Inc, Consequences of Increases in the Legal Axle Mass Limits, September 1991

Three studies were carried out as inputs to this document. Study 1 showed that increased axle masses would give net gains to South Africa, but that no increases should be given until additional maintenance funds were made available. Study 2 recommended the bridge formula 2L + 15 and limits of 10.2 tonnes for a single axle, 20.4 tonnes for a tandem axle unit, and 24 tonnes for a tridem axle unit. Study 3 recommended limits of 10 tonnes for a single axle and 18.5 tonnes for a tandem axle unit. (A limit of 11 tonnes could be considered for a single air-suspended axle.)

South African Department of Transport Working Group on Dimensions and Loads, February 1992

This Working Group was set up after the conclusion of the previous studies outlined above. Existing mass limits were 8.2 tonnes (single), 16.4 tonnes (tandem), and 21 tonnes (tridem). The summation of axles in a 7-axle vehicle combination resulted in a GCM of: $6.5 + (6 \times 8.2) = 55.7$ tonnes. The existing bridge formula of $1.8 \times L + 16$ did not allow a 20 m vehicle combination to realize its full potential. Using the extreme axle spacing of 18.5 m, the bridge formula gave a GCM limit of $1.8 \times 18.5 + 16 = 49.3$ tonnes. Although there was no upper GCM limit set in the regulations, the bridge formula effectively determined this limit to be 49.3 tonnes.

The Working Group agreed on an interim bridge formula of $2.1 \times L + 15$ tonnes, which would give 53.9 tonnes for a 20 m vehicle combination, and the Minister endorsed this recommendation. There was to be an immediate overloading monitoring program and a bridge strengthening program. Also, extra budgets were to be made available for road maintenance.

Van Niekerk Kleyn & Edwards, Van Wyk & Louw, The Effect of an Increase in Loads, March 1993

This study showed that the theoretical strengths of bridges were less than the forecast traffic loads that would result from the proposed increase in mass limits. However, field tests showed that the actual stiffness of the bridges exceeded the theoretical stiffness.

Carl Bro International, Axle Mass Study for Southern Africa, May 1993

The objective of this study was to harmonize mass limits in Southern Africa. Dimensions had been previously agreed at 12.5 m for a rigid vehicle, 17 m for an articulated vehicle, and 22 m for a vehicle combination. The HDM-III model was used in the calculations. The study recommended a 63-tonne GCM limit, although consideration had to be given to the strength of bridges and some bridges may have required some restriction.

Developments since 1993 and Comments

Following the 1993 Carl Bro study, various investigations were undertaken by the road transport and freight forwarding industry. One of the submissions found a gain in efficiency for the region by loading 3×6 m TEU, or 1×6 m TEU and 1×12 m ISO container on a vehicle combination. To achieve this gain, the length of the vehicle combination needed to be increased to 22 m.⁹ It was found that the GCM over 2 additional meters would cause no more road wear and less stress on bridges.

⁹ Generally, this was not seen as presenting a safety problem since the time required to overtake such a vehicle would be increased by less than one second.

Applying the upgraded 2L + 15 bridge formula to a 22 m vehicle combination with an extreme axle spacing of about 19.7 m would give a 54.4-tonne GCM limit. While the 1993 Carl Bro study had recommended a GCM limit of 63 tonnes, this limit was considered too high and therefore SADC recommended a 56-tonne limit (7 axles × 8 tonnes per axle). In South Africa, this recommendation meant that the upgraded bridge formula of 2L + 15, with an extreme axle spacing of 19.7 m, could not achieve the recommended limit.

SADC also agreed with the road transport industry's recommendation of limits of 10 (single), 18 (tandem), and 24 (tridem) tonnes. However, in South Africa the upgraded bridge formula of 2 L + 15 when applied to a tridem axle unit with a 2.72 m extreme axle spacing only gave a 20.4-tonne limit for the tridem, which was well below the 24-tonne limit recommended by SADC.

With the two shortcomings in the 2 L + 15 bridge formula described above, South Africa agreed to revise the formula for a second time, to 2.1 L + 18. This gave a 23.7-tonne limit for a tridem axle unit (considered to be close enough to the agreed 24-tonne limit) and a GCM limit of over 59 tonnes. However, it was agreed that the new formula was not too generous (at 59 tonnes for the extreme axle spacing) because it restricted the limits on the tandem and tridem axle units in a 6-axle articulated vehicle. The extreme axle spacing for the 18-tonne tandem axle unit and the 24-tonne tridem axle unit in the articulated vehicle would have to be at least 11.4 m apart for them to achieve full loading. Since this was in fact not possible, these two axle units have not been able to realize their full potential until recently.

Against this background, all parties in the context of SADC cooperation agreed that the 56tonne limit was adequate and the new bridge formula gave the tandem and tridem axle units in a 6-axle articulated vehicle combination reasonable mass limits.

Appendix J Examples of Vehicle and Vehicle Combination Drawings to Assist with the Regulations of Member States

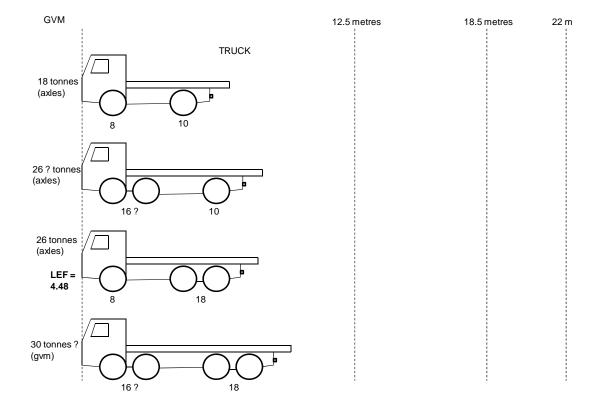
The following drawings of vehicles and vehicle combinations show many of the vehicles and vehicle combinations on the region's roads today. Not every vehicle or vehicle combination is shown. No more than 7 axles per vehicle combination are shown. While 8-axle vehicle combinations will be limited to 56 tonnes and do appear on regional roads, it is not considered desirable to show them since it may encourage overloading.

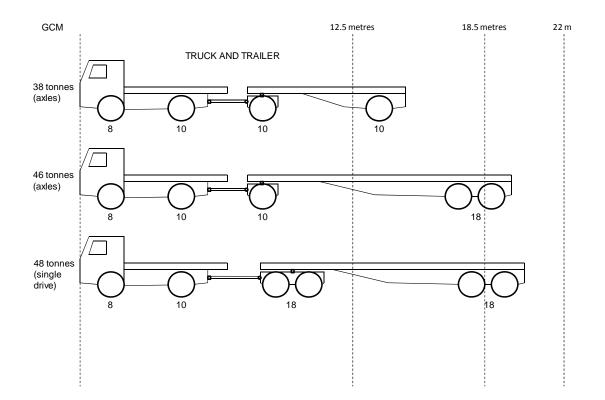
All vehicles and vehicle combinations are covered by the Bridge Formula: Load (tonnes) = $2.1 \times \text{Distance}$ between any two axles (meters) + 18

The heavier vehicle combinations comply with the Bridge Formula and are limited to 56 tonnes. For simplicity and apart from the front axle, no axles with single tyres are shown. In most cases, the inclusion of single tyres will reduce the allowable load limits.

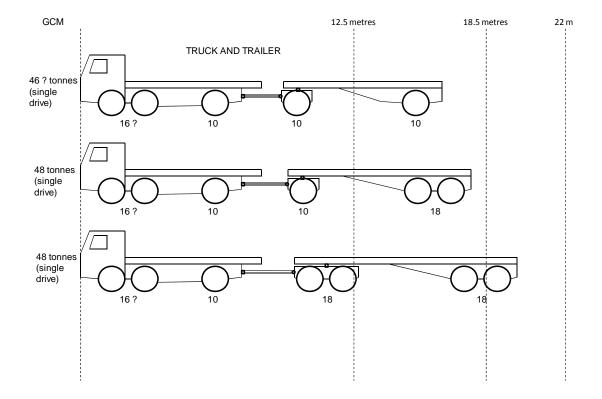
The regional recommendations for single tyre limits in an axle unit still have to be finalized. The load limits shown in the left hand column wee determined by the sum of the axles (axles), or by the single drive axle (single drive), or by the gross combination mass limit (GCM).

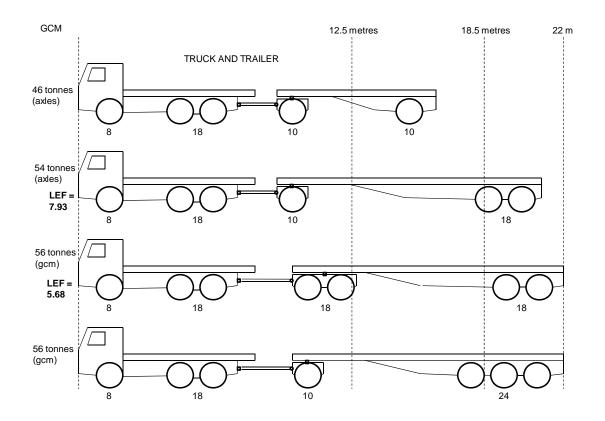
LEF = the Load Equivalency Factor for the seven common vehicle combinations shown, as calculated in the Council of Scientific and Industrial Research (CSIR) study of August 2010.

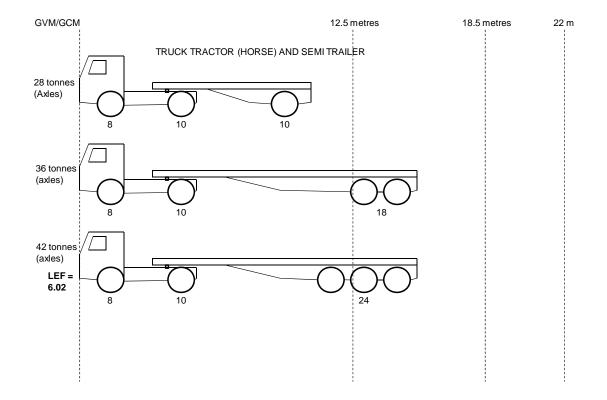


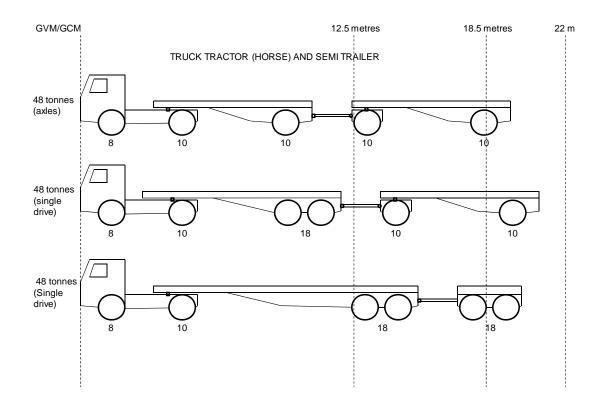


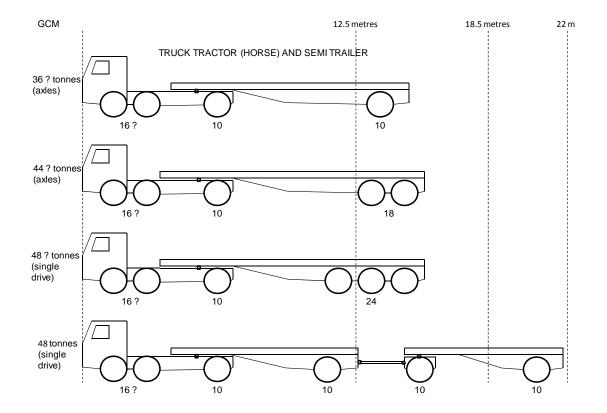
J-2

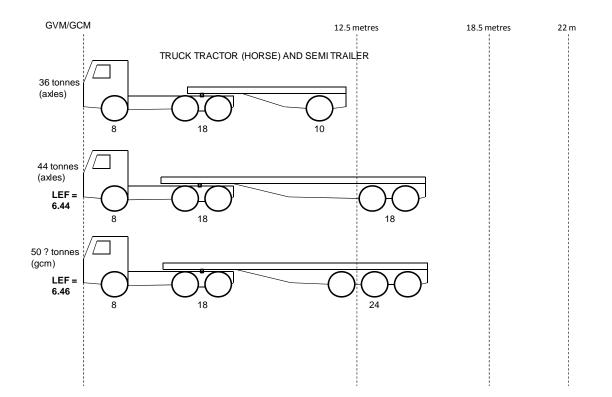


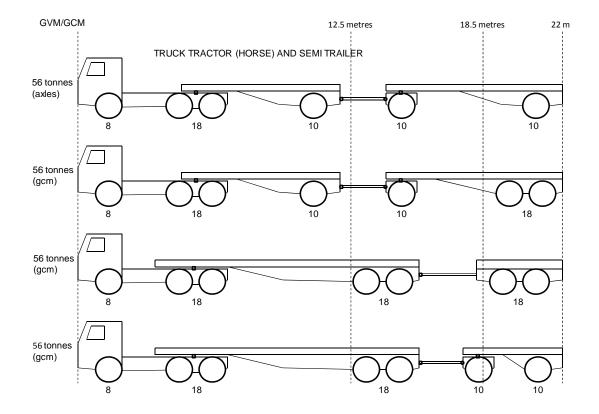


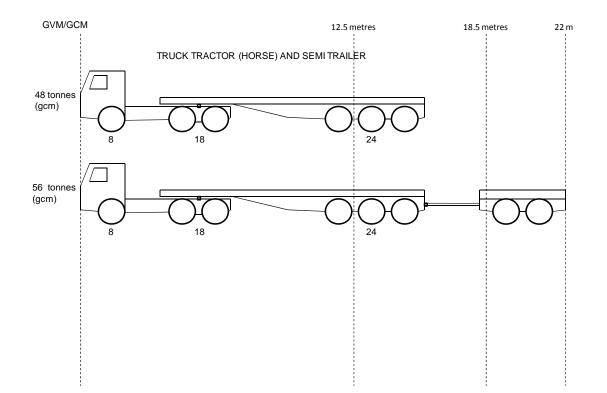


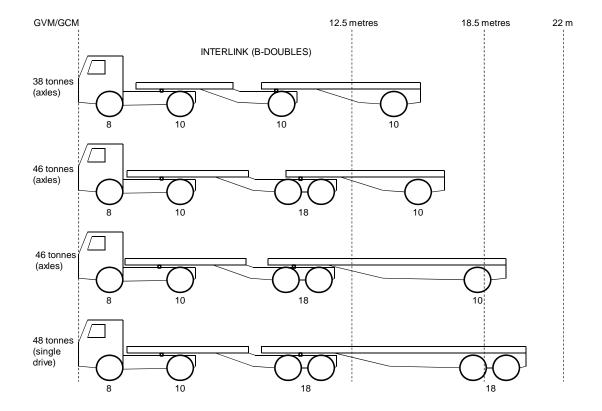


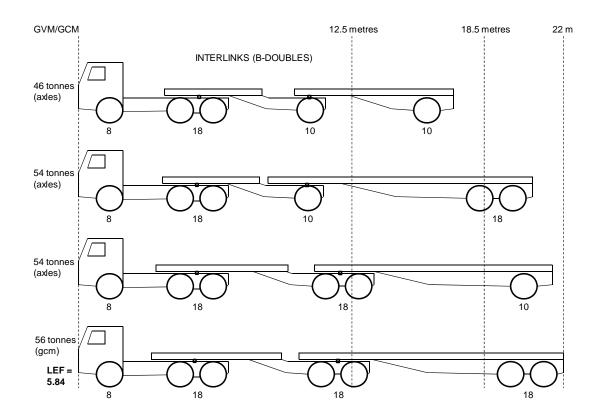












Appendix K EAC Act or Protocol

K.1 An EAC Act or Protocol?

An EAC Act is preferred to an EAC Protocol because:

- it provides an integrated approach to vehicle overload control with legal effect;
- this approach has been effectively applied before;
- the steps required for adoption of a Protocol are lengthy, making it inappropriate for the required fast tracking of the issue; and
- a Protocol would just provide a general framework and would therefore need to be accompanied by a number of laws and regulations.

K.2 Integrated Approach to Vehicle Overload Control

<u>An EAC Act</u> (pursuant to Article 62 of the EAC Treaty) <u>would provide an integrated approach</u> to vehicle overload control in the EAC with legal effect in the Partner States. It would override contrary national laws and regulations as per subparagraphs (4) and (5) of Article 8 of the EAC Treaty.

Alternatively, if <u>a Protocol</u> is adopted and the Partner States have their own laws/regulations, they <u>will not meet the mandate of Article 90(1) of the EAC Treaty</u> for the Partners States to "adopt common rules and regulations" on "gross weight and load per axle".

K.3 EAC Acts Have Been Effectively Applied Before

EAC Acts have been <u>applied effectively before</u> (e.g., the EAC Customs Management Act, 2004; the EAC Standardisation, Quality Assurance, Metrology and Testing Act, 2006; the EAC One-Stop Border Posts Act, in process).

There are no convincing reasons to abandon this approach.

K.4 The Steps Required for a Protocol are Lengthy

A Protocol would take longer to adopt than an Act, making it inappropriate for the required fast tracking of the issue.

<u>It would require many steps</u>: (i) submission of the draft to the sectoral council and then to workshops in the Partner States, (ii) preparation of a final report with a revised draft Protocol as an official document, (iii) submission of the final report to the Council of Ministers for approval, (iv) article-by-article review by the Attorneys Generals of the Partner States and the Legal Department of the Secretariat, and (v) submission of the resulting draft to the Council of Ministers for signing.

K.5 A Protocol Would Only Provide a General Framework

A Protocol would only provide a general framework and therefore would not meet the mandate of Article 90(1) for "common rules and regulations".

Pursuant to Article 151(l) of the EAC Treaty, a Protocol is an annex of the EAC Treaty to "spell out the objectives and scope of, and institutional mechanisms for co-operation and integration". Therefore, <u>many of the required details could not be specified in a Protocol</u>. It would be unprecedented.

Additional laws and regulations would be required, and if enacted at the Partner State level would result in a fragmented, non-harmonized approach.

Appendix L Dynamic Stability of Interlinks

In response to a request for a comparison of interlinks (B-doubles) and truck-trailers, a brief discussion of existing work is presented. The National Transport Commission (NTC, previously NTRC) of Australia developed performance-based standards (PBS) for heavy vehicles as an alternative means of regulating heavy vehicles. It is the latest edition of these standards that South Africa is using for its PBS initiative. During the process of recommending and reviewing potential performance standards, the NTC conducted an evaluation of the Australian heavy vehicle fleet against these standards.¹ At the time, the range of selected potential standards was as suggested by previous work by the same organization² and this list remains essentially unchanged.

In the NTC's evaluation of the Australian vehicle fleet, 139 generic vehicles were chosen to represent the range of typical vehicle combinations including rigid trucks, truck-trailers, truck-semitrailers, and road trains. Numerical computer simulations of these vehicle combinations were conducted (using *Adams* and *AutoSim* multi-body/vehicle dynamics software packages) and the performance statistics of each combination compared against the respective performance standards. The subsequent report from that study is lengthy and detailed and a summary may be downloaded from the NTC's website.³ A description of the various performance measures may also be obtained from the website.⁴

In support of the safety of interlinks over truck-trailers (more specifically, based on the illustrations provided, *truck and dog trailer*), some overall results of the study are presented in Tables L-1, L-2, and L-3. The tables show the percentage of vehicles simulated in each vehicle group (e.g., B-double, rigid truck) that pass the required performance criteria at the required level. In the right-most column the percentage of vehicles in each group that pass *all* of the standards is given. Hence, a higher quoted percentage of one vehicle group over another gives an indication of the statistically superior performance of that particular vehicle combination over the other in each performance measure. The limiting values for the PBS measures are relaxed for more limited road access – urban road access has the most stringent requirements, major freight routes slightly less stringent and road train routes the least stringent. The tables show the results for each of these access levels respectively.

Arguably, the most safety-critical PBS measures are those pertaining to dynamic characteristics of the vehicle and are: Static Rollover Threshold, Rearward Amplification, High Speed Transient Offtracking, Yaw Damping, and Tracking Ability on a Straight Path. The results show the B-double to be the superior performer in all these standards except rollover threshold and the difference here is not considerable. It can be seen from the performance in low-speed standards that the B-double is not, in general, ideally suited for urban access but performs notably overall. From these results and other research results it may be said that *in general* B-doubles are dynamically safer than truck-dog-trailer equivalents. It should be emphasized however that it is possible to produce an unsafe vehicle in either configuration, even within legal constraints, and as such this deduction is not all-encompassing.

¹ NTRC, *Performance Characteristics of the Australian Heavy Vehicle Fleet*, Melbourne: National Road Transport Commission, 2002.

² NTRC, *Definition of Potential Performance Measures and Initial Standards*, Melbourne: National Road Transport Commission, 2001.

³ http://www.ntc.gov.au/docview.aspx?documentid=255.

⁴ http://www.ntc.gov.au/filemedia/Reports/PBSSchemeStandsVehAssRule24Nov08.pdf.

		Performance Measures																
#	Vehicle Class	Startability (%)	Gradeability (Max. Grade) (%)	Gradeability (Max. Speed on 1%Grade) (km/h)	Acceleration Capability (s)	Tracking Ability (m)	Low-Speed Offtracking (m)	Frontal Swing (m)	Tail Swing (m)	Steer Tyre Friction Demand (%)	Static Rollover Threshold (g)	Rearward Amplification (-)	High-Speed Transient Offtracking (m)	Yaw Damping Coefficient (-)	Gross Mass per SAR (t/SAR)	Horizontal Tyres Forces (-)	Max. Effect Relative to Ref. Vehicle (%)	OVERALL (%)
		15	25	70	12	3.1	7.4	P 1.5	erfori 0.35	mance 80	e Leve 0.35	els 5.7	0.80	0.15	8.4	1.8	95	
17	rigid trucks	100	100	100	100	100	100	1.0	100	100	71	100	100	100	18	29	100	18
6	buses/coaches	100	100	100	100	100	100	100	100	100	100	100	100	100	- 10	83	100	10
43	prime-mover and semi-trailer	100	67	100	98	100	95	100	100	100	79	100	100	100	72	93	100	47
23	B-double	100	-	100	35	100	4	100	100	100	78	100	100	100	78	100	100	
1	B-triple	100	_	100	-	100	2	100	100	100	100	100	100	100	100	100	100	-
9	truck and pig/tag-trailer	100	78	100	100	100	100	100	100	100	56	56	56	100	22	89	100	22
14	truck and dog trailer	100	79	100	93	100	100	100	100	100	86	50	71	93	71	79	93	21
12	A-double	100	-	100	-	100	8	100	100	100	92	92	83	100	100	100	92	-
12	A-triple road train	-	-	25	-	100	-	100	100	100	75	17	8	83	100	92	100	-
2	AAB-quad road train	-	-	-	-	100	-	100	100	100	100	50	-	100	100	50	-	-
139	entire fleet	90	50	92	68	100	64	100	100	100	79	83	83	98	65	84	97	20

Table L-1: Australian Heavy Vehicle Fleet Performance (Access to Entire Road Network) [1]

Notes: Acceleration Capability shown in the Table is based on a 25 m cleared-distance intersection clearance time.

Table L-2: Australian Heavy Vehicle Fleet Performance (Access to Major Freight Routes) [1]

								Per	form	ance	Measu	ires						
#	Vehicle Class	Startability (%)	Gradeability (Max. Grade) (%)	Gradeability (Max. Speed on 1%Grade) (km/h)	Acceleration Capability (s)	Tracking Ability (m)	Low-Speed Offtracking (m)	Frontal Swing (m)	Tail Swing (m)	Steer Tyre Friction Demand (%)	Static Rollover Threshold (g)	Rearward Amplification (-)	High-Speed Transient Offtracking (m)	Yaw Damping Coefficient (-)	Gross Mass per SAR (t/SAR)	Horizontal Tyres Forces (-)	Max. Effect Relative to Ref. Vehicle (%)	OVERALL (%)
			•	-0							e Leve				~ .			
		10	20	70	15	3.5	10.1		0.35		0.35	_	_	0.15	8.4	1.8	80	-
17	rigid trucks	100	100	100	100	100	100	100	100	100	71	100	100	100	18	29	100	18
6	buses/coaches	100	100	100	100	100	100	100	100	100	100	100	100	100	-	83	100	-
43	prime-mover and semi-trailer	100	86	100	100	100	100	100	100	100	79	100	100	100	72	93	100	53
23	B-double	100	39	100	100	100	100	100	100	100	78	100	100	100	78	100	100	30
1	B-triple	100	-	100	100	100	100	100	100	100	100	100	100	100	100	100	100	-
9	truck and pig/tag-trailer	100	100 93	100 100	100 100	100	100 100	100	100	100	56 86	56 50	56 71	100	22 71	89 70	100 93	22 21
14 12	truck and dog trailer A-double	100 100	93	100	100	100 100	100	100 100	100 100	100 100	86 92	50 92	71 83	93 100	100	79 100	93 92	21
12	A-triple road train	100	-	25	100	100	100	100	100	100	92 75	92 17	85	83	100	100 92	92 100	-
2	A-triple road train AAB-quad road train	50			-	100	õ	100	100	100	100	50	ð -	85 100	100	92 50	100	-
139	entire fleet	<u>99</u>	65	- 92	- 90	100	91	100	100	100	79	83	83	98	65	84	99	27

Notes: Acceleration Capability shown in the Table is based on a 25 m cleared-distance intersection clearance time.

						~									100			
								Per	form	ancel	Measu	ires						
#	Vehicle Class	Startability (%)	Gradeability (Max. Grade) (%)	Gradeability (Max. Speed on 1%Grade) (km/h)	Acceleration Capability (s)	Tracking Ability (m)	Low-Speed Offtracking (m)	Frontal Swing (m)	Tail Swing (m)	Steer Tyre Friction Demand (%)	Static Rollover Threshold (g)	Rearward Amplification (-)	High-Speed Transient Offtracking (m)	Yaw Damping Coefficient (-)	Gross Mass per SAR (t/SAR)	Horizontal Tyres Forces (-)	Max. Effect Relative to Ref. Vehicle (%)	OVERALL (%)
								Р	erfori	nance	e Leve	ls						
		5	8	60	25	3.7	13.7	1.5	0.35	80	0.35	5.7	0.80	0.15	8.4	1.8	75	-
17	rigid trucks	100	100	100	100	100	100	100	100	100	71	100	100	100	18	29	100	18
6	buses/coaches	100	100	100	100	100	100	100	100	100	100	100	100	100	-	83	100	-
43	prime-mover and semi-trailer	100	100	100	100	100	100	100	100	100	79	100	100	100	72	93	100	53
23	B-double	100	100	100	100	100	100	100	100	100	78	100	100	100	78	100	100	70
1	B-triple	100	100	100	100	100	100	100	100	100	100	100	100	100	100	100	100	100
9	truck and pig/tag-trailer	100	100	100	100	100	100	100	100	100	56	56	56	100	22	89	100	22
14	truck and dog trailer	100	100	100	100	100	100	100	100	100	86	50	71	93	71	79	93	21
12	A-double	100	100	100	100	100	100	100	100	100	92	92	83	100	100	100	92	83
12	A-triple road train	100	100	100	100	100	100	100	100	100	75	17	8	83	100	92	100	-
2	AAB-quad road train	100	100	100	100	100	100	100	100	100	100	50	-	100	100	50	100	-
139	entire fleet	100	100	100	100	100	100	100	100	100	79	83	83	98	65	84	99	42

Table L-3: Australian Heavy Vehicle Fleet Performance(Access to Road Train Routes) [1]

Notes: Acceleration Capability shown in the Table is based on a 25 m cleared-distance intersection clearance time.

Source of all Tables: NTRC, *Performance Characteristics of the Australian Heavy Vehicle Fleet*, Melbourne: National Road Transport Commission, 2002

Appendix M List of Participants in Task Force Meetings and Stakeholders Workshops

M.1 List of Participants, 1st Task Force Meeting on 18 January 2011

No.	Country	Name	Position	Organization	Email	Telephone
1	-	Eng. Hosea	Principal Civil	EAC Secretariat	nyangweso@eachq.org	255 784 239
		Nyangweso	Engineer			997
2	-	Eng. Gratian	Senior Materials/	EAC Secretariat	rutaserwa@eachq.org	255 713 614
		R.S. Rutaserwa	Pavement Engineer			755
						255 784 404
						049
3	-	Dr. Tomomi	JICA Advisor	EAC Secretariat	tomomi.tokuori@gmail.	255 769 800
		Tokuori	Infrastructure and		com	704
			Planning			
4	-	Mr. Kei	Directorate Expert, Africa	JICA	yoshizawa.kei@jica.go.	81 3 5226
4	-	Yoshizawa	Department	JICA		81 5 5220 8257
5	-	Mr. Takao	Regional Project	JICA Kenya Office	jp nakamura.takao@jica.go.	254 20
5	-	Nakamura	Formulation	JICA Keliya Olilee	jp	2724877
		Tukamura	Advisor		JP	2724077
6	Uganda	Mr. Denis	Assistant	Ministry of Works and	dsabiiti@hotmail.com	256 772 677
0	Ogundu	Sabiiti	Commissioner	Transport	usubilit e libilitati.com	460
7	Uganda	Mr. Ssebbugga-	Director of	Uganda National	Ssebbugga.KIMEZE@	256 772 477
	- 8	Kimeze	operations	Roads Authority	unra.go.ug	042
8	Kenya	Mr. Kungu	Manager - Axle	Kenya National	kndungu04@gmail.com	254 722 871
	5	Ndungu	Load Control	Highway Authority	k.ndungu@kenha.co.ke	998
9	Kenya	Mr. Michael	Principal Engineer	Ministry of Transport	michaelmuchiri@yahoo.	254 733 798
		Muchiri	1 0	· 1	com	914
10	Kenya	Ms. Norah B.A.	Head of Legal and	Kenya National	nbodngo@yahoo.co.uk	254 722 795
		Ooingo-	Corporate Affairs	Highway Authority		123
		Kajwang				
11	Rwanda	Mr. Garuka	Axle Load Control	Rwanda Transport	garudi04@yahoo.fr	250 788 425
		Dieudonne	Engineer	Development Agency		153
12	Rwanda	Mr. Francis	Business	Private Sector	frankyr@yahoo.co.uk	250 788 757
		Rugero	Development	Federation	francisr@psf.org.rw	069
12	T '	Mal	Specialist		150 1	255 222 121
13	Tanzania	Mr. Scandamr Massale	Axle Load Controller	Ministry of Works	scanda5@yahoo.com	255 222 121 604
14	Tanzania	Eliamin L Tenga	Senior Engineer -	TANROADS	tenga_eliamin@yahoo.	255 222 926
14	1 alizallia	Enamin L Tenga	Weighbridge	TAINKOADS	co.uk	233 222 920 001/6
			Operations		co.uk	001/0
15	Burundi	Mr. Nyanwi	Road Transport	Ministry of Transport	nyandwiedouard@yahoo.	257 777
10	Durunui	Edouard	Adviser	and Public Works	fr	77197
16	Burundi	Mr. Nzeyimana	Director of Internal	Ministry of Trade,	nzet2000@yahoo.fr	257 799
		Thérence	Trade	Industry, Posts and	5	31953
				Tourism		
17	-	Mr. Yuichiro	Team Leader	JICA Study Team	motomura@padeco.co.jp	81 3 5812
		Motomura				1091
18	-	Mr. Bruce	Legal Expert	JICA Study Team	bwinston@padeco.co.jp	81 3 5812
		Winston				1091
19	-	Mr. Mikio	Road/Highway	JICA Study Team	morikasa@padeco.co.jp	81 3 5812
		Orikasa	Engineer			1091
20	-	Mr. Michael I.	Weighbridge	JICA Study Team	mipinard@global.bw	267 713
21		Pinard	Expert	HOLD I T		11629
21	-	Ms. Masako	Transport	JICA Study Team	mhatta@padeco.co.jp	81 3 5812
22		Hatta	Economist	HCA State Trans	faranta @iafrian ann	1091
22	-	Mr. Barney M	Consensus Duilding Europet	JICA Study Team	fesarta@iafrica.com	27 83 386
	1	W Curtis	Building Expert	1		8202
23	-	Mr. Seiji	Coordinator/	JICA Study Team	skadooka@padeco.co.jp	81 3 5812

M.2 List of Participants, 1st Stakeholders' Workshop on 7–8 February 2011

No.	Country/ Category	Name	Position	Organization	Email	Telephone
1	EAC	Mr. Philp Wambugu	Director Infrastructure	EAC Secretariat	wambugu@eachq.org	255 272 504253
2	EAC	Eng. Hosea	Principal Civil	EAC Secretariat	nyangweso@eachq.org	255 784
-		Nyangweso	Engineer			239 997
3	EAC	Eng. Gratian R.S.	Senior	EAC Secretariat	rutaserwa@eachq.org	255 713
		Rutaserwa	Materials/Pavement			614 755;
			Engineer			255 784
	FAG		HCA ALL	ELGG		404 049
4	EAC	Dr. Tomomi	JICA Advisor	EAC Secretariat	tomomi.tokuori@gmail.	255 769
		Tokuori	Infrastructure and		com	800 704
5	EAC	Ms. Angella	Planning Directorate Senior Projects	EAC Secretariat	amudo@eachq.org	
5	Lite	Amudo	Accountant	Ente Secretariat	annuuo e caciiq.org	
6	JICA	Mr. Takao	Regional Project	JICA Kenya Office	nakamura.takao@jica.	254 20
		Nakamura	Formulation Advisor	· · · · · · · · · · · · · · · · · · ·	go.jp	2724877
7	Kenya	Mr. Kungu	Manager - Axle	Kenya National	kndungu04@gmail.com	254 722
	-	Ndungu	Load Control	Highway Authority	k.ndungu@kenha.co.ke	871 998
8	Kenya	Ms. Norah B.A.	Head of Legal and	Kenya National	nbodngo@yahoo.co.uk	254 722
		Ooingo-Kajwang	Corporate Affairs	Highway Authority		795 123
9	Kenya	Mr. Michael	Principal Engineer	Ministry of	michaelmuchiri@yahoo	254 733
10		Muchiri Githua	(D	Transport	.com	798 914
10	Kenya	Mr. Joseph Oletito	CDT Traffic	Kenya Police	trafficheadquartors@	254 722
11	V	Ma Isha	Designal Engending	Kanas Englisht	gmail.com	894413
11	Kenya	Mr. John Mathenge	Regional Executive Office	Kenya Freight Forwaders	mathenge@feaffa.com	254 722 990719
12	Kenya	Mr.Alfred Kitolo	Director	Ministry of EAC	akmulwa@yahoo.co.uk	254 20
12	Kenya	MI.Amed Kitolo	Director	Willistry of LAC	akinutwa @ yanoo.co.uk	2245741
13	Kenya	Ms. Agatha	Senior Assistant	Kenya Revenue	Amunyaka@kra.go.ke	254 727
	,	Wakiuru Kanothi	Commissioner	Authority		631339
14	Kenya	Mr. Rapael	Principal Economist	Ministry of EAC	rakanothi@meac.go.ke	254 20
	-	Kanothi	*			2245741
15	Kenya	Mr. Maurice	Chief supt. Engineer	Ministry of Roads	ndeda.maurice@yahoo.	254 722
		Otieno Ndeda	(ROADS)		com	291497
16	Kenya	Mr. Hudson	Manager (planning	Kenya Roads Board	hwkihumba@krb.go.ke	254 20
		Kihumba Wananaha	& programming)			2722865/6
17	Kenya	Wanguhu Mr. Ouma	Senior Engineer	Kenya National	karot74@yahoo.com	254 720
17	Kenya	Clarence Karot	Maintenance	Highway Authority	kalot/4@yallo0.com	759184
18	Uganda	Mrs. Ronah	Commissioner	Ministry of East	rserwadda@meaca.go.	256 772
10	ogundu	Serwadda	Commissioner	African Community	ug	405688
				Affairs	.0	
19	Uganda	Mr. Rauben	Foreign Service	Ministry of Foreign	contactr.byereta@gmail	256 788
		Byereta	Officer	Affairs	.com	093106
20	Uganda	Mr. Balisiba	Managing Director	Uganda Truck	mgatians-sgu@	256 752
		Lawrence		Owners	africaonline.co.ug	744477
		Lugwana-Kaggwa		Organization		254 552
21	Uganda	Mr. Denis Sabiiti	Asst. Commissioner	Road and Pipeline	dsabiiti@hotmail.com	256 772
				Transport Regulation		677460
				Ministry of Works		
				and Transport		
22	Uganda	Mr. Ben	Director operations	Uganda National	Ssebbugga.KIMEZE@	256 772
		Ssebbugga-	Perutono	Roads Authority	unra.go.ug	477042
		Kimeze				
23	Uganda	Mr. Kugonza	Assistant	Uganda Police	kuuka@mail2engineer.	256 712
		Frankline	Commissioner of		com	831057
			Police			
24	Uganda	Mr. Moses Ogwal	Director Police	Private Sector	mogwal@psfuganda.or	256 772
				Federation Uganda	g.ug	980184
25	Uganda	Mr. Atama Gabriel	Principal	Ministry of East	gatama@meaca.go.ug	256 752
		Richard	Infrastructure	African Community		637880
26	Uganda	Mr. Dube anarra	Officer Regional Manager	Affairs Uganda Revenue	imbommus@www.ac	256 717
	Uganda	Mr. Rubagumya	Regional Manager	oganda Kevenue	jrubagumya@ura.go.ug	256 717

No.	Country/ Category	Name	Position	Organization	Email	Telephone
27	Uganda	Mr. Kareba	Chairman	Uganda Freight	info@kargoint.com	256 772
21	Uganda	Charles	Chairman	Forwarders Association	into@kargoint.com	772736
28	Rwanda	Mr. Ndarubogoye Abdul	Vice Chair Person	Trans Africa Container Transport Limited	abdulndaru@hotmail. com	250 788 301110
29	Rwanda	Mr. Bitwayiki André	Managing Director	MATARE SARL	abitwayiki@yahoo.com	250 788 302388
30	Rwanda	Mr. Twagirumukiza Benoit	Executive Secretary	ATAR	Twabenoi@yahoo.fr	250 788 356395
31	Rwanda	Mr. Safari S. Vincent	Director, Trade and Policy Advocacy	Private Sector Federation	safvin@yahoo.com	250 788 302313
32	Rwanda	Mr. Garuka Dieudonne	Axle Load Engineer	RTDA - MININFRA	garudi04@yahoo.fr	250 788 425153
33	Rwanda	Mr. Hagenimana Innocent	Transport Engineer	RTDA - MININFRA	hagenza@gmail.com	250 782 369174
34	Rwanda	Mr. Tayebwa D. James	Regional Trade Development Expert	MINICOM	yebwa@yahoo.com	250 788 463517
35	Rwanda	Mr. Nuwagaba Fred	Head of Transit, Export and Outstation	Rwanda Revenue Authority	fred.nuwagaba@rra.gov .rw	250 788 740098
36	Burundi	Mr. Consolateur Nitunga	Advisor and Human Resources Manager	Ministry of Transport, Public Works and Equipment	nconsolateur93@yahoo. fr	257 79 689936
37	Burundi	Mr. Léandre Ruberintwari	Director of Road Works	Ministry of Transport, Public Works and Equipment	leandreru@yahoo.fr	257 77 739833
38	Burundi	Mr. Athanase Nsabumwami	Advisor	Ministry of Trade, Industry, Posts and Tourism	nathanase05@yahoo.fr	257 77 752285
39	Burundi	Mr. Ferdinand Nisubire	Advisor	Ministry of Trade, Industry, Posts and Tourism	ferdinandnisu@yahoo. fr	257 77776910
40	Burundi	Mr. Jean Claude Niyongendako	Advisor	Ministry of EAC Affairs	niy.claude@yahoo.fr	257 79 905306
41	Burundi	Mr. Jean Paul Ntuhurumuryango	Executive Secretary	Burundi Industrial Association of Manufacturers	ntuhurajepa@yahoo.fr	257 79 965650
42	Burundi	Mr. Mathieu Bizimana	Chairman	Burundi Association of Freight Forwarding and Custom Agencies	bizima_2000@yahoo. com	257 79 926257
43	Burundi	Mr. Déo Ntibibuka	Vice President	Burundi Association of Freight Forwarding and Custom Agencies	DNtibibuka@go2uti. com	257 78 850408
44	Burundi	Mr. Jacques Bankuwunguka		Burundi Traders Association	bankajack@yahoo.fr	257 79921152
45	Burundi	Mr. Antoine Ntisigana	Deligate Transporter	Federal Chamber of Commerce and Industry of Burundi	antisigana@yahoo.fr	257 22 225431
46	Tanzania	Mr. Charles James Obado	Border Control Policy Analyst	Immigration	charlesobado@yahoo. com	255 715 697430
47	Tanzania	Mr. Maden KIPANDE	Director	Ministry of Works	mkipande@ymail.com	255 754 292998
48	Tanzania	Mr. John Kiswaga	Civil Engineer	Ministry of EAC	jkiswaga@yahoo.com	255 22 2134654
49	Tanzania	Mr. Antony Masanzu	Police Officer	Police Department	masanzuantony@yahoo .com	255 754 528751
50	Tanzania	Mr. Thomas L. Mosso	Director of Maintenance	TANROADS	thomasmosso@yahoo. co.uk	255 767 695460
51	Tanzania	Mr. Melchior Barantandikiye	Logistics Specialist	Central Corridor Transit Transport Facilitation Agency	rushamte@gmail.com	255 764 278412

No.	Country/ Category	Name	Position	Organization	Email	Telephone
52	Tanzania	Mr. Zakaria Hans Poppe	Executive Committee Member	Tanzania Trucks Owners Association	z.poppe@zhpoppe.co.tz ;tatoa@superdoll-tz.	255 784 220303
53	Tanzania	Mr. Anastas K. Selemani	Director Road Transport	Surface and Marine Transport Regulatory Authority (SUMATRA)	com anastas.selemani@suma tra.or.tz	255 784 446021
54	Tanzania	Mr. Japfet Malambi	Maintenance Engineer	Ministry of Transport, Public Works and Equipment	leandreru@yahoo.fr	255 767 7193877
55	Tanzania	Mr. Eliamin L.Tenga	Senior Engineer Weighbridge Operations	TANROADS	eliamintenga@yahoo. com	255 784 650115
56	Tanzania	Mr. Ernest N.Tarimo	Director of Corporate Affairs	Surface and Marine Transport Regulatory Authority	ernest.tarimo@sumatra. or.tz	255 715 978567
57	TTCA	Mr. Charles H. Sabiiti	Acting Head, Infrastructure Development	Transit Transport Coordination Authority, Northern Corridor	csabiiti@yahoo.co.uk	254 734 049230
58	COMESA	Mr. Glbert Maeti	Senior Transport Economist	COMESA	gmaeti@comesa.int	260 9795 99615
59	Other donors	Mr. David K. Adolwa	Transit Advisor	US AID/COMPETE	Dadolwa@competeafric a.org	254 722 754969
60	Other donors	Mr. Dorian Kirumbi	Delegation of EU Uganda	Head of Section - Infrastructure	dorian.kivumbi@eeas. europa.eu	256 414 701000
61	Other donors	Mr. Lawerence Kiggundu	Infrastructure Specialist	African Development Bank	l.kiggundu@afdb.org	255 766 610659
62	Other donors	Mr. Adams Grodzicki	Head of Infrastructure Section	EU delegation Tanzania	adam.grodzicki@ec.eur opa.eu	
63	Study team	Mr. Yuichiro Motomura	Team Leader	JICA Study Team	motomura@padeco.co.j p	81 3 5812 1091
64	Study team	Mr. Bruce Winston	Legal Expert	JICA Study Team	bwinston@padeco.co.jp	81 3 5812 1091
65	Study team	Mr. Mikio Orikasa	Road/Highway Engineer	JICA Study Team	morikasa@padeco.co.jp	81 3 5812 1091
66	Study team	Mr. Michael I. Pinard	Weighbridge Expert	JICA Study Team	mipinard@global.bw	267 713 11629
67	Study team	Mr. Barney M W Curtis	Consensus Building Expert	JICA Study Team	fesarta@iafrica.com	27 83 386 8202
68	Study team	Ms. Masako Hatta	Transport Economist	JICA Study Team	mhatta@padeco.co.jp	81 3 5812 1091
69	Study team	Mr. Seiji Kadooka	Coordinator/ Highway Engineer	JICA Study Team	skadooka@padeco.co.jp	81 3 5812 1091

M.3 List of Participants, 2nd Task Force Meeting on 10 May 2011

	Country/					
No.	Category	Name	Position	Organization	Email	Telephone
1	EAC	Eng. Hosea Nyangweso	Principal Civil Engineer	EAC Secretariat	nyangweso@eachq. org	255 784 239 997
2	EAC	Dr. Tomomi	JICA Advisor	EAC Secretariat	tomomi.tokuori@gmai	255 769
2	LAC	Tokuori	Infrastructure and Planning Directorate	EAC Secretariat	l.com	800 704
3	JICA	Mr. Takao Nakamura	Regional Project Formulation Advisor	JICA Kenya Office	nakamura.takao@jica. go.jp	254 20 2724877
4	Kenya	Mr. Hudson Kihumba Wanguhu	Manager (Planning & Programming)	Kenya Roads Board	hwkihumba@krb.go. ke	254 20 2722865/6
5	Kenya	Mr. Charles	Manager, Roads	Kenya National	okeyocd@yahoo.co.uk	254 722
		Okeyo Dede	Maintenance	Highway Authority	1.1.1.1.01	849664
6	Uganda	Mr. Denis Sabiiti	Assistant Commissioner	Road and Pipeline Transport Regulation Ministry of Works and Transport	dsabiiti@hotmail.com	256 772 677460
7	Uganda	Mr. Ben Ssebbugga- Kimeze	Director Operations	Uganda National Roads Authority	Ssebbugga.KIMEZE @unra.go.ug	256 772 477042
8	Rwanda	Mr. Murenzi Theodore	Secretary General	ACPLRWA (PSF)	truckersrwanda@ vahoo.co.uk	250 788 300393
9	Rwanda	Mr. Garuka Dieudonne	Zonal Maintenance Engineer East	RTDA - MININFRA	garudi04@yahoo.fr	250 788 425153
10	Burundi	Mr. Bayihishako Pierre	Director of Road Planning	Ministry of Transport Public Works and Equipment	bafrienesimon@yahoo .fr	257 79 928896
11	Burundi	Mr. Willy Masirisha	Director of Internal Road Transport	Ministry of Transport Public Works and Equipment	willymasirisha@ yahoo.fr	257 789 28800
12	Tanzania	Mr. Eliamin L. Tenga	Senior Engineer Weighbridge Operations	TANROADS	eliamintenga@yahoo. com	255 784 650115
13	Tanzania	Mr. Scanda Massale	Axle Load Controller	Ministry of Works	scanda5@yahoo.com	255 21 21604
14	Tanzania	Dr. Bartholomew B. Rufunjo	Principal Transport Engineer Economist	Ministry of EAC	dr.bbrufunjob@gmail. com	255 22 2134654
15	Study team	Mr. Michael I. Pinard	Weighbridge Expert	JICA Study Team	mipinard@global.bw	267 713 11629
16	Study team	Mr. Barney M W Curtis	Consensus Building Expert	JICA Study Team	fesarta@iafrica.com	27 83 386 8202
17	Study team	Ms. AGNES N. Wadda	Consultant	JICA Study Team	aicommedia@gmail. com	256 772 589433

M.4 List of Participants, 2nd Stakeholders' Workshop on 30–31 May 2011

No.	Country/ Category	Name	Position	Organization	Email	Telephone
1	EAC	Mr. Philp	Director	EAC Secretariat	wambugu@eachq.org	255 272
		Wambugu	Infrastructure			504253
2	EAC	Eng. Hosea	Principal Civil	EAC Secretariat	nyangweso@eachq.org	255 784
		Nyangweso	Engineer			239 997
3	EAC	Eng. Gratian R.S.	Senior	EAC Secretariat	rutaserwa@eachq.org	255 713
		Rutaserwa	Materials/Pavement			614 755;
			Engineer			255 784
4	EAC	D. T	JICA Advisor	EAC Secretariat		404 049
4	EAC	Dr. Tomomi Tokuori	Infrastructure and	EAC Secretariat	tomomi.tokuori@gmail .com	255 769 800 704
		TOKUOIT	Planning Directorate		.com	800 704
5	EAC	Mr. Edward	Web Editor	EAC Secretariat	essekalo@eachq.org	255-767-1
5	Line	Ssekalo	Web Editor	En le Beeretaniat	essekaro e caerq.org	91076
6	EAC	Ms. Maryam Killo	Secretary	EAC Secretariat	mkillo@eachq.org	255 272
		5	,		1.0	504253
7	EAC	Amb. Dr. Richard	Secretary General	East Africa	rsezibera@eachq.org	255 27
		Sezibera		Community		2504253
8	EAC	Mr. Jean Claude	Deputy Secretary	East Africa	jnsengiyumva@eachq.	255 27
		Nsengiyumva	General	Community	org	2504253
9	EAC	Mr. Anthony L.	Principal Legal	East Africa	kafumbe@eachq.org	255 27
		Kafumbe	Officer	Community		2504253
10	JICA	Mr. Takao	Regional Project	JICA Kenya Office	nakamura.takao@jica.	254 20
	TEC.	Nakamura	Formulation Advisor		go.jp	2724121
11	JICA	Mr. James Kariuki	Grant Aid Consultant	JICA Kenya Office	JamesWairuri.KY@	254 20
10	17	Wairuri	(Infrastructure)		jica.go.jp	2724121
12	Kenya	Mr. Maurice Otieno Ndeda	Chief Supt. Engineer (Roads)	Ministry of Roads	ndeda.maurice@yahoo.	254 722 291497
13	Kenya	Mr. Alfred Kitolo	Director	Ministry of East	com akmulwa@yahoo.co.uk	291497
15	Kellya	MI. Alled Kitolo	Director	Africa Community	akiliulwa@yall00.c0.uk	234 20 2211614
14	Kenya	Jane Njeru	Chief Executive	Kenya Transport	jane@kta.co.ke	254 41
14	Renya	Julie Hjeru	Officer	Association	June @ Rtu.eo.Re	2311958
15	Kenya	Ms. Norah B.A.	Head of Legal and	Kenya National	nbodingo@yahoo.co.	254 722
		Ooingo-Kajwang	Corporate Affairs	Highway Authority	uk	795 123
16	Kenya	Mr. Hudson	Manager (Planning &	Kenya Roads	hwkihumba@krb.go.ke	254 20
	_	Kihumba Wanguhu	Programming)	Board	_	2722865/6
17	Kenya	Mr. Kungu Ndungu	Manager - Axle Load	Kenya National	kndungu04@gmail.	254 722
			Control	Highway Authority	com;	871 998
					k.ndungu@kenha.co.ke	
18	Kenya	Mr. Abdi	Director	Motor Vehicle	abdimohammed2002@	254 722
10	77	Mohammed	D' ' 10 '	Inspection	gmail.com	421141
19	Kenya	Mr. Michael	Principal Engineer	Ministry of	michaelmuchiri@	254 733
20	Kenya	Muchiri Githua Mr. Jered Makori	Senior Engineer	Transport Kenya National	yahoo.com morurij@gmail.com	798 914 254 702
20	Kellya	WII. Jeleu Włakoli	Senior Engineer	Highway Authority	morunj@gman.com	197162
21	Kenya	Ms. Irene	Senior Assistant	Ministry of East	nambuya2005@yahoo.	254 721
21	Kenya	Nambuye Musebe	Director	Africa Community	com	358653
22	Kenya	Ms. Grace Maina	Programs Officer	Kenya Transport	gmaina@kta.co.ke	254 734
	ilonyu	inisi oravo intalla	riograms o meet	Association	ginania e naroonto	619494
23	Kenya	Ms. Christine	Member Service	Kenya Shippers	christine@kenyashippe	254 20
-		Munywe	Officer	Council	rs.org	3745456
24	Kenya	Mr. Tom Ogalo	Chief Superintending	Ministry of		254 20
		-	Engineer	Transport		2729200
25	Kenya	Mr. David S. O.	Permanent Secretary	Ministry of EAC		
		Nalo				
26	Kenya	Mr. Philip Kemboi	Administrative	Ministry of EAC	pkemboi@gmail.com	254 722
			Assistant			696568
27	Kenya	Mr. Joseph Kamuto	Principal Information	Ministry of EAC	jkamuto@meac.go.ke	254 722
			Officer			746925
28	Kenya	Ms. Rehema A.	Protocol Officer	Ministry of EAC	kiptoim@yahoo.com	254 722
20	17	Muge Chemas	0.00 - 1			385272
29	Kenya	Mr. Kennedy E.	Official	Ministry of EAC	kennedynjagi@yahoo.	254 725
20	V	Njagi Ma Samara Mara		Minister CEAC	com	741412
30	Kenya	Mr. Samson Muo	S.S.S.	Ministry of EAC	muosamson@yahoo.	254 724
	1				com	328287

No.	Country/ Category	Name	Position	Organization	Email	Telephone
31	Kenya	Mr. Eric Munyao	Official	Ministry of EAC	emunyao@gmail.com	254 724 925914
32	Uganda	Mr. Rauben	Foreign Service	Ministry of Foreign	contactr.byereta@	256 788
	e	Byereta	Officer	Affairs	gmail.com	093106
33	Uganda	Mr. Balisiba	Managing Director	Uganda Transport	lugwanal@utlonline.	256 752
		Lawrence		Agencies Ltd	co.ug	744477
34	Uganda	Lugwana-Kaggwa Mr. Kareba Charles	Chairman	Uganda Freight	info@kargoint.com	256 414
	ogundu			Forwarders Association		344677/8
35	Uganda	Mr. Denis Sabiiti	Asst. Commissioner	Ministry of Works and Transport	dsabiiti@hotmail.com	256 772 677460
36	Uganda	Mr. Ben Ssebbugga-Kimeze	Director operations	Uganda National Roads Authority	ssebbugga.kimeze@ unra.go.ug	256 772 477042
37	Uganda	Mr. Atama Gabriel	Principal	Ministry of East	gatama@meaca.go.ug	256 752
		Richard	Infrastructure Officer	African		637880
38	Uganda	Mr.Moses Ogwal	Director of Policy	Community Affairs Private Sector	mogwal@psfuganda.	256 772
50	Oganda	WILWIGSES Ogwar	Advocacy	Foundation Uganda	org.ug	980184
39	Uganda	Mr. Oule David	Acting Principal	Ministry of Trade	oepyanu@mtti.go.ug	256 772
	-	Epyanu	Commercial Officer	& Industry		327958
40	Uganda	Ms. Ityang Harriet	Senior State Attorney	Ministry of Justice & Constitutional	iharriet@hotmail.com	256 712 556677
41	Uganda	Mr. Namugera	Road Maintenance	Affairs Uganda Road Fund	rnamugera@roadfund.	256 414
	0 gundu	Ronald	Engineer	S guilde reduct i und	ug	257072
42	Rwanda	Mr. Garuka	Zonal Maintenance	Rwanda Transport	garudi04@yahoo.fr	250 788
		Dieudonne	Engineer	Development Agency		425153
43	Rwanda	Mr. Murenzi	Secretary General	ACPLRWA (PSF)	davselus@yahoo.com	250 788
44	Rwanda	Theodore Mr. Ndarubogoye	Vice Chair Person	Rwanda Transport	abdulndaru@hotmail.	300393 250 788
44	Kwaliua	Abdul	vice Chair Ferson	Association	com	301110
45	Rwanda	Mr. Bitwayiki	Managing Director	MATARE SARL	abitwayiki@yahoo.	250 788
		André			com	302388
46	Rwanda	Mr. Twagirumukiza Benoit	Secretary Executive	ATAR	twabenoi@yahoo.fr	250 788 356395
47	Rwanda	Mr. Munyemana	Driver	Petrocom	truckersrwanda@yahoo	250 788
		Theoneste			.co.uk	740038
48	Rwanda	Mr. Nishiminimana	President of Rwanda	ACPLRWA (PSF)	mumvano@yahoo.fr	250 788
		Emmanuel	Long Distance Truckers Union			532269
49	Rwanda	Mr. Hagenimana	Transport Engineer	RTDA -	hagenza@gmail.com	250 782
50	Tanzania	Innocent Mr. Maden	Director	MININFRA Ministry of Works	mkipande@ymail.com	369174 255 22
50	1 anzania	KIPANDE	Director	winnsu'y or works	mkipande@yman.com	2121604
51	Tanzania	Mr. Thomas L.	Director of	TANROADS	thomasmosso@yahoo.	255 767
50	T '	Mosso Dr. Darthalaman	Maintenance	Maint CEAC	co.uk	695460
52	Tanzania	Dr. Bartholomew Rufunjo	Principal Economic Infrastructure Officer	Ministry of EAC	dr.bbrufunjob@gmail. com	255 787 809285
53	Tanzania	Mr. Japfet	Maintenance	Ministry of	debho2001@yahoo.	255 773
00	1	Malambi	Engineer	Infrastructure and Communication,	com	193877
51	Terrer	Ma Vic	Davions1 M	Zanzibar Wajahta and	hamidukt-@1	255 754
54	Tanzania	Mr. Khamis K Hamidu	Regional Manager	Weights and Measures Agency	hamiduhk@yahoo.com	255 754 392833
55	Tanzania	Mr. David Swilla	Executive Councillor	Tanzania Freight	davswilla@yahoo.com	255 754
				Forwarders Association		635179
56	Tanzania	Mr. Zacharia Hans	Executive Committee	Tanzania Trucks	z.poppe@zhpoppe.co.	255 784
		Рорре	Member	Owners Association	tz; zhpoppe@safaricargo.	220303
		Mr. Cyril Kimario	Standard Officer	TDC	co.tz cb_kimario@yahoo.co	255.22
- 7	T	I MIT I WELL KIMOTIO	Ntenderd ()theer	TBS	co kimario@vahoo.co	255 22
57 58	Tanzania Tanzania	Mr. Antony	Police Officer	Police Department	m masanzuantony@yaho	2450298 255 754

No.	Country/ Category	Name	Position	Organization	Email	Telephone
<u>59</u>	Tanzania	Mr. Habib J. S.	Acting Director	SUMATRA	hsuluo@hotmail.com	255 222
57	1 anzania	Suluo	Corporate Affairs/ coordinator EATTFP	JUMATRA	insuluo e notinan.com	197514
60	Tanzania	Mr. Aron Johnson	Acting Director Road	SUMATRA	aron.kisaka@sumatra.	255 222
		Kisaka	Transport Regulations		or.tz	197531
61	Tanzania	Mr. Fulgence Bube	Executive Committee	Tanzania Trucks	bube@superdoll-tz.	255 22
			Member	Owners Association	com	2860930
62	Burundi	Mr. Madirisha	Director of Internal	Ministry of Transport Public	willymadirisha@yahoo .fr	257 789
		Willy	Transport	Works and Equipment	.11	28800
63	Burundi	Ms. Yvonne	Judge	Ministry of Justice	uwimanyvonne@yahoo	257 79
		Uwimana			.fr	462140
64	Burundi	Mr. Ferdinand Nisubire	Advisor	Ministry of Trade, Industry, Posts and Tourism	ferdinandnisu@yahoo. fr	257 77776910
65	Burundi	Ms. Marie Jeanne Kamariza	Advisor	Ministry of EAC	kadette2@yahoo.fr	257 79 575758
66	Burundi	Mr. Gabriel Nahimana	Managing Director	Port of Bujumbura	gabi.nahimana@gmail. com	257 79 464 036
67	Burundi	Mr. Cyriaque Ndayishimiye	Delegate Traders	Federal Chamber of Trade & Industry of Burundi	cyrnda@yahoo.fr	257 79 927 447
68	Burundi	Mr. Mathieu Bizimana	Chairman	Burundi Freight & Forwarding Association	bizima_2000@yahoo. com	257 75 926 257 255 762
				1550010000		486 142
69	Burundi	Mr. Antoine Ntisigana	Managing Director	SODETRA	antisigana@yahoo.fr	257 22 225431
70	Burundi	Mr. Eric Ruracenyeka	Delegate	Burundi Bureau of Standards	ruraeric@yahoo.fr	257 78 849402
71	Others	Ms. Mapolao Mokoena	Secretariat	SADC	mmokoena@sadc.int	267 3951863
72	Others	Mr. Melchior Barantandikiye	Logistics Specialist	Central Corridor Transit Transport Facilitation Agency	ntandikior@yahoo.fr melchiorb@ centralcorridor-ttfa.org	255 764 278412
73	Others	Eng. Charles Habarugira Sabiiti	Acting Head of Program Infrastructure Development & Management	NCTTCA	csabiiti@ttcanc.org / csabiiti@yahoo.co.uk	254 716 864 608; 254 729 923 574
74	Others	Mr. Martin Musonda	Civil Engineer	COMESA	mmusonda@comesa. int	260 211 229725
75	Others	Mr. George	Communications	PMAESA	gsunguh@pmaesa.org	254 722
76	Others	Sunguh Ms. Sheesham Bala	Officer Director	Bank Consult	sheesham.sethi@	703971 254 720
76	Outers	Ms. Sheesham Bala Sethi	Director	Dank Consult	hotmail.com	254 720 627526
77	Others	Mr. John Mathenge	Regional Executive Office	Federation of East African Freight Forwarders Associations (FEAFFA)	mathenge@feaffa.com	254 722 990719
78	Others	Dr. Hassan M. Rajabu	Engineer	Bureau for Industrial Cooperation (BICO), University of Dar es Salaam	hmrajabu@udsm.ac.tz	255 754 265773
79	Others	Dr. Cornel K.Mtaki	Consultant	Bureau for Industrial Cooperation (BICO), University of Dar es Salaam	ckmtaki@udsm.ac.tz	255 754 370374
80	Other	Mr. David K.	Transit Advisor	USAID/	Dadolwa@	254
81	donor Media	Adolwa Mr. Rading Biko	Journalist	COMPETE	competeafrica.org bikogerr3@gmail.com	733601136 254 738
01	wiedła	Mr. Rading Biko Gerro	Journanst	KNA	onogen 5@gman.com	254 738 858740

No.	Country/ Category	Name	Position	Organization	Email	Telephone
82	Media	Ms. Eunice Kendi	Journalist	KNA	eunciekendi65@yahoo. com	254 714 791287
83	Media	Mr. Silvanus Ndemo Nyamora	Information Officer	KNA	snnyamora@yahoo.co m	254 722 392510
84	Media	Mr. John Macharia Kamau	Information Officer	KNA	jmhandi@gmail.com	254 720 666478
85	Media	Mr. Jonah Onyango	Journalist	KNA	jonahonyango@yahoo. com	254 724 715562
86	Media	Mr. Collins Omondi	Photo Journalist	Freelance Photo Journalist	comondi10@gmail. com	254 722 210520
87	Media	Mr. Denis Otieno	Reporter	Citizen TV	dotieno@royalmedia. co.ke	254 726 623990
88	Media	Mr. Nelson Mzee	Reporter	Baraka FM	nelsonmzee@gmail. com	254 712 548061
89	Media	Mr. Luke Anami	Business Writer	Standard Media Group	anami@standardmedia. co.ke	254 722 819960
90	Media	Mr. Ronald Njoroge	Reporter		ceafa1@yahoo.com	
91	Study team	Mr. Yuichiro Motomura	Team Leader	JICA Study Team	motomura@padeco.co. jp	81 3 5812 1091
92	Study team	Mr. Bruce Winston	Legal Expert	JICA Study Team	bwinston@padeco.co.jp	81 3 5812 1091
93	Study team	Mr. Michael I. Pinard	Weighbridge Expert	JICA Study Team	mipinard@global.bw	267 713 11629
94	Study team	Mr. Barney M W Curtis	Consensus Building Expert	JICA Study Team	fesarta@iafrica.com	27 83 386 8202

M.5 List of Participants, Extraordinary Task Force Meeting on 29–30 June 2011

	BURUNDI DELEGATION
1.	Mr. Willy Madirisha
	Director of Internal Transport
	Ministry of Transport Public Works and Equipment
	Financial Building, 6 th Floor office
	Bujumbura, Burundi
	Tel: +257 22241593
	Fax: +257 22241593
	E-mail:willymadirisha@yahoo.fr
2.	Mr. Buharurwa Bornaventure
	Director in Charge of Pacification
	Ministry of Public Security
	Bujumbura Burundi
	Tel: +257 22 252519
	Mobile: +257 78 650 662
	E-mail: bbharurwa@yahoo.fr
3.	Mr. Ferdimana Nisubire
	Director of Trade, Industry Tourism & Post
	P O Box 492
	Bujumbura, Burundi
	Tel: +257 22227257 Mobile: +257 77776910
4.	E-mail: ferdinandnisu@yahoo.fr Mr. Edouard Nyandwi
4.	Road Transport Adviser
	Ministry of Transport and Public Works
	Bujumbura, Burundi
	Tel: +257 77777197
	E-mail:nyandwiedouard@yahoo.fr
5.	Mr. Serge Sindimwo
	Chef de la cellule Cooperation
	Office des Routes
	Bujumbura, Burundi
	Tel: +257 2222940
	Mobile: +257 77733541/79818612
	E-mail:shilaires@yahoo.fr
6.	Mr. Eric Ruracenyeka
	Burundi Bureau of Standards
	Boulevard de la Tanzanine
	Bujumbura, Burundi
	Tel: +257 78849402
	Mobile: +257 78 849402
	E-mail:ruroeric@yahoo.fr
7.	Mr. Marcel Niyonzima
	Delegate of International Transport
	Bujumbura, Burundi
	Tel: +257 22241593
	Mobile: +257 778802106
	E-mail: marcel76@yahoo.fr
8.	Mr. Claver Ntasehera
	Economic Advisor
	Ministry of EAC Affairs
	Bujumbura, Burundi
	Tel: +257 79416500
	E-mail:ntasehaclaver@yahoo.fr

9.	Mr. Pacelli Sindaruhuka
	Communications Officer
	National Legislative Assembly
	Bujumbura, Burundi
	Tel: +257 78933631
	Mobile: +257 79933631
	E-mail:sindpa@yahoo.fr
10.	Mr. Antoine Ntisigana
	President
	CFCIB (CS Transport)
	P O Box2096
	Bujumbura Burundi
	Tel: +257 225431 Fax: +257 22215840
11.	E-mail: antisigana@yahoo.fr Mr. Thaddee Ntahondi
11.	Press and Communication Advisor
	Ministry of EAC Affairs
	Bujumbura, Burundi
	Mobile: +257 79903524
	Tel: +257 12259715
	E-mail:ntahothadee@yahoo.fr
	UGANDA DELEGATION
12.	Mr. Denis Sabiiti
	Assistant Commissioner
	Ministry of Works & Transport
	P O Box 10
	Entebbe Uganda
	Tel: +256 772 677 460
	Email: dsabiiti@hotmail.com
13.	Mr. Bazil Mugisha
	Commissioner, Traffic & Road Safety
	Uganda Polcie
	P O Box 7022
	Kampala, Uganda
	Tel: +256 712 767710
	Fax: +256 414 251 300
1.4	E-mail: bazilmugisha@yahoo.com
14.	Mr. Oule David Epyanu
	Acting. Principal Commercial Officer Ministry of Trade, Industry and Co-operation
	P O Box 7103
	Kampala, Uganda
	Tel: +256 772 327 958
	E-mail: oepyanu@mtti.go.ug/ oule.epyanu@gmail.com
15.	Ms. Susan Nakabuye Wabbi
	State Attorney
	Ministry of Justice & Constitutional Affairs
	Queens Chambers, Plot 4 Parliament Avenue
	P O Box 7183
	Kampala, Uganda
	Tel: +256 414 234 646
	Mobile: + 256 712 805 805
	E-mail: susannakabuye@yahoo.co.uk
16.	Mr. Ben Ssebbugga Kimeze
	Director of Operations
	Uganda National Road Authority
	Plot 5 Loudel Road Nakasero
	P O Box 28487
	Kampala, Uganda
	Tel: +256 772477042
	Mobile: +256 772 477 042
	E-mail: ssebbugga.kimeze@unra.go.ug

17.	Mr. Lawrence Lugwana Kaggwa
17.	Managing Director
	Uganda Transport Agencies Ltd (UTAL)
	Also representing UCTOA
	P O Box 1825
	Kampala, Uganda
	Tel: +256 414 4271175
	Mobile: +256 752 744477
	E-mail: lugwanal@uttouline.co.ug/
	E-mail: lugwana.lawrence@gmail.com
10	
18.	Mr. George Lwevoola
	Principal Officer ICT
	Ministry of EAC Affairs
	P O Box 7343
	Kampala, Uganda
	Tel: +256 776 744645
	Fax: +256 414 348171
	E-mail: glwevoola@meaca.go.ug
	RWANDA DELEGATION
19.	Mr. Benoit Twagirumukiza
17.	Secretary General
	ATAR
	Kigali, Rwanda
	Tel: +250 788356395
	E-mail: twabenoi@yahoo.fr
20.	Mr. Emmanuel Butera
	Commissioner for OPNS & Public Order
	Rwanda National Police
	P O Box 6304
	Kigali, Rwanda
	Tel: +250 788311201
	E-mail: emmybutera1@yahoo.com
21.	Mr. Samuel Mporanzi
21.	Head, Engineering Section
	Rwanda Bureau of Standards
	P O Box 7099
	Kicukiro - Centre
	Kigali, Rwanda
	Tel: +250 252 55 104027
	Mobile: +250 788 565977/728565977
	E-mail:mposam2000@yahoo.fr / Samuel.mporanzi@rbs.org.rw
22.	Eng. Dieudown Garuka
	Zonal Maintenance & Engineer
	Rwanda Transport Development Agency
	P O Box 6674
	Kigali, Rwanda
	Tel: +250 788425153
	E-mail: garudi@yahoo.fr
23.	Mr. Theodore Murenzi
23.	Secretary General
	ACPLRWA (PSF)
	P O Box 1095
	Kigali, Rwanda
	Tel: +250 788300393
	E-mail: davselus@yahoo.com; truckersrwanda@yahoo.co.uk
24.	Mr. Zephania Muhigi
	Head of Customs Operations Division
	Rwanda Revenue Authority – Customs Department
	P O Box 3987
	Kigali, Rwanda
	Tel: +250 788350686
	Fax: +250 378535
	E-mail: zephanie.muhigi@rra.gov.rw / muhikz2003@yahoo.com

25.	Mr. Stephen Ruzibiza
	State Attorney
	Attorney General's Chambers
	Ministry of Justice
	P O Box 160
	Kigali, Rwanda
	Tel: +250 788600897
	E-mail: sruzibizagood@yahoo.com
	KENYA DELEGATION
26.	Mr. Abdi Mohamed
20.	
	Director Material Indexed in
	Motor Vehicle Inspection
	P O Box 78822 00507
	Nairobi, Kenya
	Tel + 254 722 421 141
	E-mail: abdimohammed2002@gmail.com
27.	Eng. Maurice Otieno Ndeda
	Principal Supt. Engineer (Roads)
	Ministry of Roads
	P O Box 30260 - 00100
	Nairobi, Kenya
	Tel + 254 20 2723101 / 20 554030/ 0722 291 497
	E-mail: ndeda.maurice@yahoo.com
28.	Mr. Alfred M. Kitolo
	Director
	Ministry of East African Community
	P O Box 8846 - 00200
	Nairobi, Kenya
	E-mail: akmulwa@yahoo.co.uk
29.	Eng. Kungu Ndungu
2).	Manager, ALC
	Kenya National Highways Authority
	P O Box 49712 00100
	Nairobi, Kenya
	Tel: + 254 722871998
20	E-mail: k.ndungu@kenha.co.ke / kndungu04@gmail.com
30.	Eng. Jacob Z. Ruwa
	General Manager - Planning
	Kenya Roads Board
	P O Box 73718-00200
	Nairobi, Kenya
	Tel: + 254 20 27222865/8
	Fax: +254 20 2723161
	Mobile: +254 724 253279
	E-mail: jruwa@krb.go.ke
31.	Mr. Alex Mbuvi
	State Counsel
	The State Law Office
	P O Box 40112 00100
	Nairobi Kenya
	Tel: +254 20 2227461
	Mobile: +254 722 301 381
	E-mail: alex.mbuvi@kenya.go.ke
32.	Mr. Musa W. Meso
52.	Assistant Director Weights and Measures
	Weights and Measures Department
	P O Box 41071 00100
	Nairobi Kenya
	Mobile: +254 722 477 134
	E-mail: musa_meso@yahoo.com

33.	Mr. Eng. Tom Ogalo
	Chief Superintending Engineer
	Ministry of Transport
	P O Box 52692 00200 Nairabi Kawa
	Nairobi Kenya Tel: +254 722 847220
	E-mail: tomogalo@ymail.com
34.	Mr. Josphat Obwoge Bangi
54.	Mit Josphar Obwoge Bangi Metrology Officer
	Kenya Bureau of Standards
	P O Box 54974 00200
	Nairobi Kenya
	Tel: +254 722 830 965
	E-mail: bangij@kebs.org
35.	Mr. David Tonui
	Principal Metrology Officer
	Kenya Bureau of Standards
	P O Box 54974 00200
	Nairobi Kenya
	Tel: +254 716 225 229
	E-mailtonuida@kebs.org
	TANZANIA DELEGATION
36.	Mr. Fulgence Bube
	Executive Committee Member
	Tanzania Truck Owners Association
	P O Box 16541
	Dar es Salaam, Tanzania
	Tel: +255 222860930
	Fax: +255 222865412/3
	e-mail: bube@superdoll-tz.com
37.	Mr. Scanda Massalle
	Axle Load Controller
	Ministry of Works P O Box 9423
	Dar es Salaam
	Tel: +255 2121604
	Fax: +255 2121604
	Mobile: +255 787 267947
	e-mail: scanda5@yahoo.com
38.	Mr. Hamisi K. Hamidu
	Regional Manager
	Weights and Measures Agency
	P O Box 313
	Dar es Salaam
	Tel: +255 2203103
	Mobile: +255 754 392833
	E-mail: hamiduhk@yahoo.com
39.	Mr. Antony Masanzu
	ASP
	Police Department
	P O Box 1712
	Dar es Salaam Tel: +255 754 528 751
	E-mail: masanzuantony@yahoo.com
40.	Mr. Syvester A. Mwakitalu
40.	State Attorney
	Attorney General's Chambers
	P O Box 9050
	Dar es Salaam, Tanzania
	Tel: +255 222118184
	Fax: + 255 222113236
	Mobile: +255 713241090
	E-mail: mwakatalu2003@yahoo.com
	•

 41. Mr. Cyril Kimario Sandards Officer Tunzmia Bureau of Standards P O Box 9524 Dar es Salaam, Tanzania Tel: +255 222459298 Mobile:+255 784 869939 E-maitch_ kimario@yahoo.com 42. Eng. John Kiswaga Civil Engineer Ministry of Fast African Cooperation P O Box 9280 Dar es Salaam, Tanzania Tel: +255 22210488 Mobile: +255 784 674422 E-mait: Jiskwaga@meac.got2 E-mait: Jiskwaga@meac.got2 E-mait: Jiskwaga@meac.got2 E-mait: Jiskwaga@meac.got2 E-mait: Jiskwaga@meac.got2 Bernor Tanzania Tel: +255 721 674 674422 Bernor Tanzania Mobile: +255 784 674422 Do Box 11364 Dar es Salaam, Tanzania Mobile: +257 784 650115 E-mait: tenga_eliamin@yahoo.co.uk 44. Mr. Zacharia Hans Poppe Treasurer & Spokesman TATOA P O Box 9280 Dar es Salaam, Tanzania Tel: +255 784 650115 E-mait: tenga_eliamin@yahoo.co.uk 45. Mr. Takeo Nakamura Regional Projec Parmation Advisor JICA 45. Mr. Takeo Nakamura Regional Projec Parmation Advisor JICA (Engineer Parmation (Engineer East African Community Secretariat P.O. Box 1096, Arus		
 Standards Officer Tunzania Bureau of Standards P O Rox 9524 Dar es Salaam, Tunzania Tel: +255 22495298 Mobile:+255 784 869939 E-mailtob, kinanció@ yahoo.com 42. Eng. John Kiswaga Civil Engineer Ministry of East African Cooperation P O Box 9200 Dar es Salaam, Tunzania Tel: +255 222134654 Fax: + 255 222140654 Fax: + 255 222120488 Mobile: +255 784 674422 E-mail: Jiswaga@ meac.gotz 43. Eng. Tenga Eliamin L. Senior Engineer Weighbridge Operations TANROADS P O Box 11364 Dar es Salaam, Tanzania Mobile: +255 784 65415 Fax: 255 225124684 Hans Poppe Treasurer & Spokesman TATOA P O Box 11364 Dar es Salaam, Tanzania Mobile: +255 784 650115 E-mail: Liswaga@ meac.gotz JUCA 44. Mi: Takao Nakamura Regional Projege @ zhopoppe.co.tz JUCA 45. Mi: Takao Nakamura Regional Project Formation Advisor IICA kenya Office The Rahimutul Tower 10 Floor Upper Hill Road P O Box 50572 00200 Nairobi Kenya Tel: +254 70 272 4877 Fax: +254 70 272 4877 Fax: +255 27 24425378 Fax: +255 27 2504255 E-mail: nakamura takag@ jica.go.jp EAC SECRETARIAT 46. Mr. Philip Wambugu Director, Infrastructure East African Community Secretariat P. O. Box 1096, Arusha Tel: +255 27 2504255 	41.	Mr. Cyril Kimario
Tanzania Bureau of Standards P O Box 9524 Dar es Sulaam, Tanzania Tel: +255 222459298 Mobile:-255 784 869939 Mobile:-255 784 869939 E-mailt-bc kimario@yahoo.com 42. Eng. John Kiwaga Civil Engineer Ministry of East African Cooperation P O Rox 9280 Dar es Sulaam, Tanzania Tel: +255 221 34654 Fax: +255 222 120488 Mobile: +255 784 674422 E-mail: Jiskwaga@meac.go.tz E-mail: Jiskwaga@meac.go.tz E-mail: Jiskwaga@meac.go.tz Far, Tanzania Mobile: +255 784 67442 Dar es Sulaam, Tanzania Mobile: +255 784 650115 P O D Rox 11364 Dar es Sulaam, Tanzania Mobile: +255 784 650115 E-mail: tenga_eliamin@yahoo.co.uk 44. Mr. Zacharia Hans Poppe Treasurer & Spokesman TATOA P O D Rox 9280 Dar es Sulaam, Tanzania Tel: +255 784 20303 E-mail: tenga_eliamin@yahoo.co.uk 45. Mr. Takeo Nakamura Regional Project Formation Advisor JICA 45. Mr. Takeo Nakamura Regional Project Formation Advisor JICA 46. Mr. Philip Wambugu Direce		
P O Box 9524 Dar es Salaam, Tanzania Tel: +255 222459298 Mobile: +255 724 869939 E-mailzb kimario@yaho.com 42. Eng. John Kiswaga Civil Engineer Ministry of East African Cooperation P O Box 920 Dar es Salaam, Tanzania Tel: +255 221 36643 Fax: + 255 2221 36643 Fax: + 255 724 674422 E-mail: Jisiwag@meue: go.tz 43. Eng. Tenga Eliamin L. Senior Engineer Weightridge Operations TANROADS P O Box 11364 Dar es Salaam, Tanzania Mobile: +255 784 674422 E-mail: Jisiwag@meue: go.tz 44. Mc. Zacharia Hans Poppe Treasurer & Spokesman TATOA P O Box 9280 Dar es Salaam, Tanzania Tel: +255 784 20303 E-mail: zpoppe@.hpoppe.co.tz JICA 45. Mc. Takae Nakamura Regional Project Formation Advisor JICA Kenya Office The Rahimulul Tower 10 Floor Upper Hill Road P O Box 50572 00200 Nairobi Kenya Tel: +254 701 396 528 E-mail: rakamura takag@jica.go.jp EAC SECRETARIAT 46. Mr. Philip Wambugu Director, Infrastructure East African Community Scretariat P. O. Box 1096, Arusha Tel: +255 725 204255 E-mail: wambugu@eachog.org JICA Kenya Office Tal: +255 72 504255 E-mail: wambugu@eachog.org JICA Sing Farail: +255 72 504255 JICA Kenya Office Tal: +255 72 504255 JICA Kenya Office JICA Kenya		
Dar es Salaam, Tarzania Tel: +255 222459298 Mobile:+255 784 869939 E-mailt/cb kimario@yahoo.com 42. Eng. John Kiswaga Civil Engineer Ministry of East African Cooperation P O Box 9280 Dar es Salaam, Tanzania Tel: +255 222134654 Fax: + 255 222134654 Fax: + 255 222120488 Mobile: +255 784 674422 E-mail: Jikiswaga@meac.go.tz 43. Eng. Tenga Elamin L. Senior Engineer Weighbridge Operations TANROADS P O Box 11364 Dar es Salaam, Tanzania Mobile: +255 784 650115 E-mail: tenga_elamin@yahoo.co.uk 44. Mr. Zacharia Hans Poppe Treasurer & Spokesman TATOA P O Box 9280 Dar es Salaam, Tanzania Tel: +255 784 20303 E-mail: tenga_elamin@yahoo.co.uk 45. Mr. Takeo Nakamura Regional Project Formation Advisor JICA 45. Mr. Takeo Nakamura Regional Project Formation Advisor JICA Contained Project Formation Advisor JICA Contained Project Formation Advisor JICA Contained Project Formation Advisor JICA Contained Project Formation Advisor JICA PO Box 9280 Narobi Kenya Tel: +254 20 272 4877 Fax: +254 20 272 0200 Nairobi Kenya Tel: +254 70 396 528 E-mail: konya Bjica.gjip EAC SECRETARIAT 46. Mr. Philip Wambugu Director, Infrastructure East African Community Sceretariat P. O. Box 1057 200200 Mobile: +254 702 528 E-mail: kanbugu@eachp.org East African Community Sceretariat P. O. Box 1096 Arusha Tel: +255 72 204255		
 Tel: +255 222459298 Mobile:+255 784 869939 E-mailteb_kimario@yahoo.com 42. Eng. John Kiswaga Civil Engineer Ministry of East African Cooperation P O Box 9280 Dar es Salaam, Tanzania Tel: +255 222134654 Fax: + 255 222134654 Fax: + 255 222134654 Fax: + 255 22120488 Mobile: +255 784 674422 E-mail: Jikiwaga@meac.gotz 43. Eng. Tenga Elianin L. Senior Engineer Weighbridge Operations TANROADS P O Box 11364 Dar es Salaam, Tanzania Mobile: +255 784 650115 E-mail: tenga. elianin@yahoo.co.uk 44. Mr. Tackarfa Hans Poppe Treasurer & Spokesnan TATOA P O Box 9280 Dar es Salaam, Tanzania Tel: +255 784 220303 E-mail: zpoppe@rhopope.co.tz JICA 45. Mr. Takeo Nakamura Regional Project Formation Advisor JICA 46. Mr. Takeo Nakamura Regional Project Formation Advisor JICA Surget Formation Advisor JICA PO Box 50572 00200 Nairobi Kenya Tel: +254 20 272 4877 Fax: +254 20 272 4877 Fax: +254 701 396 528 E-mail: ranzamura takaq@jica.ac.jp EAC SECRETARIAT 46. Mr. Philip Wumbugu Director, Infrastructure East African Community Sceretariat P. O. Box 1096, Arusha Tel: +255 72 504255 		
Mobile:-255 784 869939 E-mailtab_kimario@yahoo.com 42. Eng. John Kiswaga Civil Engineer Ministry of East African Cooperation P O Box 9280 Dar es Salaam, Tanzania Tel: +255 222134654 Fax: +255 222120488 Mobile: +255 784 674422 E-mail: Jisiwaga@meac.go.tz 43. Eng. Tenga Eliminh L. Senior Engineer Weighbridge Operations TANROADS P O Box 11364 Dar es Salaam, Tanzania Mobile: +255 784 650115 E-mail: tenga clannin@ yahoo.co.uk 44. Mr. Zacharia Hans Poppe Treasurer & Spokesman TATOA P O Box 9280 Dar es Salaam, Tanzania Tel: +255 784 20003 E-mail: zopoge@Apoppe.co.tz JICA 45. Mr. Takeo Nakamura Regional Project Formation Advisor JICA Acong Office The Rahimutulla Tower 10 Floor Upper Hill Road P O Box 5027 00200 Nairobi Kenya Tei: +254 20 272 4877 Fax: +254 20 272 4877 Fax: +254 20 272 4877 Fax: +254 20 272 4877 Fax: +254 20 272 4877 Fax: +254 20 272 4877 Fax: +254 20 1396 528 E-mail: zakamurataka@@		
 E-mailtob_kimatio@yahoo.com 42. Eng. John Kiswaga Civil Engineer Ministry of East African Cooperation P O Box 9280 Dar es Salaam, Tanzania Tei: +255 222134654 Fax: + 255 222120488 Mobile: +235 784 674422 E-mail: Jistwaga@meac.go.tz 43. Eng. Tenga Eliamin L. Senior Engineer Weighbridge Operations TANROADS P O Box 11564 Dar es Salaam, Tanzania Mobile: -255 784 650115 E-mail: Listwaga@meac.go.tz 44. Mr. Zacharia Hans Poppe Treasurer & Spokesman TANROA P O Box 280 Dar es Salaam, Tanzania TAONA P O Box 280 Dar es Salaam, Tanzania TATOA P O Box 280 Dar es Salaam, Tanzania TCA 45. Mr. Takeo Nakamura Regional Project Formation Advisor JJCA Kenya Office The Rahimutula Tower 10 Floor Upper Hill Road P O Box 50572 00200 Nairobi Kenya Tei: +254 20 2920190 Mobile: +254 701 396 528 E-mail: nakamura.taka@@jica.go.jp EAC SECRETARIAT 46. Mr. Philip Wambgu Director, Infrastructure East African Community Secretariat P. O. Box 1096, Arusha Tei: +255 72 250425378 E-mail: wambgu@@eacchq.og 47. Eng. Gratian Rutaserwa		
 42. Eng. John Kiswaga Civil Engineer Ministry of East African Cooperation P O Box 9280 Dar es Salaam, Tanzania Tel: +255 222120488 Mobile: +255 784 674422 E-mail: Jkiswaga@meac.go.tz 43. Eng. Tenga Elimin L. Senior Engineer Weighbridge Operations TANROADS P O Box 11364 Dar es Salaam, Tanzania Mobile: +255 784 650115 E-mail: tenga_eliamin@yahoo.co.uk 44. Mr. Zacharia Hans Poppe Treasurer & Spokesman TANDA P O Box 9280 Dar es Salaam, Tanzania Mobile: +255 784 450115 E-mail: tenga_eliamin@yahoo.co.uk 44. Mr. Zacharia Hans Poppe Treasurer & Spokesman TATOA P O Box 9280 Dar es Salaam, Tanzania Tatro A P O Box 9280 Dar es Salaam, Tanzania Tel: +255 784 220303 E-mail: r.poppe@/hpoppe.co.tz JICA 45. Mr. Takeo Nakamura Regional Projeet Formation Advisor JICA Kenya Office The Rahimutula Tower 10 Floor Upper Hill Road P O Box 50572 00200 Nairobi Kenya Tel: +254 20 272 4877 Fax: +254 20 2920190 Mobile: -255 77 200203 E-mail: nakamurataka@@jica.go.jp E AC SECERT RIAT 46. Mr. Philip Wambugu Director, Infrastructure East African Community Sceretariat P. O. Box 1096, Arusha Tel: + 255 27 2504255 E-mail: wambug@@each.org 47. Eng. Gratian Rutaserwa Senior Materials/Pavement Engineer East African Community Sceretariat P. O. Box 1096, Arusha Tel: + 255 27 2504255 E-mail: wambug@each.org 47. Eng. Gratian Rutaserwa Senior Materials/Pavement Engineer East African Community Sceretariat P. O. Box 1096, Arusha Tel: + 255 27 2504255 E-mail: wambug@each.org 47. Eng. Gratian Rutaserva Senior Materials/Pavement Engineer East African Community Sceretariat P. O. Box 1096, Arusha Tel: + 255 27 2504255 		
Civil Engineer Ministry of East African Cooperation P O Box 9280 Dar ess Salaam, Tanzania Tel: +255 22124654 Fax: + 255 2212488 Mobile: +255 784 674422 E-mail: jkiswaga@meac.go.tz 43. Eng. Tenga Eliamin L Senior Engineer Weighbridge Operations TANROADS P O Box 11364 Dar es Salaam, Tanzania Mobile: +255 784 650115 E-mail: tenga_eliamin@yahoo.co.uk 44. Mr. Zacharia Hans Poppe Treasuer & Spokesman TATOA P O Box 9280 Dar es Salaam, Tanzania Tel: +255 784 420303 E-mail: zpoppe@zhpoppe.co.tz JICA 45. Mr. Takeo Nakamura Regional Project Formation Advisor JICA Kenya Office The Rahimutulla Tower 10 Floor Upper Hill Road P O Box 50572 00200 Nairobi Kenya Tel: +254 721 236 528 E-mail: nakamura takag@jica.go.jp EAC SECRETARIAT 46. Mr. Philip Wambugu Director, Infrastructure East African Community Secretariat P. O. Box 1096, Arusha Tel: +255 72 2504255	42	
Ministry of East African Cooperation PO Box 9280 Dar es Salaam, Tanzania Tel: +255 221214654 Fax: + 255 222120488 Mobile: +255 784 674422 E-mail: jkiswaga@meac.go.tz 43. Eng, Tenga Eliamin L. Senior Engineer Weighbridge Operations TANROADS P O Box 11364 Dar es Salaam, Tanzania Mobile: +255 784 650115 E-mail: tenga eliamin@vahoo.co.uk 44. Mr. Zacharia Hans Poppe Treasurer & Spokesman TATOA P O Box 9280 Dar es Salaam, Tanzania Tel: +255 784 20303 E-mail: tenga eliamin@vahoo.co.uk 44. Mr. Takeo Nakamura Regional Project Formation Advisor JICA 45. Mr. Takeo Nakamura Regional Project Formation Advisor JICA 45. Mr. Takeo Nakamura Regional Project Formation Advisor JICA 45. Po Box 50572 00200 Nobile: +254 20 272 4877	42.	
 P O Box 9280 Dar es Salaam, Tanzania Tei: +255 222134654 Fax: +255 222134654 Fax: +255 222134654 Fax: +255 7584 674422 E-mail: jkiswaga@meac.go.tz 43. Eng. Tenga Eliamin L. Senior Engineer Weighbridge Operations TANROADS P O Box 11364 Dar es Salaam, Tanzania Mobile: +255 784 650115 E-mail: tenga_eliamin@yahoo.co.uk 44. Mr. Zacharia Hans Poppe Treasurer & Spokesman TATOA P O Box 9280 Dar es Salaam, Tanzania Mobile: +255 784 650115 E-mail: tenga_eliamin@yahoo.co.uk 44. Mr. Zacharia Hans Poppe Treasurer & Spokesman TATOA P O Box 9280 Dar es Salaam, Tanzania Tel: +255 784 20303 E-mail: z.poppe@xlpoppe.co.tz JICA 45. Mr. Takeo Nakamura Regional Project Formation Advisor JICA Nr. Takeo Nakamura Regional Project Formation Advisor JICA Nr. Takeo Nakamura Regional Project Formation Advisor JICA 2020200 Nairobi Kenya Tel: +254 201 272 4877 Fax: +254 201 272 4877 Fax: +254 201 272 4877 Fax: +254 201 2920190 Mobile: +254 701 396 528 E-mail: nakamura takaq@jica.go.jp EAC SECRETARIAT 46. Mr. Philip Wambuga Director, Infrastructure East African Community Secretariat P. O. Box 1096, Arusha Tel: +255 72 504255 Email: wambugu@each.org 47. Eng. Gratian Rutaserwa Senior Materials/Pavement Engineer East African Community Secretariat P. O. Box 1096, Arusha Tel: + 255 72 2504255 		
Dare s Salaam, Tanzania Tel: +255 222120488 Mobile: +255 784 674422 E-mail: Jišiwaga@meac.go.tz 43. Eng. Tenga Eliamin L. Senior Engineer Weighbridge Operations TANROADS P O Box 11364 Dar es Salaam, Tanzania Mobile: +255 784 650115 E-mail: tenga_eliamin@vahoo.co.uk 44. Mr. Zacharia Hans Poppe Treasurer & Spokesman TATOA P O Box 9280 Dar es Salaam, Tanzania Tel: +255 784 220303 E-mail: z.poppe@alpoppe.co.tz JICA 45. Mr. Takeo Nakamura Regional Project Formation Advisor JICA Kenya Office The Rahimutulla Tower 10 Floor Upper Hill Road P O Box 50572 00200 Nairobi Kenya Tel: +254 20 272 4877 Fax: +254 20 272 4877 Fax: +254 20 272 4877 Fax: +254 20 272 4877 Fax: +254 701 396 528 E-mail: nakamuratakaq@jica.go.jp EAC SECCETARIAT 46. Mr. Philip Wambugu Director, Infrastructure East African Community Sceretariat P. O. Box 1096, Arusha Tel: +255 72 2504255 Email: wanhugu@eacho.org 47. Eng. Gratian Rutaserwa Senior Materials/Pavement Engineer East African Community Sceretariat P. O. Box 1096, Arusha Tel: +255 72 2504255		
 Tel: -255 222134654 Fax: + 255 7284 674422 E-mail: Jkiswaga@meac.go.tz 43. Eng. Tenga Eliamin L. Senior Engineer Weighbridge Operations TANROADS P O Box 11364 Dar es Salaam, Tanzania Mobile: +255 784 650115 E-mail: tenga_eliamin@yahoo.co.uk 44. Mr. Zacharia Hans Poppe Trasurer & Spokesman TATIOA P O Box 9280 Dar es Salaam, Tanzania TATIOA P O Box 9280 Dar es Salaam, Tanzania Tel: +255 784 220303 E-mail: z.poppe@zhpoppe.co.tz JICA 45. Mr. Takeo Nakamura Regional Project Formation Advisor JICA Kenya Office The Rahimutulla Tower 10 Floor Upper Hill Road P O Box 50572 00200 Nairobi Kenya Tel: +255 720 20201 Mobile: +254 701 396 528 E-mail: nakamura.takaq@jica.go.jp EAC SECRETARIAT 46. Mr. Philip Wambugu Director, Infrastructure East African Community Secretariat P. O. Box 1096, Arusha Tel: +255 72 2504253/8 Fax: +255 27 2504253/8 Fax: +255 27 2504253/8 Fax: +255 27 2504255 		
 Fax: + 255 222120488 Mobile: +255 784 674422 E-mail: Jikiwaga@meac.go.tz 43. Eng. Tenga Eliamin L. Senior Engineer Weighbridge Operations TANROADS P O Box 11364 Dar es Salaam, Tanzania Mobile: +255 784 650115 E-mail: tenga_eliamin@yahoo.co.uk 44. Mr. Zacharia Hans Poppe Treasurer & Spokesman TATOA P O Box 9280 Dar es Salaam, Tanzania Tel: +255 784 220303 E-mail: z.poppe@xhpoppe.co.tz JICA 45. Mr. Takeo Nakamura Regional Project Formation Advisor JICA Kenya Office The Rahimutulla Tower 10 Floor Upper Hill Road P O Box 50572 00200 Nairobi Kenya Tel: +254 701 396 528 E-mail: axamura.taka@jica.go.jp EAC SECRETARIAT 46. Mr. Philip Wambugu Director, Infrastructure East African Community Secretariat P. O. Box 1096, Arusha Tel: +255 27 2504255 		
Mobile: +255 784 674422 E-mail: jkiswaga@meac.go.tz 43. Eng. Tenga Eliamin L. Senior Engineer Weighbridge Operations TANROADS P O Box 11364 Dar es Salaam, Tanzania Mobile: +255 784 650115 E-mail: tenga_eliamin@yahoo.co.uk 44. 44. Mr. Zacharia Hans Poppe Treasurer & Spokesman TATOA P O Box 9280 Dar es Salaam, Tanzania TATOA P O Box 9280 Dar es Salaam, Tanzania Tel: +255 784 20203 E-mail: z.poppe@rhoppe.co.tz JICA 45. Mr. Takeo Nakamura Regional Project Formation Advisor JICA Kenya Office The Rahimutulla Tower 10 Floor Upper Hill Road P O Box 50572 00200 Nairobi Kenya Tel: +254 20 272 4877 Fax: +254 20 272 4877 Fax: +254 20 272 4877 Fax: +254 20 272 4877 Fax: +254 20 272 4877 Fax: +254 20 272 4877 Fax: +254 20 272 4970 Mobile: +254 701 396 528 E-mail: nakamura.taka@@ica.go.jp EAC SECRETARIAT 46. Mr. Philip Wambugu Director, Infrastructure East African Community Secretariat P. O		
E-mail: jkiswaga@meac.go.tz 43. Eng. Tenga Eliamin L Senior Engineer Weighbridge Operations TANROADS P O Box 11364 Dar es Salaam, Tanzania Mobile: +255 784 650115 E-mail: tenga_eliamin@yahoo.co.uk 44. Mr. Zacharia Hans Poppe Treasurer & Spokesman TATOA P O Box 9280 Dar es Salaam, Tanzania TE: +255 784 220303 E-mail: z.poppe@zhpoppe.co.tz IICA 45. Mr. Takeo Nakamura Regional Project Formation Advisor JICA Kenya Office The Rahimutulla Tower 10 Floor Upper Hill Road P O Box 50572 00200 Nairobi Kenya Teix: +255 72 82020 Nairobi Kenya Teix: +254 701 396 528 E-mail: nakumura.taka@jica.go.jp EAC SECRETARIAT 46. Mr. Philip Wanbugu Director, Infrastructure East African Community Secretariat P. O. Box 1096, Arusha Tel: +255 72 504255		
 43. Eng. Tenga Eliamin L. Senior Engineer Weighbridge Operations TANROADS P O Box 11364 Dar es Salaam, Tanzania Mobile: +255 784 650115 E-mail: tenga_eliamin@yahoo.co.uk 44. Mr. Zacharia Hans Poppe Treasurer & Spokesman TATOA P O Box 9280 Dar es Salaam, Tanzania Tel: +255 784 220303 E-mail: z.poppe@zhpoppe.co.tz JICA 45. Mr. Takeo Nakamura Regional Project Formation Advisor JICA Kenya Office The Rahimutulla Tower 10 Floor Upper Hill Road P O Box 50572 00200 Nariobi Kenya Tel: +254 701 396 528 E-mail: nakamura.takaq@jica.go.jp EAC SECRETARIAT 46. Mr. Philip Wambugu Director, Infrastructure East African Community Secretariat P. O. Box 1096, Arusha Tel: +255 27 2504253/8 Fax: +255 27 2504253/8 Fax: +255 27 2504253/8 Fax: +255 27 2504253/8 Fax: +255 27 2504255 		
Senior Engineer Weighbridge Operations TANROADS P O Box 11364 Dar es Salaam, Tanzania Mobile: +255 784 650115 E-mail: tenga_eliamin@yahoo.co.uk 44. Mr. Zacharia Hans Poppe Treasurer & Spokesman TATOA P O Box 9280 Dar es Salaam, Tanzania Tel: +255 784 220303 E-mail: z.poppe@zhpoppe.co.tz JICA MCA 45. Mr. Takeo Nakamura Regional Project Formation Advisor JICA Kenya Office The Rahimutulla Tower 10 Floor Upper Hill Road P O Box 5072 00200 Nairobi Kenya Te: +254 20 2920190 Mobile: +254 701 396 528 E-mail: nakamura taka@jica.go.jp EAC SECRETARIAT 46. Mr. Philip Wambugu Director, Infrastructure East African Community Secretariat P. O. Box 1096, Arusha Te: + 255 27 2504255 Email: nakarwara takagemeer East African Community Secretariat P. O. Box 1096, Arusha T		
 Weighbridge Operations TANROADS P O Box 11364 Dar es Salaam, Tanzania Mobile: +255 784 650115 E-mail: tenga_cliamin@yahoo.co.uk 44. Mr. Zacharia Hans Poppe Treasurer & Spokesman TATOA P O Box 9280 Dar es Salaam, Tanzania Tei: +255 784 220303 E-mail: z.poppe@zhpoppe.co.tz JICA 45. Mr. Takeo Nakamura Regional Project Formation Advisor JICA Kenya Office The Rahimutulla Tower 10 Floor Upper Hill Road P O Box 5072 00200 Nairobi Kenya Tei: +254 20 2920190 Mobile: +254 701 396 528 E-mail: nakamura takaq@jica.go.jp EAC SECRETARIAT 46. Mr. Philip Wambugu Director, Infrastructure East African Community Secretariat P. O. Box 1096, Arusha Tei: +255 27 2504253/8 Fax: +255 27 2504253/8 	43.	
TAÑROADS P O Box 11364 Dar es Salaam, Tanzania Mobile: +255 784 650115 E-mail: tenga_elianin@yahoo.co.uk 44. Mr. Zacharia Hans Poppe Treasurer & Spokesman TATOA P O Box 9280 Dar es Salaam, Tanzania Tel: +255 784 220303 E-mail: z.poppe@zhpoppe.co.tz JICA 45. Mr. Takeo Nakamura Regional Project Formation Advisor JICA Kenya Office The Rahimutulla Tower 10 Floor Upper Hill Road P O Box 50572 00200 Nairobi Kenya Tel: +254 20 272 4877 Fax: +254 20 2920190 Mobile: +254 701 396 528 E-mail: nakamura.takaq@jica.go.jp EAC SECRETARIAT 46. Mr. Philip Wambugu Director, Infrastructure East African Community Secretariat P. O. Box 1096, Arusha Tel: + 255 27 25042538 Email: wambugu@eachq.org 47. Eng. Gratian Rutaserwa Senior Materials/Pavement Engineer East African Community Secretariat		
 P O Box 11364 Dar es Salaam, Tanzania Mobile: +255 784 650115 E-mail: tenga_eliamin@yahoo.co.uk 44. Mr. Zacharia Hans Poppe Treasurer & Spokesman TATOA P O Box 9280 Dar es Salaam, Tanzania Tci: +255 784 220303 E-mail: z.poppe@zhpoppe.co.tz JICA 45. Mr. Takeo Nakamura Regional Project Formation Advisor JICA Kenya Office The Rahimutulla Tower 10 Floor Upper Hill Road P O Box 50572 00200 Nairobi Kenya Tci: +254 20 272 4877 Fax: +254 20 2920190 Mobile: +254 701 396 528 E-mail: nakamurataka@jica.go.jp EAC SECRETARIAT 46. Mr. Philip Wambugu Director, Infrastructure East African Community Secretariat P. O. Box 1096, Arusha Tei: +255 7 2504253/8 Fax: +255 27 2504253/8 Fax: +255 27 2504255 Email: wambugu@eachq.org 47. Eng. Gratian Rutaserwa Senior Materials/Pavement Engineer East African Community Secretariat P. O. Box 1096, Arusha Tei: +255 27 2504253/8 Fax: +255 27 2504255 Email: wambugu@eachq.org 47. Eng. Gratian Rutaserwa Senior Materials/Pavement Engineer East African Community Secretariat P. O. Box 1096, Arusha Tei: +255 27 2504255 Email: wambugu@eachq.org 47. Eng. Gratian Rutaserwa Senior Materials/Pavement Engineer East African Community Secretariat P. O. Box 1096, Arusha Tei: +255 27 2504255 Email: wambugu@eachq.org 47. Eng. Gratian Rutaserwa Senior Materials/Pavement Engineer East African Community Secretariat P. O. Box 1096, Arusha Tei: +255 27 2504255 		Weighbridge Operations
Dar es Salaam, Tanzania Mobile: +255 784 650115 E-mail: tenga_eliamin@yahoo.co.uk 44. Mr. Zacharia Hans Poppe Treasurer & Spokesman TATOA P O Box 9280 Dar es Salaam, Tanzania Tel: +255 784 220303 E-mail: z.poppe@zhpoppe.co.tz JICA 45. Mr. Takeo Nakamura Regional Project Formation Advisor JICA Kenya Office The Rahimutulla Tower 10 Floor Upper Hill Road P O Box 50572 00200 Nariobi Kenya Tel: +254 20 272 4877 Fax: +254 20 2920190 Mobile: +254 701 396 528 E-mail: nakamura takaq@jica.go.jp EAC SECRETARIAT 46. Mr. Philip Wambugu Director, Infrastructure East African Community Secretariat P. O. Box 1096, Arusha Tel: +255 27 25042555 Email: wambugu@eachq.org 47. Eng. Gratian Rutaserwa Seniom Materials/Pavement Engineer East African Community Secretariat P. O. Box 1096, Arusha Tel: +255 27 25042555		
Mobile: +255 784 650115 E-mail: tenga_eliamin@yahoo.co.uk 44. Mr. Zacharia Hans Poppe Treasurer & Spokesman TATOA P O Box 9280 Dar es Salaam, Tanzania Tel: +255 784 220303 E-mail: z.poppe@zhpoppe.co.tz JICA 45. Mr. Takeo Nakamura Regional Project Formation Advisor JICA 45. Mr. Takeo Nakamura Regional Project Formation Advisor JICA 45. Mr. Takeo Nakamura Regional Project Formation Advisor JICA Kenya Office The Rahimutulla Tower 10 Floor Upper Hill Road P O Box 50572 00200 Nairobi Kenya Tel: +254 20 272 4877 Fax: +254 20 2920190 Mobile: +254 701 396 528 E-mail: nakamura takaq@jica.go.jp EAC SECRETARIAT 46. Mr. Philip Wambugu Director, Infrastructure East African Community Secretariat P. O. Box 1096, Arusha Tel: + 255 27 250425378 Fax:		
E-mail: tenga_eliamin@yahoo.co.uk 44. Mr. Zacharia Hans Poppe Treasurer & Spokesman TATOA P O Box 9280 Dar es Salaam, Tanzania Tel: +255 784 220303 E-mail: z_poppe@zhpoppe.co.tz JICA 45. Mr. Takeo Nakamura Regional Project Formation Advisor JICA Kenya Office The Rahimutulla Tower 10 Floor Upper Hill Road P O Box 50572 00200 Nairobi Kenya Tel: +254 20 272 4877 Fax: +254 20 272 4877 Fax: +254 20 272 4877 EAC SECRETARIAT 46. Mr. Philip Wambugu Director, Infrastructure East African Community Secretariat P. O. Box 1096, Arusha Tel: + 255 27 2504255 Email: wambugu@eachq.org 47. Eng. Gratian Rutaserwa Senior Materials/Pavement Engineer East African Community Secretariat P. O. Box 1096, Arusha Tel: + 255 27 250425378 Fax: +255 27 2504253 Fax: +255 27 2504253 Fax: +255 27 2504255 Email: wambugu@eachq.org 47. Eng. Gratian Rutaserwa Senior Materials/Pavement Engineer East African Community Secretariat P. O. Box 1096, Arusha Tel: + 255 27 2504255		Dar es Salaam, Tanzania
 44. Mr. Zacharia Hans Poppe Treasurer & Spokesman TATOA P O Box 9280 Dar es Salaam, Tanzania Tel: +255 784 220303 E-mail: z.poppe@zhpoppe.co.tz JICA 45. Mr. Takeo Nakamura Regional Project Formation Advisor JICA Kenya Office The Rahimutulla Tower 10 Floor Upper Hill Road P O Box 50572 00200 Nairobi Kenya Tel: +254 20 272 4877 Fax: +254 20 272 4877 Fax: +254 20 272 4877 Fax: +254 20 2920190 Mobile: +254 701 396 528 E-mail: nakamura.takaq@jica.go.jp EAC SECRETARIAT 46. Mr. Philip Wambugu Director, Infrastructure East African Community Secretariat P. O. Box 1096, Arusha Tel: + 255 27 25042538 Fax: +255 27 2504255 Email: wambugu@eachq.org 47. Eng. Gratian Rutaserwa Senior Materials/Pavement Engineer East African Community Secretariat P. O. Box 1096, Arusha Tel: + 255 27 25042538 Fax: +255 27 25042538 		Mobile: +255 784 650115
Treasurer & Spokesman TATOA P O Box 9280 Dar es Salaam, Tanzania Tel: +255 784 220303 E-mail: z.poppe@zhpoppe.co.tz JICA 45. Mr. Takeo Nakamura Regional Project Formation Advisor JICA 45. Mr. Takeo Nakamura Regional Project Formation Advisor JICA Kenya Office The Rahimutula Tower 10 Floor Upper Hill Road P O Box 50572 00200 Nairobi Kenya Tel: + 254 00 272 4877 Fax: + 254 20 220190 Mobile: + 254 701 396 528 E-mail: nakamura.takaq@jica.go.jp EAC SECRETARIAT 46. Mr. Philip Wambugu Director, Infrastructure East African Community Secretariat P. O. Box 1096, Arusha Tel: + 255 27 2504255 Email: wambugu@eachq.org 47. Eng. Gratian Rutaserwa Senior Materials/Pavement Engineer East African Community Secretariat P. O. Box 1096, Arusha Tel: + 255 27 2504253/8 Fax: +255 27 2		
Treasurer & Spokesman TATOA P O Box 9280 Dar es Salaam, Tanzania Tel: +255 784 220303 E-mail: z.poppe@zhpoppe.co.tz JICA 45. Mr. Takeo Nakamura Regional Project Formation Advisor JICA 45. Mr. Takeo Nakamura Regional Project Formation Advisor JICA Kenya Office The Rahimutula Tower 10 Floor Upper Hill Road P O Box 50572 00200 Nairobi Kenya Tel: + 254 00 272 4877 Fax: + 254 20 220190 Mobile: + 254 701 396 528 E-mail: nakamura.takaq@jica.go.jp EAC SECRETARIAT 46. Mr. Philip Wambugu Director, Infrastructure East African Community Secretariat P. O. Box 1096, Arusha Tel: + 255 27 2504255 Email: wambugu@eachq.org 47. Eng. Gratian Rutaserwa Senior Materials/Pavement Engineer East African Community Secretariat P. O. Box 1096, Arusha Tel: + 255 27 2504253/8 Fax: +255 27 2	44.	Mr. Zacharia Hans Poppe
P O Box 9280 Dar es Salaam, Tanzania Tel: +255 784 220303 E-mail: z,poppe@zhpoppe.co.tz JICA 45. Mr. Takeo Nakamura Regional Project Formation Advisor JICA 45. Mr. Takeo Nakamura Regional Project Formation Advisor JICA Kenya Office The Rahimutulla Tower 10 Floor Upper Hill Road P O Box 50572 00200 Nairobi Kenya Tel: +254 20 272 4877 Fax: +254 20 2920190 Mobile: +254 701 396 528 E-mail: nakamura.takaq@jica.go.jp EAC SECRETARIAT 46. Mr. Philip Wambugu Director, Infrastructure East African Community Secretariat P. O. Box 1096, Arusha Tel: + 255 27 2504253/8 Fax: +255 27 2504255 Email: wambugu@eachq.org 47. Eng. Gratian Rutaserwa Senior Materials/Pavement Engineer East African Community Secretariat P. O. Box 1096, Arusha Tel: + 255 27 2504253/8 Fax: +255 27 2504253/8 Fax: +255 27 2504253/		
Dar es Salaam, Tanzania Tel: +255 784 220303 E-mail: z.poppe@zhpoppe.co.tz JICA 45. Mr. Takeo Nakamura Regional Project Formation Advisor JICA Kenya Office The Rahimutulla Tower 10 Floor Upper Hill Road P O Box 50572 00200 Nairobi Kenya Tel: +254 20 272 4877 Fax: +254 20 272 4877 Fax: +254 20 2920190 Mobile: +254 701 396 528 E-mail: nakamura.takaq@jica.go.jp EAC SECRETARIAT 46. Mr. Philip Wambugu Director, Infrastructure East African Community Secretariat P. O. Box 1096, Arusha Tel: + 255 27 2504255 Email: wambugu@eachq.org 47. Eng. Gratian Rutaserwa Senior Materials/Pavement Engineer East African Community Secretariat P. O. Box 1096, Arusha Tel: + 255 27 2504255		TATOA
Tel: +255 784 220303 E-mail: z.poppe@zhpoppe.co.tz JICA 45. Mr. Takeo Nakamura Regional Project Formation Advisor JICA Kenya Office The Rahimutulla Tower 10 Floor Upper Hill Road P O Box 50572 00200 Nairobi Kenya Tel: +254 20 272 4877 Fax: +254 20 2920190 Mobile: +254 701 396 528 E-mail: nakamura.takaq@jica.go.jp EAC SECRETARIAT 46. Mr. Philip Wambugu Director, Infrastructure East African Community Secretariat P. O. Box 1096, Arusha Tel: + 255 27 2504255 Email: wambugu@eachq.org 47. Eng. Gratian Rutaserwa Senior Materials/Pavement Engineer East African Community Secretariat P. O. Box 1096, Arusha Tel: + 255 27 2504255 Email: wambugu@eachq.org 47. Eng. Gratian Rutaserwa Senior Materials/Pavement Engineer East African Community Secretariat P. O. Box 1096, Arusha Tel: + 255 27 2504255		P O Box 9280
E-mail: z.poppe@zhpoppe.co.tz JICA 45. Mr. Takeo Nakamura Regional Project Formation Advisor JICA Kenya Office The Rahimutulla Tower 10 Floor Upper Hill Road P O Box 50572 00200 Nairobi Kenya Tel: +254 20 272 4877 Fax: +254 20 272 4877 Fax: +254 20 2920190 Mobile: +254 701 396 528 E-mail: nakamura.takaq@jica.go.jp EAC SECRETARIAT 46. Mr. Philip Wambugu Director, Infrastructure East African Community Secretariat P. O. Box 1096, Arusha Tel: + 255 27 2504255/8 Fax: +255 27 2504255 47. Eng. Gratian Rutaserwa Senior Materials/Pavement Engineer East African Community Secretariat P. O. Box 1096, Arusha Tel: + 255 27 2504253/8 Fax: +255 27 2504253/8 Fax: +255 27 2504253/8 Fax: +255 27 2504253/8 Fax: +255 27 2504255		Dar es Salaam, Tanzania
JICA 45. Mr. Takeo Nakamura Regional Project Formation Advisor JICA Kenya Office The Rahimutulla Tower 10 Floor Upper Hill Road P O Box 50572 00200 Nairobi Kenya Tel: +254 20 272 4877 Fax: +254 20 2920190 Mobile: +254 701 396 528 E-mail: nakamura.takaq@jica.go.jp EAC SECRETARIAT 46. Mr. Philip Wambugu Director, Infrastructure East African Community Secretariat P. O. Box 1096, Arusha Tel: + 255 27 2504255 Email: wambugu@eachq.org 47. Eng. Gratian Rutaserwa Senior Materials/Pavement Engineer East African Community Secretariat P. O. Box 1096, Arusha Tel: + 255 27 2504253/8 Fax: +255 27 2504255		Tel: +255 784 220303
JICA 45. Mr. Takeo Nakamura Regional Project Formation Advisor JICA Kenya Office The Rahimutulla Tower 10 Floor Upper Hill Road P O Box 50572 00200 Nairobi Kenya Tel: +254 20 272 4877 Fax: +254 20 2920190 Mobile: +254 701 396 528 E-mail: nakamura.takaq@jica.go.jp EAC SECRETARIAT 46. Mr. Philip Wambugu Director, Infrastructure East African Community Secretariat P. O. Box 1096, Arusha Tel: + 255 27 2504255 Email: wambugu@eachq.org 47. Eng. Gratian Rutaserwa Senior Materials/Pavement Engineer East African Community Secretariat P. O. Box 1096, Arusha Tel: + 255 27 2504253/8 Fax: +255 27 2504255		E-mail: z.poppe@zhpoppe.co.tz
 45. Mr. Takeo Nakamura Regional Project Formation Advisor JICA Kenya Office The Rahimutulla Tower 10 Floor Upper Hill Road P O Box 50572 00200 Nairobi Kenya Tel: +254 20 272 4877 Fax: +254 20 2920190 Mobile: +254 701 396 528 E-mail: nakamura.takaq@jica.go.jp EAC SECRETARIAT 46. Mr. Philip Wambugu Director, Infrastructure East African Community Secretariat P. O. Box 1096, Arusha Tel: + 255 27 2504255 Email: wambugu@eachq.org 47. Eng. Gratian Rutaserwa Senior Materials/Pavement Engineer East African Community Secretariat P. O. Box 1096, Arusha Tel: + 255 27 2504253/8 Fax: +255 27 2504253/8 Fax: +255 27 2504255 		
Regional Project Formation AdvisorJICA Kenya OfficeThe Rahimutulla Tower 10 FloorUpper Hill RoadP O Box 50572 00200Nairobi KenyaTel: +254 20 272 4877Fax: +254 20 2920190Mobile: +254 701 396 528E-mail: nakamura.takaq@jica.go.jpEAC SECRETARIAT46.Mr. Philip WambuguDirector, InfrastructureEast African Community SecretariatP. O. Box 1096, ArushaTel: + 255 27 2504253/8Fax: +255 27 2504255Email: wambugu@eachq.org47.Eng. Gratian RutaserwaSenior Materials/Pavement EngineerEast African Community SecretariatP. O. Box 1096, ArushaTel: + 255 27 2504255Email: wambugu@eachq.org47.Eng. Gratian RutaserwaSenior Materials/Pavement EngineerEast African Community SecretariatP. O. Box 1096, ArushaTel: + 255 27 2504253/8Fax: +255 27 2504255	45.	
JICA Kenya Office The Rahimutulla Tower 10 Floor Upper Hill Road P O Box 50572 00200 Nairobi Kenya Tel: +254 20 272 4877 Fax: +254 20 2920190 Mobile: +254 701 396 528 E-mail: nakamura.takaq@jica.go.jp EAC SECRETARIAT 46. Mr. Philip Wambugu Director, Infrastructure East African Community Secretariat P. O. Box 1096, Arusha Tel: + 255 27 2504253/8 Fax: +255 27 2504255 Email: wambugu@eachq.org 47. Eng. Gratian Rutaserwa Senior Materials/Pavement Engineer East African Community Secretariat P. O. Box 1096, Arusha Tel: + 255 27 2504255 Email: wambugu@eachq.org 47. Eng. Gratian Rutaserwa Senior Materials/Pavement Engineer East African Community Secretariat P. O. Box 1096, Arusha Tel: + 255 27 2504255/8 Fax: +255 27 2504255/8 Fax: +255 27 2504253/8 Fax: +255 27 2504255/8		Regional Project Formation Advisor
The Rahimutulla Tower 10 Floor Upper Hill Road P O Box 50572 00200 Nairobi Kenya Tel: $+254$ 20 272 4877 Fax: $+254$ 20 2920190 Mobile: $+254$ 701 396 528 E-mail: nakamura.takaq@jica.go.jp EAC SECRETARIAT 46. Mr. Philip Wambugu Director, Infrastructure East African Community Secretariat P. O. Box 1096, Arusha Tel: $+ 255$ 27 2504253/8 Fax: $+255$ 27 2504255 Email: wambugu@eachq.org 47. Eng. Gratian Rutaserwa Senior Materials/Pavement Engineer East African Community Secretariat P. O. Box 1096, Arusha Tel: $+ 255$ 27 2504255 Email: mathematical particular for the function of the		
Upper Hill Road P O Box 50572 00200 Nairobi Kenya Tel: +254 20 272 4877 Fax: +254 20 2920190 Mobile: +254 701 396 528 E-mail: nakamura.takaq@jica.go.jp EAC SECRETARIAT 46. Mr. Philip Wambugu Director, Infrastructure East African Community Secretariat P. O. Box 1096, Arusha Tel: + 255 27 2504253/8 Fax: +255 27 2504255 Email: wambugu@eachq.org 47. Eng. Gratian Rutaserwa Senior Materials/Pavement Engineer East African Community Secretariat P. O. Box 1096, Arusha Tel: + 255 27 2504255 Email: wambugu@eachq.org 47. Eng. Gratian Rutaserwa Senior Materials/Pavement Engineer East African Community Secretariat P. O. Box 1096, Arusha Tel: + 255 27 2504253/8 Fax: +255 27 2504255		
 P O Box 50572 00200 Nairobi Kenya Tel: +254 20 272 4877 Fax: +254 20 2920190 Mobile: +254 701 396 528 E-mail: nakamura.takaq@jica.go.jp EAC SECRETARIAT 46. Mr. Philip Wambugu Director, Infrastructure East African Community Secretariat P. O. Box 1096, Arusha Tel: + 255 27 2504255 Email: wambugu@eachq.org 47. Eng. Gratian Rutaserwa Senior Materials/Pavement Engineer East African Community Secretariat P. O. Box 1096, Arusha Tel: + 255 27 2504253/8 Fax: +255 27 2504255 		
Tel: +254 20 272 4877 Fax: +254 20 2920190 Mobile: +254 701 396 528 E-mail: nakamura.takaq@jica.go.jp EAC SECRETARIAT 46. Mr. Philip Wambugu Director, Infrastructure East African Community Secretariat P. O. Box 1096, Arusha Tel: + 255 27 2504253/8 Fax: +255 27 2504255 Email: wambugu@eachq.org 47. Eng. Gratian Rutaserwa Senior Materials/Pavement Engineer East African Community Secretariat P. O. Box 1096, Arusha Tel: + 255 27 2504255 Email: wambugu@eachq.org 47. Eng. Gratian Rutaserwa Senior Materials/Pavement Engineer East African Community Secretariat P. O. Box 1096, Arusha Tel: + 255 27 2504253/8 Fax: +255 27 2504253/8 Fax: +255 27 2504253/8 Fax: +255 27 2504253/8		
Tel: +254 20 272 4877 Fax: +254 20 2920190 Mobile: +254 701 396 528 E-mail: nakamura.takaq@jica.go.jp EAC SECRETARIAT 46. Mr. Philip Wambugu Director, Infrastructure East African Community Secretariat P. O. Box 1096, Arusha Tel: + 255 27 2504253/8 Fax: +255 27 2504255 Email: wambugu@eachq.org 47. Eng. Gratian Rutaserwa Senior Materials/Pavement Engineer East African Community Secretariat P. O. Box 1096, Arusha Tel: + 255 27 2504255 Email: wambugu@eachq.org 47. Eng. Gratian Rutaserwa Senior Materials/Pavement Engineer East African Community Secretariat P. O. Box 1096, Arusha Tel: + 255 27 2504253/8 Fax: +255 27 2504253/8 Fax: +255 27 2504253/8 Fax: +255 27 2504253/8		Nairobi Kenya
Fax: +254 20 2920190Mobile: +254 701 396 528E-mail: nakamura.takaq@jica.go.jpEAC SECRETARIAT46.46.Mr. Philip WambuguDirector, InfrastructureEast African Community SecretariatP. O. Box 1096, ArushaTel: + 255 27 2504253/8Fax: +255 27 2504255Email: wambugu@eachq.org47.Eng. Gratian RutaserwaSenior Materials/Pavement EngineerEast African Community SecretariatP. O. Box 1096, ArushaTel: + 255 27 2504255Email: wambugu@eachq.org47.Eng. Gratian RutaserwaSenior Materials/Pavement EngineerEast African Community SecretariatP. O. Box 1096, ArushaTel: + 255 27 2504253/8Fax: +255 27 2504253/8Fax: +255 27 2504253/8Fax: +255 27 2504253		
Mobile: +254 701 396 528E-mail: nakamura.takaq@jica.go.jpEAC SECRETARIAT46.Mr. Philip Wambugu Director, Infrastructure East African Community Secretariat P. O. Box 1096, Arusha Tel: + 255 27 2504253/8 Fax: +255 27 2504255 Email: wambugu@eachq.org47.Eng. Gratian Rutaserwa Senior Materials/Pavement Engineer East African Community Secretariat P. O. Box 1096, Arusha Tel: + 255 27 250425547.Eng. Gratian Rutaserwa Senior Materials/Pavement Engineer East African Community Secretariat P. O. Box 1096, Arusha Tel: + 255 27 2504253/8 Fax: +255 27 2504255		
E-mail: nakamura.takaq@jica.go.jp EAC SECRETARIAT 46. Mr. Philip Wambugu Director, Infrastructure East African Community Secretariat P. O. Box 1096, Arusha Tel: + 255 27 2504253/8 Fax: +255 27 2504255 Email: wambugu@eachq.org 47. Eng. Gratian Rutaserwa Senior Materials/Pavement Engineer East African Community Secretariat P. O. Box 1096, Arusha Tel: + 255 27 2504255 Email: wambugu@eachq.org		
EAC SECRETARIAT 46. Mr. Philip Wambugu Director, Infrastructure East African Community Secretariat P. O. Box 1096, Arusha Tel: + 255 27 2504253/8 Fax: +255 27 2504255 Email: wambugu@eachq.org 47. Eng. Gratian Rutaserwa Senior Materials/Pavement Engineer East African Community Secretariat P. O. Box 1096, Arusha Tel: + 255 27 2504253/8 Fax: +255 27 2504255		
 46. Mr. Philip Wambugu Director, Infrastructure East African Community Secretariat P. O. Box 1096, Arusha Tel: + 255 27 2504253/8 Fax: +255 27 2504255 Email: wambugu@eachq.org 47. Eng. Gratian Rutaserwa Senior Materials/Pavement Engineer East African Community Secretariat P. O. Box 1096, Arusha Tel: + 255 27 2504253/8 Fax: +255 27 2504255 		
Director, Infrastructure East African Community Secretariat P. O. Box 1096, Arusha Tel: + 255 27 2504253/8 Fax: +255 27 2504255 Email: wambugu@eachq.org 47. Eng. Gratian Rutaserwa Senior Materials/Pavement Engineer East African Community Secretariat P. O. Box 1096, Arusha Tel: + 255 27 2504253/8 Fax: +255 27 2504255	46	
East African Community Secretariat P. O. Box 1096, Arusha Tel: + 255 27 2504253/8 Fax: +255 27 2504255 Email: wambugu@eachq.org 47. Eng. Gratian Rutaserwa Senior Materials/Pavement Engineer East African Community Secretariat P. O. Box 1096, Arusha Tel: + 255 27 2504253/8 Fax: +255 27 2504255	10.	
 P. O. Box 1096, Arusha Tel: + 255 27 2504253/8 Fax: +255 27 2504255 Email: wambugu@eachq.org 47. Eng. Gratian Rutaserwa Senior Materials/Pavement Engineer East African Community Secretariat P. O. Box 1096, Arusha Tel: + 255 27 2504253/8 Fax: +255 27 2504255 		
Tel: + 255 27 2504253/8 Fax: +255 27 2504255 Email: wambugu@eachq.org 47. Eng. Gratian Rutaserwa Senior Materials/Pavement Engineer East African Community Secretariat P. O. Box 1096, Arusha Tel: + 255 27 2504253/8 Fax: +255 27 2504255		
Fax: +255 27 2504255 Email: wambugu@eachq.org 47. Eng. Gratian Rutaserwa Senior Materials/Pavement Engineer East African Community Secretariat P. O. Box 1096, Arusha Tel: + 255 27 2504253/8 Fax: +255 27 2504255		
Email: wambugu@eachq.org 47. Eng. Gratian Rutaserwa Senior Materials/Pavement Engineer East African Community Secretariat P. O. Box 1096, Arusha Tel: + 255 27 2504253/8 Fax: +255 27 2504255		
 47. Eng. Gratian Rutaserwa Senior Materials/Pavement Engineer East African Community Secretariat P. O. Box 1096, Arusha Tel: + 255 27 2504253/8 Fax: +255 27 2504255 		
Senior Materials/Pavement Engineer East African Community Secretariat P. O. Box 1096, Arusha Tel: + 255 27 2504253/8 Fax: +255 27 2504255	47	
East African Community Secretariat P. O. Box 1096, Arusha Tel: + 255 27 2504253/8 Fax: +255 27 2504255	47.	
P. O. Box 1096, Arusha Tel: + 255 27 2504253/8 Fax: +255 27 2504255		
Tel: + 255 27 2504253/8 Fax: +255 27 2504255		
Fax: +255 27 2504255		
Empeter metasormus (d) as about org		
		Email: rutaserwa@eachq.org

48.	Dr. Tomomi Tokuori
	JICA Representative to EAC
	East African Community Secretariat
	P. O. Box 1096, Arusha
	Tel: + 255 27 2504253/8
	Fax: +255 27 2504255
	Email: tomomi.tokuori@gmail.com
49.	Ms. Lydia Kirera
	Personal Secretary
	East African Community Secretariat
	P. O. Box 1096, Arusha
	Tel: + 255 27 2504253/8
	Fax: +255 27 2504255
	Email: kirera@eachq.org

M.6 List of Participants, 3rd Task Force Meeting on 15 July 2011

No.	Country/ Category	Name	Position	Organization	Email	Telephone
1	EAC	Eng. Hosea Nyangweso	Principal Civil Engineer	EAC Secretariat	nyangweso@eachq.org	255 784 239 997
2	EAC	Dr. Tomomi Tokuori	JICA Advisor Infrastructure and Planning Directorate	EAC Secretariat	tomomi.tokuori@gmail. com	255 769 800 704
3	EAC	Eng. Gratian R.S. Rutaserwa	Senior Materials/ Pavement Engineer	EAC Secretariat	rutaserwa@eachq.org	255 713 614 755 255 784 404 049
4	ЛСА	Mr. Takao Nakamura	Regional Project Formulation Advisor	JICA Kenya Office	nakamura.takao@jica. go.jp	254 20 2724877
5	JICA	Mr. Takeshi KOZU	Regional Project Formulation Advisor	JICA Kenya Office	Kozu.Takeshi@jica.go. jp	254 20 2724877
6	Kenya	Mr. Maurice Otieno Ndeda	Chief Supt. Engineer (Roads)	Ministry of Roads	ndeda.maurice@yahoo. com	254 722 291497
7	Kenya	Mr. Kungu Ndungu	Manager - Axle Load Control	Kenya National Highway Authority	kndungu04@gmail.com k.ndungu@kenha.co.ke	254 722 871 998
8	Uganda	Mr. Denis Sabiiti	Asst. Commissioner	Road and Pipeline Transport Regulation Ministry of Works and Transport	dsabiiti@hotmail.com	256 772 677460
9	Uganda	Mr. Ben Ssebbugga- Kimeze	Director operations	Uganda National Roads Authority	Ssebbugga.KIMEZE@u nra.go.ug	256 772 477042
10	Rwanda	Mr. Murenzi Theodore	Secretary General	ACPLRWA (PSF)	truckersrwanda@yahoo. co.uk	250 788 300393
11	Rwanda	Mr. Garuka Dieudonne	Zonal Maintenance Engineer East	RTDA - MININFRA	garudi04@yahoo.fr	250 788 425153
12	Burundi	Mr. Bayihishako Pierre	Director of Road Planning	Ministry of Transport Public Works and Equipment	bafrienesimon@yahoo. fr	257 79 928896
13	Burundi	Mr. Willy Masirisha	Director of Internal road transport	Ministry of Transport Public Works and Equipment	willymasirisha@yahoo. fr	257 789 28800
14	Tanzania	Mr. Eliamin L.Tenga	Senior Engineer Weighbridge Operations	TANROADS	eliamintenga@yahoo. com	255 784 650115
15	Tanzania	Mr. Scanda Massale	Axle Load Controller	Ministry of Works	scanda5@yahoo.com	255 21 21604
16	Tanzania	Dr. Bartholomew B. Rufunjo	Principal Transport Engineer Economist	Ministry of EAC	dr.bbrufunjob@gmail. com	255 22 2134654
17	Study team	Mr. Michael I. Pinard	Weighbridge Expert	JICA Study Team	mipinard@global.bw	267 713 11629
18	Study team	Mr. Barney M W Curtis	Consensus Building Expert	JICA Study Team	fesarta@iafrica.com	27 83 386 8202
19	Study team	Ms. AGNES N. Wadda	Consultant	JICA Study Team	aicommedia@gmail. com	256 772 589433
20	Other	Mr. Jered Makori	Senior Engineer	Kenya National Highway Authority	morurij@gmail.com	254 702 197162
21	Other	Mr. Hudson Kihumba Wanguhu	Manager (Planning & Programming)	Kenya Roads Board	hwkihumba@krb.go.ke	254 20 2722865/6

M.7 List of Participants, 3rd Stakeholders' Workshop on 17–19 August 2011

No.	Country/ Category	Name	Position	Organization	Email	Telephone
1	EAC	Mr. Philp Wambugu	Director Infrastructure	EAC Secretariat	wambugu@eachq.org	255 272 504253
2	EAC	Eng. Hosea	Principal Civil	EAC Secretariat	nyangweso@eachq.org	255 784
3	EAC	Nyangweso	Engineer Senior Materials/	EAC Secretariat	meters and a set of a set	239 997
3	EAC	Eng. Gratian	Pavement	EAC Secretariat	rutaserwa@eachq.org	255 713 614 755
		R.S. Rutaserwa				
			Engineer			255 784 404 049
4	EAC	Dr. Tomomi	JICA Advisor	EAC Secretariat	tomomi.tokuori@gmail.	255 769
		Tokuori	Infrastructure and		com	800 704
			Planning			
			Directorate			
5	EAC	Mr. Peter N	Director General,	EAC Secretariat	pkiguka@eachq.org	254 721
		Kiguka MBS	Customs & Trade			958869
6	EAC	Ms. Maryam	Secretary	EAC Secretariat	mkillo@eachq.org	255 272
		Killo	-			504253
7	EAC	Mr. Owora R.	Pipro	EAC Secretariat	othieno@eachq.org	255 784
		Othieno				835121
8	EAC	Mr. Willy	Principal	EAC Secretariat	musinguzi@eachq.org	255 782
		Musinguzi	Standards Officer			531697
9	EAC	Ms. Akunyo Jean	Assistant	EAC Secretariat	outta@eachq.org	255 754
		Frances	Accountant			950884
10	EAC	Mr. Yusuf	OA	EAC Secretariat	iyusuf75@yahoo.com	255 786
		Ibrahim				699335
11	EAC	Mr. Seif Kilindo	Driver	EAC Secretariat		255 786
						671635
12	JICA	Mr. Masaaki		JICA Kenya Office	Kato.Masaaki@jica.go.	254 20
		Kato			jp	2724121
13	JICA	Mr. Takao	Regional Project	JICA Kenya Office	nakamura.takao@jica.	254 20
		Nakamura	Formulation		go.jp	2724121
			Advisor			
14	JICA	Mr. Takeshi	Regional Project	JICA Kenya Office	Kozu.Takeshi@jica.go.	254 20
		Kozu	Formulation		jp	2775228
			Advisor			
15	JICA	Mr. Shigeo	Senior	JICA Kenya Office	Nakagawa.Shigeo@jica.	254 20
		Nakagawa	Representative		go.jp	2775422
16	JICA	Mr. Steve	Infrastructure &	JICA Kenya Office	stephenMogera.ky@jica	254 20
		Mogere	Evaluation		.go.jp	2724121
			Advisor			
17	JICA	Mr. James	Grant Aid	JICA Kenya Office	JamesWairuri.KY@jica.	254 20
		Kariuki Wairuri	Consultant(infrastr		go.jp	2724121
10			ucture)			
18	Kenya	Mr. Maurice	Chief Supt.	Ministry of Roads	ndeda.maurice@yahoo.	254 722
10	V	Otieno Ndeda	Engineer (Roads)	Kanaa Mati 1	com	291497
19	Kenya	Mr. Kungu	Manager - Axle	Kenya National	kndungu04@gmail.com	254 722
20	Vanz	Ndungu Ms. Norah B.A.	Load Control	Highway Authority	k.ndungu@kenha.co.ke	871 998
20	Kenya		Head of Legal and	Kenya National	nbodngo@yahoo.co.uk	254 722
21	V	Ooingo-Kajwang	Corporate Affairs	Highway Authority		795 123
21	Kenya	Mr. Jered Makori	Senior Engineer	Kenya National	morurij@gmail.com	254 702
22	Vanz	Ena Tarr Oral	Chief	Highway Authority	tomogolo@	197162
22	Kenya	Eng. Tom Ogalo	Chief	Ministry of Transport	tomogalo@ymail.com	254 20
			Superintending			2729200
23	Kenya	Mr. Samuel	Engineer	Kenya Long Distance	konvotnickdrivere	254 713
23	кенуа	Githire	Organizing	Truck Drivers	kenyatruckdrivers@ yahoo.com	
		Giunne	Secretary	Truck Drivers	githiresamuel@yahoo.	569358
					-	
	1		State Counsel	The State Law Office	com alex.Mbuvi@kenya.go.	254 20
24	Vonus			T THE STATE LAW UTTICE	alex.wibuvi@kenva.go.	23420
24	Kenya	Mr. Alex Mbuvi	State Couriser			
24 25	Kenya Kenya	Mr. Alex Mbuvi Mr. Abdi	Director	Motor Vehicle	ke ambuvi@gmail.com abdimohammed2002@	2227461 254 722

N	Country/	N	D 11		T. 11	
No. 26	Category	Name Mr. John	Position Regional	Organization Federation of East	Email	Telephone 254 722
-	Kenya	Mr. John Mathenge	Executive Officer	African Freight Forwarders Associations (FEAFFA)	mathenge@feaffa.com	990719
27	Kenya	Ms. Christine Munywe	Member Service Officer	Kenya Shippers Council	christine@kenyashipper s.org	254 20 3745456
28	Kenya	Eng. Charles Habarugira Sabiiti	Acting Head of Program Infrastructure Development & Management	NCTTCA	csabiiti@ttcanc.org / csabiiti@yahoo.co.uk	254 716 864 608; 254 729 923 574
29	Kenya	Ms. Irene Nambuye Musebe	Senior Assistant Director	Ministry of East Africa Community	nambuya2005@yahoo. com; imusebe@meac.go.ke	254 721 358653
30	Kenya	Mr. Alfred Kitolo	Director	Ministry of East Africa Community	akmulwa@yahoo.co.uk	254 20 2211614
31	Kenya	Mr. Musa W.O. Meso	Assistant Director Weights & Measures	Weights and Measures Department	musa_meso@yahoo. com	254 20 604831
32	Kenya	Mr. Nicholas I. Kiai	Chief Director Weights & Measures	Weights and Measures Department	musa_meso@yahoo. com	254 20 604831
33	Uganda	Mr. Daniel Ssekabembe	Foreign Service Officer	Ministry of Foreign Affairs	ssekabembe@gmail. com	256 414 257525
34	Uganda	Mr. Balisiba Lawrence Lugwana- Kaggwa	Managing Director	Uganda Transport Agencies Ltd.	lugwanal@utlonline. co.ug lugwana.lawrencep7@ gmail.com	256 752 744477
35	Uganda	Mr. Denis Sabiiti	Asst. Commissioner	Ministry of Works and Transport	dsabiiti@hotmail.com	256 772 677460
36	Uganda	Mr. Ben Ssebbugga- Kimeze	Director operations	Uganda National Roads Authority	ssebbugga.kimeze@ unra.go.ug	256 772 477042
37	Uganda	Mr. Oule David Epyanu	Acting Principal Commercial Officer	Ministry of Trade & Industry	oepyanu@mtti.go.ug oule.epyanu@gmail. com	256 772 327958
38	Uganda	Mr. Richard Ebong	Head, Surveillance Division	Uganda National Bureau of Standards	richard-ebong@unbs.go .ugj richardebong@hotmail. com	256 414 2236719
39	Uganda	Mr. Sam Musiige	Principal Commercial Officer	Ministry of EAC	sammusige@yahoo.com	256 772 492886
40	Uganda	Ms. Susan Wabbi Nakabume Violet	State Attorney	Ministry of Justice & Constitution Affairs	susannakabuye@yahoo. co.uk	256 414 230537/8/9
41	Uganda	Mr. James Ekonga	Management Accountant	Uganda Road Fund	jekonga@roadfund.jg	256 414 257072
42	Uganda	Mr. Kassim Omar	National Chairman	Uganda Clearing Industry and Forwarding Association (UCIFA)	alliancefr@yahoo.com	256 772 670370
43	Uganda	Mrs. Ronah Serwadda	Commissioner	Ministry of East African Community Affairs	rSerwadda@meaca.go. ug nrss14@yahoo.com	256 772 405688
44	Uganda	Mr. Atama Gabriel Richard	Principal Infrastructure Officer	Ministry of East African Community Affairs	gatama@meaca.go.ug	256 752 637880
45	Uganda	Mr. Moses Ogwal	Director of Policy Advocacy	Private Sector Foundation Uganda	mogwal@psfuganda.org .ug	256 772 980184
46	Rwanda	Mr. Murenzi Theodore	Secretary General	ACPLRWA(PSF)	davselus@yahoo.com	250 788 300393
47	Rwanda	Mr. Twagirumukiza Benoit	Secretary Executive	ATAR Rwanda Transport Association	twabenoi@yahoo.fr	250 788 356395

	Country/		D 111			
No.	Category	Name	Position	Organization	Email	Telephone
48	Rwanda	Mr. Safari S. Vincent	Director, Trade and Policy Advocacy	Private Sector Federation	safvin@yahoo.com	250 788 302313
49	Rwanda	Mr. Nishiminimana Emmanuel	President of Rwanda Long Distance Truckers Union	ACPLRWA (PSF)	mumvano@yahoo.fr truckersrwanda@yahoo. co.uk	250 788 532269
50	Rwanda	Dr. Twagira Elias	Director General	Rwanda Transport Development Agency	etwagira@hmail.com	250 785 656928
51	Rwanda	Mr. Garuka Dieudonne	Zonal Maintenance Engineer	Rwanda Transport Development Agency	garudi04@yahoo.fr	250 788 425153
52	Rwanda	Mr. Samuel Mporanzi	Head of Engineering Section	Rwanda Bureau of Standards	mposam2000@yahoo. com	250 788 565972
53	Rwanda	Mr. Stephen Ruzibiza	State Attorney	Ministry of Justice	sruzibizagood@gmail. com	250 788 600897
54	Rwanda	Mr. Berardin Nsengiyumva	Rwanda National Police	Ministry of Internal Security	bernarin.nseng@yahoo. com	250 788 841730
55	Rwanda	Mr. Emmanuel Asaba Katabarwa	Director Road Transport Regulation	Rwanda Utilities Regulatory Agency	asaba_bi@yahoo.com	250 788 750250
56	Rwanda	Mr. Ndarubogoye Abdul	Vice Chair Person	Rwanda Transport Association	abdulndaru@hotmail. com	250 788 301110
57	Rwanda	Mr. Bitwayiki André	Managing Director	MATARE SARL	abitwayiki@yahoo.com	250 788 302388
58	Rwanda	Mr. Fred Nuwagaba	Manager Transit & Exports	Rwanda Revue Authority, Customs	fred.nuwagaba@rra.gov .rw	250 788 740098
59	Tanzania	Mr. Maden KIPANDE	Director	Ministry of Works	mkipande@gmail.com	255 22 2121604
60	Tanzania	Mr. Japfet Malambi	Maintenance Engineer	Ministry of Infrastructure and Communication, Zanzibar	debho2001@yahoo.com	255 767 193877
61	Tanzania	Mr. Thomas L.Mosso	Director of Maintenance	TANROADS	thomasmosso@yahoo. co.uk	255 767 695460
62	Tanzania	Mr. Eliamin L.Tenga	Engineer	TANROADS	tenga_eliamin@yahoo. co.uk	255 784 650115
63	Tanzania	Mr. Jabir Haji Abdulla	EAC Desk Coordinator	Office of International Cooperation & Diaspora State House Zanzibar	jabirjb@hotmail.com	255 24 2240372
64	Tanzania	Mr.Sylvester Anthony Mwakitalu	State Attorney	Attorney General's Chambers	mwakitalu2003@yahoo. com	255 222 118184
65	Tanzania	Mr. Antony Masanzu	Police Officer	Police Department	masanzuantony@yahoo. com	255 683 318323
66	Tanzania	Mr.Hamisi K. Hamidu	Regional Manager	Weights & Measures Agency	hamiduhk@yahoo.com	255 222 203199
67	Tanzania	Mr.Cyril Kimario	Standard Officer	TBS	cb_kimario@yahoo. com	255 222 450206
68	Tanzania	Mr. David Swilla	Executive Counsellor	Tanzania Freight Forwarders Association	davswilla@yahoo.com	255 754 635179
69	Tanzania	Mr.Fulgence Bube	Exective Committee Member	Tanzania Trucks Owners Association	bube@superdoll-tz.com	255 22 2860930
70	Tanzania	Mr. Zacharia Hans Poppe	Executive Committee Member	Tanzania Trucks Owners Association	z.poppe@zhpoppe.co.tz zhpoppe@safaricargo. co.tz	255 784 220303
71	Tanzania	Mr.Issa A.S. Behutta	Mechanical Engineer	Tanzania Trucks Owners Association	issa@superdoll-tz.com	255 222 860930
72	Burundi	Mr.Edouard Nyandwi	Road Transport Advisor	Ministry of Transport, Public Works & Equipment	nyandwiedouard@ yahoo.fr	257 77 777197
73	Burundi	Mr. Pierre Bayihishako	Director of Road Planning	Roads Office	bapierresimon@yahoo. fr	257 22 222940

No.	Country/ Category	Name	Position	Organization	Email	Telephone
74	Burundi	Ms. Yvonne	Judge	Ministry of Justice	uwimanyvonne@yahoo.	257 79
75	D I	Uwimana	A 1 *		fr 1. 05@ l f	462140
75	Burundi	Mr. Athanase Nsabumwami	Advisor	Ministry of Trade, Industry, Posts and Tourism	nathanase05@yahoo.fr	257 77 752285
76	Burundi	Mr. Madirisha	Director of	Ministry of Transport	willymadirisha@yahoo.	257 789
		Willy	Internal transport	Public Works and Equipment	fr	28800
77	Burundi	Mr. Cyriaque Ndayishimiye	Delegate Traders	Federal Chamber of Trade & Industry of Burundi	cyrnda@yahoo.fr	257 79 927 447
78	Burundi	Mr. Mathieu Bizimana	Chairman	Burundi Freight & Forwarding Association	bizima_2000@yahoo.fr	257 75 926 257 255 762 486 142
79	Burundi	Mr. Déo Ntibibuka	Development Private Sector	Burundi Association of Freight Forwarding and Custom Agencies	dntibibuka@yahoo.fr	257 22 243015
80	Burundi	Mr. Melchiade Niyonzima	Transporter	Private Sector	melchiade76@yahoo.fr	257 78 802106
81	Burundi	Mr. Eric		Burundi Bureau of	ruraeric@yahoo.fr	257 22
0.5		Ruracenyeka		Standards		221577
82	Burundi	Ms. Claudette Mukankuranga	Legal Advisor	Ministry of EAC	mukaclaudette1@yahoo .fr	257 79 997350
83	Burundi	Ms. Beatrice		Chamber de	bndiho2005@yahoo.fr	257 78
84	Burundi	Ndihokubwayo Ms. Esperance	Advisor	Commerce Burundi Ministry of EAC	bahope2007@yahoo.fr	206661 257 22
0 - T	Burunui	Bararumbanje	1 10 1 1 501	Similary OF EAC	1 2	259715
85	Burundi	Mr. Ferdinand Nisubire	Advisor	Ministry of Trade, Industry, Posts and Tourism	ferdinandnisu@yahoo.fr	257 77776910
86	Burundi	Ms. Marie Jeanne Kamariza	Advisor	Ministry of EAC	kadette2@yahoo.fr	257 79 575758
87	Others	Mr. Peter Masi	Executive Director	DAR Corridor Secretariat	petermasi@gmail.com	255 222 134605
88	Others	Mr. Adrian Njau	Trade Economist	East African Business Council	anjau@eabc-online.com	255 754 287782
89	Others	Mr. Melchior Barantandikiye	Logistics Specialist	Central Corridor Transit Transport Facilitation Agency	ntandikior@yahoo.fr melchiorb@centralcorri dor-ttfa.org	255 764 278412
90	Others	Ms. Mapolao Mokoena	SPO Transport	SADC	mmokoena@sadc.int	267 3951863
91	Others	Mr. Martin Musonda	Civil Engineer	COMESA	mmusonda@comesa.int	260 211 229725
92	Others	Mr. George Sunguh	Communications Officer	PMAESA	gsunguh@pmaesa.org	254 722 703971
93	Ohters Kenya	Eng. Michael Kamau	Permanent Secretary	Ministry of ROADS		
94	Others Kenya	Mr. David Tonui	Principal Metrology Officer	Kenya Bureau of Standards (KEBS)	tonuida@kebs.org	254 20 6948231
95	Others Kenya	Eng. S. M. Ngare	General Manager	Kenya National Highway Authority	sm.ngare@gmail.com	254 20 4954908
96	Others Kenya	Mr. David Kimetto	Eng. Tech	Kenya Bureau of Standards (KEBS)	dkimetto@kebs.org dkimetto@yahoo.co.uk	254 20 6948482
97	Others Kenya	Mr.Silas Kanamugire	Transport & Trade Facilitation Advisor	Trademark East Africa	silas.kanamugire@trade markea.com	254 734 824052
98	Others Tanzania	Eng. Dr. John S. Ndunguru	Deputy Permanent Secretary	Ministry of Works	isndunguru@yahoo.co. uk	255 754 565455
99	Others Tanzania	Ms. Msim Mwinyi Ramadhan	Assistant Head of Weights & Measures	Ministry of Trade , Industries & Market ZNZ	msiym@yahoo.com	255 773 591015
100	Others Tanzania	Mr. Habib J. S. Suluo	Acting Director Corporate Affairs/ Coordinator EATTFP	SUMATRA	hsuluo@hotmail.com habibu.suluo@sumatra. or.tz	255 222 197514
101	Others Tanzania	Mr. Aron Johnson Kisaka	Acting Director Road Transport Regulations	SUMATRA	aron.kisaka@sumatra.or .tz	255 222 197531

	Country/					
No.	Category	Name	Position	Organization	Email	Telephone
102	Others	Mr. Flavian H.	Director of	Tanzania Port	kinunda@tanzaniaports.	255 222
	Tanzania	Kinunda	Marketing	Authority	com	115559
103	Others	Mr. Cornel	Senior Lecturer in	BICO, University of	ckmtaki@udsm.ac.tz	255 222
	Tanzania	Mtaki	Law	Dar es Salaam		410254
104	Others	Ms. Edith	Permanent	Ministry of EAC	ensajia@yahoo.com	256 752
	Uganda	N.Mwanje	Secretary			744018
105	Others	Mr. Charles	permanent	Ministry of Works &	ps@works.go.ug	256 414
	Uganda	Muganzi	Secretary	Transport		320659
106	Ohters	Mr. John Patrick	Programme	Trademark S. Africa	fpdonovan@trademausa	2712
		Donovan	Manager Corridors		.org	3497500
107	Media	Mr. Collins	Photo Journalist	Freelance Photo	comondi10@gmail.com	254 722
		Omondi		Journalist	_	210520
108	Media	Mr. Emeripus	Reporter	Kenya Today	emeripus2000@gmail.	254 723
		J.H.N.	1		com	937911
109	Media	Mr. Were	Photographer	Kenya Today		254 733
		Benedict	• •			818106
110	Media	Ms. Judith Kisala	Reporter	KNA	judidie.kiss@gmail.com	254 721
			1		5 0	469676
111	Media	Mr. Abishagi	Camera	Kenya Today		254 725
		Mwambere		·		209777
112	Media	Ms. Brenda	Reporter	KNA	breanna502@yahoo.co.	254 724
		Akinvi	.1.		uk	841457
113 114	Media	Mr. Fred Obegi	Reporter	GBS TV		254 752
			.1.			723680
	Media	Mr. Jainus Okam	Cameraman	KNA		254 731
						200986
115	Media	Mr. John	News Editor	GBS TV		254 733
		Mwaura				777216
116	Media	Mr. Govedi	Photo Journalist	Standard		254 722
		Asutsa				740068
117	Media	Mr. Joseph G.		Kenya Today		254 712
		Kibera		·		983200
118	Media	Ms. Christabel		The East African		254 721
		Ligami		Nation Media		412679
119	Media	Mr. Conrad	Reporter	The People Media		254 722
		Onyango				721854
120	Media	Mr. Winsley	Reporter	Daily Nation		254 728
		Masese				720692
121	Media	Mr. Wilkister	Reporter	KBC RADIO		254 736
		Muga				872459
122	Media	Ms. Grace	Reporter	KBC		254 716
		Irungu				666890
123	Media	Ms. Ruth Mutegi	Reporter	KBC TV	1	254 725
		gi	-r			279918
124	Study	Mr. Yuichiro	Team Leader	JICA Study Team	motomura@padeco.co.	81 3 5812
	team	Motomura			ip	1091
125	Study	Mr. Bruce	Legal Expert	JICA Study Team	bwinston@padeco.co.jp	81 3 5812
	team	Winston				1091
126	Study	Mr. Michael I.	Weighbridge	JICA Study Team	mipinard@global.bw	267 713
	team	Pinard	Expert		-r	11629
127	Study	Mr. Barney M W	Consensus	JICA Study Team	fesarta@iafrica.com	27 83 386
	team	Curtis	Building Expert	rear stady rouni		8202