

EAST AFRICAN COMMUNITY TRADE AND INVESTMENT REPORT 2015

CONTENTS

LIST C	OF TABLES	4
LIST C	OF FIGURES	5
ACRO	NYMS	6
	WORD	
EXEC	UTIVE SUMMARY	9
CHAI	PTER 1: THE EAST AFRICAN COMMUNITY INTEGRATION PROCESS	11
1.1	Overview of the EAC Integration	12
1.2	EAC Trading Arrangements with other Regional Blocs	14
1.3	Export Promotion Activities	15
CHAI	PTER 2: MACROECONOMIC AND TRADE DEVELOPMENTS	17
2.1	Global Economic Growth Outlook	18
2.1.1	Africa Economic Outlook	18
2.2	Global Trade Outlook	19
2.2.1	Trends in African Trading	20
2.3	EAC Economic Growth	20
2.3.1	Burundi	20
2.3.2	Kenya	22
2.3.3	Rwanda	24
2.3.4	Tanzania	25
2.3.5	Uganda	26
CHAI	PTER 3: EAC TRADE PERFORMANCE	29
3.1	Sectoral Distribution of EAC Trade	30
3.2	Total EAC Trade Trends	30
3.3	Intra-EAC Trade Trends	32
CHAI	PTER 4: TRADE IN THE EAC PARTNER STATES	35
4.1	Burundi	36
4.1.1	International Trade	36
4.1.3	Intra-EAC Trade	38
4.2	Kenya	41
4.2.1	International Trade	41
4.2.3	Intra-EAC Trade	43
4.3	Rwanda	46
4.3.1	International Trade	49
4.3.2	Intra-FAC Trade	50

4.4	Tanzania	51
4.4.1	International Trade	51
4.4.2	Intra-EAC Trade	53
4.5	Uganda	55
4.5.1	International Trade	55
4.5.2	Intra-EAC Trade	58
СНАР	PTER 5: SPECIAL CATEGORY CONSIDERATIONS WITHIN EAC CUSTOMS UNION	61
5.1	Exemptions and Remissions	62
5.2	Sensitive Goods	63
5.3	Excisable Products	64
5.4	Tariff Bands	65
CHAF	PTER 6: CUSTOMS REVENUE PERFORMANCE IN EAC	68
6.1	Burundi	69
6.2	Kenya	69
6.3	Rwanda	69
6.4	Tanzania	69
6.5	Uganda	69
CHAF	PTER 7: INVESTMENT FLOWS IN EAC	71
7.1	Global Investment Trends	72
7.2	EAC Investment Outlook	72
7.3	Investment Opportunities in EAC	74
7.4	Investment Climate	74
7.5	EAC Investment Flows	75
7.5.1	Overall Investment Flows	76
7.5.2	Intra-EAC Investment Flows	76
7.6	Employment Creation	78
7.7	Sectoral Distribution of Foreign Direct Investment	79
7.8	EAC Country Specific Sources of Investment	81
CHAF	PTER 8: CHALLENGES AND POLICY RECOMMENDATIONS	85
8.1	Challenges to Trade and Investment in the EAC	86
8.2	Policy Recommendations	87
CHAF	PTER 9: ANNEXES	319

LIST OF TABLES

Table 1:	Summary of Global Economic Growth Performance	18
Table 2:	Global Trade: Annual Percentage Growth, 2011-2015	19
Table 3:	Trade Flow for EAC, 2011-2015 (US\$ million)	31
Table 4:	Total Intra-EAC Trade, 2011-2015 (US\$ million)	32
Table 5:	Burundi's Trade with EAC Partner States, 2011-2015 (US\$ million)	39
Table 6:	Burundi: Intra-EAC Exports, 2011-2015 (US\$ million)	40
Table 7:	Kenya's Trade with EAC Partner States, 2011-2015 (US\$ million)	44
Table 8:	Kenya's Intra-EAC Exports, 2011-2015 (US\$ million)	45
Table 9:	Rwanda's Trade with EAC Partner States, 2011-2015 (US\$ million)	49
Table 10:	Intra-EAC Exports, 2011-2015 (US\$ million)	50
Table 11:	Tanzania's Trade with EAC Partner States, 2011-2015 (US\$ million)	53
Table 12:	Tanzania's Intra-EAC Exports, 2011-2015 (US\$ million)	54
Table 13:	Uganda's Trade with EAC Partner States, 2011-2015 (US\$ million)	58
Table 14:	Intra-EAC Exports, 2011-2015 (US\$ million)	59
Table 15:	Duty Foregone Due to Exemptions and Remissions, 2011-2015 (US\$ million	62
Table 16:	Value of Imports by Tariff Band, 2011-2015 (US\$ million)	65
Table 17:	Customs Revenue Collected by EAC Partner States, 2011-2015 (US\$ million)	68
Table 18:	EAC Global Competitiveness Ranking, 2013/14-2014/15	74
Table 19:	FDI Inflows into EAC Region, 2010-2015 (US\$ million)	75
Table 20:	Intra-EAC Investment Flows, 2011-2015 (US\$ million)	77
Table 21:	Number of Jobs expected through Foreign Investments, 2011-2015	78
Table 22:	Burundi's Sectoral Distribution of Foreign Investment, 2014-2015	79
Table 23:	Kenya's Sectoral Distribution of Foreign Investment, 2014-2015	79
Table 27:	Rwanda's Sectoral Distribution of Foreign Investment, 2014-2015	80
Table 25:	Tanzania's Sectoral Distribution of Foreign Investment, 2014-2015	81
Table 26:	Uganda's Sectoral Distribution of Foreign Investment, 2014-2015	81
Table 27:	Burundi's Major Sources of Investment, 2014-2015	81
Table 28:	Kenya's Major Sources of FDI, 2014-2015	82
Table 29:	Rwanda's Major Sources of Investment, 2014-2015	82
Table 30:	Tanzania's Major Sources of Investment, 2014-2015	83
Table 31:	Uganda's Major Sources of Investment, 2014-2015	83

LIST OF FIGURES

Figure 1:	Total Intra-EAC Trade, 2011-2015 (US\$ million)	33
Figure 2:	Burundi's Total Exports, Imports and Trade Balance, 2011-2015	36
Figure 3:	Burundi's Imports by Country/Region of Origin	37
Figure 4:	Burundi's Domestic Exports by Destination	37
Figure 5:	Burundi's Re-exports as percentage of Total Exports 2013-2015	.38
Figure 6:	Burundi's Trade with EAC Partner States, 2011-2015 (US\$ million)	.39
Figure 7:	Kenya's Total Exports, Imports and Trade Balance, 2011-2015	41
Figure 8:	Kenya's Imports by Country/Region of Origin (percent Share)	42
Table 9:	Kenya's Domestic Exports by Destination (Percent Share)	43
Figure 10:	Kenya's Re-exports as percent of Total Exports	43
Figure 11:	Kenya's Trade with EAC Partner States, 2011-2015 (US\$ million)	44
Figure 12:	Rwanda's Total Exports, Imports and Trade Balance, 2011-2015	.46
Figure 13:	Rwanda's Imports by Country/Region of Origin (Percent Shares)	47
Figure 14:	Rwanda's Domestic Exports by Destination (Percent Share)	47
Figure 15:	Share of Rwanda's Re-exports to Total Exports, 2011-2015	48
Table 9:	Rwanda's Trade with EAC Partner States, 2011-2015 (US\$ million)	51
Figure 16:	Tanzania's Exports, Imports and Trade Balance, 2011 – 2015	51
Figure 17:	Tanzania's Imports by Country/Region of Origin	52
Figure 18:	Tanzania's Domestic Exports by Destination, 2014 -2015	52
Figure 19:	Share of Tanzania's Re-exports to Total Exports, 2011- 2015	52
Figure 20:	Tanzania's Trade with EAC Partner States, 2011 – 2015	52
Figure 21:	Uganda's Total Exports, Imports and Trade Balance, 2011 -2015	53
Figure 22:	Uganda's Share of Imports by Country /Region of Origin, 2013-2015	56
Figure 23:	Uganda's Percentage Share of Domestic Exports by Destination, 2013-2015	56
Figure 24:	Uganda's Re-exports as a Percentage of Total Exports, 2011-2015	57
Figure 25:	Uganda's Trade with EAC Partner States, 2011-2015	.57

ACRONYMS

AfDB African Development Bank

BOT Bank of Tanzania **BOU** Bank of Uganda **CBK** Central Bank of Kenya CET Common External Tariff

COMESA Common Market for Eastern and Southern Africa

EAC East African Community

ECOWAS Economic Community for West African States EDC Economic and Development Cooperation

EPA Economic Partnership Agreement

EU **European Union**

FDI Foreign Direct Investment

FRW Rwanda Francs

Gross Domestic Product GDP GNS **Gross National Savings** International Monetary Fund **IMF**

KNBS Kenya National Bureau of Statistics

Kenya Revenue Authority KRA

NMC **National Monitoring Committees**

Non-Tariff Barriers **NTBs** RO Rules of Origin Rest of Africa **ROA ROW** Rest of the World

Southern Africa Development Community SADC

SCT Single Customs Territory

Sectoral Council on Trade, Industry, Finance and Investment **SCTIFI**

SOLAS Safety of Life at Sea

TRA Tanzania Revenue Authority **UBOS** Uganda Bureau of Statistics

UK United Kingdom

URA Uganda Revenue Authority United States of America **USA WTO** World Trade Report

AGOA

African Growth and Opportunities Act

CPI **Consumer Price Index**

TIFA Trade and Investment Framework Agreement

Ken Invest Kenya Investment Authority TIC Tanzania Investment Centre

ZIPA Zanzibar Investment Promotion Agency

UIA **Uganda Investment Authority RDB** Rwanda Development Board

Burundi Investment Promotion Authority API

IPAs Investment Promotion Agencies

TBP Time Bound Programme

EALA East African Legislative Assembly

TFTA Tripartite Free Trade Area

ICT Information and Communication Technology

KRA Kenya Revenue Authority

KNBS Kenya National Bureau of Statistics

RRA Rwanda Revenue Authority

National Institute of Statistics of Rwanda NISR

UNCTAD United Nations Conference on Trade and Development

OPENING STATEMENT DURING THE LAUNCHING CEREMONY

One of the underlying facets of a Customs Union and Common Market is generation, analysis and dissemination of data relating to trade, investment and other key variables that constitute the integration milestones. This becomes even more fundamental with a Monetary Union that requires sustainable measurement and keeping track of the macro-economic performance. Since 2005, the EAC has been producing Trade reports focusing on trade, revenue and investment flows.



This EAC Trade and Investment Report analyses the trade and investment flows in 2015. Its main purpose is to gauge EAC trade performance in the global macro-economic and trade contexts and particularly analyses the intra-EAC trade in goods for the year under review, EAC trade with the rest of the world, tax exemptions, revenue yield and investment flows of Partner States. It also highlights challenges and provides recommendations which inform policy direction.

The Trade reports for the last 11 years have shown that intra EAC trade has grown from \$1.5 billion in 2005 to \$5.1 billion in 2015 with the highest level being \$5.8 billion in 2013. The Revenue collections have also continued to exhibit positive growth on year to year basis in all the Partner states. The EAC has also witnessed exponential growth in Foreign Direct Investment and Intra EAC investment flows. Although not yet at the desired levels, the trend gives indication that EAC is becoming an attraction of viable investment projects. The flows depicted by these reports are supported by other empirical studies such as the Regional integration Index of 2016 carried out by Economic Commission for Africa and Africa Development Bank and the improved rankings in the Doing Business Reports of the World Bank.

On the flipside of the positive performance over period since 2005, EAC intra-trade performance in 2015 depicted a downward trend with a decrease of 10 percent from US\$5.6 billion in 2014 to US\$5.1 billion. Investment flows in 2015 also declined by 16.4% from the previous year although the total investment was nearly double than that of 2012 and 2013. Likewise the trade deficit with the rest of the world continued to increase in 2015. The one year disparity may not be a good measure for the future trends given that 2016 may have experienced a rebound in the fundamental parameters used in the reporting.

The EAC Trade and Investment Report 2015 reveal the challenges that impede trade in EAC as Non-Tariff Barriers (NTBs) that raised the cost of doing business; poor infrastructure at the ports and along the main transport corridors; exemption regime that distorts the implementation of the CET; low value addition in the Region that affects the export earnings of the Partner States; lack of human and financial resources by the implementing agencies such as the investment agencies; delays in conclusion of trade agreements; investment related policies and strategies that are not harmonized at the regional level; and cumbersome administrative and regulatory practices with regard to registering a business and getting licenses.

I have underscored the above details and figures to show the importance of this trade and investment report which is very useful tool in tracking our performance and essential in guiding us develop corrective measures. I note that this report is of 2015 and wish to ask the Secretariat to make these report more timely such that EAC can use them valuably immediately after the reporting period.

With these remarks I wish on behalf of the Council, to launch the EAC Trade and Investment Report 2015.

Rt. Hon. Ali M. Kirunda Kivejinja Chairperson of the EAC Council of Ministers



In 2015 the EAC Secretariat in collaboration with Partner States continued to accomplish major strides to deepen the regional integration agenda particularly in the implementation of the Single Customs Territory (SCT), which started as a pilot along the Northern and Central corridors in 2014. It was consolidated in 2015 through finalization of key operational instruments. These included revision of SCT business manuals, development of SCT Monitoring and Evaluation Tool, development of the Framework for Deployment of Staff in other Partner States, and revision of the Enforcement and Compliance Framework. The instruments were adopted and are being applied by the Partner States. To ensure real time flow of information and minimum clearance time for goods, ports and customs system interconnectivity was further enhanced. The Secretariat and Partner States Customs administration are progressively expanding the scope of goods covered under the SCT in all Partner States. Another great milestone achieved during the period was the coming into force of the revised EAC Rules of Origin, 2015 that came into effect in January the same year. The new EAC Rules of Origin are simpler and do promote value addition and investment in the EAC. A Manual to guide the application of the EAC Rules of Origin, 2015 has been developed and adopted.

The EAC Trade Report 2015 presents detailed analysis of trade and investment flows within the EAC Region and between the Region and the rest of the world. I am convinced that the trade and investment data presented in this report will be of great importance to Partner States, Development Partners, Investors, Academia, Civil Society, Researchers and other Stakeholders.

In summary the trade report shows that the EAC total trade in goods decreased by 7.4 percent from US\$ 59.8 billion in 2014 to US\$ 55.4 billion in 2015. The total EAC exports in 2015 decreased by 17.5 percent from US\$ 19.4 billion in 2014 to US\$ 16.0 billion in 2015. Total EAC imports decreased by a modest 2.5 percent from US\$ 40.4 billion in 2014 to US\$ 39.4 billion in 2015.

The EAC Trade Report 2015 shows that the value of intra-EAC trade declined by 10.0 percent from US\$ 5.6 billion in 2014 to US \$ 5.1 billion. The decline was attributed to the decreases of 8.3 percent, 19.2 percent and 27.5 percent in the value of total trade for Kenya, Tanzania and Rwanda, respectively. During the period, the total intra-EAC exports decreased by 3.2 percent from US\$ 3.2 billion in 2014 to US\$ 3.1 billion in 2015. The value of total intra-EAC imports decreased by 19.2 percent from US\$ 2.4 billion in 2014 to US\$ 1.9 billion in 2015.

The Secretariat will continue to look for more resources to enrich the coverage of the Trade Report and widen its scope to include EAC trade in services data so that in future it could publish a holistic trade report. However, this will depend on the availability of additional resources to undertake the comprehensive task.

The timely publication of EAC Trade Reports is of great necessity to satisfy the expectations of our stakeholders who heavily rely on trade and investment data presented in the Trade Report to make informed decisions to promote the regional integration agenda.

I would like to deeply acknowledge the Development Partners especially TradeMark East Africa who have continued to support the EAC integration process by funding the preparation, production and printing of EAC Trade Reports. TMEA also provided technical assistance in form of a consultant to improve the quality of this year's Trade Report. The Secretariat would like to recognize TMEA for this great support.

I also take this opportunity to appreciate the efforts of the Partner States' Experts from various institutions who contributed and/or participated in the preparation of the EAC Trade Report 2015. Similarly, I thank the EAC officers from the Directorate of Customs, Trade and Investment and Statistics departments for their contribution in the compilation of this EAC Trade Report. The Secretariat is highly privileged to accomplish this great task because of their timely contributions.

> Amb. Liberate Mfumukeko Secretary General, EAC

The East African Community is one of the fastest growing integration arrangements in Africa and is set to expand with the application of the Republic of South Sudan to join the bloc. During the year, the EAC continued its quest towards full economic integration with remarkable progress in the implementation of the Single Customs Territory (SCT) including the upgrade of Regional infrastructure especially the ports of Mombasa and Dar es Salaam, roads, airports and border posts. Implementation of the SCT is set to reduce the cost of doing business by eliminating duplication of processes.

EAC is also looking to improve trade beyond the SCT by promoting trade facilitation initiatives with other trading blocs. These initiatives include the EAC-EUEPAs, AGOA, COMESA-EAC-SADC Tripartite Agreement as well as the EAC-US Investment Partnership Agreement.

This EAC Trade Report presents the status and analysis of the trade and investment sectors of the five Partner States in the context of the global trade and investment performance in 2015 as well as an analysis of the revenue performance. The data reveals that the East African Partner States economies continued to grow in 2015 despite the global economic slowdown that affected many economies.

The real GDP growth of the East African Region as a whole remained positive, averaging 5.7 percent over the year. Tanzania, Kenya and Uganda maintained positive growth while Rwanda and Burundi's economic growth declined over the year. EAC has continued to experience a trade deficit with the Rest of the World (RoW). During 2015, the trade deficit for the EAC grew by 11.3 percent to US\$ 23.4 billion up from US \$21.0 billion in 2014. While, FDI inflows into the region decreased by 16.4 percent to US\$ 7.2 billion from US\$ 8.6 billion in 2014 as a result of a decrease in FDI to the United Republic of Tanzania and Uganda while there was growth of FDI inflows into Kenya and Rwanda. Overall investment inflows into the EAC for 2015 were meagre by global standards accounting for only about one percent of global investment inflows during the year. To encourage investment promotion, the Region continued to offer exemptions and incentives that exempt from import duty and other charges of equivalent effect, imports for manufacture of goods destined for export markets. While the total duty foregone decreased by 0.8 percent to US\$ 1.59 billion in 2015 from US\$ 1.6 billion in 2014 as a result of elimination of some exemptions by Partner States, it was still substantial and negatively affected the total revenue yield of the Partner States.

In spite of the growth in trade and investment, 2015 exhibited continued sluggish performance that was witnessed in 2014. Trade in goods volumes as well as investment inflows remained flat or declined as a result of a number of challenges: Non-Tariff Barriers (NTBs) that raised the cost of doing business and affect intra-Regional trade which decreased by 10.0% in 2015 due to: poor infrastructure at the ports and along the main transport corridors; discretion in the implementation of the exemption regime that distorts the implementation of the CET; and low value addition in the Region that affects the export earnings of the Partner States. Also the Region is yet to develop a comprehensive investment strategy to promote all countries as a single investment destination. National-level investment promotion agencies at the Partner State level are constrained by lack of human and financial resources and national governments still exercise cumbersome regulatory and administrative policies that impact negatively on investment promotion.

TO MITIGATE THIS UN-FAVOURABLE TRADE POSITION IN EAC, THE REPORT PROPOSES THE FOLLOWING KEY POLICY RECOMMENDATIONS:

- Take deliberate steps to reduce the cost of doing business in order to boost exports and investments.
- Adopt a more holistic and coherent approach to attract investment through development of policies that support investment promotion.
- Conclude trade and investments agreements with key trading partners.
- Enhance value addition of EAC export products.

The report is structured in Eight chapters including this introduction. Chapter Two gives an overview of macroeconomic and trade developments at the Global and Regional levels. Chapter Three is on EAC trade developments at the EAC Partner States level. Chapter Four covers detailed analysis of trade performance for each of the EAC Partner States. The chapter also discusses the challenges to improved trade in goods performance in the Region. Chapter Five reviews the special category considerations in the implementation of the Common External Tariff (CET) of the Customs Union Protocol. Chapter Six analyses customs revenue performance of the Partner States. The chapter highlights the performance of the different categories of duties that are imposed in the process of importing commodities into the Region. Chapter Seven covers investment flows in the EAC Region. The chapter provides the Global and Africa perspective with regard to investments trends and patterns. The chapter reviews the EAC investment trends, patterns, and the key constraints to investment attraction faced by the EAC.

CHAPTER 1:

THE EAST AFRICAN COMMUNITY INTEGRATION PROCESS

1.1 BACKGROUND

The East African Community (EAC) comprises the Republic of Burundi, Republic of Kenya, Republic of Rwanda, Republic of Uganda and the United Republic of Tanzania. The EAC will further expand with the admission of the Republic of South Sudan to join the bloc. It is one of the fastest growing integration arrangements on the African Continent. The Treaty for the establishment of the EAC was signed in 1999 and came into force on 7th July 2000. Since then, the EAC Customs Union which was established in March 2005 has made significant progress. In 2010, the EAC established a Common Market. It signed the Monetary Union in 2013 that will come into force in 2023 and aims for the political federation as the ultimate goal.

The EAC is currently upgrading major regional infrastructure projects which include ports, roads, airports and construction of one stop border posts. Improvements at Mombasa included the completion of berth No. 19, completion of new container terminal (berths 20-23) with an annual capacity of 550,000 TEUs. Efforts commenced for relocation of Kipevu Oil Terminal and Implementation of Safety of Life at Sea (SOLAS) Requirement on Container Weight verification. The major improvements at the Dar es Salaam port include the ongoing Dar es Salaam Port Gateway Project improvement which covers deepening and strengthening of existing Berths 1 to 7, to between 13 to 15 m below CD; Deepening and widening the entrance channel and turning basin in the port to the end of Berth 14, to between 13 to 15 m below CD; and the implementation of SOLAS Requirement on Container Weight verification. These infrastructure developments are aimed at reducing the cost of doing business, improve competitiveness domestically and in the global market thereby increasing trade and investment in the region, which in turn will improve the quality of life for all East Africans.

1.2 **OVERVIEW OF EAC INTEGRATION**

Customs Union

Partner States are committed to a road map for a fully-fledged Customs Union as set out in the Treaty and the Customs Union Protocol. The rationale for a fully-fledged customs union is to minimize and ultimately facilitate seamless movement of goods. Over the last three years, a number of activities aimed at implementation of the fully-fledged customs union were implemented. These included installation of web-based IT systems for data capture in all revenue authorities, mutual recognition of quality standards within the EAC framework and a tracking mechanism for transit cargo.

Establishment of EAC Single Customs Territory

The attainment of the Single Customs Territory is premised on the need to consolidate the implementation of the Customs Union in accordance with the Treaty establishing the EAC and the Protocol. This framework spells out the main pillars of the Single Customs Territory. The main pillars are Free Circulation of Goods, Revenue Management and the Legal and Institutional Framework.

Partner States agreed on the principle whereby goods originating from one Partner State easily cross to another and goods imported from outside the Customs Union once entered are free to circulate within the EAC. The destination principle was adopted where assessment and collection of revenue is at the first point of entry and revenue are paid in the destination Partner State subject to the fulfilment of key pre-conditions particularly the use of electronic technology for the assessment, payment and transfer of funds. Also, the implementation of the SCT will necessitate the review of some aspects of the current legal and institutional framework of the Customs Union.

A Single Customs Territory (SCT) reduces the cost of doing business by eliminating duplication of processes. It also reduces administrative costs, regulatory requirements and the risks associated with non-compliance on the transit of goods. The SCT enhances trade in locally produced goods, particularly agricultural goods and boosts the relationship between the private and public sectors. It also acts as a springboard for attracting foreign, domestic and cross-border investment.

The framework on the operationalization of the Single Customs Territory was adopted in 2014. Five Technical Working Groups (TWGs) were established to steer implementation of activities targeted to ensure that the SCT is fully operational. During 2015, the Technical Working Groups initiated a number of reforms under the Customs Business Systems Enhancement Project (BSEP). These included the Ascyudda World, the Electronic Cargo Tracking System (ECTS) and the Authorised Economic Operator (AEO). Also, the Electronic Single Window (ESW)-a one-stop electronic trade clearance platform to support, simplify and automate trade procedures and improve the doing business environment for the SCT to prosper- was established.

The implementation of the SCT was enhanced by the construction of One-Stop Border Posts (OSBP) linked through Integrated Border Management systems (IBM) to support the coordination of all agencies operating at the border posts. Similarly, initiatives to support elimination of Non-Tariff Barriers (NTBs) and reduce delays in movement of goods were initiated in the Partner States. Partner States held many bilateral meetings aimed at eliminating NTBs between themselves. Quality standards and testing of goods imported into the country were boosted through the setting up of smaller quality testing laboratories to enable goods to be tested without subjecting them to unnecessary delays.

The institutional framework and systems for delivery of the Community agenda were further strengthened through closer engagement between the Secretariat and the East African Legislative Assembly (EALA) as well as the East African Court of Justice (EACJ) as well as the EABC.

The implementation of SCT led to a number of achievements which include full roll out of all intra trade goods for all Partner States cleared under SCT, reduction in the number of multiple declarations and eliminated duplicate processes at the point of entry in the EAC and at final destination. Also cargo moving within EAC is subjected to a single regional bond guarantee, reduced clearance time from Mombasa to Uganda from 18 – 22 days to 4-6 days, Mombasa to Rwanda from 22 days to 6 days, Dar es salaam to Kigali /Bujumbura from 18 – 21 days to 3 - 4 days and reduced turnaround times for transporters from 1 to 3 round trips from Mombasa to Kampala/Kigali in a month and 2 to 4 round trips per month from Dar es Salaam to Kigali.

The ongoing cooperation with the regional private sector bodies, mainly the East African Business Council (EABC), Confederation of Informal Sector Organizations in EAC (EA-CISO) and through trade and investment promotion conferences builds the foundation upon which private sector networks are being expanded.

The EAC Rules of Origin came into force in January, 2015 after their gazettement vide Legal Notice No. EAC/3/2015 of 23rd January, 2015. The revised EAC Rules of Origin are trade facilitative, simpler and supportive of the EAC market. They promote investment in the value adding activities.

EAC TRADING ARRANGEMENTS WITH OTHER REGIONAL BLOCS 1.3

The EAC continued to improve its trade arrangements through promotion of the following trade facilitation initiatives.

EAC-EU EPA Negotiations

The EAC-EU EPA provisions cover: Trade in goods; Agriculture; Economic and Development cooperation; Institutional provisions; Dispute avoidance and settlement; General exceptions; General and final provisions; and related Annexes and Protocols. The agreement also contains an extensive chapter on fisheries - aiming mainly to reinforce cooperation on the sustainable use of resources - and provides further negotiations on services and trade-related rules in the future.

The EAC has committed to liberalise the equivalent of 82.6 percent of imports from the EU by value. Currently, more than half of these imports are already imported duty free, not only from the EU but from the entire world under the EAC Customs Union. The remaining trade between the two blocs will be progressively liberalised within 15 years from the time the EPA agreement enters into force.

The EAC-EU EPA text was agreed by the chief negotiators initialled and reviewed by EAC and EU lawyers on 11th September 2015. The text was sent for translation in order to pave the way to the signing and ratification of the EPA in 2016.

The African Growth and Opportunity Act (AGOA)

The Republic of Gabon and the United States of America hosted the annual US-Sub Saharan Africa Trade and Economic Cooperation Forum, (AGOA) in Libreville, Gabon. The 2015 Forum provided a unique opportunity to: celebrate the recent reauthorization of AGOA; take stock of AGOA's successes over the previous 15 years; strategise for the next 10 years under AGOA; and launch a dialogue on the shared vision for future of US-Africa trade.

The Secretariat and Partner States developed a Regional AGOA Strategy. The EAC AGOA Strategy intends to catalyse and invigorate conditions that facilitate maximum utilization of benefits portended in AGOA. The strategy's objectives are to: increase production and export of tradable products; diversify products exported to the US from EAC Region; intensify value addition; and promote investment.

COMESA, EAC, SADC Tripartite FTA

The TFTA agreement was signed on 10th June 2015 in Sharm el Sheikh, Egypt during the 3rd Tripartite Summit of Heads of State and Government. The Agreement will come into force 30 days after the 14 Tripartite Member/Partner States have deposited their instruments of ratification. The Tripartite Summit also signed the Sharm el Sheikh Declaration launching the Tripartite FTA

and commencement of Phase II of the tripartite negotiations and adopted a Tripartite FTA Post Signature Implementation Roadmap. Work is on-going to finalize the outstanding issues under the phase 1 of the Tripartite Negotiations namely: Rules of Origin, Trade remedies and tariff negotiations. Work is also in progress to finalize the Agreement on Movement of Business Persons; and on the Industrial Development and Infrastructure pillars.


EAC-US Trade and Investment Partnership Agreement

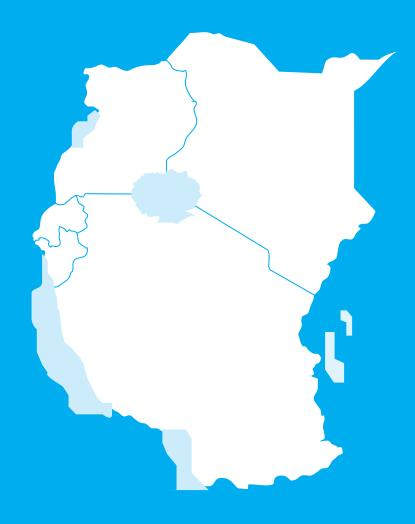
The EAC-US Cooperation Agreement on Trade Facilitation, Sanitary and Phytosanitary (SPS) measures and Technical Barriers to Trade (TBT) was signed on 26th February 2015 during the EAC-US Ministerial meeting in Washington D.C. The objective of the Agreement is to increase exports, expand investment, enhance job creation and economic growth. The EAC-US Trade and Investment Partnership has the following components: Cooperation Agreement on Trade Facilitation, SPS and TBT; Regional Investment Treaty; Continued Capacity Building; and, Commercial Dialogue. The EAC Secretariat developed draft work plans on Trade Facilitation, SPS and TBT which were considered by the Technical Officials of the EAC and US during a joint meeting held in August 2015.

EXPORT PROMOTION ACTIVITIES 1.4

East African Community Special Economic Zones

In order to attract investment and promote industrialization in the Region, the Sectoral Council on Trade, Industry, Finance an Investment (SCTIFI) approved in principle the establishment of various Special Economic Zones (SEZs) schemes in the Region. The schemes include among others, Industrial Parks, Free Trade Zones, Tourist Parks, ICT Parks, Science and Technological Parks as provided under Article 32 of the EAC Customs Union Protocol. In order to support implementation of the protocol, SCTIFI directed the EAC Secretariat to draft regulations on the various investment promotion initiatives under the SEZ scheme. Drafting the SEZ regulations commenced in May 2015 and once complete and adopted by the Council, the Regulations will provide a clear and harmonised framework for the development, operations and management of SEZs in the Region.





CHAPTER 2:

OVERVIEW OF MACRO-ECONOMIC AND TRADE DEVELOPMENTS

2.1 **GLOBAL ECONOMIC GROWTH OUTLOOK**

According to the World Economic Outlook 2016, global real GDP growth for 2015 decreased to 3.1 percent compared to 3.4 percent growth in 2014 as shown in table 2.1. According to the World Trade Report 2015, real GDP growth in the developed economies as a whole remained stagnant at 1.9 percent similar to the 2014 real GDP growth. Among the developed countries, the real GDP growth in the US remained stagnant at 2.4 percent similar to the growth registered in 2014 while the Euro Zone recorded a growth of 1.7 percent in 2015 compared to 0.9 per cent in 2014. Growth in emerging markets decreased by 0.6 percent from 4.6 percent in 2014 to 4.0 percent in 2015. The slow growth was attributed to declining commodity prices especially crude oil and metal prices, capital market volatility and reduced capital flows as well as the contraction of China whose growth was recorded at 6.9 percent in 2015, down from 7.3 percent in 2014.

In 2015 headline inflations decreased in the developing as well as developed countries. According to the IMF (2016), the fall in headline inflation could be attributed to the fall in commodity prices especially crude oil and mineral ores. With the exception of Brazil, Russia and Venezuela, inflation in emerging markets decreased from 4.5 percent in 2014 to 4.2 percent. Similarly, inflation in developed economies also declined during the year. In the US, inflation declined to 0.1 percent while in Japan, inflation deceased to 1.5 percent by end of 2015. In other smaller advanced economies especially in Eastern Europe and Asia, inflation remained low in 2015. In China, consumer price index inflation was 1.5 percent in 2015.

World Bank (2016) shows that the weakening global commodity prices and specific economic shocks in 2014 and 2015 resulted into depreciation of global currencies especially in emerging markets with flexible exchange regimes. Among the more advanced economies, there were only modest changes. In real effective terms, the Euro appreciated by 3.7 percent and the US dollar by 2.3 percent. Financial market volatility over the later part of 2014 and throughout 2015 was attributed to the slowdown of global economies especially in China and India. This led to lower equity prices and higher interest rate spreads on safe assets. Household credit also grew in 2015 in the US and the Euro Zone (excluding Greece) as a result of improved financial conditions among small and medium enterprises and households.

TABLE 1: SUMMARY OF GLOBAL ECONOMIC GROWTH PERFORMANCE

REGION/ COUNTRY	2011	2012	2013	2014	2015
Global	3.9	3.2	3.4	3.4	3.1
Advanced Economies	1.7	1.5	1.4	1.9	1.9
USA	1.8	2.8	2.2	2.4	2.4
Euro Area	1.5	-0.6	-0.4	0.9	1.7
United Kingdom	1.1	0.2	1.7	3.1	2.2
Japan	-0.6	2	1.6	0.0	0.5
Emerging Markets and Developing Asia	6.2	4.9	5.0	4.6	4.0
China	9.3	7.7	7.0	7.3	6.9
India	6.3	3.2	7.7	7.2	7.6
Middle East and North Africa	3.9	4.6	2.4	2.7	2.3
Sub -Saharan Africa	5.5	4.9	5.2	5.1	3.3
South Africa	3.5	2.5	2.2	1.6	1.3

Source: IMF, World Economic Outlook, Update July, 2016

2.1.1 AFRICA ECONOMIC OUTLOOK

According to the African Development Bank's Africa Economic Outlook 2016, the rate of growth of Africa's economies increased by about 0.6 percent to 4.5 percent in 2015 from 3.9 percent in 2014. This was a positive development after sluggish growth in 2013. Despite the growth, some resource rich countries on the continent experienced an economic downturn due to falling global crude oil prices. The economic growth of Sub-Saharan Africa decreased to 4.5 percent in 2015 from 5.2 percent in 2014. The slowdown in growth can be attributed to deteriorating commodity prices as well as falling global demand for exports from the Region.

GLOBAL TRADE OUTLOOK 2.2

According to the Global Trade Report 2016, global trade in goods grew by 2.8 percent in 2015. This was a modest increase of 0.3 percent compared to growth in 2014. Several factors are advanced to explain the slow goods trade growth in 2015. These included the weak economic recovery from the 2009 economic crisis that affected global demand. Currency exchange fluctuations including an appreciation of about 15 percent of the US dollar against most of the world currencies and collapsing oil and metal prices affected import demand for a majority of exporting countries. In US dollar terms, the global trade in goods in 2015 grew by only 0.6 percent to US\$ 18.93 trillion up from US\$ 18.5 trillion in 2014. Developed countries' share of global trade in goods declined although it still constitutes over 50 percent of the value of global trade in goods.

TABLE 2: GLOBAL TRADE: ANNUAL PERCENTAGE GROWTH, 2011-2015

REGION/ COUNTRY	2011	2012	2013	2014	2015
Global	3.9	3.2	3.4	3.4	3.1
Advanced Economies	1.7	1.5	1.4	1.9	1.9
USA	1.8	2.8	2.2	2.4	2.4
Euro Area	1.5	-0.6	-0.4	0.9	1.7
United Kingdom	1.1	0.2	1.7	3.1	2.2
Japan	-0.6	2	1.6	0.0	0.5
Emerging Markets and Developing	6.2	4.9	5.0	4.6	4.0
Asia					
China	9.3	7.7	7.0	7.3	6.9
India	6.3	3.2	7.7	7.2	7.6
Middle East and North Africa	3.9	4.6	2.4	2.7	2.3
Sub -Saharan Africa	5.5	4.9	5.2	5.1	3.3
South Africa	3.5	2.5	2.2	1.6	1.3

Source: WTO Secretariat 2016

While the growth of export volumes was modest during 2015, exports of developing countries continued to grow faster at about 3.3 percent compared to exports from developed countries that grew at 2.6 percent. At the same time, imports destined to developed countries increased by 4.5 percent while imports destined to developing countries only increased modestly at 0.2 percent.

In regional terms, South America registered the lowest import growth due to recessionary pressures in the big South American's economies especially Brazil. Crude oil as well as machinery, communication equipment and motors constituted a large proportion of international trade in value terms. Although the price of crude oil continued to fall over the last two years, crude oil sales alone in value terms amounted to about US\$ 3.4 trillion over the period 2014-2015. At the same time, the value of global trade in machinery accounted for about US\$ 3.0 trillion over the same period. Trade in light engineering, textiles and agricultural commodities over the period averaged about US\$ 1.6 billion or less than 10 percent of global merchandise trade.

According to the Asia Pacific Trade and Investment Report 2015, the contribution of Asia to import volumes was substantial although the overall impact declined as a result of slowing down in growth of China and other Asian economies. Asia contributed only about 0.6 percent of the global increase amounting to about 23 percent in world import trade while Europe contributed about 1.5 percent of the 2.6 percent in growth in world import trade mainly due to the rebounding of the intra- EU trade over the 2015 period. North America contributed about 1.1 percent of the global import growth while there was negative growth registered in Africa and the Middle East.

2.2.1 TRENDS IN AFRICAN TRADING

About 27 percent of Africa's trade was dominated by China with most of the goods exported including crude oil, metals and other primary products. Intra-Africa trade also expanded in 2015 accounting for about 18 percent of total trade up from 16 percent in 2014 with manufactured products accounting for over 60 percent of the intra-Regional trade. The European Union remained a key export partner for African commodities, although exports to EU increased only marginally by 0.2 percent in 2015. On the other hand, trade between Africa and the United States declined in 2015 to US\$ 70.5billion. Proposals for enhancing intra-Africa trade include the implementation of the Tripartite Free Trade Area (TFTA) as well as the establishment of the Continental Free Trade Area (CFTA).

2.3 **EAC ECONOMIC GROWTH**

According to the African Development Bank's Africa Economic Outlook 2015 East Africa's growth decreased in 2015 to 5.6 percent from over 7 percent in 2014. Despite the reduction in real GDP growth during 2015, East Africa remained among Africa's fastest growing regions. Growth in East Africa was driven by the services sector although the construction and industrial sectors contributed significantly to growth in the goods sector of Regional trade among East African countries. Also, there are differences in the growth of the member countries that make up the EAC.



2.3.1 **BURUNDI**

Economic Growth

During 2015, Burundi's economy recorded a recession with growth recorded as negative 3.9 per cent, against a growth of 4.5 percent in 2014. The decrease was mainly linked on the negative growth in primary sector by negative 3.6 percent in 2015 against a growth of 3.7 percent in 2014 Growth in secondary sectors was negative 14.1 percent in 2015 compared to a growth of 7.4 percent in 2014. The services sector decelerated and grew by 2.0 percent in 2015 against a growth of 4.4 percent in 2014. In primary sector, this decline of production is linked to the decrease in food production. Food production grew by negative 3.6 in 2015 compared to a growth of 3.7 percent reported in 2014. Food crops grew by negative 4.7 percent in 2015 compared to a growth of 3.4 percent in 2014 Agricultural export growth was registered at 1.9 percent in 2015 compared to a growth of 12.2 percent in 2014.

The secondary sector has suffered from the underperformance of food industries whose growth was negative 4.0 percent in 2015 compared to a growth of 2.0 percent in 2014. The manufacturing sector growth was negative 4.4 percent in 2015 compared to a growth of 17.7 percent in 2014. The construction sector growth was registered at negative 35.1 percent down from a growth of 9.0 percent in 2014.

The deceleration in the services sector to 2.0 percent in 2015 from 4.4 percent in 2014 was mainly due to a decrease in trade, which grew at negative 9.0 percent in 2015 compared to a growth of 5.8 percent in 2014. The transport sector growth was negative 24.8 percent in 2015 compared to a growth of 4.5 percent in 2014. This decrease in the trade and transport outweighed the growth in ICT and administration. ICT, mainly communication and internet sectors, grew by 32 percent in 2015 compared to 6.4 percent in 2015 while public administration grew by 8.2 percent in 2015 up from 0.1 percent in 2014.

Inflation

Burundi's annual inflation amounted to 5.6 percent in 2015 up from 4.4 percent in 2014. This loss of purchasing power is mainly linked with the increase of food prices to 5.8 percent in 2015 from 2.0 in 2014. The non-food prices decelerated to 5.4 percent in 2015 from 6.2 percent in 2014.

The food inflation was driven by higher prices of some products like bread and cereals which grew by 4.6 percent in 2015; meat prices grew by 5.5 percent; fish prices by 14.9 percent; fruits by 3.4 percent; and vegetables by 5.6 percent. Prices of dairy products especially milk, cheese and eggs increased by 6.6 percent and sugar and sugar products by 3.5 percent. The deceleration in non-food inflation was driven by the decrease in prices of furnishings, household equipment and routine maintenance to 6.6 percent in 2015 compared to 17.3 percent in 2014. Health sector prices grew by 3.8 percent in 2015 compared to 8.3 percent in 2014. Transport sector prices grew by 0.7 percent in 2015 compared to 6.4 percent in 2014 while prices of other goods and services grew by 6.4 percent in 2015 down from 10.4 percent in 2014.

Exchange Rate

In 2015, the Central Bank of Burundi continued to implement the exchange rate policy based on the floating exchange rate driven by market mechanisms. During this period, the Burundi franc appreciated against major foreign currencies by 3.5 percent against Swiss francs; 11.4 percent against Japanese Yen; 6.3 percent against Special Drawing Rights (SDRs); 6.3 percent against Sterling Pound; 15.2 percent against Euro; 7.3 against Kenyan shilling; 16.6 percent against Tanzanian shilling;

17.9 against Ugandan shilling; and 2.4 percent against Rwandan francs. However, Burundi francs depreciated by 1.6 percent against the US dollar.

Balance of Payments

Burundi's current account deficit stood at US\$ 371.3 million in 2015 compared to US\$ 384.5 million recorded in 2014. This was mainly due to a contraction in goods and services balance which declined to US\$ 646.6 million in 2015 from US\$ 709.6 million recorded in 2014 combined with the deceleration of secondary income to US\$ 277.7 million in 2015 from US\$ 331.9 million in 2014.

The capital and financial account recorded a sharp decrease to US\$ 365.0 million in 2015 from US\$ 387.3 million 2014 mainly due to the decline in both capital transfers to US\$ 55.6 million in 2015 from US\$ 81.8 million recorded in 2014. The financial account balance declined to US\$ 305.5 million in 2015 from US\$ 309.4 million in 2014. There was also a decrease of direct investment balance and other investments balance to US\$ 49.9 million in 2015 from US\$ 81.7 million in 2014 and to US\$ 86.8 million in 2015 from US\$ 176.9 million in 2014, respectively.

National Savings

Domestic consumption, which amounted to US\$ 3.3 billion, exceeded the Gross Domestic Product of US\$ 2.8 billion. Consequently, gross domestic savings fell to negative US\$ 506. 3 million in 2015 compared to US\$ 23.2 million in 2014. Gross national savings decreased to US\$ 230.8 million in 2015 from US\$ 348.4 million in 2014. This was due to higher consumption and decrease of primary and secondary incomes to US\$ 275.4 in 2015from US\$ 325.2 million in 2014. The net lending of the economy remained almost the same levelat about US\$ 405.37 million in 2015 similar to US\$ 403.92 million in 2014. There was a drop in investment to US\$ 172.1 million in 2015 from US\$ 753.5 million in 2014.

External Debt

External debt stock increased by 5.9 percent to US\$ 442.6 million in 2015 from US\$ 424.5 million in 2014. This growth resulted from new drawings of US\$ 19.9 million and capital gains from revaluation of US\$ 9.2 million which exceeded the repayment of principal of US\$ 4.2 million. The new drawings were related to direct debt to finance the road sector, agriculture, energy and other public equipment.

The public external debt primarily funded public sector infrastructure, various projects, productive sectors and social sectors whose relative shares represented 47.5 percent, 26.9 percent, 18.0 percent and 8.3 percent of the total outstanding public external debt, respectively. Over 99 percent of external debt was concessional of which 76 percent was from multilateral sources while 14 percent was bilateral debt.



2.3.2 KENYA

Economic Growth

Kenya's economy remained resilient in 2015, growing by 5.6 percent in 2015 up from 5.3 percent in 2014. The growth was supported by significant infrastructure investments, improvement in agricultural productivity and lower energy prices. The sectors which registered strong performance were agriculture, manufacturing, construction, transport and storage and financial services sector which grew by 5.6 per cent, 3.5 per cent, 13.6 per cent, 7.1 percent and 8.7 per cent, respectively. Growth in the construction sector was attributed to increased investment in infrastructure development such as the Standard Gauge Railway (SGR) and roads project as well as real estate development. Growth in agriculture was attributed to improved animal production. Growth in the financial services sector was buoyed by enhanced financial innovations in the sector.

Inflation

Kenya's annual average inflation declined to 6.6 percent in 2015 from 6.9 percent in 2014, mainly on account of lower oil prices, low cost geothermal energy and prudent monetary policy. However, the overall month on month inflation exceeded the 7.5 percent upper bound of the Government target range to average at 8.0 percent in December 2015 from 6 percent in December 2014. The adverse situation is attributed to drought conditions early in the year, which pushed up the prices of potatoes, tomatoes, milk, cabbages, beans and onions; and the impact of the revised excise taxes that was effected from 1st December, 2015.

Exchange Rate

In Kenya the foreign exchange market remained generally stable during 2015, trading at an average of 98.18 per US\$, compared to 87.92 per US\$ in 2014. Despite the general stability in the Shilling for most of 2015, the foreign exchange market recorded a sharp depreciation from April to September 2015, on account of volatility in the global financial market and some indiscipline in the foreign exchange markets. Consequently,



the CBK raised the policy rate by 300 basis points between May and July 2015 to mitigate the impact of the volatility on inflation expectations. This resulted to stability in the Shilling during the third quarter of 2015.

Balance of Payments

In Kenya the overall balance of payments recorded a surplus of US\$ 254 million in 2015 compared to a deficit of US\$ 1,454 million in 2014. The improvement in the overall balance reflected a reduction in the liabilities in the financial account and the improvement in the current account balance.



The current account balance improved to a deficit of 6.8 percent of GDP in 2015 from a deficit of 9.8 percent of GDP in 2014. The narrowing of the current account balance was attributed to a lower import bill which more than offset declining exports receipts. The lower import bill was on account of lower oil prices in the international market. The financial account was in surplus reflecting higher inflows, specifically through project loans to finance the Standard Gauge Railway project underway.

The deficit in the financial account declined to US\$ 5,070 million in 2015 from US\$ 7,010 million in 2014, reflecting an increase in net acquisition of all categories of financial assets (Foreign Direct Investment, Portfolio Investment and Other Investments) as well as reduction in net liabilities especially the Portfolio Investment.

National savings

The level of gross savings increased by 6.8 percent to US\$ 7,291.8 million in 2015 compared to US\$ 6,829.4 million in 2014. As a share of GDP, the gross savings increased to 11.5 percent from 11.1 percent over the same period, reflecting higher savings relative to consumption, following the introduction of financial innovation products in the market.

External Debt

The overall debt stood at US\$ 26.4 billion (22.9 percent of GDP) as at the end of fiscal year 2014/2015 and comprised bilateral, multilateral and internal debts which constituted 17.1, 26.3 and 45.3 percent of the total debt, respectively. External debt rose from US\$ 13.0 billion as at the end of fiscal year 2013/2014 to US\$ 14.4 billion as at the end of 2014/2015 fiscal year. On the other hand, the domestic debt decreased



from US\$ 12.3 billion to US\$ 11.9 billion over the same period.



2.3.3 RWANDA

Economic Growth

In 2015, the Rwandan economy grew at almost the same rate as in 2014. The growth was estimated at 6.9 percent compared to 7.0 percent in 2014. In 2015, the Services sector contributed 47 percent of GDP while the agriculture and industry sectors contributed 33 percent and 14 percent to GDP, respectively.

Inflation

In 2015, Rwanda achieved a moderate stable inflation on the account of sustained and well-coordinated monetary and fiscal policies coupled with limited inflationary pressures from trading partners and easing international commodity prices especially oil prices. The headline inflation averaged 2.5 percent over 2015 and rose to 4.5 percent in December 2015 compared to 1.8 percent recorded in December 2014.

Exchange rate

In 2015, the foreign exchange market was under relatively higher pressure mostly resulting from the strengthening of the US dollar around the world, the contagion from high depreciation of Regional currencies and associated speculative behaviour, and the decline in exports earnings. As a result, the FRW depreciated against the US\$ by 7.6 percent in 2015, trading for FRW 747.41 to the dollar from FRW 694.37 to the dollar by the end of December 2014. In the same period, the FRW appreciated by 3.2 percent versus the EURO but depreciated by 2.8 percent against the British Pound (GBP). The Rwanda Franc also appreciated by 4.6 percent, 13.5 percent and 11.6 percent against the Kenyan, Tanzanian and Ugandan shillings, respectively. The appreciation of FRW against the three Member States' shillings was mainly due to the weakening of Regional currencies against the US\$.

Balance of payments

In 2015, Rwanda's overall estimation of the balance of payments has shown a deficit of US\$ 28.4 million compared to a deficit of US\$ 90.4 million in 2014. This achievement was a result of a decrease in exports of goods, -6.8 percent compared to a low decrease in imports of -3.20 percent which are always higher than exports about fourfold. Capital grants decreased from US\$ 337.1 million in 2014 to US\$ 294.8 million in 2015.



National Savings

The Gross national savings in 2015 increased to US\$ 986.7 million from US\$ 991.8 million recorded in 2014. As a share to Nominal GDP, the percentage share of Gross National Savings decreased to 12.2 percent in 2015 from 12.5 percent reported in 2014.



External Debt

In 2015, the public external debt was mostly composed of loans from multilateral institutions, such as IDA and the African Development Bank representing 83.2 percent of total public external debt. The remaining 16.8 percent were from bilateral partners. Compared with 2014, the public external debt stock of Rwanda rose by 16.9 percent to US\$ 2.8 billion at the end of 2015 from US\$ 2.4 billion at the end of 2014. This was mainly driven by an increase of 23.5 percent of multilateral debts which rose to US\$ 260.8 million.



2.3.4 TANZANIA

Economic Growth

In 2015, Tanzanian economy maintained a growth of 7.0 percent as registered in 2014. The performance was mainly driven by the increase in production of electricity using natural gas which contributed to a boom in construction activities; and a rise in industrial and cement production.

Inflation

The overall annual average inflation in 2015 slowed down to 5.6 percent from 5.8 percent registered in 2014 mainly due to low oil prices in the World

market and also low prices of some non-food items including alcohol, tobacco and narcotics, housing, water, electricity, gas and fuel. Also furnishing, housing equipment and maintenance; health; transport; and tight monetary and prudent fiscal policies contributed to the performance.

Exchange Rate

The value of the Tanzanian shilling (TZS) compared to the US dollar depreciated marginally from January to December 2015. The rate of depreciation accelerated towards the end of the year. In 2015, the shilling was traded at an average rate of TZS 1,985.39 per US\$ compared to an average of TZS 1,652.51 to the US\$ in 2014.



Balance of Payment

In 2015, Tanzania's overall balance of payments registered a deficit of US\$ 258.4 million compared to deficit of US\$ 233.8 million recorded in 2014.Capital and financial account transactions could not fully offset the deficit in the current account. Gross official reserves amounted to US\$ 4.1 billion at the end of December 2015, and it was sufficient to cover four months of projected imports of goods and services excluding those financed by foreign direct investment.



National Savings

The level of gross national savings increased by 7.76 percent from US\$ 10.4 billion in 2014 to US\$ 11.3 billion in 2015. This was largely as a result of the increase in inflows through foreign direct investment over the past five years. A share of National Savings to GDP increased from 21.6 percent to 24.6 percent over the same period.



External Debt

The external debt stock, as at the end of December 2015 went up by US\$ 832.6 million to US\$ 15.4 billion compared US\$ 14.6 billion in 2014. The profile of external debt by borrower category shows that the central government continued to account for the largest share of about 80.8 percent amounting to US\$ 12,455.1 million while private sector debt amounted to US\$ 2,953.4 million at the end of December 2015. The increase was on account of new disbursements and accumulation of interest arrears by the private sector. External debt by creditor category shows that multilateral creditors accounted 46.8 percent of the debt followed by commercial creditors, which was 34.4 percent of the total debt.



UGANDA 2.3.5

Economic Growth

Uganda's economy registered a growth in real GDP of 5.3 percent in 2015, up from 4.8 percent in 2014. This performance was on account of investments in infrastructure improvements in food crops production as well as the development of the industry and services sectors, notably tourism. The commencement of construction of the Karuma and Isimba dams during the year contributed significantly to sustained economic growth. Overall growth

was dampened by the fall in oil prices that affected investment in the energy sector as well as lower commodity prices for coffee and cotton that reduced Uganda's export earnings. During the year, the Government continued with prudent macroeconomic policies that helped to contain government expenditure and maintain economic growth and activities.

Inflation

Uganda's annual average inflation rate rose from 4.3 percent in 2014 to 5.2 percent in 2015. Inflationary pressures rose during the year largely on account of surging food crop prices, exchange rate depreciation and increased domestic demand.

Exchange rate

The Uganda shilling (UGX) underwent significant depreciation pressures in 2015. The UGX depreciated by 24.8 percent against the US\$ from an average exchange rate of UGX 3,245.5 to the US\$ in 2014 to UGX 3,377.0 per US\$ in 2015. This was largely due to global strengthening of the US\$ against other international reserve currencies, the widening current account balance, heightened demand for foreign exchange, especially by the corporate sector, as well as speculative tendencies in the domestic foreign exchange market.

Balance of payments

Uganda's overall balance of payments in 2015 was recorded as a deficit of US\$ 396.7 million. This was a reversal from a surplus of US \$ 215.9 million registered in 2014. However, the current account deficit improved by 2.7 percent from US\$ 2,381.3 million in 2014 to US\$ 2,216.3 million in 2015, driven by a lower import bill. Official foreign exchange reserves declined to US\$ 2,843.1 million as at the end of December 2015 from US\$ 3,246.3 million as at the end of December 2014.



National Savings

In 2015, Uganda's Gross National Savings as a percent of GDP was 17.7 percent. This was higher than the 16.8 percent recorded in 2014. The world's average Gross National Savings as a percentage of GDP is averaged at 17.5 percent. This suggests that Uganda's Gross national Savings as a percent of GDP is almost matching the world's average percentage points.




External Debt

Uganda's external debt stock increased from US\$ 4.3 billion as at the end of December 2014 to US\$ 4.9 billion as at the end of December 2015. Multilateral creditors remain the major sources of external debt, accounting for 79.3 percent of debt outstanding at the end of 2015, down from 86.0 percent at the end of December 2015. The share of outstanding external debt stock owed to bilateral sources increased by 71.0 percent in 2015, to US\$ 1.0 billion, largely driven by new loans from China to finance the numerous infrastructure projects being implemented by the Government.



Kampala City





CHAPTER 3: EAC TRADE PERFORMANCE

SECTORAL DISTRIBUTION OF EAC TRADE 3.1



A large proportion of trade between East African countries and the rest of the world consists of trade in primary commodities although trade in finished products is growing. The main exports in 2015 included tea, coffee, cocoa, and horticultural products as well as mineral ores especially gold and diamond. According to the Africa Trade and Investment Report 2016, EAC is heavily dependent on imports. The key imports from the rest of the world include petroleum products, machinery electronics, motors, iron steel and plastics, pharmaceutical and cereals specifically rice.

3.2 **TOTAL EAC TRADE TRENDS**

The total EAC trade in goods is presented in table 3.1 below. The table shows that EAC recorded a 7.4 percent decline in trade to US\$ 55.4 billion in 2015 from US\$ 59.8 billion in 2014. Total EAC exports in 2015 fell by 17.5 percent to US\$ 16.0 billion from US\$ 19.4 billion in 2014. The bulk of EAC exports were destined to COMESA and the European Union amounting to 14.6 and 15 percent respectively. Intra-EAC exports amounted to 19.6 percent of total exports.

Total EAC imports fell by a modest 2.5 percent to US\$ 39.4 billion in 2015 from US\$ 40.4 billion in 2014. Imports from the EU accounted for about 13.3 percent while intra-EAC imports accounted for about 5.0 percent in 2015. Overall, the region registered a trade deficit in

2.5%

Total EAC imports fell by a modest 2.5 percent to US\$ 39.4 billion in 2015

the trade with the rest of the world. In 2015, the trade deficit for the EAC grew by 11.3 percent to US\$ 23.4 billion up from a deficit of US\$ 21.0 billion in 2014.

Imports from the EU accounted for about 13.3 percent while intra-EAC imports accounted for about 5.0 percent in 2015

TABLE 3: TRADE FLOW FOR EAC, 2011-2015 (US\$ MILLION)

								2012		2012
Exports	Total EAC Exports	14,229.66	15,989.74	14,902.70	19,374.29	29	29 15,991.34		15,991.34	15,991.34 12.4
	Intra-EAC Total Exports	2,564.1	3,155.0	3,698.6	3,230.4			3,128.3	3,128.3 23.0	3,128.3 23.0 17.2
	SADC	1,789.96	2,329.92	2,127.17	3,067.11	1	1 1,495.70		1,495.70	1,495.70 30.2
	Rest of Africa	265.39	293.21	433.80	787.48			514.98	514.98 10.5	514.98 10.5 47.9
	EU	2,520.97	2,512.99	2,183.75	2,696.84	34	34 2,401.64		2,401.64	2,401.64 -0.3
	USA	385.56	411.83	449.47	651.17	_	521.91		521.91	521.91 6.8
	Total Exports to Rest of the World	4,802.15	5,230.92	4,208.86	6,178.12	12	12 5,594.35		5,594.35	5,594.35 8.9
	Inter EAC 0/ Share to Tatal Europets	18 03	10.73	20 00	1667					
	COMESA % share to total exports	13.36	12.86	12.09	14.26	51	13:30			
	SADC % share to total exports	12.58	14.57	14.27	15.83	ω ,				
	Rest of Africa % share to total exports	1.87	1.83	2.91	4.06					
	EU % share to total exports	17.72	15.72	14.65	13.92)2				
	USA % share to total exports	2.71	2.58	3.02	3.36					
	Total exports to Rest of the World % share to total exports	33.75	32.71	28.24	31.89	9	9 34.98			
mports	Total EAC Imports	34,065.44	36,854.18	37,459.22	40,376.59	5 70		6.59 39,371.71 8.2	39,371.71	39,371.71 8.2
•	Intra-EAC Total Imports	1,919.48	2,315.74	2,107.01		ט.ט			1 9/1 /2 20 6	1,941.42
	COMESA	899.92	905 73		2,402.	45	9		1,941.42 20.6	
	SADC	2,734.52	093.23	828.27	2,402.4 1,043.7	5	9	1,941.42 1,027.40 -	1,027.40 -0.5	1,027.40 -0.5 -7.5
	Rest of Africa	212.22	2,473.56	828.27 2,189.26	2,402.45 1,043.70 2,146.65		9	1,941.42 1,027.40 - 1,895.72 -	1,941.42 20.5 1,027.40 -0.5 1,895.72 -9.5	1,027.40 -0.5 -7.5 1,895.72 -9.5 -11.5
	EU	4,872.34	2,473.56	828.27 2,189.26 127.35	2,402.45 1,043.70 2,146.65 33.60		9	1,941.42 1,027.40 1,895.72 43.70	1,941.42 20.6 1,027.40 -0.5 1,895.72 -9.5 43.70 -71.9	1,027.40 -0.5 -7.5 1,895.72 -9.5 -11.5 43.70 -71.9 113.2
	USA	1.059.71	2,473.56 59.73 5,077.53	828.27 2,189.26 127.35 4,739.60	2,402.45 1,043.70 2,146.65 33.60 5,285.84		9	1,941.42 1,027.40 1,895.72 43.70 5,237.86	1,941.42 20.0 1,027.40 -0.5 1,895.72 -9.5 43.70 -71.9 5,237.86 4.2	1,027.40 -0.5 -7.5 1,895.72 -9.5 -11.5 43.70 -71.9 113.2 5,237.86 4.2 -6.7
	Total Imports to Rest of the World	1)0000	2,473.56 59.73 5,077.53 1,190.03	828.27 2,189.26 127.35 4,739.60 1,075.44	2,402.45 1,043.70 2,146.65 33.60 5,285.84 2,421.16		9	1,941.42 1,027.40 1,895.72 43.70 5,237.86 1,770.97	1,941.42 20.0 1,027.40 -0.5 1,895.72 -9.5 43.70 -71.9 5,237.86 4.2 1,770.97 12.3	1,027.40 -0.5 -7.5 1,895.72 -9.5 -11.5 43.70 -71.9 113.2 5,237.86 4.2 -6.7 1,770.97 12.3 -9.6
	Intra-EAC% share to Total imports	22,367.25	2,473.56 59.73 5,077.53 1,190.03 24,842.35	828.27 2,189.26 127.35 4,739.60 1,075.44 26,392.29	2,402.49 1,043.70 2,146.69 33.60 5,285.84 2,421.10 27,043.:	19	9	1,941.42 1,027.40 1,895.72 43.70 5,237.86 1,770.97 9 27,454.63	1,941.42 20.0 1,027.40 -0.5 1,895.72 -9.5 43.70 -71.9 5,237.86 4.2 1,770.97 12.3 9 27,454.63 11.1	1,027.40 -0.5 -7.5 1,895.72 -9.5 -11.5 -43.70 -71.9 113.2 -5,237.86 4.2 -6.7 1,770.97 12.3 -9.6 9 27,454.63 11.1 6.2
	COMESA % share to total imports	22,367.25	2,473.56 59.73 5,077.53 1,190.03 24,842.35	828.27 2,189.26 127.35 4,739.60 1,075.44 26,392.29	2,402.4 1,043.7 2,146.6 33.60 5,285.8 2,421.1 27,043.	5 5 5 5 6 6 6 6 6 6 6 6 6 6 6 6 6 6 6 6	9 9	1,941.42 1,027.40 1,895.72 43.70 5,237.86 1,770.97 9 27,454.63	1,941.42 20.0 1,027.40 -0.5 1,895.72 -9.5 43.70 -71.9 5,237.86 4.2 1,770.97 12.3 9 27,454.63 11.1	1,027.40 -0.5 -7.5 1,895.72 -9.5 -11.5 -11.5 -11.5 -11.5 -11.2 -11.5 -11.2 -11.5 -11.2 -11.5 -11.2 -11.2 -11.2 -11.2 -11.2 -11.2 -11.2 -11.2 -11.2 -11.2 -11.2 -11.2 -11.2 -11.2 -11.2 -11.2 -11.2 -11.2 -11.2 -11.2 -11.2 -11.2 -11.2 -11.2 -11.2 -11.2 -11.2 -11.2 -11.2 -11.2 -11.2 -11.2 -11.2 -11.2 -11.2 -11.2 -11.2 -11.2 -11.2 -11.2 -11.2 -11.2 -11.2 -11.2 -11.2 -11.2 -11.2 -11.2 -11.2 -11.2 -11.2 -11.2 -11.2 -11.2 -11.2 -11.2 -11.2 -11.2 -11.2 -11.2 -11.2 -11.2 -11.2 -11.2 -11.2 -11.2 -11.2 -11.2 -11.2 -11.2 -11.2 -11.2 -11.2 -11.2 -11.2 -11.2 -11.2 -11.2 -11.2 -11.2 -11.2 -11.2 -11.2 -11.2 -11.2 -11.2 -11.2 -11.2 -11.2 -11.2 -11.2 -11.2 -11.2 -11.2 -11.2 -11.2 -11.2 -11.2 -11.2 -11.2 -11.2 -11.2 -11.2 -11.2 -11.2 -11.2 -11.2 -11.2 -11.2 -11.2 -11.2 -11.2 -11.2 -11.2 -11.2 -11.2 -11.2 -11.2 -11.2 -11.2 -11.2 -11.2 -11.2 -11.2 -11.2 -11.2 -11.2 -11.2 -11.2 -11.2 -11.2 -11.2 -11.2 -11.2 -11.2 -11.2 -11.2 -11.2 -11.2 -11.2 -11.2 -11.2 -11.2 -11.2 -11.2 -11.2 -11.2 -11.2 -11.2 -11.2 -11.2 -11.2 -11.2 -11.2 -11.2 -11.2 -11.2 -11.2 -11.2 -11.2 -11.2 -11.2 -11.2 -11.2 -11.2 -11.2 -11.2 -11.2 -11.2 -11.2 -11.2 -11.2 -11.2 -11.2 -11.2 -11.2 -11.2 -11.2 -11.2 -11.2 -11.2 -11.2 -11.2 -11.2 -11.2 -11.2 -11.2 -11.2 -11.2 -11.2 -11.2 -11.2 -11.2 -11.2 -11.2 -11.2 -11.2 -11.2 -11.2 -11.2 -11.2 -11.2 -11.2 -11.2 -11.2 -11.2 -11.2 -11.2 -11.2 -11.2 -11.2 -11.2 -11.2 -11.2 -11.2 -11.2 -11.2 -11.2 -11.2 -11.2 -11.2 -11.2 -11.2 -11.2 -11.2 -11.2 -11.2 -11.2 -11.2 -11.2 -11.2 -11.2 -11.2 -11.2 -11.2 -11.2 -11.2 -11.2 -11.2 -11.2 -11.2 -11.2 -11.2 -11.2 -11.2 -11.2 -11.2 -11.2 -11.2 -11.2 -11.2 -11.2 -11.2 -11.2 -11.2 -11.2 -11.2 -11.2 -11.2 -11.2 -11.2 -11.2 -11.2 -11.2 -11.2 -11.2 -11.2 -11.2 -11.2 -11.2 -11.2 -11.2 -11.2 -11.2 -11.2 -11.2 -11.2 -11.2 -11.2 -11.2 -11.2 -11.2 -11.2 -11.2 -11.2 -11.2 -11.2 -11.2 -11.2 -11.2 -11.2 -11.2 -11.2 -11.2 -11.2 -11.2 -11.2 -11.2 -11.2 -11.2 -11.2 -11.2 -11.2 -11.2 -11.2 -11.2 -11.2 -11.2 -11.2 -11.2 -11.2 -11.2 -11.2 -11.2 -11.2 -11.2 -11.2 -11.2 -11.2 -11.2 -11.2 -11.2 -11.2 -11.2 -11.2 -11
	SADC % share to total imports	22,367.25	2,473.56 59.73 5,077.53 1,190.03 24,842.35	828.27 2,189.26 127.35 4,739.60 1,075.44 26,392.29 5.62 2.21	2,402.49 1,043.70 2,146.69 33.60 5,285.8 2,421.10 27,043.: 5.95 5.95	19	0 0	1,941.42 1,027.40 1,895.72 43.70 5,237.86 1,770.97 9 27,454.63 4.93 2.61	1,941.42 20.0 1,027.40 -0.5 1,895.72 -9.5 43.70 -71.9 5,237.86 4.2 1,770.97 12.3 9 27,454.63 11.1 4.93 4.93	1,027.40 -0.5 -7.5 1,027.40 -0.5 -7.5 1,895.72 -9.5 -11.5 -13.2 -5,237.86 4.2 -6.7 12.3 -9.6 9 27,454.63 11.1 6.2 4.93 2.61
	Rest of Africa % share to total imports	22,367.25 5.63 2.64 8.03	2,473.56 59.73 5,077.53 1,190.03 24,842.35 6.28 2.43	828.27 2,189.26 127.35 4,739.60 1,075.44 26,392.29 5.62 2.21 5.84	2,402.45 1,043.70 2,146.65 33.60 5,285.84 2,421.16 27,043.1 5.95 5.95 5.32	9	9	1,941.42 1,027.40 1,895.72 43.70 5,237.86 1,770.97 9 27,454.63 4.93 4.93 4.81	1,941.42 20.0 1,027.40 -0.5 1,895.72 -9.5 43.70 -71.9 5,237.86 4.2 1,770.97 12.3 9 27,454.63 11.1 4.93 4.93 2.61 4.81	1,027.40 -0.5 -7.5 1,895.72 -9.5 -11.5 - 43.70 -71.9 113.2 -5,237.86 4.2 -6.7 12.3 -9.6 9 27,454.63 11.1 6.2 4.81 4.81
	EU % share to total imports	22,367.25 5.63 5.64 8.03 0.62	2,473.56 59.73 5,077.53 1,190.03 24,842.35 6.28 2.43 6.71 0.16	828.27 2,189.26 127.35 4,739.60 1,075.44 26,392.29 5.62 2.21 5.84 0.34	2,402.45 1,043.70 2,146.65 33.60 5,285.84 2,421.16 27,043.19 5.95 5.95 5.32 0.08			1,941.42 1,027.40 1,895.72 43.70 5,237.86 1,770.97 27,454.63 4.93 4.81 0.11	1,741.42 20.0 1,027.40 -0.5 1,895.72 -9.5 43.70 -71.9 5,237.86 4.2 1,770.97 12.3 27,454.63 11.1 4.93 2.61 4.81 0.11	1,027,40 -0.5 -7.5 1,895.72 -9.5 -11.5 -11.5 -15.2 1,895.72 -9.5 -11.5 -12.2 1,770.97 12.3 -9.6 2,7,454.63 11.1 6.2 -12.4 1.93 2.61 -4.81 -4.81 -4.81 -4.81 -4.81 -4.81 -4.81 -4.81 -4.81 -4.81 -4.81 -4.81 -4.81 -4.81 -4.81 -4.81 -4.81 -4.81 -4.81 -4.81 -4.81 -4.81 -4.81 -4.81 -4.81 -4.81 -4.81 -4.81 -4.81 -4.81 -4.81 -4.81 -4.81 -4.81 -4.81 -4.81 -4.81 -4.81 -4.81 -4.81 -4.81 -4.81 -4.81 -4.81 -4.81 -4.81 -4.81 -4.81 -4.81 -4.81 -4.81 -4.81 -4.81 -4.81 -4.81 -4.81 -4.81 -4.81 -4.81 -4.81 -4.81 -4.81 -4.81 -4.81 -4.81 -4.81 -4.81 -4.81 -4.81 -4.81 -4.81 -4.81 -4.81 -4.81 -4.81 -4.81 -4.81 -4.81 -4.81 -4.81 -4.81 -4.81 -4.81 -4.81 -4.81 -4.81 -4.81 -4.81 -4.81 -4.81 -4.81 -4.81 -4.81 -4.81 -4.81 -4.81 -4.81 -4.81 -4.81 -4.81 -4.81 -4.81 -4.81 -4.81 -4.81 -4.81 -4.81 -4.81 -4.81 -4.81 -4.81 -4.81 -4.81 -4.81 -4.81 -4.81 -4.81 -4.81 -4.81 -4.81 -4.81 -4.81 -4.81 -4.81 -4.81 -4.81 -4.81 -4.81 -4.81 -4.81 -4.81 -4.81 -4.81 -4.81 -4.81 -4.81 -4.81 -4.81 -4.81 -4.81 -4.81 -4.81 -4.81 -4.81 -4.81 -4.81 -4.81 -4.81 -4.81 -4.81 -4.81 -4.81 -4.81 -4.81 -4.81 -4.81 -4.81 -4.81 -4.81 -4.81 -4.81 -4.81 -4.81 -4.81 -4.81 -4.81 -4.81 -4.81 -4.81 -4.81 -4.81 -4.81 -4.81 -4.81 -4.81 -4.81 -4.81 -4.81 -4.81 -4.81 -4.81 -4.81 -4.81 -4.81 -4.81 -4.81 -4.81 -4.81 -4.81 -4.81 -4.81 -4.81 -4.81 -4.81 -4.81 -4.81 -4.81 -4.81 -4.81 -4.81 -4.81 -4.81 -4.81 -4.81 -4.81 -4.81 -4.81 -4.81 -4.81 -4.81 -4.81 -4.81 -4.81 -4.81 -4.81 -4.81 -4.81 -4.81 -4.81 -4.81 -4.81 -4.81 -4.81 -4.81 -4.81 -4.81 -4.81 -4.81 -4.81 -4.81 -4.81 -4.81 -4.81 -4.81 -4.81 -4.81 -4.81 -4.81 -4.81 -4.81 -4.81 -4.81 -4.81 -4.81 -4.81 -4.81 -4.81 -4.81 -4.81 -4.81 -4.81 -4.81 -4.81 -4.81 -4.81 -4.81 -4.81 -4.81 -4.81 -4.81 -4.81 -4.81 -4.81 -4.81 -4.81 -4.81 -4.81 -4.81 -4.81 -4.81 -4.81 -4.81 -4.81 -4.81 -4.81 -4.81 -4.81 -4.81 -4.81 -4.81 -4.81 -4.81 -4.81 -4.81 -4.81 -4.81 -4.81 -4.81 -4.81 -4.81 -4.81 -4.81 -4.81 -4.81 -4.81 -4.81 -4.81 -4.81 -4.81 -4.81 -4.81 -4.81 -4.81 -4.81 -4.81 -4.81 -4.81 -4.81 -4.81 -4.81 -4.81 -4.81 -4.81 -4.81 -4.81 -4.81 -4.81 -4.81 -4.81
	Total imports to Rest of World % share to total	22,367.25 5.63 2.64 8.03 0.62 14.30	2,473.56 59.73 5,077.53 1,190.03 1,190.03 24,842.35 6.28 2.43 6.71 0.16	828.27 2,189.26 127.35 4,739.60 1,075.44 26,392.29 5.62 2.21 5.84 0.34 12.65	2,402.45 1,043.70 2,146.65 33.60 5,285.84 2,421.16 27,043.1 5.95 5.95 5.95 5.32 0.08 13.09	9	9 0	1,941.42 1,027.40 1,895.72 43.70 5,237.86 1,770.97 9 27,454.63 4.93 4.93 4.93 4.81 0.11 13.30	1,941.42 20.0 1,027.40 -0.5 1,895.72 -9.5 43.70 -71.9 5,237.86 4.2 1,770.97 12.3 9 27,454.63 11.1 4.93 4.93 2.61 4.81 13.30	1,027.40
	11120112	22,367.25 5.63 2.64 8.03 0.62 14.30 3.11 65.66	2,473.56 59.73 5,077.53 1,190.03 24,842.35 6.28 6.28 2.43 6.71 0.16 13.78 3.23 67.41	828.27 2,189.26 127.35 4,739.60 1,075.44 26,392.29 5.62 5.62 2.21 5.84 0.34 12.65 70.46	2,402.4 1,043.7 2,146.6 33.60 5,285.8 2,421.1 27,043 5.95 5.95 5.95 5.32 0.08 13.09 6.00	119	0 0	1,941.42 1,027.40 1,895.72 43.70 5,237.86 1,770.97 9 27,454.63 4.93 2.61 4.81 0.11 13.30 4.50 69.73	1,941.42 20.0 1,027.40 -0.5 1,895.72 -9.5 43.70 -71.9 5,237.86 4.2 1,770.97 12.3 9 27,454.63 11.1 4.93 4.93 2.61 4.81 4.81 0.11 13.30 4.50	1,027.40 -0.5 -7.5 1,027.40 -0.5 -7.5 1,027.40 -0.5 -7.5 113.2 1.895.72 -9.5 -11.5 -11.5 -11.5 1.370.97 12.3 -9.6 17.770.97 12.3 -9.6 17.770.97 12.3 -9.6 17.770.97 12.3 -9.6 17.770.97 12.3 11.1 6.2 17.7454.63 11.1 6.2 17.7454.63 11.1 6.2 17.7454.63 11.1 6.2 17.7454.63 11.1 6.2 17.7454.63 11.1 6.2 17.7454.63 11.1 6.2 17.7454.63 11.1 6.2 17.7454.63 11.1 6.2 17.7454.63 11.1 6.2 17.7454.63 11.1 6.2 17.7454.63 11.1 6.2 17.7454.63 11.1 6.2 17.7454.63 11.1 6.2 17.7454.63 11.1 6.2 17.7454.63 11.1 6.2 17.7454.63 11.1 6.2 17.7454.63 11.1 6.2 17.7454.63 11.1 6.2 17.7454.63 11.1 6.2 17.7454.63 11.1 6.2 17.7454.63 11.1 6.2 17.7454.63 11.1 6.2 17.7454.63 11.1 6.2 17.7454.63 11.1 6.2 17.7454.63 11.1 6.2 17.7454.63 11.1 6.2 17.7454.63 11.1 6.2 17.7454.63 11.1 6.2 17.7454.63 11.1 6.2 17.7454.63 11.1 6.2 17.7454.63 11.1 6.2 17.7454.63 11.1 6.2 17.7454.63 11.1 6.2 17.7454.63 11.1 6.2 17.7454.63 11.1 6.2 17.7454.63 11.1 6.2 17.7454.63 11.1 6.2 17.7454.63 11.1 6.2 17.7454.63 11.1 6.2 17.7454.63 11.1 6.2 17.7454.63 11.1 6.2 17.7454.63 11.1 6.2 17.7454.63 11.1 6.2 17.7454.63 11.1 6.2 17.7454.63 11.1 6.2 17.7454.63 11.1 6.2 17.7454.63 11.1 6.2 17.7454.63 11.1 6.2 17.7454.63 11.1 6.2 17.7454.63 11.1 6.2 17.7454.63 11.1 6.2 17.7454.63 11.1 6.2 17.7454.63 11.1 6.2 17.7454.63 11.1 6.2 17.7454.63 11.1 6.2 17.7454.63 11.1 6.2 17.7454.63 11.1 6.2 17.7454.63 11.1 6.2 17.7454.63 11.1 6.2 17.7454.63 11.1 6.2 17.7454.63 11.1 6.2 17.7454.63 11.1 6.2 17.7454.63 11.1 6.2 17.7454.63 11.1 6.2 17.7454.63 11.1 6.2 17.7454.63 11.1 6.2 17.7454.63 11.1 6.2 17.7454.63 11.1 6.2 17.7454.63 11.1 6.2 17.7454.63 11.1 6.2 17.7454.63 11.1 6.2 17.7454.63 11.1 6.2 17.7454.63 11.1 6.2 17.7454.63 11.1 6.2 17.7454.63 11.1 6.2 17.7454.63 11.1 6.2 17.7454.63 11.1 6.2 17.7454.63 11.1 6.2 17.7454.63 11.1 6.2 17.7454.63 11.1 6.2 17.7454.63 11.1 6.2 17.7454.63 11.1 6.2 17.7454.63 11.1 6.2 17.7454.63 11.1 6.2 17.7454.63 11.1 6.2 17.7454.63 11.1 6.2 17.7454.63 11.1 6.2 17.7454.63 11.1 6.2 17.7454.63 11.1 6.2 17.7454.63 11.1 6.2 17.7454.63 11.1 6.2 17.7454.63 11.1 6.2 17.7454.
Total Trade		22,367.25 5.63 2.64 8.03 0.62 14.30 3.11 65.66	2,473.56 59.73 5,077.53 1,190.03 24,842.35 6.28 2.43 6.71 0.16 13.78 3.23 67.41	828.27 2,189.26 127.35 4,739.60 1,075.44 26,392.29 5.62 2.21 5.84 0.34 12.65 70.46	2,402. 1,043. 2,146. 33.60 5,285. 2,421. 27,043 2,704. 27,043 5.95 5.95 5.95 5.32 0.08 13.09 66.98	45 45 770 70 65 65 16 16 1.19	9	1,941.42 1,027.40 1,895.72 43.70 5,237.86 1,770.97 9 27,454.63 4.93 4.93 4.81 0.11 13.30 4.50 69.73	1,941.42 20.0 1,027.40 -0.5 1,895.72 -9.5 43.70 -71.9 5,237.86 4.2 1,770.97 12.3 9 27,454.63 11.1 4.93 2.61 4.81 13.30 4.50 69.73	1,027.40
	Total intra EAC Trade	5.63 2.367.25 2.64 8.03 0.62 14.30 3.11 65.66	2,473.56 59.73 5,077.53 1,190.03 24,842.35 6.28 2.43 6.71 0.16 13.78 3.23 67.41	828.27 2,189.26 127.35 4,739.60 1,075.44 26,392.29 5.62 2.21 5.84 0.34 12.65 2.87 70.46	2,402.4 1,043.7 2,146.6 33.60 5,285.8 2,421.1 27,043 5.95 5.95 5.95 5.95 6.00 66.98	19 19 19 19 19 19 19 19 19 19 19 19 19 1	0 0	1,941.42 1,027.40 1,895.72 43.70 5,237.86 1,770.97 9 27,454.63 4.93 2.61 4.81 0.11 13.30 4.50 69.73	1,941.42 20.0 1,027.40 -0.5 1,895.72 -9.5 43.70 -71.9 5,237.86 4.2 1,770.97 12.3 9 27,454.63 11.1 4.93 4.93 2.61 11 4.81 4.81 0.11 13.30 4.50 69.73	1,027.40
	Total Trade	22,367.25 5.63 2.64 8.03 0.62 14.30 3.11 65.66	6.28 2.43 6.71 0.16 13.78 5,077.53 1,190.03 24,842.35 6.28 2.43 2.43 6.71 0.16 13.78 3.23 67.41	828.27 2,189.26 127,35 4,739.60 1,075.44 26,392.29 5.62 5.82 2.21 5.84 0.34 12.65 2.87 70.46	2,402.44 1,043.70 2,146.63 33.60 5,285.8 2,421.11 27,043.: 5,95 5.95 5.95 5.32 0.08 13.09 66.98	19	0 0	1,941.42 1,027.40 1,895.72 43.70 5,237.86 1,770.97 9 27,454.63 4.93 4.93 2.61 4.81 0.11 13.30 4.50 69.73	1,941.42 20.6 1,027.40 -0.5 1,895.72 -9.5 43.70 -71.9 5,237.86 4.2 1,770.97 12.3 9 27,454.63 11.1 4.93 11.1 4.81 2.61 2.61 2.61 13.30 2.61 3.30 69.73 2012	1,027.40
	EAC Trade Balance	5.63 5.63 2.64 8.03 0.62 14.30 3.11 65.66 4,483.6	6.28 2.43 5,077.53 1,190.03 24,842.35 6.28 2.43 6.71 0.16 13.78 3.23 67.41 5,470.7 5,470.7	828.27 2,189.26 127.35 4,739.60 1,075.44 26,392.29 5.62 2.21 2.21 5.84 0.34 12.65 2.87 70.46 5,805.6 52,361.9	2,402.45 1,043.70 2,146.65 33.60 5,285.84 2,421.16 27,043.1 5.95 2.58 2.58 5.32 0.08 13.09 6.00 66.98 5,632.9 5,632.9		0 0	1,941.42 1,027.40 1,895.72 43.70 5,237.86 1,770.97 9 27,454.63 4.93 2.61 4.81 0.11 13.30 4.50 69.73 5,069.7 55,363.0	1,941.42 20.6 1,027.40 -0.5 1,895.72 -9.5 43.70 -71.9 5,237.86 4.2 1,770.97 12.3 9 27,454.63 11.1 4.93 2.61 4.81 0.11 13.30 4.50 69.73 5,069.7 2012 5,069.7 22.0	1,027.40

ource: National !atistical Offices nd Revenue uthorities of artner States

INTRA-EAC TRADE TRENDS 3.3

The value of intra-EAC trade declined by 10.0 percent from US\$ 5.6 billion in 2014 to US\$ 5.1 billion in 2015 as shown in Table 4 below. According to table 3.2, the decline was mainly attributed to the decreases of 8.3 percent, 19.2 percent and 27.5 percent in the value of total trade for Kenya, Tanzania and Rwanda, respectively.

Table 4: TOTAL INTRA-EAC TRADE, 2011-2015 (US\$ MILLION)

		2011	2012	2013	2014	2015		Percentag	e Change	
							2012	2013	2014	2015
Imports	Uganda	692.6	646.9	616.6	684.6	630.2	-6.6	-4.7	11.0	-8.0
	Tanzania	378.1	678.6	397.0	709.8	278.6	79.5	-41.5	78.8	-60.7
	Kenya	302.9	364.3	334.5	416.9	407.8	20.3	-8.2	24.6	-2.2
	Burundi	160.8	168.1	346.4	126.1	151.1	5.3	6.3	6.3	7.3
	Rwanda	385.1	457.8	412.5	465.1	473.8	18.9	-9.9	12.7	1.9
	Total	1,919.5	2,315.7	2,107.0	2,402.5	1,941.4	20.6	-9.0	14.0	-19.2
Exports	Uganda	503.7	580.3	627.4	642.2	771.6	15.2	8.1	2.4	20.1
	Tanzania	409.0	613.3	1,118.0	779.5	924.8	49.9	82.3	-30.3	18.6
	Kenya	1,544.4	1,593.0	1,451.0	1,430.8	1,285.9	3.2	-8.9	-1.4	-10.1
	Burundi	25.9	24.9	35.19	25.45	27.04	-3.7	41.3	-27.7	6.2
	Rwanda	81.2	343.5	467.0	352.4	118.9	323.2	36.0	-24.5	-66.3
	Total	2,564.1	3,155.0	3,698.6	3,230.4	3,128.3	23.0	17.2	-12.7	-3.2
Total EAC Trade value	Uganda	1,196.4	1,227.2	1,244.0	1,326.9	1,401.8	2.6	1.4	6.7	5.6
	Tanzania	787.1	1,291.9	1,515.0	1,489.3	1,203.4	64.1	17.3	-1.7	-19.2
	Kenya	1,847.2	1,957.3	1,785.5	1,847.7	1,693.7	6.0	-8.8	3.5	-8.3
	Burundi	186.7	193.0	381.6	151.5	178.1	3.4	97.7	-60.3	17.6
	Rwanda	466.2	801.3	879.5	817.5	592.7	71.9	9.8	-7.0	-27.5
	TOTAL	4,483.6	5,470.7	5,805.6	5,632.9	5,069.7	22.0	6.1	-3.0	-10.0

Source: Partner States Revenue Authorities, Central Banks and National Statistics Offices

Uganda and Burundi recorded an increase in their shares of total intra-EAC trade while that of Kenya, Rwanda and Tanzania decreased. During the year, the level of intra-regional imports to Uganda decreased by 8 percent to US\$ 630.2 million from US\$ 684.6 million in 2014. However, the increase in total trade could be attributed to the increase of more than 20 percent in the total exports to the Partner States to US\$ 771.6 million from US\$ 642.2 million in 2014. On the other hand, the increase in total trade of Burundi could be attributed to the increase in the level of imports which rose by 7.3 percent to US\$ 151.1 million in 2015 from US\$ 126.1 million in 2014. During the year, Kenya continued to dominate intra-EAC trade, accounting for about 33.4 percent of total intra-EAC trade while Uganda and Tanzania accounted for 27.7 percent and 23.7 percent of the total intra-EAC trade, respectively.

The composition of intra-EAC trade was mainly dominated by agricultural commodities namely; coffee, tea, tobacco, cotton, rice, maize, and wheat flour and manufactured goods such as cement, petroleum products, textiles, sugar, confectionery, beer, salt, vegetable fats and oils, iron and steel, paper, plastics, and pharmaceutical products as in previous years.

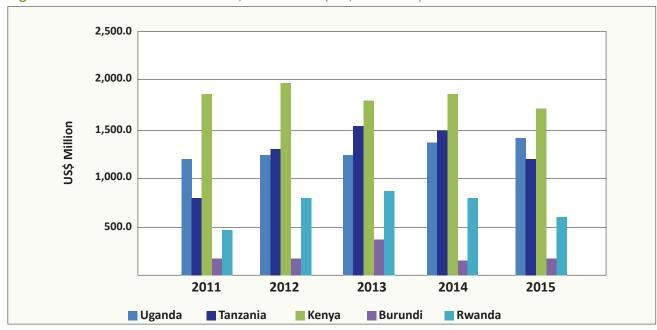


Figure 1: TOTAL INTRA-EAC TRADE, 2011-2015 (US\$ MILLION)

Source: Partner States Revenue Authorities, Central Banks and National Statistics Offices

Intra-EAC Exports

During the review period, the total intra-EAC exports decreased by 3.2 percent to US\$ 3.1 billion in 2015 from US\$ 3.2 billion in 2014. Uganda, Tanzania and Burundi recorded growths of 20.1 percent, 18.6 percent and 6.2 percent, respectively. Total exports from Uganda, Tanzania and Burundi amounted to US\$ 771.6 million, US\$ 27.0 million and US\$ 924.8 million, respectively. However, Kenya's exports registered a decline of 10.1 percent to US\$ 1.3 billion in 2015 from US\$ 1.4 billion in 2014 while Rwanda's exports also registered a decline of 66 percent to US\$ 118.9 million in 2015 from US\$ 352.4 million in 2014.

Intra-EAC Imports

The value of total intra-EAC imports decreased by 19.2 percent to US\$ 2.0 billion in 2015 from US\$ 2.4 billion in 2014. Burundi and Rwanda registered positive growths in imports of 7.3 percent and 1.9 percent, respectively. However, Tanzania, Uganda and Kenya recorded declines of 60.7 percent, 8.0 percent and 2.2 percent of intra-EAC imports, respectively. Overall, the major intra-EAC imports consisted of industrial products namely: cement, petroleum products, sugar, confectionery, vegetable fats and oils; iron and steel; paper, plastics, pharmaceutical products, inorganic chemical compounds, fertilizers, and agricultural products such as cereals (rice, maize, wheat flour).





CHAPTER 4:TRADE IN THE EAC PARTNER STATES

During the year, EAC Partner States continued to trade among themselves as well as with other Regional integration blocs and the rest of the world. Total intra-Regional exports decreased by 3. 2 percent to US \$ 3.1 billion in 2015 from US\$ 3.2 billion in 2014. Imports over the same period also decreased by 19.2 percent to US\$ 1.9 billion from US\$ 2.4 billion in 2014. Overall, trade among the Partner States decreased by 10 percent during the year to US\$ 5.1 billion from US\$ 5.6 billion in 2014. The main trading partners outside the EAC Region included EU, COMESA, SADC, USA, UAE, India and China. EAC continued to experience a trade deficit in the trade with the rest of the world due to the high import bill incurred on the capital goods, finished products and fuel products compared to the revenue generated from the exports. Most of the exports to the rest of the world constituted primary commodities and mineral ores.

4.1 BURUNDI

4.1.1 INTERNATIONAL TRADE

Burundi's international trade in 2015 decreased by 9 percent to US\$ 910.7 million from US\$ 1.0 billion recorded in 2014 as shown in the Figure 2 below. The decrease in international trade was largely a result of a decrease in imports from US\$ 861.1 to US\$ 792.9 million and in exports from US\$ 168.4 to US\$ 117.2 million due to the decrease of trade with India (69.9 per cent), Japan (35.9 percent) and Rwanda (67.5 percent).

During the same period, the EU was Burundi's major trading partner with trade volume of US\$ 179.4 million which was about 19.5 percent of the total trade. China's trade with Burundi amounted to about US\$ 101.5 million or 11.1 percent of total trade, while India's trade with Burundi amounted to US\$ 74.6 million or 8.1 percent of total trade. Meanwhile, total trade with UAE increased by 73.1 percent to US\$ 92.4 million in 2015 from US\$ 53.4 million in 2014. Overall, Burundi's trade deficit in 2015 decreased to US\$ 673.8 million from US\$ 692.7 million in 2014 on account of the decrease in both exports and imports over the year.

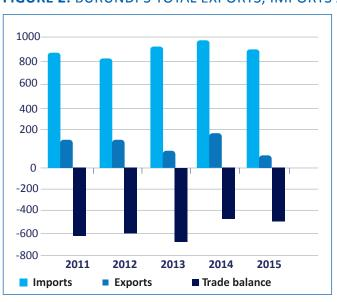


FIGURE 2: BURUNDI'S TOTAL EXPORTS, IMPORTS AND TRADE BALANCE, 2011-2015

Source: Burundi National Bureau of Statistics 2016

Imports

In 2015, Burundi's imports decreased by 13 percent to US\$ 792.9 million from US\$ 911 million in 2014. Burundi's imports from the rest of the world in 2014 and 2015 is summarized in Figure 3 below. The figure shows that the EAC Partner States, SADC, EU, China, India, Japan and United Arab Emirates were Burundi's leading import partners during 2015 and 2014.

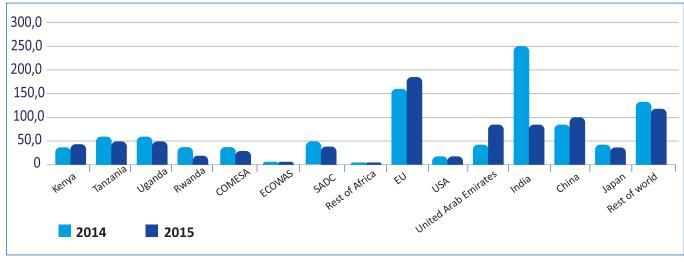


FIGURE 3: BURUNDI'S IMPORTS BY COUNTRY/REGION OF ORIGIN

Source: Burundi National Bureau of Statistics

During 2015, imports from UAE increased by 171.2 percent to US\$ 76.7 million in 2015 from US\$ 28.3 million in 2014 while imports from China increased by 37.2 percent to US\$ 99.5 percent from 72.5 percent in 2014.

Domestic Exports

Domestic exports from Burundi decreased by 28 percent to US\$ 117.2 million in 2015 from US\$ 162.7 million in 2014 mainly due to the decrease in coffee exports by 27.4 percent.

COMESA, UAE, EU and SADC were Burundi's key export destinations. Even if UAE and EU are leading Burundi Domestic exports, there was a decrease by 40 percent and 61 percent, respectively. However, domestic exports to USA, Japan and Uganda increased respectively by 68 percent, 34 percent and 11 percent during the same period.

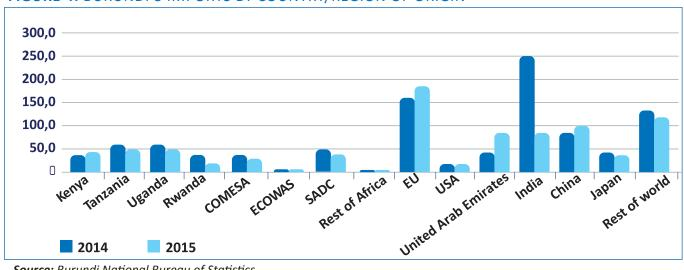


FIGURE 4: BURUNDI'S IMPORTS BY COUNTRY/REGION OF ORIGIN

Source: Burundi National Bureau of Statistics

Re-Exports

The share of re-exports to total exports in 2015 decreased to 1.4 percent from 3.5 percent in 2014. In terms of value, Burundi's re-exports decreased from US \$ 5.7 million in 2014 to US \$ 1.8 million in 2015. The decline in the value of re-exports was due to a decrease in the re-exports of vehicles used for tourism and transport of goods.

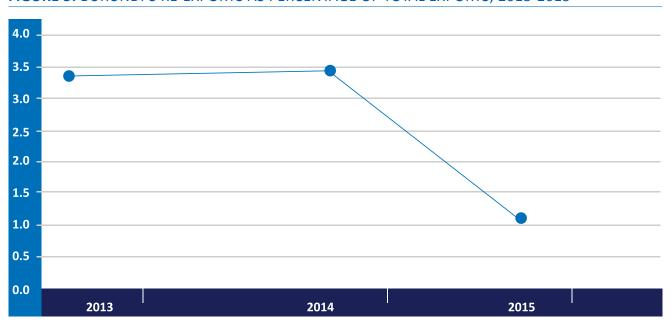


FIGURE 5: BURUNDI'S RE-EXPORTS AS PERCENTAGE OF TOTAL EXPORTS, 2013-2015

Source: Burundi National Bureau of Statistics

4.1.3 INTRA-EAC TRADE

Burundi's total trade with EAC Partner States increased by 17.6 percent to US\$ 178.1 million in 2015 from US\$ 151.5 million in 2014. Imports from the Partner States increased by 19.9 percent to US\$ 151.1million in 2015 from US\$ 126.1 million in 2014. Similarly, exports increased by about 6.2 percent to US\$ 27 million in 2015 from US \$25.5 million in 2014. Burundi trade with Kenya and Uganda increased while trade with Tanzania and Rwanda decreased over the year. Total trade with Kenya increased by 25 percent to US\$ 62.9million in 2015 from US\$ 50.3 million in 2014 while trade with Uganda increased by 67 percent to US\$ 45.5 million in 2015 from US\$ 27.2 million in 2014.

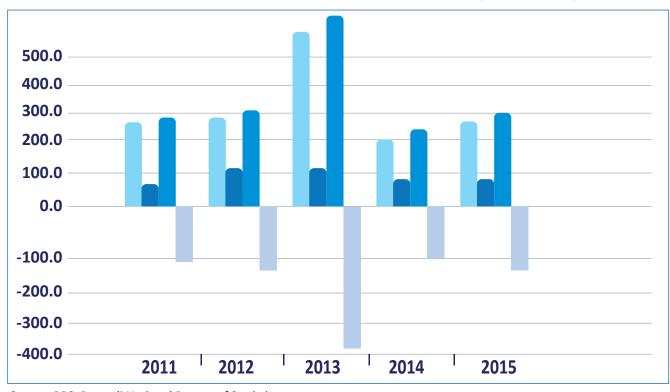
During the year, trade with Rwanda and Tanzania decreased by 10 percent and 4.6 percent, respectively. Overall, the trade deficit between Burundi and the EAC Partners increased by 23. 3 percent to US\$ 124.1 million in 2015 from US\$ 100.6 million in 2014. Nevertheless, the trade deficit between Burundi and Tanzania decreased by 3.5 percent to US\$ 51.7 million in 2015 from US\$ 53.6 million in 2014.

TABLE 5: BURUNDI'S TRADE WITH EAC PARTNER STATES, 2011-2015 (US\$ MILLION)

		2011	2012	2013	2014	2015		% Cha	irge	
							2012	2013	2014	2015
KENYA	Imports	46.7	45.8	189.9	37.4	48.0	-1.9	314.7	-80.3	28.4
	Exports	15.3	3.8	8.0	13.0	14.9	-75.4	113.2	61.7	15.1
	Total trade	62.0	49.6	198.0	50.3	62.9	-20.1	299.4	-74.6	25.0
	Trade Balance	-31.4	-42.0	-181.9	-24.4	-33.1	33.9	332.8	-86.6	35.5
RWANDA	Imports	7.0	27.4	15.6	8.5	7.8	291.4	-43.1	-45.5	-8.4
	Exports	4.9	6.7	10.0	6.4	5.6	38.0	48.5	-35.7	-12.0
	Total trade	12.1	34.1	25.6	14.9	13.4	181.6	-25.1	-41.7	-10.0
	Trade Balance	-1.9	-20.7	-5.6	-2.1	-2.1	999.5	-73.0	-63.0	2.8
UGANDA	Imports	54.3	51.1	43.6	23.9	41.3	-5.9	-14.7	-45.1	72.9
	Exports	5.0	8.8	5.1	3.3	4.2	77.1	-42.5	-34.1	25.5
	Total trade	60.5	59.9	48.6	27.2	45.5	-0.9	-18.8	-44.0	67.1
	Trade Balance	-48.1	-42.3	-38.5	-20.6	-37.2	-12.1	-9.0	-46.6	80.6
TANZANIA	Imports	52.8	43.8	97.3	56.3	54.0	-17.0	122.1	-42.1	-4.1
	Exports	0.7	5.6	12.1	2.7	2.3	679.2	116.2	-77.4	-16.1
	Total trade	54.0	49.4	109.4	59.0	56.3	-8.5	121.4	-46.0	-4.6
	Trade Balance	-51.6	-38.2	-85.2	-53.6	-51.7	-26.0	123.0	-37.1	-3.5
IINTRA-EAC**	Imports	-51.6160.8	168.1	346.4	126.1	151.1	4.5	106.1	-63.6	19.9
	Exports	28.3	24.9	35.2	25.5	27.0	-12.0	41.3	-27.7	6.2
	Total trade	189.1	193.0	381.6	151.5	178.1	2.1	97.7	-60.3	17.6
	Trade Balance	-132.5	-143.2	-311.2	-100.6	-124.1	8.1	117.3	-67.7	23.3

Source: Burundi National Bureau of Statistics

FIGURE 6: BURUNDI'S TRADE WITH EAC PARTNER STATES, 2011-2015 (US\$ MILLION)



Source: BBS, Burundi National Bureau of Statistics

Intra-EAC Imports

Burundi's imports from EAC Partner States increased by 19.9 percent to US\$ 151.1 million in 2015 from US\$ 126.1 million in 2014. Imports from Rwanda and Tanzania declined by 8.4 percent and 4.1 percent, respectively, during the same period. However, imports from Kenya and Uganda increased by 28.4 percent and 72.9 percent, respectively, to US\$ 48 million and US\$ 41.3 million, in 2015.


Intra-EAC Domestic Exports

Burundi's domestic exports to the EAC Partner States increased by 9 percent from US\$ 23.6 million in 2014 to US\$ 25.8 million in 2015. In the EAC Region, Kenya remains the main destination of Burundi's domestic exports accounting for 57.7 percent followed by Rwanda, which accounted for 19.1 percent of the intra-EAC domestic exports. Uganda and Tanzania accounted for 15 percent and 8.3 percent of the intra-EAC domestic exports, respectively.

TABLE 6: BURUNDI: INTRA-EAC EXPORTS, 2011-2015 (US\$ MILLION)

Intra-EAC export flows	2011	2012	2013	2014	2015
Intra-EAC Domestic Exports	25.9	16.1	32.6	23.6	25.8
Intra-EAC Re-exports	2.4	8.8	2.6	1.9	1.2
Total Intra-EAC Exports	28.3	24.9	35.2	25.5	27.0
Percent Share of Intra-Re-exports	8.6	35.3	7.4	7.3	4.6

Source: BBS, Burundi National Bureau of Statistics



4.2 KENYA

4.2.1 INTERNATIONAL TRADE

Kenya's total trade in 2015 is presented in annex table 1. The table shows that Kenya's total trade declined by 10.7 percent to US\$ 21.9 billion in 2015 from US\$ 24.5 billion in 2014. During the year, EU, China, India and EAC were Kenya's leading trading partners accounting for 16.6 percent, 15.3 percent, 12.1 percent and 7.7 percent of the total trade, respectively, compared to 16 percent, 11.8 percent, 12.7 percent and 7.5 percent, respectively, in 2014. Kenya's total trade with China increased by 15.0 percent to US\$ 3.3 billion in 2015 reflecting higher imports from that Region. However, total trade with EU, India and EAC declined by 7.3 percent, 14.7 percent and 8.3 percent, respectively, reflecting a decline in both merchandise imports and exports.

The decline in the EAC Region, was due to reduced trade with Tanzania and Burundi. The decline was by US\$ 181.9 million and US\$ 20.5 million, respectively. Meanwhile, trade with Uganda and Rwanda increased by US\$ 30.6 million and US\$ 17.7 million, respectively. In the EU Region, Kenya's trade with United Kingdom declined by 10.0 percent. Overall, the trade deficit narrowed by US\$ 2.2 billion to US \$10.1 billion in 2015 from US\$ 12.3 billion in 2014. The narrowing of the trade balance was attributed to reduction in merchandise imports, which more than offset the declining exports.

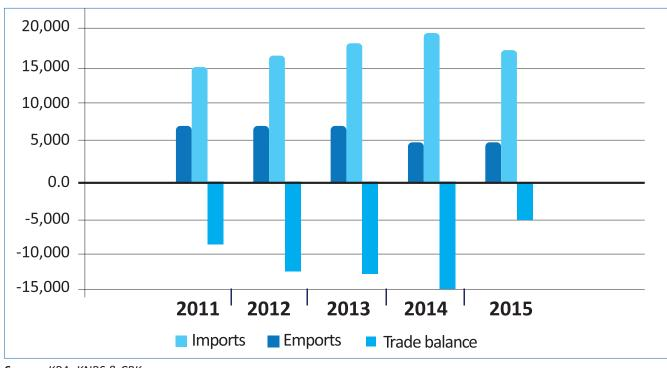


FIGURE 7: KENYA'S TOTAL EXPORTS, IMPORTS AND TRADE BALANCE, 2011-2015

Source: KRA, KNBS & CBK

Imports

Kenya's imports declined by 13.1 percent to US\$ 16.0 billion in 2015 from US\$ 18.4 billion in 2014. The decline was largely on account of 34.3 percent reduction in the value of oil imports to US\$ 2.2 billion in 2015 from US\$ 3.3 billion in 2014, owing to the decline in oil prices in the international market. In addition, there was reduction in the value of importation of aircraft and associated equipment by 42.6 percent to US\$ 846.3 million and reduced importation of industrial machinery by 26.1 percent to US\$ 2.2 billion in 2015. The leading sources of Kenya's imports were China, European Union and India, jointly accounting for 51.0 percent of the total imports in 2015. The reduction in the share of imports from USA was on account of reduced importation of aircraft and associated equipment during 2015, compared with 2014.

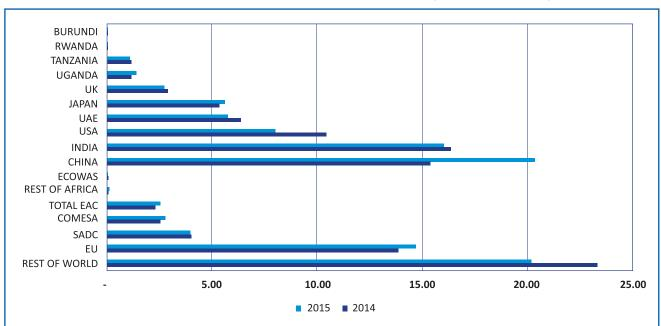


FIGURE 8: KENYA'S IMPORTS BY COUNTRY/REGION OF ORIGIN (PERCENT SHARE)

Source: KRA, KNBS & CBK

Domestic Exports

In 2015, Kenya's domestic exports declined by 2.8 percent to US\$ 5.1 billion from US\$ 5.2 billion in 2014. The main export destinations in 2015 were the European Union, EAC and USA, which jointly accounted for 50.5 percent of total exports. However, exports to these three regions declined marginally, compared to 2014. In the EAC Region exports to Tanzania and Burundi declined while exports to Uganda and Rwanda improved. The main exports commodities included tea, horticulture, articles of apparel and clothing accessories, coffee and iron and steel.

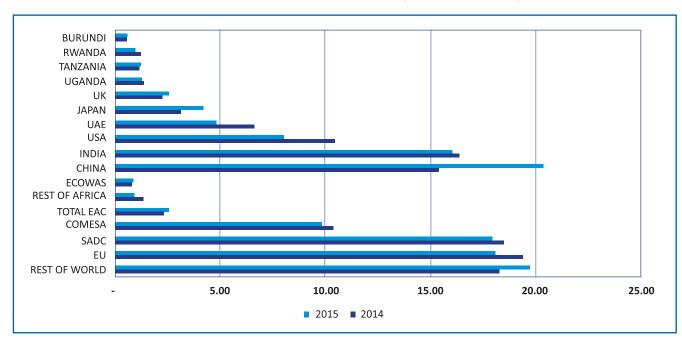


FIGURE 9: KENYA'S DOMESTIC EXPORTS BY DESTINATION (PERCENT SHARE)

Source: KRA, KNBS & CBK

Re-exports

Kenya's re-exports declined marginally by 4.1 percent to US\$ 838.1 million in 2015 from US\$ 874.1 million in 2014. Consequently, the share of re-exports to total exports declined from 14.3 percent to 14.2 percent during the review period. The decline was mainly in the re-exports of petroleum oil.

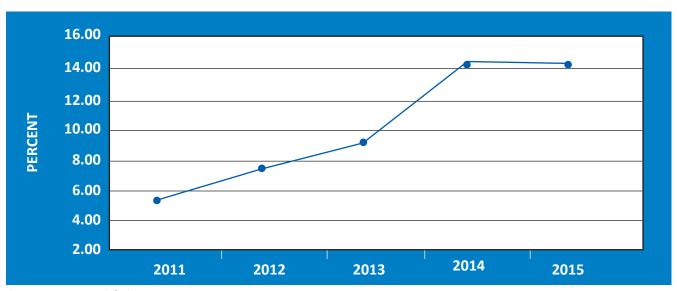


FIGURE 10: KENYA'S RE-RXPORTS AS PERCENT OF TOTAL EXPORTS

Source: KRA, KNBS & CBK

4.2.3 INTRA-EAC TRADE

In 2015, Kenya's total trade with EAC Partner States declined by 8.3 percent to US\$ 1.7 billion from US\$ 1.8 billion in 2014. Kenya's trade surplus with EAC Partner States declined by US\$ 135.7 million to US\$ 878.1 million in 2015. The reduction in trade surplus was as a result of a 10 percent decline in exports to the Region.

1,600 1,400 1,200 **NOS** WILLION 1,000 800 600 400 200 Source: KRA, KNBS & CBK 2011 2012 2013 2014 2015

FIGURE 11: KENYA'S TRADE WITH EAC PARTNER STATES, 2011-2015 (US\$ MILLION)

TABLE 7: KENYA'S TRADE WITH EAC PARTNER STATES, 2011-2015 (US\$ MILLION)

■ TRADE BALANCE

								%	Change	e	
		2011	2012	2013	2014	2015	2011	2012	2013	2014	2015
	Imports	5.3	3.7	0.6	0.3	2.3	188.8	-30.6	-83.3	-45.1	577.3
Burundi	Exports	66.5	62.7	65.0	89.3	66.9	-3.5	-5.7	3.7	37.3	-25.1
Burundi	Total Trade	71.8	66.3	65.6	89.6	69.2	1.5	-7.6	-1.1	36.6	-22.8
	Trade Balance	61.2	59.0	64.4	88.9	64.6	-8.7	-3.6	9.1	38.1	-27.3
	Imports	4.8	9.7	11.7	8.1	8.0	-12.4	104.2	20.3	-30.3	-1.6
Rwanda	Exports	152.6	190.7	156.8	164.2	182.1	14.8	24.9	-17.8	4.8	10.8
Kwanda	Total Trade	157.4	371.6	168.4	172.4	190.1	49.0	-3.1	9.5	13.7	136.2
	Trade Balance	147.9	181.0	145.1	156.1	174.0	15.9	22.4	-19.8	7.6	11.5
	Imports	116.4	180.9	186.8	199.6	226.0	0.0	55.4	3.3	6.9	13.2
I I ann da	Exports	855.2	796.2	759.0	691.3	695.5	30.0	-6.9	-4.7	-8.9	0.6
Uganda	Total Trade	971.6	1411.6	945.7	890.9	921.5	25.5	45.3	-33.0	-5.8	3.4
	Trade Balance	738.8	615.4	572.2	491.7	469.5	36.5	-16.7	-7.0	-14.1	-4.5
	Imports	176.4	170.0	135.5	208.9	171.5	32.5	-3.6	-20.3	54.2	-17.9
Ti-	Exports	470.0	543.5	470.2	485.9	341.4	11.8	15.6	-13.5	3.3	-29.7
Tanzania	Total Trade	646.5	916.9	605.7	694.8	512.9	16.8	41.8	-33.9	14.7	-26.2
	Trade Balance	293.6	373.4	334.8	277.1	170.0	2.2	27.2	-10.4	-17.2	-38.7
	Imports	302.9	364.3	334.5	416.9	407.8	17.9	20.3	-8.2	24.6	-2.2
Intra EAC	Exports	1,544.4	1,593.0	1,451.0	1,430.8	1,285.9	20.7	3.2	-8.9	-1.4	-10.1
Intra-EAC	Total Trade	1,847.2	1,957.3	1,785.5	1,847.7	1,693.7	20.2	6.0	-8.8	3.5	-8.3
	Trade Balance	1,241.5	1,228.8	1,116.4	1,013.8	878.1	21.3	-1.0	-9.1	-9.2	-13.4

Intra-EAC Domestic Exports

■ EXPORTS

IMPORTS

Kenya's domestic exports to the EAC Partner States declined by 6.4 percent to US\$ 1,070.2 million in 2015 from US\$ 1,143.4 million in 2014. However, the share of the domestic exports to the EAC countries to total domestic exports increased marginally to 83.2 percent from 79.9 percent over the same period. In 2015, domestic exports to Rwanda and Tanzania rose by 15.8 percent and 6.3 percent to US\$ 164.3 million and US\$ 474.1 million, respectively. However, domestic

exports to Uganda and Burundi fell by 9.0 percent and 6.0 percent to US\$ 677.6 million and US\$ 59.7 million, respectively, during the review period. Domestic exports to Uganda, Tanzania, Rwanda and Burundi accounted for 49.3 percent, 34.5 percent, 11.9 percent and 4.3 percent of Kenya's intra-EAC total domestic exports, respectively. Domestic exports to Rwanda mainly comprised iron and steel, mineral fuels and animal and vegetable fats and oils while the major domestic exports to Tanzania were animal and vegetable fats and oils, soap, pharmaceutical products and iron and steel products.

TABLE 8: KENYA'S INTRA-EAC EXPORTS, 2011-2015 (US\$ MILLION)

	Inter- EAC Export Flows	2011	2012	2013	2014	2-15
	Inter- EAC Domestic Exports	1,396.1	1,375.7	1.211.4	1,143.4	1,070.2
	Inter- EAC Re-Exports	148.2	217.3	239.6	287.4	215.7
KENYA	Total Inter- EAC Exports	1,544.4	1.593.0	1,451.0	1,430.8	1,285.9
	Percent share of inter Re-export	9.6	13.6	16.5	20.1	16.8

Intra-EAC Re-Exports

In 2015, Kenya's intra-EAC re-exports declined by 24.9 percent to US\$ 215.7 million from US\$ 287.4 million in 2014. The share of re-exports to total exports to the EAC countries also declined to 16.8 percent from 20.1 percent recorded in 2014. Re-exports to Uganda, Tanzania and Rwanda declined by 37.8 percent, 15.0 percent and 15.2 percent, respectively. Re-exports to Burundi however increased marginally by 3 percent to US\$ 17.8 million. Re-exports to Rwanda mainly comprised fertilizers, mineral fuels and pharmaceutical products while major re-exports to Tanzania were mineral fuels and pharmaceutical products. The main re-exports to Uganda were mineral fuels, motor vehicles, fertilizers and pharmaceutical products.



4.3 RWANDA

4.3.1 INTERNATIONAL TRADE

Rwanda's total external trade decreased by 5.60 percent to US\$ 2.4 billion in 2015 from US\$ 2.6 billion in 2014. Exports during the year amounted to US\$ 580.1 million or 23.8 percent of total trade while imports amounted to about 76 percent of total trade or US\$ 1.9 billion in 2015. Exports during the year decreased by 10.93 percent from US\$ 651.28 million to US\$ 580.09 million while imports decreased by 3.81 percent from US\$ 1.9 billion to about US\$ 1.85 billion. Overall, Rwanda's trade deficit decreased by 0.1 percent to US\$ 1.28 billion in 2015. The decrease in the trade deficit was due to reduction in both imports and exports during the year.

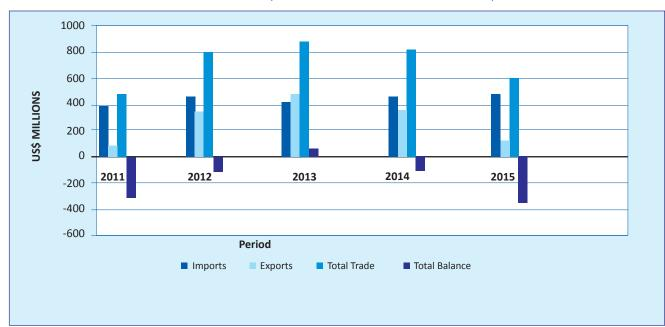


FIGURE 12: RWANDA'S TOTAL EXPORTS, IMPORTS AND TRADE BALANCE, 2011-2015

Source: KRA, KNBS & CBK

Imports

Rwanda's imports decreased by 3.81 per cent in 2015, from US\$ 1.93 billion in 2014 to US\$ 1.85 billion in 2015. Rwanda's imports in 2015 were dominated by electrical machinery and equipment; nuclear reactors, boilers, machinery and mechanical appliances; vehicles; salt, sulphur, earths and stone, plastering materials, lime and cement; iron and steel; pharmaceutical products; cereals; animal or vegetable fats and oils and their cleavage products; sugars and sugar confectionery. They contributed 60.19 percent of total imports. The main sources of Rwanda's imports were EAC, China, EU, India, and United Arab Emirates which contributed 74.34 percent of the total imports. Rwanda's imports from China during the year amounted to US\$ 358.7 or 19.3 percent of total imports. Imports from EU amounted to US\$ 269.5 and constituted about 14.5 percent of total imports while in the EAC, Rwanda imported goods amounting to US\$ 233.6 million or 12.6 percent of total imports from Uganda.

ROW China India united arab emirates USA EU **REST OF AFRICA** 2015 SADC **2014 ECOWAS COMESA** Total EAC Uganda Tanzania Kenya Burundi 0.30 0.05 0.10 0.15 0.20

FIGURE 13: RWANDA'S IMPORTS BY COUNTRY/REGION OF ORIGIN (PERCENT SHARES)

Source: RRA and NISR

Domestic Exports

Rwanda's domestic exports decreased by 9.26 percent to US\$ 410.37 million in 2015 from US\$ 452.23 million in 2014. The main domestic exports include coffee, tea, ores, pearls, precious or semi-precious stones, precious metals, products of the milling industry, and furniture; which accounted for 77.18 percent. Rwanda's domestic exports to EAC are 23.96 percent of the total.

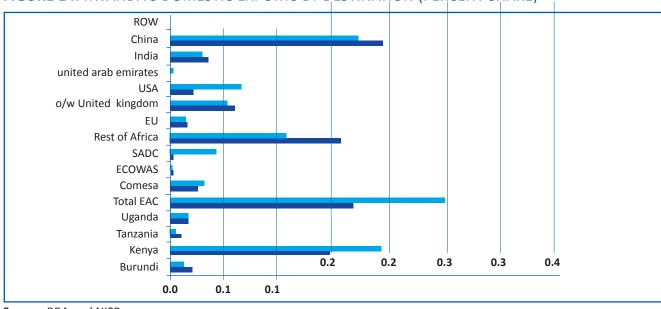


FIGURE 14: RWANDA'S DOMESTIC EXPORTS BY DESTINATION (PERCENT SHARE)

Source: RRA and NISR

Re-exports

The share of Rwanda's re-exports to total exports decreased by 3.31 in 2015. The value of re-exports decreased by 14.74 per cent from US\$ 199.06 million in 2014 to US\$ 169.72 million in 2015. The main re-exports products included mineral fuels, mineral oils, animal or vegetable fats and oils and cereals which together make 72.37 percent of total re-export value in 2015.

30 25 20 **15** 10 5 0 2011 2012 2013 2014 2015

FIGURE 15: SHARE OF RWANDA'S RE-EXPORTS TO TOTAL EXPORTS, 2011-2015

Source: RRA and NISR



4.3.2 INTRA-EAC TRADE

In 2015, Rwanda's total trade with EAC decreased by 9.03 percent to US\$ 593.0 million in 2015 from US\$ 651.9 million in 2014. Total exports to the Partner States amounted to US\$ 118.8 million while imports amounted to US \$474.1 million. Uganda was Rwanda's main trading partner in 2015 with total trade amounting to US\$ 243.4 million which was 41.05 percent of total trade. Rwanda's trade with Kenya amounted to US\$ 238.6 million which was 40.3 percent, while Tanzania and Burundi accounted for 14.48 and 4.2 percent of total trade respectively. Rwanda's trade deficit with Uganda decreased by 9.8 percent to US\$ 223.8 million in 2015 from US\$ 259.3 million in 2014 while the trade deficits with Tanzania and Kenya increased during the year. Overall, the trade deficit between Rwanda and EAC decreased by 4 percent to US\$ 355.31 million in 2015 from US\$ 370.1 million in 2014.

TABLE 9: RWANDA'S TRADE WITH EAC PARTNER STATES, 2011-2015 (US\$ MILLION)

		2011	2012	2012	2014	2015		% cha	nge	
		2011	2012	2013	2014	2015	2012	2013	2014	2015
	Imports	3.6	10.9	8.3	6.7	8.8	202.3	-24.5	-18.5	30.2
Burundi	Exports	8.5	13.6	20.8	19.2	16.3	60.0	52.5	-7.6	-15.4
	Total trade	12.1	24.6	29.0	25.9	25.0	102.4	18.2	-10.7	-3.6
	Trade Balance	4.9	2.7	12.5	12.5	7.5	-45.0	364.7	-0.3	-39.9
	Imports	118.4	135.2	138.5	153.3	148.1	14.2	2.4	10.7	-3.4
V	Exports	63.8	95.6	82.8	103.2	90.6	49.7	-13.3	24.6	-12.2
Kenya	Total trade	182.2	230.8	221.4	256.5	238.6	26.6	-4.1	15.9	-7.0
	Trade Balance	-54.6	-39.7	-55.7	-50.1	-57.5	-27.3	40.4	-10.0	14.7
	Imports	73.9	77.0	93.9	79.5	83.7	4.1	22.1	-15.3	5.3
Ugande	Exports	1.5	165.7	259.8	6.3	2.2	10604.5	56.8	-97.6	-65.5
- 6	Total trade	75.4	242.7	353.7	85.8	85.9	221.6	45.8	-75.7	0.1
	Trade Balance	-72.4	88.8	165.9	-73.2	-81.5	-222.7	86.8	-144.2	11.3
	Imports	189.1	234.7	237.0	271.4	233.6	24.1	1.0	14.5	-13.9
	Exports	7.2	68.6	87.7	12.1	9.8	846.9	27.9	-86.2	`
Tanzania	Total trade	196.4	303.3	324.7	283.6	243.4	54.4	7.1	-12.7	-14.2
	Trade Balance	-181.9	-166.2	-149.3	-259.3	-223.8	-8.6	-10.1	73.6	-13.7
	Imports	385.1	457.8	477.7	511.0	474.1	18.9	4.3	7.0	-7.2
Intra	Exports	81.2	343.5	451.1	140.9	118.8	323.2	31.3	-68.8	-15.7
EAC	Total Trade	466.2	801.3	928.9	651.9	593.0	71.9	15.9	-29.8	-9.0
	Trade Balance	-303.9	-114.4	-26.6	-370.1	-355.3	-62.4	-76.7	1290.4	-4.0

Source: RRA and NISR

Intra-EAC Imports

Rwanda's imports from EAC Partner States decreased by 7.21 percent to US\$ 474.13 million in 2015 from US\$ 510.98 million in 2014. Rwanda's imports from EAC Partner States were dominated by goods from Uganda which accounted for 49.27 percent, followed by Kenya with 31.22 percent. The main imports from Uganda included salt, lime and cement, fats, cereals, soap, lubricating preparations, waxes, polishing or scouring preparations, candles, modelling pastes, iron and steel, fish and crustaceans. Main imports from Kenya were salt, fats, iron and steel, plastics and articles thereof, paper and articles of paper, and footwear.

Intra-EAC Domestic Exports

Domestic exports to EAC Partner States increased by 3.96 percent to US\$ 98.28 million in 2015 from US\$ 94.53 million in 2014. However, total intra-EAC exports during the year decreased by 15.7 percent to US\$ 118.8 million in 2015 from US\$ 140.9 million in 2014. Rwanda's domestic exports to Kenya increased by 19.38 percent to US\$ 80.29 million in 2015 from US\$ 67.25 million in 2014 while domestic exports to Tanzania decreased by 64.10 per cent to US\$ 2.02 million in 2015 from US\$ 5.67 million in 2014. Domestic exports to Uganda decreased by 9.12 per cent to US\$ 9.22 million in 2015, from US\$ 10.15 million in 2014. Domestic exports to Burundi registered a decrease of 41.10 per cent to US\$ 6.75 million in 2015 from US\$ 11.47 million in 2014.



TABLE 10: INTRA-EAC EXPORTS, 2011-2015 (US\$ MILLION)

Intra-EAC export flows	2011	2012	2013	2014	2015
Intra-EAC Domestic Exports	71.1	312.3	380.7	94.5	98.3
Intra-EAC Re-exports	10.0	31.1	86.3	46.3	20.6
Total Intra-EAC Exports	81.2	343.5	467.0	140.9	118.8
Percent Share of Intra-Re-exports	12.4	9.1	18.5	32.9	17.3

Source: RRA and NISR

Intra-EAC Re-Exports

Rwanda's re-exports to the EAC Partner States decreased by 55.7 percent to US\$ 20.6 million in 2015 from US\$ 46.3 million in 2014. The main re-exports to EAC region are comprised of minerals, vehicles, and appliances.

4.4 TANZANIA

4.4.1 INTERNATIONAL TRADE

Tanzania's total trade in 2015 increased by 4.57 percent to US\$ 20.6 billion from US\$ 19.7 billion recorded in 2014. The increase in total trade was attributed to the increase in imports by 15.32 percent to US\$ 14.7 billion in 2015 from US\$ 12.8 billion in 2014. Tanzania's main trading partners during 2015 included India, China, EU and Kenya. Overall, trade deficit increased by over 51 percent to US\$ 8.9 billion in 2015 from US\$ 5.8 billion in 2014.



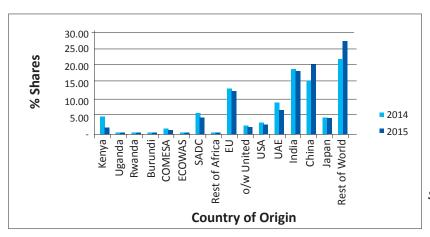
FIGURE 17: TANZANIA'S EXPORTS, IMPORTS AND TRADE BALANCE, 2011 – 2015

Source: TRA and NBS

Imports

Tanzania's imports increased by 16.6 percent to US\$ 14.7 billion in 2015 from 12.8 billion in 2014. The increase was in part due to importation of petroleum products, motor vehicles, pharmaceuticals, chemical products, wheat bran, electrical equipment and machinery. During the year, Tanzania's main import countries included China, India and EU. Tanzania's imports from China amounted to US\$ 2.9 billion accounting for about 20.4 percent of total imports while imports from India amounted to about US \$ 2.7 billion or 18.4 percent of total imports. Tanzania also imported goods amounting to US\$ 1.8 billion or 12.6 percent of total imports from the EU.

FIGURE 18: TANZANIA'S **IMPORTS BY** COUNTRY/REGION **OF ORIGIN**



Source: TRA and NBS

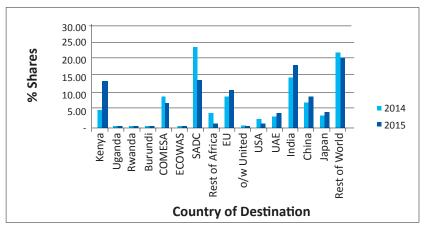
Domestic Exports

In 2015, Tanzania's domestic exports decreased by 15.27 percent to US\$ 5,854.25 million compared to US\$ 6,909.6 million in 2014. The goods which were mostly exported included gold, cashew nuts, precious metal, tobacco, coffee, sesame oil and yellowish tunas. During the period under review, India, SADC, Kenya, EU and China were among the leading destinations for Tanzania's domestic exports jointly accounting for 67.62 percent. Exports to India amounted to US\$ 1.1 billion or 19.6 percent of total exports while exports to SADC amounted to US\$ 833 million or 14.2 percent of total exports. COMESA and Japan were the other key export destinations accounting for 5.85 percent and 3.94 percent of total Tanzania exports, respectively.

15.27%

Tanzania's domestic exports decreased by 15.27 percent to US\$ 5,854.25 million compared to US\$ 6,909.6 million in 2014.

FIGURE 19: TANZANIA'S **DOMESTIC EXPORTS BY** DESTINATION, 2014 - 2015

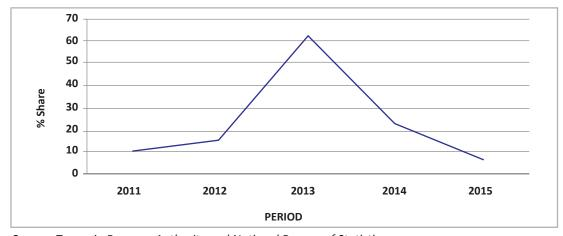


Source: TRA and NBS

Re-Exports

In 2015, Tanzania's re-exports increased to US\$ 2.0 billion from US\$ 1.2 billion recorded in 2014. The share of re-exports to total exports increased to 34.3 percent recorded in 2015 from 17.0 percent in 2014. The goods re-exported included light vessels, fire-floats, motor vehicles, electrical equipment and spare parts, mineral fuels, fertilizer and machinery parts.

FIGURE 20: SHARE OF TANZANIA'S RE-EXPORTS TO TOTAL EXPORTS, 2011- 2015



Source: Tanzania Revenue Authority and National Bureau of Statistics

4.4.2 INTRA-EAC TRADE

Tanzania's total trade with other EAC Partner States in 2015 decreased by 19.20 percent to US\$ 1.2 billion from US \$ 1.5 billion recorded in 2014. Tanzania's trade balance with EAC Partner States drastically increased to a surplus of US\$ 646.20 million in 2015, up from a surplus of US\$ 69.6 million recorded in 2014. The surplus was due to a decrease in imports and an increase in exports. During the year Tanzania recorded a trade surplus with all EAC Partner States.

1200 1000 800 600 400 Export 200 Import Balance 0 Period 2011 2015 2012 2014 2013 -200

FIGURE 21: TANZANIA'S TRADE WITH EAC PARTNER STATES, 2011 – 2015

Source: TRA and NBS

TABLE 11: TANZANIA'S TRADE WITH EAC PARTNER STATES, 2011-2015 (US\$ MILLION)

		2011	2012	2013	2014	2015		% Ch	ange	
							2012	2013	2014	2015
KENYA	Imports	339.3	564.2	336.00	657.90	237.3	66.3	-40.5	95.8	-63.9
	Exports	221.4	349.7	864.00	577.60	855.1	58.0	147.1	-33.1	48.0
	Total trade	560.7	913.9	1,200.0	1,235.5	1,092.4	63.0	31.3	3.0	-11.6
	Trade Balance	-118.0	-214.6	528.0	-80.3	617.8	81.9	-346.1	-115.2	-869.3
UGANDA	Imports	36.4	108.3	58.00	48.20	39.2	197.4	-46.5	-16.9	-18.6
	Exports	52.6	103.2	76.00	93.00	56.6	96.0	-26.3	22.4	-39.1
	Total trade	89.1	211.5	134.0	141.2	95.8	137.5	-36.6	5.4	-32.1
	Trade Balance	16.2	-5.2	18.0	44.8	17.4	-132.0	-447.2	148.9	-61.2
BURUNDI	Imports	0.8	3.9	2.0	0.6	1.1	398.6	-48.6	-70.0	77.2
	Exports	39.9	54.6	68.00	61.60	41.4	37.0	24.5	-9.4	-32.8
	Total trade	40.6	58.5	70.0	62.2	42.5	44.0	19.7	-11.1	-31.7
	Trade Balance	39.1	50.7	66.0	61.0	40.3	29.8	30.1	-7.6	-33.9
RWANDA	Imports	1.6	2.1	1.00	3.20	1.1	34.1	-52.8	220.0	-65.4
	Exports	95.2	105.8	110.00	47.30	42.1	11.2	3.9	-57.0	-11.0
	Total trade	96.74	107.96	111.00	50.50	43.21	11.6	2.8	-54.5	-14.4
	Trade Balance	93.6	103.7	109.0	44.1	41.0	10.8	5.1	-59.5	-7.0
INTRA-	Imports	378.1	678.6	397.0	709.9	278.7	79.5	-41.5	78.8	-60.7
EAC**	Exports	409.0	613.3	1,118.0	779.5	995.2	49.9	82.3	-30.3	27.7
	Total trade	787.1	1,291.9	1,515.0	1,489.4	1,273.9	64.1	17.3	-1.7	-14.5
	Trade Balance	30.9	-65.3	721.0	69.6	716.5	-29.5	123.8	-109.1	88.4

Source: TRA and NBS

Intra-EAC Imports

In 2015, Tanzania's imports from EAC Partner States decreased to US\$ 278.60 million from US\$ 709.90 million in 2014. Imports from Kenya decreased by 63 percent due to closure of Uchumi Supermarket operations in Tanzania while imports from Burundi increased to US\$ 1.00 million in 2015 from US\$ 0.60 million in 2014. However, imports from Uganda and Rwanda declined in 2015 to 18.67 percent and 65.63 percent from US\$ 48.20 million and US\$ 3.20 million in 2014, respectively.

Intra EAC Domestic Exports

Tanzania's domestic exports to EAC Partner States increased by 4.8 percent to US\$ 924 million in 2015 from US\$ 779.40 million in 2014. The share of re-exports to the EAC Partner States against total exports was 7.15 percent compared to 22.9 percent recorded on 2014. Kenya remained the major destination accounting for 85.84 percent of Tanzania's domestic exports to EAC Partner States followed by Uganda which accounted for 5.5 percent of domestic exports. Rwanda and Burundi accounted for 4.5 percent and 4.2 percent, respectively.

TABLE 12: TANZANIA'S INTRA-EAC EXPORTS, 2011-2015 (US\$ MILLION)

	Intra-EAC export flows	2011	2012	2013	2014	2015
Tanzania	Intra EAC Domestic Exports	362.73	519.81	419.5	601	924
	Intra EAC Re-exports	46.27	93.49	698.5	178.5	71.2
	Intra EAC Total Exports	409.00	613.30	1,118.00	779.50	995.2
	Percent Share of Intra-Re-exports	11.31	15.24	62.48	22.90	7.15

Source: TRA and NBS



Intra EAC Re-Exports

Tanzania's re-exports to EAC Partner States decreased substantially to US\$ 71.2 million in 2015 compared to US\$ 178.5 million in 2014. Major Tanzania's re-export destinations during the period were Kenya, Uganda and Burundi. Total re-exports accounted for 7.15 percent of Tanzania's total exports. The major re-exports to EAC Partner States were motor vehicles and mineral fuels.

4.5 UGANDA

4.5.1 INTERNATIONAL TRADE

In 2015, Uganda's total trade decreased by 6.5 percent to US\$ 7.8 billion from US\$ 8.3 billion in 2014. This was attributed to a decline in imports over the calendar year. Imports declined to US\$ 5.5 billion in 2015 from US\$ 6.1 billion in 2014. Exports remained the same at US\$ 2.3 billion in 2015 similar to US\$ 2.3 billion recorded in 2014 due to the decline of prices of key commodities such as coffee, cotton, and tobacco.

Imports from India decreased by 22.6 percent to US\$ 1.2 billion in 2015, while exports declined by 13.5 percent to US\$ 23.9 million from US\$ 27.9 million in 2014. Uganda's trade deficit with India improved by 22.8 percent to US\$ 1,129.2 million, while that with China worsened by 21.3 percent to US\$ 817.3 million. The other trading partners with which Uganda recorded trade deficits were Japan, UAE and USA estimated at US\$ 332.2 million, US\$ 323.5 million and US\$ 54.4 million, respectively.

With the exception of COMESA (excluding Rwanda, Burundi and Kenya), Uganda continued to register trade deficits with other regional trade blocs. In 2015, Uganda's trade surplus with COMESA (excluding Rwanda, Burundi and Kenya), stood at US\$ 138.2 million, which was a decrease of 22.2 percent, compared to the surplus recorded in 2014. In 2015, the trade deficit with EU increased by 29.3 percent to US\$ 196.3 million, with UK accounting for 27.6 percent of the deficit. The improvement in the trade balance over the period under review was partly attributed to the continued decline in prices of oil in the international market. Figure 22 summarises the developments of Uganda's international trade.



1000 8000 6000 **US\$ MILLIONS** 4000 2000 0 2013 2014 2012 2015 2011 -2000 -4000 Period -6000 ■Total Balance Exports Imports

FIGURE 22: UGANDA'S TOTAL EXPORTS, IMPORTS AND TRADE BALANCE, 2011 -2015

Source: UBOS, BOU and URA

Imports

Uganda's import values decreased by 9.0 percent to US\$ 5.5 billion in 2015 from US\$ 6.1 billion in 2014. The decrease was mainly attributed to falling prices of oil on the international market. The major items imported into Uganda included: petroleum products, motor vehicles, machinery, cereals, telecommunication equipment, medical and pharmaceutical products, and iron and steel. The major sources of Uganda's imports were China, India, EU, Kenya, United Arab Emirates and Japan.

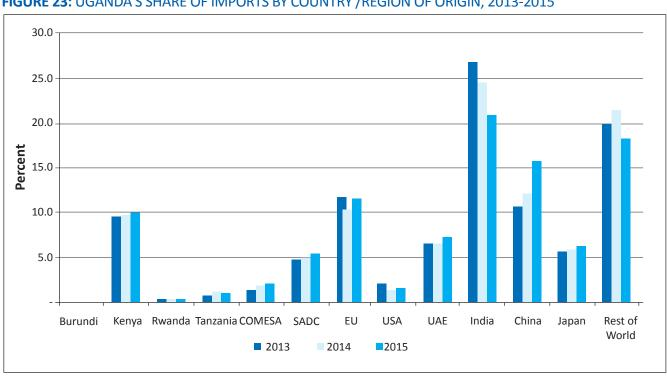


FIGURE 23: UGANDA'S SHARE OF IMPORTS BY COUNTRY / REGION OF ORIGIN, 2013-2015

Source: UBOS, BOU and URA

Domestic Exports

In 2015, Uganda's domestic exports increased by 3.3 percent to US\$ 1.74 billion from US\$ 1.68 billion in 2014. The major regional destinations of Uganda's domestic exports included EAC and EU countries accounting for 37.6 percent and 24.6 percent, respectively. The share of exports to the EAC Region increased slightly to 37.6 percent in 2015 from 31.4 in 2014. The value of domestic exports to EAC Region grew by 23.6 percent to US\$ 655.4 million in 2015 from US\$ 530.3 million in 2014. The major domestic products exported in 2015 included coffee, tea, fish, cement, tobacco and cotton.

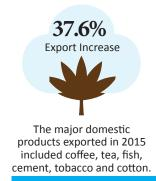
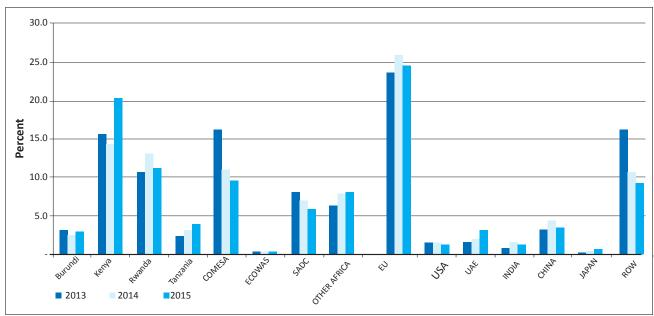


FIGURE 24: UGANDA'S PERCENTAGE SHARE OF DOMESTIC EXPORTS BY DESTINATION, 2013-2015

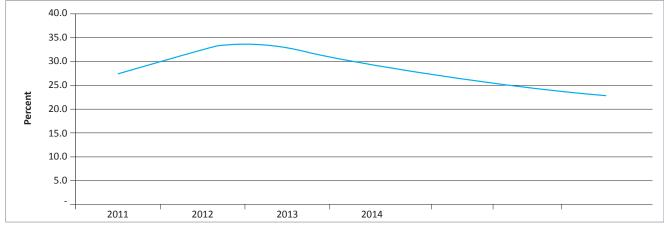


Source: UBOS, BOU and URA

Re-Exports

Uganda's re-exports decreased by 9.0 percent to US\$ 523.0 million in 2015 from US\$ 573.4 million recorded in 2014. The main items re-exported included: telephones, petroleum products, sugar and confectionary, rice animal and vegetable fats, and oil. Total re-exports accounted for 23.1 percent of Uganda's total exports. Figure 4.23 shows trends of the proportion of re-exports to total exports.

FIGURE 25: UGANDA'S RE-EXPORTS AS A PERCENT OF TOTAL EXPORTS, 2011-2015



Source: UBOS, BOU and URA

4.5.2 INTRA-EAC TRADE

In 2015, Uganda's total trade with EAC Partner States increased by 5.7 percent to US\$ 1.4 billion on account of an increase in exports. Uganda's trade balance with EAC Partner States improved to a surplus of US\$ 141.5 million in 2015 from a deficit of US\$ 42 million in 2014. The trade surplus was due to higher exports earning received in the year coupled with a reduction in the import bill. Figure 4.24 summarises the trend of Uganda's intraEAC exports, imports and trade balance.

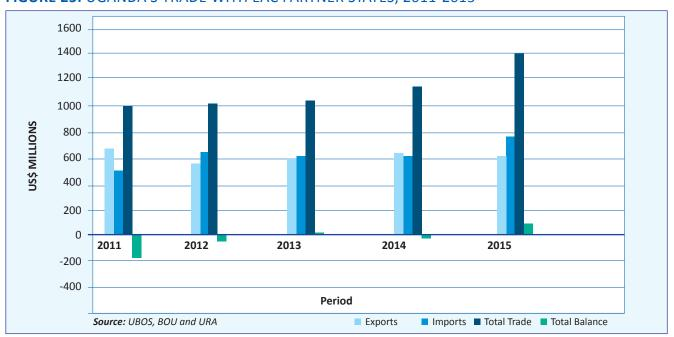


FIGURE 25: UGANDA'S TRADE WITH EAC PARTNER STATES, 2011-2015

TABLE 13: UGANDA'S TRADE WITH EAC PARTNER STATES, 2011-2015 (US\$ MILLION)

		2011	2012	2013	2014	2015		Percentag	ge Change	
							2012	2013	2014	2015
BURUNDI	Imports	2.2	1.4	0.5	4.1	3.4	(35.1)	(68.1)	809.0	(17.9)
	Exports	41.5	46.1	48.7	43.5	46.3	11.2	5.7	(10.8)	6.5
	Total trade	43.6	47.5	49.2	47.6	49.7	8.9	3.5	(3.3)	4.4
	Trade Balance	39.3	44.7	48.3	39.3	42.9	13.8	8.1	(18.5)	9.1
RWANDA	Imports	7.9	5.4	7.4	10.9	9.4	(32.0)	38.0	47.1	(13.9)
	Exports	193.5	226.1	216.3	245.3	237.6	16.8	(4.3)	13.4	(3.2)
	Total trade	201.4	231.5	223.7	256.2	246.9	14.9	(3.4)	14.5	(3.6)
	Trade Balance	185.6	220.7	208.9	234.5	228.2	18.9	(5.4)	12.2	(2.7)
KENYA	Imports	644.6	590.2	562.8	593.9	554.5	(8.4)	(4.6)	5.5	(6.6)
	Exports	226.6	254.1	314.4	297.4	427.0	12.1	23.8	(5.4)	43.6
	Total trade	871.2	844.3	877.2	891.3	981.5	(3.1)	3.9	1.6	10.1
	Trade Balance	(418.0)	(336.1)	(248.4)	(296.5)	(127.5)	(19.6)	(26.1)	19.4	(57.0)
TANZANIA	Imports	38.0	50.0	45.9	75.7	62.9	31.6	(8.1)	64.9	(16.9)
	Exports	42.2	54.0	48.0	56.0	60.8	28.0	(11.2)	16.8	8.5
	Total trade	80.2	104.0	93.9	131.7	123.7	29.7	(9.7)	40.3	(6.1)
	Trade Balance	4.2	4.1	2.0	(19.7)	(2.1)	(4.4)	(49.9)	(1,069.6)	(89.2)
INTRA-	Imports	692.6	646.9	616.6	684.6	630.2	(6.6)	(4.7)	11.0	(8.0)
EAC**	Exports	503.7	580.3	627.4	642.2	771.6	15.2	8.1	2.4	20.1
	Total trade	1,196.4	1,227.2	1,244.0	1,326.9	1,401.8	2.6	1.4	6.7	5.6
	Trade Balance	(188.9)	(66.7)	10.8	(42.4)	141.5	(64.7)	(116.2)	(491.7)	(433.9)

Source: UBOS, BOU and URA

Intra-EAC Imports

Uganda's imports from EAC Partner States decreased by 8.0 percent to US\$ 630.2 million in 2015 from US\$ 684.6 million in 2014. Kenya remained Uganda's main source of imports accounting for 88.0 percent of Uganda's Intra-EAC imports valued at US\$ 554.5 million in 2015. The main imports from Kenya included petroleum products, cement, iron and steel and pharmaceutical products. Imports from Tanzania decreased to US\$ 62.9 million in 2015 from US\$ 75.7 million in 2014. The main imports from Tanzania included petroleum products, coffee and plastic products.

Intra-EAC Domestic Exports

Uganda's domestic exports to EAC Partner States increased by 23.6 percent to US\$ 655.4 million in 2015 from US\$ 530.3 million recorded in 2014 as indicated in Table 14 below. Domestic exports to Kenya increased by 43.6 percent to US\$ 427.0 million in 2015 from US\$ 297.4 million in 2014. Domestic exports to Rwanda declined by 3.2 percent to US\$ 237.6 million in 2015 from US \$245.3 million in 2014. The major items exported to Kenya included maize, tobacco and cereals.

FIGURE 25: UGANDA'S TRADE WITH EAC PARTNER STATES, 2011-2015


	INTRA-EAC EXPORT FLOWS	2011	2012	2013	2014	2015
Uganda	Intra EAC Domestic Exports	426.8	473.6	525.0	530.3	655.4
	Intra EAC Re-exports	76.9	106.6	102.4	112.0	116.2
	Intra EAC Total Exports	503.7	580.3	627.4	642.2	771.6
	Percent Share of Intra-Re-exports	15.3	18.4	16.3	17.4	15.1

Source: UBOS, BOU and URA

Intra-EAC Re-Exports

In 2015, Uganda's re-exports to EAC partner states were valued at US\$ 116.2 million representing an increase of 4.0 percent to US\$ 116.2 in 2015 from US\$ 111.9 million in 2014. Kenya and Rwanda were the major destinations with major re-exports being plastic products, rice, vehicles and iron and steel products.





CHAPTER 5:

SPECIAL CATEGORY CONSIDERATIONS WITHIN EAC CUSTOMS UNION

5.1 **EXEMPTIONS AND REMISSIONS**

During the review period, Kenya, Rwanda and Tanzania recorded a decline in import levels of goods under exemptions and remissions, as shown in Table 15. Most imported goods granted exemptions and remissions included goods for investment projects, aid funded projects, charitable organizations, embassies and consulate goods. While the total duty foregone decreased by 0.8 percent to US\$ 1.59 billion in 2015 from US\$1.6 billion in 2014 as a result of elimination of some exemptions by Partner States, it was still substantial and negatively affected the total revenue yield of the Partner States.

TABLE 15: DUTY FOREGONE DUE TO EXEMPTIONS AND REMISSIONS, 2011-2015 (US\$ MILLION)

		2011	2012	2013	2014	2015	Percent	age cha	nge	
Partner States	Heading						2012	2013	2014	2015
UGANDA	Value of Exemptions	374.5	323.20	591.63	295.59	305.86	(13.7)	83.1	(50.0)	3.5
	Revenue Foregone	70.3	88.94	130.77	53.18	70.09	26.6	47.0	(59.3)	31.8
	Total Trade Taxes	1122.5	1188.7	1285.9	1503.9	1486.8	5.9	8.2	17.0	(1.1)
	Percent Foregone	5.9	7.0	9.2	3.4	4.5	18.2	32.6	(63.0)	31.8
TANZANIA	Value of Exemptions	2032.8	2683.0	3664.2	3940.8	2868.1	32.0	36.6	7.5	(27.2)
	Revenue Foregone	483.2	671.0	1131.9	730.9	592.6	38.9	68.7	(35.4)	(18.9)
	Total Trade Taxes	1600.2	1800.5	2108.8	2315.3	2338.3	12.5	17.1	9.8	1.0
	Percent Foregone	23.2	27.1	34.9	24.0	20.2	17.1	28.7	(31.3)	(15.7)
KENYA	Value of Exemptions	3620.8	4421.7	3621.0	3032.8	3126.5	22.1	(16.2)	3.1	(100.5)
	Revenue Foregone	787.0	934.0	838.5	621.0	664.2	18.7	(10.2)	(25.9)	6.9
	Total Trade Taxes	2640.4	2990.1	3163.0	3885.4	3838.6	13.2	5.8	22.8	(1.2)
	Percent Foregone	23.0	23.8	21.0	13.8	14.8	3.6	(12.0)	(34.2)	7.0
RWANDA	Value of Exemptions	501.8	780.4	671.1	684.3	646.6	55.5	(14.0)	2.0	(5.5)
	Revenue Foregone	134.9	193.9	169.1	189.4	182.2	43.7	(12.8)	12.0	(3.8)
	Total Trade taxes	284.5	301.4	310.3	342.7	369.4	6.0	3.0	10.4	7.8
	Percent Foregone	47.4	64.3	54.5	55.3	49.3	35.6	(15.3)	1.4	(10.8)
BURUNDI	Value of Exemptions	173.8	528.3	369.8	77.8	340.8	203.9	(30.0)	(79.0)	338.2
	Revenue Foregone	59.1	120.2	70.8	7.6	80.4	103.3	(41.1)	(89.3)	964.7
	Total Trade taxes	349.7	149.6	124.8	147.5	143.2	(57.2)	(16.6)	18.2	(2.9)
	%age Foregone	16.9	80.4	56.8	5.1	56.1	375.3	(29.4)	(91.0)	996.2
EAC REVENUE FOREGONE		1534.6	2008.1	2341.1	1602.1	1589.5				

Source: Respective Customs authorities and National Statistics offices

Burundi

In Burundi, the value of goods imported under exemptions and remissions regime recorded an increase to US\$ 310.9 million in 2015 from US\$ 77.6 million in 2014. Similarly, revenue foregone increased to US\$ 80.4 million in 2015 from US\$ 7.55 million in 2014 during the same period.

Kenya

In Kenya, the value of goods imported under exemptions and remissions regime increased by 3.1 percent to US\$ 3,126.5 million in 2015 from US\$ 3,032.8 million in 2014. Similarly, revenue foregone increased by 7.0 percent to US\$ 664.2 million in 2015 from US\$ 621.0 million in 2014.

The revenue foregone as a result of exemptions as a percentage of GDP rose to 1.1 percent in 2015 from 1.0 percent in 2014.

Rwanda

Rwanda's imports subject to exemptions decreased by 5.5 percent to US\$ 646.6 million in 2015 from US\$ 684.3 million in 2014. Revenue foregone decreased by 3.81 percent to US\$ 182.2 million in 2015 from US\$ 189.4 million in 2014. Trade taxes increased by 7. 8 percent to US\$ 369.4 million in 2015 from US\$ 342.7 million in 2014. The commodities that have benefited from these exemptions are mainly rolled iron and steel, medicaments and other medical instruments. Duty forgone as percentage of GDP decreased to 2.2 percent in 2015 from 2.4 percent recorded in 2014.

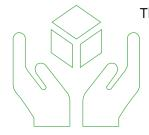
Tanzania

In 2015, the value of goods imported under exemptions and remissions regime amounted to US\$ 2.9 billion, which was 27.2 percent lower than the amount recorded in 2014. Similarly, revenue foregone as a result of the exemptions went down to US\$592.6 million in 2015 from US\$ 730.9 million in 2014.

Uganda

During 2015, the value of imports that qualified under exemption and remissions regime increased to US\$ 305.9 million in 2015 from US\$ 295.6 million in 2014. Similarly, revenue forgone as a result of the exemptions increased to US\$ 70.1 million from US\$ 53.2 million recorded in 2014. The major goods imported under the exemption regime included parts of helicopters/planes, photo sensitive semiconductor devices, mosquito nets and diagnostic or lab reagents.

5.2 SENSITIVE GOODS



The value of imported sensitive goods by EAC Partner States decreased by 6.8 percent to US\$ 3.4 billion in 2015 from US\$ 3.7 billion in 2014. The value of sensitive goods imported from EAC Partner States decreased by 15.8 percent to US\$ 402.6 million in 2015, from US\$ 477.9 million in 2014. Similarly, the value of sensitive goods imported from non-EAC countries decreased by 5.4 percent to US\$ 3.0 billion in 2015 from US\$ 3.2 billion in 2014.

Burundi

Burundi's imports of sensitive goods from non-EAC countries decreased by 24 percent to US\$ 55.0 million in 2015 from US\$ 72.5 million in 2014. During the same period, the value of sensitive goods imported from EAC Partner States increased by 44.8 percent to US\$ 39.81 million in 2015 from US\$ 27.51 million recorded in 2014. Burundi's total imports of sensitive goods decreased by 5.2 percent to US\$ 94.8 million in 2015 from US\$ 100 million in 2014.

Kenya

Kenya's imports of sensitive products from non-EAC countries decreased by 1.9 percent to US\$ 1,341.3 million in 2015 from US\$ 1,367.9 million in 2014. This was largely on account of decreases in the import values of motor vehicles for transportation of goods; wheat and meslin; and rice. During the review period, imports of wheat and meslin decreased by 5.6 percent to US\$ 361.7 million. Rice imports decreased by 19.9 percent to US\$ 134.7 million, while those of motor vehicles for transport of goods decreased by 2.9 percent to US\$ 362.7 million. However, imports of cane or beet sugar increased by 28.5 percent from US\$ 93.5 million in 2014 to US\$ 120.1 in 2015. Imports of sensitive products from EAC Partner States decreased by 10.6 percent to US\$ 144.4 million in 2015 from US\$ 161.5 million in 2014.

Rwanda

In 2015, Rwanda's imports of sensitive goods from non-EAC countries increased by 14.5 percent to US\$ 200.93 million from US\$ 191.56 million in 2014. Major imports included sugar, wheat, motor vehicles for the transportation of goods, worn clothing, and rice. Rwanda's imports of sensitive goods from EAC Partner States decreased by 14.57 per cent from US\$ 131.63 million in 2014 to US\$ 112.46 million in 2015. Major sensitive products imported by Rwanda from EAC Partner States included cement and maize. Rwanda's total imports of sensitive products decreased by 3 percent to US\$ 313.4 million in 2015 from US\$ 323.2 million in 2014.

Tanzania

Tanzania's imports of sensitive goods from non-EAC countries decreased by 10.1 percent to 869.14 US\$ million in 2015 from US\$ 967.2 million in 2014. Goods that recorded significant increase include cereal flours, industrial sugar, woven fabrics of cotton, primary cells and batteries. Goods that recorded decrease include Portland cement, matches, woven fabrics with man-made fibres, maize corn, wheat or meslin flour. The value of sensitive goods imported from EAC Partner States decreased by 65.7 percent to US\$ 17.7 million in 2015 from US\$ 51.7 million in 2014. This can be accounted for by the decrease in importation of milk and cream, beer made from malt, tobacco and Portland cement. Tanzania's total imports of sensitive goods decreased by 13 percent to US\$ 886.8 million in 2015 from US\$ 1.0 billion in 2014.

Uganda

In 2015, the total value of sensitive goods imported in Uganda decreased by 8.3 percent to US\$ 652.3 million from US\$ 711.3 million recorded in 2014. The value of sensitive goods imported from non-EAC countries decreased by 6.9 percent to US\$ 564.1 million in 2015 from US\$ 605.8 million in 2014. The major sensitive goods imported from non-EAC Partner States included wheat and meslin, motor vehicles, sugar and worn clothing. The imports of sensitive goods from EAC Partner States also decreased by 16.5 percent to US\$ 88.2 million in 2015 from US\$ 105.6 million in 2014. The main imports of sensitive products from EAC Partner States mainly included cement, beer, cigarettes and rice.

5.3 **EXCISABLE PRODUCTS**

In 2015, the importation of excisable goods in the EAC Region decreased by 27.0 percent to US\$ 11.1 billion from US\$ 15.2 billion in 2014, with petroleum products accounting for the largest share of the total excisable imports.

Burundi

Imports of excisable goods decreased by 40 percent to US\$ 258.8 million in 2015 from US\$ 433.8 million in 2014. The decline was largely attributed to a decrease of 46 percent and 30 percent in imports of petroleum products and imports of motor cars, and other motor vehicles for the transport of persons, respectively.

Kenya

Imports of excisable goods decreased by 34.1 percent to US\$ 2.9 billion in 2015 from US\$ 4.3 billion in 2014. The decrease was largely attributed to a 40.7 percent decrease in imports of petroleum products to US\$ 2.2 billion in the same period from US\$ 3.7 billion in 2014.

Rwanda

In 2015, Rwanda's value of imported excisable goods decreased by 13.0 percent, to US\$ 190.5 million from US\$ 218.8 million in 2014. The reduced import value of excisable goods was attributed to a 55.3 percent decrease in imports of petroleum oils to US\$ 38.0 million in 2015 from US\$ 85.0 million in 2014.

Tanzania

In 2015, the value of Tanzania's imported goods that attracted excise duty decreased by 23.8 percent to US\$ 4.2 billion from US\$ 5.5 billion in 2014. The decrease was mainly attributed to the reduction of imports of petroleum products, mineral fuels, tobacco and plastic items.

Uganda

Uganda's imports of excisable products decreased to US\$ 1.1 billion in 2015 from US\$ 2.2 billion in 2014. The major drivers of the decrease in the value of excisable products were the decrease in imports of petroleum products to US\$ 850.2 million in 2015 from US\$ 1.4 billion in 2014 and that of sugar to US\$ 78.9 million from US\$110.2 million in 2014. Also salt and sulphur imports decreased to US \$35.3 million from US\$ 137.8 million in 2014. These commodities constituted the major excisable products in the year jointly accounting for over 88.9 percent of the total value of excisable products.

5.4 **TARIFF BANDS**

The EAC Customs Union adopted a three tariff band structure with different rates as illustrated in Table 5.2. As shown in the table, raw materials and capital goods were charged at zero percent. Most of the goods imported in all EAC Partner States were under the category of zero tariff band. Imported goods under this category were mostly used in production and investment projects. Intermediate goods are charged a rate of 10 percent while finished goods are charged an import duty of 25 percent.

TABLE 16: VALUE OF IMPORTS BY TARIFF BAND, 2011-2015 (US\$ MILLION)

Partner State	Tariff Band	2011	2012	2013	2014	2015	% Share				
							2011	2012	2013	2014	2015
KENYA	0	9,830.07	10,600.19	10,430.38	11,995.15	9,652.30	26.4	7.8	(1.6)	15.0	(19.5)
	10	1,642.70	2,028.91	2,197.50	2,352.88	2,248.24	13.3	23.5	8.3	7.1	(4.4)
	25	2,375.75	2,702.92	2,938.52	3,137.52	3,257.21	12.2	13.8	8.7	6.8	3.8
	>25	797.79	894.81	844.63	920.64	842.70	30.7	12.2	(5.6)	9.0	(8.5)
	Total	14,646.30	16,226.84	16,411.03	18,406.19	16,000.45	22.5	10.8	1.1	12.2	(13.1)
TANZANIA	0	7,289.12	6,937.59	7,303.27	7,539.03	5,862.26	62.5	(4.8)	5.3	3.2	(22.2)
	10	1,860.48	2,292.71	2,257.11	2,309.82	2,071.97	(19.1)	23.2	(1.6)	2.3	(10.3)
	25	1,787.79	2,228.18	2,697.10	2,663.14	2,373.45	61.5	24.6	21.0	(1.3)	(10.9)
	> 25	242.71	257.25	267.52	255.26	237.80	47.7	6.0	4.0	(4.6)	(6.8)
	Total	11,180.10	11,715.73	12,525.00	12,767.25	10,545.48	38.8	4.8	6.9	1.9	(17.4)
UGANDA	0%	4,297.0	4,554.1	4,150.9	4,258.6	3,992.2	23.2	6.0	(8.9)	2.6	(6.3)
	2%	-	-	-	-		(100.0)	-	-	-	1.0
	4%	1.6	2.4	2.6	2.5	0.1	(26.5)	46.3	6.3	(2.9)	(95.5)
	6%	23.9	32.7	35.1	38.3	11.5	(6.0)	36.8	7.2	9.1	(69.9)
	10%	337.8	373.2	547.8	650.6	561.7	16.0	10.5	46.8	18.8	(13.7)
	25%	839.9	864.2	861.7	883.7	754.1	17.1	2.9	(0.3)	2.5	(14.7)
	>25%	130.7	216.2	219.4	239.9	208.5	(7.9)	65.4	1.5	9.3	(13.1)
	Total	5,630.9	6,042.8	5,817.5	6,073.5	5,528.1	20.7	7.3	(3.7)	4.4	(9.0)
RWANDA	0%	950.5	980.13	1,073.27	1,267.42	949.22	80.8	3.1	9.5	18.1	(25.1)
	5%	72.3	311.24	176.30	73.57	-	-	330.2	(43.4)	(58.3)	(100.0)
	10%	141.9	174.23	184.30	118.52	241.85	(11.0)	22.8	5.8	(35.7)	104.1
	15%		-	-		-	-	-	-	-	1.0
	25%	176.6	147.17	169.66	203.16	717.82	(56.8)	(16.7)	15.3	19.7	253.3
	>25%	18.4	33.11	53.44	41.73	73.86	(72.1)	80.3	61.4	(21.9)	77.0
	Total	1,359.7	1,645.9	1,657.0	1,704.4	1,982.8	17.2	21.0	0.7	2.9	16.3
BURUNDI	0%	491.0	531.1	649.8	597.8	619.8	38.2	8.2	22.3	(8.0)	3.7
	10%	268.3	223.1	199.6	57.5	58.1	386.6	(16.8)	(10.5)	(71.2)	1.2
	25%	134.4	139.2	132.8	116.2	102.8	19.5	3.6	(4.6)	(12.5)	(11.6)
	>25%	17.6	52.7	23.3	10.5	12.2	4.2	198.8	(55.9)	(55.1)	16.7
	Total	911.3	946.1	1,005.4	781.9	792.8	68.8	3.8	6.3	(22.2)	1.4

Source: Partner States' Revenue Authorities

Burundi

In 2015, the share of Burundi's imported goods under zero percent tariff band to total imports increased to 78.2 percent in 2015 from 76.5 percent recorded in 2014. The value of imported goods under the zero percent tariff band increased to US \$ 619.8 million in 2015 from US\$ 597.8 million in 2014. During the same period, the value of Burundi's imported goods under 10 percent and above 25 percent tariff band improved by 1.2 percent and 16.7 per cent, respectively. On the other hand, the value of imported goods under 25 percent declined by 11.6 per cent.

Kenya

The share of Kenya's goods imported under zero percent tariff band to total imports decreased to 60.3 percent in 2015 from 65.2 percent in 2014. The value of goods imported under the 0 percent tariff band decreased to US\$ 9.7 billion in 2015 from US\$ 12.0 billion in 2014. During the review period, the share of goods imported under 10 percent tariff band increased to 14.1 percent in 2015 from 12.8 percent in 2014, while those under 25 percent tariff band increased to 20.4 percent in 2015 from 17.1 percent in 2014.

Rwanda

In 2015, Rwanda commenced full implementation of the three tariff band structure that was agreed in July 2009, with the exception of sensitive products that were charged at rates above 25 per cent. In line with the new investment code in Rwanda, the exceptional flat rate of 5 percent previously applied to import of goods under the former Rwandan investment code were no longer applied in 2015.

Rwanda's imports of goods under zero percent tariffs decreased by 25.1 per cent to US\$ 949.2 million in 2015 from US\$ 1.3 billion in 2014 and accounted for 47.87 percent of the total value of imports (including exemptions). Imports under the 10 percent tariff accounted for 12.2 percent of total imports and increased by 104.1 percent to US\$ 241.85 million in 2015 from US\$ 118.5 million in 2014 while imports under the 25 percent tariff accounted for 36.2 percent of total imports and increased by 77.0 percent to US\$ 73.9 million in 2015 from US\$ 41.7 million in 2014.

Tanzania

In Tanzania, merchandise imports under the zero tariff band accounted for 55.6 percent of the total imports in 2015. Total imports under the zero rate decreased by 22.2 percent to US\$ 5.9 billion from US\$ 7.5 billion recorded in 2014. The value of goods imported under the 10 percent tariff band decreased by 10.3 percent to US\$ 2.1 billion in 2015 from US\$ 2.3 billion in 2014. Similarly, the value of goods imported under the 25 percent tariff band decreased by 10.9 percent to US\$ 2.4 billion in 2015 from US\$ 2.7 billion in 2014.

Uganda

In 2015, the value of goods imported under the zero percent tariff band accounted for 65.7 percent of total imports. This was a decrease of 4.4 percent to US\$ 3.99 billion in 2015 from US\$ 4.3 billion recorded in 2014. The major imports under the zero percent tariff band included crude palm oil, mineral fuels and oils, machinery and appliances, electrical equipment, pharmaceutical products and iron & steel. During the same period, imports under the 10 percent tariff band decreased by 1.5 percent to US\$ 561.7 million from US\$ 650.6 million in 2014. The growth in imports under the 10 percent band was slower than the 10.7 percent growth registered in 2014. The main products under 10 percent band included wheat, vehicles for the transport of goods, new pneumatic tyres, bituminous mixtures and vehicles parts and accessories. The value of imports under the 25 percent tariff band decreased by 2.1 percent to US\$ 754.1 million in 2015 from US\$ 883.7 million in 2014. Goods imported under the 25 percent tariff band constituted about 12.4 percent of total imports into the country and mainly included vehicles, palm olefin and footwear.

CHAPTER 6:

CUSTOMS REVENUE PERFORMANCE IN EAC

CUSTOMS REVENUE PERFORMANCE IN EAC

In 2015, total customs revenue from EAC Partner States increased marginally by 0.3 percent from US\$ 8,196.8 million in 2014 to US\$ 8,223.7 million in 2015. The share of customs revenue to total revenue increased by 1.1 percentage point from 35.6 percent in 2014 to 36.7 percent in 2015 as illustrated in Table 17.

TABLE 17: CUSTOMS REVENUE COLLECTED BY EAC PARTNER STATES, 2011-2015 (US\$ MILLION)

										3											
Partner state	Tax head		2011		2012		2013		2014		2015						0. 0	% change			
		Actual	Target	Actual	Target	Actual	Target	Actual	Target	Actual	Target	Actual	2011	2012	2013	2014	2015	2012 2	2013 2	2014 2	2015
Kenya	Import Duty	555.3	286.3	541.5	726.0	625.9	738.9	6.929		9.777	827.8	805.7	92.4	89.9	91.6	84.5	97.3	20.6	3.7	14.9	3.6
	Excise Duty	543.3	528.9	448.9	523.6	505.6	527.6	8.905	621.3	8.809	651.5	638.5	84.9	9.96	0.96	97.2	0.86	12.6	0.2	19.1	5.7
	VAT Imports	917.7	948.1	1009.4	1277.2	1110.7	1237.1	1166.7	1699.5	1484.7	1577.9	1398.4	106.5	87.0	94.3	87.4	9.88	10.0	5.0	27.3 -5	-5.8
	Other	6.809	627.4	640.5	720.6	721.0	847.2	812.5	931.8	1019.4	422.7	539.2	102.1	100.0	95.9	109.4	127.6	12.6	12.7	25.5	-47.1
	Total Customs Revenue	2625.3	2690.7	2640.4	3247.4	2990.1	3350.9	3163.0	4173.1	3885.4	4048.9	3838.6	98.1	92.1	94.4	93.1	94.8	13.2	5.8	22.8 -1	-1.2
	Total Revenue	7277.4	7673.1	7545.0	9434.9	8851.2	10017.6	9597.5	12371.1	11514.7	12170.6	11362.3	98.3	93.8	92.8	93.1	93.4	17.3	8.4	20.0	-1.3
	% age of Customs Revenue to Total Revenue	36.1		35.0		33.8		33.0		33.7		33.8									
Burundi	Import Duty	41.5	32.3	32.3	34.3	34.3	24.2	24.2	30.5	30.5	32.8	32.8	100.0	100.1	100.0	100.0	100.0	6.2	-29.4	26.0 7	7.5
	Excise Duty	89.7	62.0	62.0	67.7	67.7	6.2	74.6	11.2	95.3	97.3	177.5	100.1	6.66	1198.2	850.1	182.4	9.2	10.2	27.7	86.3
	VAT	62.5	113.6	113.6	127.1	127.1	74.6	6.2	95.3	11.2	177.5	97.3	100.0	100.0	8.4	11.8	54.8	11.9	-95.1	79.8	768.8
	Other	8.9	42.4	42.3	3.8	3.8	8.7	8.7	4.4	4.4	5.3	5.3	6.66	6.66	100.2	100.5	100.2	-90.9	127.2	-49.4 2	20.5
	Total Customs Revenue	200.5	250.2	188.2	233.0	232.9	113.7	113.7	141.4	141.4	312.8	312.9	75.2	100.0	100.0	100.0	100.0	23.8	-51.2	24.3 1.	121.3
	Total Tax Revenue	295.0	363.1	347.2	375.9	375.9	352.5	352.5	419.8	419.8	469.1	469.1	92.6	100.0	100.0	100.0	100.0	8.3	-6.2	19.1	11.7
	% age of Customs Revenue to Total Revenue	68.0		54.2		62.0		32.26		33.68		66.70									
Rwanda	Import	45.0	52.2	52.3	52.2	61.0	82.0	71.8	86.0	80.7	82.0	6.96	100.3	116.9	9.78	93.9	118.1	16.6	17.8	12.4 2	20.0
	Excise Duty	63.1	79.4	80.3	74.5	73.7	79.0	74.0	84.0	82.7	93.3	87.0	101.2	6.86	93.7	98.5	93.3	-8.3	0.4	11.8 5	5.2
	VAT Imports	87.3	93.4	9.66	103.6	112.0	147.8	124.8	160.7	138.8	137.0	146.8	106.6	108.2	84.4	86.4	107.1	12.5	11.4	11.2 5.	5.8
	Other	44.0	25.2	52.2	24.5	54.7	28.2	40.2	19.8	40.4	37.9	38.6	207.1	223.2	142.6	204.2	102.0	4.7	-26.5	7- 0.0	-4.5
	Total Customs Revenue	239.3	250.1	284.5	254.8	301.4	337.0	310.8	350.4	342.70	350.2	369.4	113.7	118.3	92.2	8.76	105.5	6.0	3.1	10.3 7.	7.8
	Total Revenue	730.9	819.1	868.4	846.0	935.2	1,092.6	1,109.3	1,232.1	1194.2	1,235.0	1,278.8	106.0	110.5	101.5	6.96	103.5	7.7	18.6	7.7	7.1
	% age of Customs Revenue to Total Revenue	32.7		32.8		32.2		28.0		28.7		28.9									
Tanzania	Import Duty	302.4	320.9	304.7	368.0	367.3	444.0	407.5	530.5	502.3	430.1	398.5	95.0	8.66	91.8	94.7	92.6	20.5	10.9	23.3 -2	-20.7
	Excise Duty	395.6	402.2	405.5	442.4	398.7	518.8	476.5	577.4	486.7	477.0	562.4	100.8	90.1	91.8	84.3	117.9	-1.7	19.5	2.1 1.	15.6
	VAT	605.2	682.9	623.3	803.7	751.7	878.9	796.5	945.9	857.7	909.3	801.9	90.9	93.5	9.06	\neg	88.2	20.6	6.0	7.7	-6.5
	Other	215.3	214.8	266.6	283.4	282.7	439.9	428.4	518.9	468.7	594.6	575.5	124.1	8.66	97.4	90.3	96.8	6.1	51.5	9.4	22.8
	Total Customs Revenue	1,518.4	1,623.8		1,600.2 1,897.5	1,800.5	2,281.7	2,108.8	2,572.7	2,315.3	2,410.9	2,338.3	98.5	94.9	92.4	0.06	97.0	12.5	17.1	9.8	1.0
	Total Revenue	3,573.7	3,852.9	3,805.8	4,691.7	4,787.7	5,999.9	5,517.6	6,903.1	6,384.5	6,340	5,939	98.8	102.0	92.0	92.5	93.7	25.8	15.2	15.7 -7	-7.0
	% age of Customs Revenue to Total Revenue	42.5		45.0		37.6		38.0		36.3		39.38									
Uganda	Import	189.5	181.6	188.8	220.7	221.0	245.1	269.9	306.4	301.0	287.8	282.3	104.0	100.2	110.1	98.2	98.1	17.0	22.1	11.5 -6	-6.2
	Excise Duty	395.5	419.0	402.8	439.4	392.0	435.8	401.0		477.5	455.9	480.3	96.2		92.0	0.66	105.4	-2.7	2.3	19.1	9.0
	VAT Imports	401.6	412.7	444.6	530.6	475.1	541.3	522.0	591.2	614.4	581.6	0.509	107.7	89.5	96.4	103.9	103.7	6.9	9.9	17.7	-1.8
	Other	70.0	71.4	86.2	98.8	100.5	123.7	93.0	131.6	\neg	105.9	121.1	120.7	101.7	75.1		\neg	,	-7.5	21.6 7	7.1
	Total Customs Revenue	1,056.6	1,084.7			1,188.7	1,346.0	1,285.9	1,511.7	\neg	1,431.3	1,486.8	103.5	$\overline{}$	95.5	9.66	103.9	5.9		17.1	-1.3
	Total Revenue	2,284.5	2,379.2	2,392.2	2,853.4	2,808.2	3,159.8	3,022.5	3,634.1	2:2	3,402.0	3,435.3	100.5	98.4	95.7	9.96	101.0	17.4	7.6	16.2 -2	-2.2
	% age of Customs Revenue to Total Revenue	46.3		46.9		42.3		42.5		42.9		43.3									

6.1 **BURUNDI**

In 2015, Burundi's total customs revenue increased to US\$ 190.6 million from US\$ 1 47.5 million in 2014. The share of total customs revenue to total tax revenue increased to 50.7 percent in 2015 from 34.8 percent in 2014. VAT on imports accounted for 22.9 percent of the total customs revenue and decreased by 9.9 percent in 2015. The performance rate for VAT and import duty decreased to a performance rate of 48.6 percent and 85.7 percent from 100.4 percent and 94.1 percent in 2014, respectively.

6.2 **KENYA**

Kenya's total customs revenue decreased to US\$ 3,838.6 million in 2015 from US\$ 3,885.4 million in 2014. This translated into a performance rate of 94.8 percent of the set target of US\$ 4,048.9 million. The share of total customs revenue to total revenue increased to 33.8 percent in 2015 from 33.7 percent in 2014. VAT on imports accounted for 36.4 percent of the total customs revenue decreasing by 5.8 percent to US\$ 1,398.4 in 2015 from US\$ 1,484.7 million in 2014. The performance rates for VAT and import duty increased to 88.6 percent and 97.3 percent in 2015 from 87.4 percent and 84.5 percent in 2014, respectively.

6.3 **RWANDA**


Rwanda total tax revenues increased by 7.08 percent to US\$ 1,278.8 million in 2015 from US\$ 1,194.2 million in 2014 against a target of US\$ 1,235.0 million. The overall performance rate was 103.5 per cent. Customs revenue collections increased by 7.8 percent to US\$ 369.4 million in 2015 from US\$ 342.7 million in 2014. The customs performance rate was 105.5 per cent against a target of US\$ 350.2 million. Excise duty recorded an increase of 5.2 percent while VAT on imports increased by 5.8 percent. Import duty also increased by 20.0 per cent leading to an increase of 7.6 percent of the total revenue in 2015.

6.4 **TANZANIA**

Tanzania's total revenue collected in 2015 decreased by 7.0 percent to US\$ 5939.0 million from US\$ 6,384.5 million in 2014. Customs revenue increased by 1.0 percent to US\$ 2.338.3 million in 2015 from US\$ 2315.3 million in 2014. VAT on imports decreased to US\$ 801.9 million from US\$ 857.7 million in 2014. Import duty and Excise duty performed at 92.6 percent and 117.9 percent of the set targets of US\$ 430.14 million and US\$ 476.96 million, respectively. However, the portion of customs revenue to total revenue increased by 39.4 percent in 2015 compared to 36.3 percent in 2014.

6.5 **UGANDA**

In 2015, total customs revenue decreased by 1.27 percent to US\$ 1,486.8 million in 2015 from US\$ 1,505.9 million recorded in 2014. This performance was 103.9 percent of the set target of US\$ 1,431.3 million. VAT on imports accounted for 40.6 percent of the total customs revenue with Excise duty contributing 32.3 percent. Compared to their respective targets for the year, other taxes (withholding tax and environmental tax) registered the highest performance of 114.3 percent, followed by Excise duty with a performance rate of 105.4 percent and VAT on Imports duty with 103.7 percent. The key taxable imports included fuel, vehicles, parts, electrical machinery, sugar, beverages, machinery, iron and steel, and edible oils and fats. The proportion of customs revenue to total revenue marginally increased to 43.3 percent in 2015 from 42.9 percent recorded in 2014.



CHAPTER 7: INVESTMENT FLOWS IN THE EAC

GLOBAL INVESTMENT TRENDS 7.1

The United National Conference on Trade and Development (UNCTAD) World Investment Report 2016 shows that global Foreign Direct Investment (FDI) in 2015 rose by 38 percent to US\$ 1.8 trillion in 2015 from US\$ 1.3 trillion in 2014. This increase in FDI was due to more favourable investment policies to attract investments especially in Asia and North Africa. FDI inflows to the developed world increased by over 55 percent to US \$ 962 billion in 2015 while inflows to developing economies grew by a modest rate of 9 percent to over US\$ 765.8 billion in 2015 from US\$ 701.8 billion in 2014.

According to the World Investment Report 2016, Asia was the largest recipient of FDI flows in 2015 with over 50 percent of FDI concentrated in the manufacturing sector. According to chart 7.1 below, FDI inflows into Asia grew by over 15.6 percent to US\$ 541billion in 2015 from US\$ 468 billion in 2014. FDI to Africa and Latin America fell in 2015. FDI into Africa fell by 6.9 percent to US\$ 54 in 2015 from US\$ 58 billion in 2014. However, there was growth in the FDI inflows to North Africa. FDI inflows into North Africa grew by 9 percent in 2015 to US\$ 12.6 billion in 2015 mainly due to growth of investment in Egypt where inflows increased by 49 percent to US\$ 6.9 billion and Morocco where sizable inflows of US\$ 3.2 billion were recorded. Inflows to Sudan also increased by 39 percent to US\$ 1.7 billion in 2015.

FDI to Latin America fell modestly at 1.2 percent to US\$ 168 billion in 2015 from USD \$170 billion in 2014. According to the Asia Pacific Trade and Investment Report 2015, the fall in global prices for crude oil and other mineral ores that occurred in 2014 and persisted into 2015 was a major cause for the decline of FDI into Africa and Latin America. Crude oil prices fell by over 47 percent in 2014 and continued to fall to a low level of US \$ 40 per barrel by the end of 2015.

Outward FDI from developed countries increased by 33 percent to US\$ 1.1 trillion in 2015 from US\$ 827.1 billion. Europe had the largest share of outflows in 2015. Outflows from Europe grew by over 85 percent to US\$ 576 billion in 2015 from US\$ 311.6 billion in 2014.

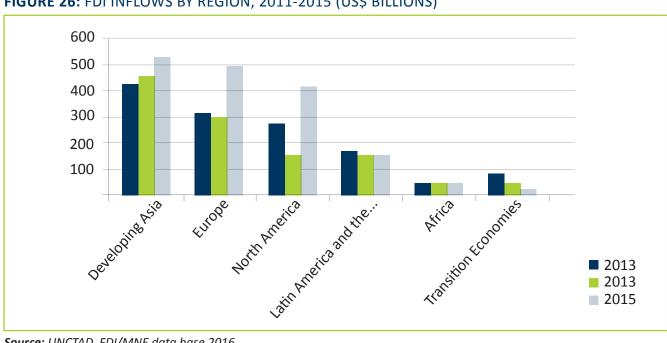


FIGURE 26: FDI INFLOWS BY REGION, 2011-2015 (US\$ BILLIONS)

Source: UNCTAD, FDI/MNE data base 2016

7.2 **EAC INVESTMENT OUTLOOK**

The UNCTAD World Investment Report 2016 shows that the investment inflows to the EAC were mainly in the industrial sector especially manufacturing, energy and mining. The major investments in the manufacturing sector include textile firms that have invested in new industrial ventures in the Region. The investment is mainly driven by potential markets in the European Union and the US based on existing export promotion arrangements signed between the two Regions and the EAC. Other key investments are aimed at the extractive and the mining sectors where major international companies have invested in the oil and gas as well as mining sectors. In addition, investments in the services sector especially tourism and communications increased in 2015.

Legal and Policy Framework

The legal framework for investment promotion in the EAC is set out in the EAC Treaty, the Customs Union and Common Market Protocols, Investment Promotion Acts and Companies Acts, as well as various regulations. These legal frameworks contain provisions for issuance and harmonization of investment exemptions and incentives, prioritization of sectors, regulation of cross border investments as well as operation of Special Economic Zones (SEZs).

The policy framework for investment promotion in the EAC is set out in several regional and national documents. The key policy documents for investment promotion include the EAC Model Investment Code; the EAC Industrial Development Strategy; EAC Development Strategies (I - IV); and EAC Private Sector Development Strategy. The aim of the strategic policies is to promote both domestic and foreign investments through a holistic approach to infrastructure development, industrial development and public sector engagement.

Institutional Framework

The institutional arrangement for investment promotion exists at the regional as well as the Partner States Levels. At the regional level, investment promotion is regulated through the EAC Secretariat, the EAC Business Council and the EAC Court of Justice (EACJ). Partner States have set up central government ministries to oversee investment policy. At the same time, Statutory Agencies were set up to promote and facilitate investment.

The agencies are Burundi Investment Promotion Authority (API), Kenya Investment Authority (KenInvest), Rwanda Development Board (RDB), Tanzania Investment Centre (TIC), Uganda Investment Authority (UIA) and Zanzibar Investment Promotion Agency (ZIPA). These Investment Promotion Agencies (IPAs) promote growth of inward FDI by facilitating, promoting and attracting new investments and encouraging re-investments. IPAs assist investors with acquisition of relevant permits, licences and approvals.

In order to act as one-stop centres, the IPAs have undertaken a number of reforms to enhance business climate through improving business registration processes and reducing the cost of doing business to make the Region a favourable investment destination. With support of UNCTAD, Tanzania, Kenya and Rwanda have developed Investment facilitation portals, dubbed e-regulations which map out investment facilitation procedures per country. In Kenya, a lot more investments are beginning to be established in Counties as a result of renewed marketing, investment promotion and facilitation strategies and campaigns by County governments. Kenya has also streamlined investor application, processing and approval procedures through development of e-platforms and digitization of services.

7.3 INVESTMENT OPPORTUNITIES IN THE EAC

The EAC region has vast investment opportunities in all sectors of the economy mainly Agriculture, Tourism, Manufacturing, Mining, Extraction, ICT, Energy, and Oil & Gas. Other emerging sectors are: Building and Construction, Real Estate Development, Transport and Logistics, Banking, Finance and Insurance. To harness EAC investment potential, the EAC Custom Union Protocol provides for the establishment of Export Promotion Schemes and Special Economic Zones (SEZs). These initiatives provide specific incentives to attract FDI and Cross-Border Investments (CBI) while the Common Market Protocol provides a window for deeper integration by free movement of goods, services and people. However, the EAC Partner States need to fast track full implementation of the Customs Union and Common Market Protocols in order to develop the Region as a Common Investment Area with similar laws and policies favourable to FDI and growth of local investments.

Also, EAC Partner States continue to implement the components of the Cooperation Agreement between EAC and the World Bank on Investment Climate Programme, signed in March 2012. The Region is negotiating with US on an enhanced EAC-US Trade and investment partnership cooperation grounded on four pillars: Regional Investment Treaty; Trade Facilitation; Commercial Dialogue; and Capacity Building. The EAC-EU Economic Partnership Agreements (EPAs) have been concluded and are awaiting signature. The EAC-COMESA-SADC tripartite FTA was launched in Egypt in September 2015 and EAC Partners States are all beneficiaries of the AGOA regime. The Regional agreements will make the EAC a more favourable investment destination in Sub-Saharan Africa.

7.4 **INVESTMENT CLIMATE**

In 2015, the Global Competitiveness Report ranked the EAC Partner States as shown in Table 7.1. Rwanda Uganda and Burundi improved slightly on global rankings, while Kenya, Tanzania declined. Rwanda continued its upward movement on the rankings moving up four places from 62nd to 58th position and improving in seven out of the 12 pillars on the rankings. Rwanda improved in business sophistication and financial markets. Rwanda also benefitted from the existence of strong public and private institutions. Uganda's rankings rose to 115th in 2015 from 122nd in 2014 while Tanzania and Burundi improved marginally in 2015 to 102nd from 121st and to 136th from 139th, respectively.

TABLE 18: EAC GLOBAL COMPETITIVENESS RANKING 2013/14-2014/15

COUNTRY		GLOBAL RANKING		CHANGE	
	2013/2014	2014/15	2015/16	2014/15 -2015/16	
Burundi	146	139	136	3	
Kenya	96	90	99	-9	
Rwanda	66	62	58	4	
Uganda	129	122	115	7	
Tanzania	125	121	120	1	

Source: Global Competitiveness Index report 2014/15 and 2015/16 (World Economic Forum)

According to the World Bank 'Doing Business Report' trading across economies is important for global economic growth. The World Bank 'Ease of Doing Business' Report 2015 points out that while East African economies are reforming, they are not performing well on the 'Ease of Doing Business' ranking. The report highlights progress in starting a business and accessing credit. However, most East African economies are constrained by inadequate infrastructure. East Africa has two main road corridors: the Northern Corridor connects the hinterland to the port of Mombasa and the Central Corridor, approximately 800 miles, connects the EAC to the port of Dar es Salaam. According to the Northern Corridor-Transit Transport Coordination Authority, the state of the road infrastructure causes delays which lead to losses of about US\$ 800 per day for each truck. Rail infrastructure is limited in East Africa. Rwanda and Burundi have no operational railway and less than 5 percent of total cargo in the Region is transported by rail while the existing railway system and lines in Uganda, Kenya and Tanzania limit cargo weight and freight. The lack of adequate infrastructure affects the capacity of the three landlocked countries to reduce the cost of transport which makes up about 50-70 percent of the price of commodities. Infrastructure constraints at the ports due to limited capacity and aging equipment cause significant delays and backlog in clearing.

7.5 **EAC INVESTMENT FLOWS**

In 2015, East Africa saw its FDI inflows decrease by 16.4 percent to US\$7.2 billion from 8.6 billion in 2014. This was largely driven by reductions in FDI inflows into the United Republic of Tanzania and Uganda although there was growth in FDI inflows into Kenya and Rwanda. Inflows to the United Republic of Tanzania reflected increased investment into the gas sector; while Kenya was driven by infrastructure, oil and mineral exploration, manufacturing, information communications and technology, transport and logistics. Overall, investment inflows in the Region were concentrated in the finance and insurance, transport and communications as well as utilities sectors. Over the year, inflows into the finance and insurance sectors amounted to about US\$ 2.8 billion while investments into the utilities sector amounted to about US\$ 1.8 billion. In terms of employment creation, investments in the finance and agricultural sectors contributed about 11,381 and 10,207 jobs, respectively. Other notable contributors in terms of employment creation were the investments in the mining sector that contributed about 6,831 jobs in 2015. During the year, the majority of the investments came from USA and China which invested about US\$ 1.5 billion and US\$ 1.3 billion, respectively.

TABLE 19: FDI INFLOWS INTO EAC REGION, 2010-2015 (US\$ MILLION)

Country	2010	2011	2012	2013	2014	2015	Percentage Growth 2014/2015
Burundi	1	3	1	7	32	1.8	-94.4
Kenya	178	335	259	514	874.1	2,187.4	121.2
Rwanda	42	106	160	111	359.2	1,065.3	196.2
Uganda	544	894	1,205	1,146	1,755	517	-70.6
Tanzania	1,813	1,229	1,800	1,872	5,502.9	3,449.7	-37.3

Source: EAC Investment Promotion Agencies, 2016

7.5.1 OVERALL INVESTMENT FLOWS

BURUNDI

In Burundi, the value of FDI inflows decreased to US\$ 1.80 million in 2015 from US\$ 151.0 million in 2014. Only one project was registered in 2015 compared to ten - in 2014.

KENYA

According to the World Investment Report 2016, FDI inflows to Kenya in 2015 increased to US\$ 1,437 million compared to US\$ 1,051 recorded in 2014. Proposed FDI inflows to Kenya recorded by the Kenya Investment Authority grew twofold to US\$ 2,187.2 million in 2015 from US\$ 874.1 million in 2014. The number of projects registered also doubled to 251 projects in 2015 from 124 projects in 2014. The growth was largely attributed to improved investors' confidence in country's business environment and the growing domestic consumer market. The African Economic Research Consortium 2014 report indicated that Kenya is increasingly becoming a favoured business hub, not only for oil and gas exploration, but also for manufacturing, transport and the booming technology industry. Investment inflows to the country more than doubled in 2015 due to increased investor preference of Kenya as a Regional business hub. Kenya is also becoming a major conference hub, with high level meetings and delegations such as the Global Entrepreneurship Summit (GES) and the World Trade Organisation (WTO) meetings held in July and December 2015, respectively.

FDI INFLOWS INCREASED 196.2% TO \$1.1B IN 2015

RWANDA

FDI inflows to Rwanda increased by 196.2 percent to US\$ 1.1 billion in 2015 from US\$ 359.61 million in 2014. The number of investment projects increased by 166.67 per cent to 144 projects from 54 projects over the same period.

TANZANIA

In Tanzania, the value of registered projects under FDI decreased by 37.3 percent to US\$ 3,449.7 million in 2015 from US\$ 5,502.9 million registered in 2014. In comparison to the figures recorded in 2014, the mismatch was due to normal causes of flow trends including non-registrations of the new investments in oil and gas sector. The overall number of FDI projects registered in the year decreased to 305 projects from 423 registered in 2014.

FDI INFLOWS DECREASED 37.3% TO \$3,449.7 M IN 2015

FDI INFLOWS DECREASED 70.6% TO \$517 M IN 2015

UGANDA

In 2015, the value of FDI inflows to Uganda decreased by 70.6 percent to US\$ 517 million from US\$ 1,755 million in 2014. In 2015, China was the major source of FDI flows to Uganda with total investments amounting to US\$ 111 million.

7.5.2 INTRA-EAC INVESTMENT FLOWS

Total value of intra-EAC investment increased by 14.5 percent to US\$237.8 million in 2015 from US\$ 207.7 million in 2014. In contrast, the number of registered projects decreased by 16.2 percent from 68 projects in 2014 to 57 in 2015. Tanzania, Kenya and Uganda continued to attract a large amount of intra-EAC investment as illustrated in Table 20.

TABLE 20: INTRA-EAC INVESTMENT FLOWS, 2011-2015 (US\$ MILLION)

Partner State	Source	2011		2012		2013		2014	ŕ	2015		Percent Change, (2015 over 2014)	
		No of Projects	Values	No of Projects	Values								
Burundi	Tanzania	1.00	7.68	4.00	1.86	4.00	19.97	-	-	-	-		
	Uganda	-	-	-	-	1.00	1.03	-	-	-	-		
	Kenya	3.00	23.28	-	-	1.00	5.79	-	-	-	-		
	Rwanda	0.0	0.0	3.0	2.3	5.0	4.2	2.0	1.4	0.0	0.0	-100.0	-100.0
	Rest of World	14.0	111.9	15.0	75.8	11.0	37.7	8.0	149.6	1.0	1.8	-87.5	-98.8
	Total	18.0	142.9	22.0	80.0	22.0	68.7	10.0	151.0	1.0	1.8	-90.0	-98.8
Kenya	Tanzania	1.0	0.6	1.0	25.1	2.0	66.5	-	-	3.0	12.3		-
	Uganda	0.0	0.0	1.0	6.4	0.0	0.0	2.0	0.9	7.0	7.2	250.0	678.5
	Rwanda	0.0	0.0	0.0	0.0	0.0	0.0	0.0	0.0	4.0	112.4		-
	Burundi		0.0	0.0	0.0	0.0	0.0	0.0	0.0	1.0	0.2		-
	Rest of World	84.0	840.7	68.0	549.6	61.0	857.7	122.0	873.2	236.0	2,055.1	93.4	135.4
	Total	85.0	841.3	70.0	581.2	63.0	924.2	124.0	874.1	251.0	2,187.2	102.4	150.2
Rwanda	Tanzania	4.0	36.0	1.0	0.6	2.0	2.5	1.0	1.7	2.0	5.8	100.0	243.2
	Uganda	0.0	0.0	1.0	1.0	3.0	1.0	2.0	19.1	3.0	3.2	50.0	-83.2
	Kenya	7.0	17.5	3.0	6.6	5.0	9.1	4.0	5.4	4.0	21.5	0.0	295.2
	Burundi	1.0	1.4	0.0	0.0	0.0	0.0	0.0	0.0	0.0	0.0		
	Rest of World	48.0	344.0	71.0	466.8	51.0	632.3	104.0	495.0	135.0	1034.8	29.8	109.1
	Total	60.0	398.9	76.0	474.9	61.0	644.9	111.0	521.2	144.0	1065.3	29.7	104.4
Tanzania	Kenya	29.0	50.2	23.0	82.2	27.0	57.0	32.0	83.6	14.0	33.4	-56.3	-60.0
	Uganda	0.0	0.0	2.0	10.9	0.0	0.0	3.0	10.4	3.0	10.6	0.0	1.4
	Rwanda	0.0	0.0	1.0	3.7	1.0	1.8	1.0	0.0	3.0	11.3	200.0	-
	Burundi	0.0	0.0	1.0	3.5			1.0	10.1	0.0	0.0	-100.0	-100.0
	Rest of World	797.0	7124.6	274.0	1889.4	276.0	2783.6	386.0	5398.8	285.0	3394.4	-26.2	-37.1
	Total	826.0	7174.8	301.0	1989.8	304.0	2842.4	423.0	5502.9	305.0	3449.7	-27.9	-37.3
Uganda	Tanzania	2.0	1.4	2.0	1.3	2.0	0.7	4.0	7.6	1.0	1.6	-75.0	-79.2
	Kenya	20.0	85.1	14.0	71.8	14.0	64.8	16.0	67.5	11.0	17.9	-31.3	-73.4
	Rwanda	3.0	11.7		0.0	2.0	1.8	0.0	0.0	1.0	0.3	-	-
	Burundi					1.0	0.5	0.0	0.0	0.0	0.0	-	-
	Rest of World	155.0	349.8	208.0	725.5	322.0	1248.5	399.0	2041.0	232.0	496.9	-41.9	-75.7
	Total	180.0	447.9	224.0	798.6	341.0	1316.2	419.0	2116.1	245.0	516.7	-41.5	-75.6

Source: Partner States Investment Promotion Agencies

Burundi

Burundi registered minimal intra-EAC Investment in 2015 compared to 2014. The Burundi Investment Promotion Authority (API) did not register any significant investment project related to intra-EAC investment flows. This implied that the total recorded intra-EAC investments by value was not substantial in comparison to investments of US \$1.4 million registered in 2014.

Kenya

In 2015, a total of 14 investment projects from the other Partner States valued at US\$ 132.1 million were recorded by the Kenya Investment Authority (KenInvest). Rwanda was the main investor among the Partner States accounting for 85 percent key projects in the construction sector. Investment flows from the EAC Partner States accounted for 0.6 percent of the total investments into Kenya during the year. In order to attract more investment, there is need to harmonise investment policies and laws in the Region to provide for a Common Investment Area consistent with the EAC Treaty, the Customs Union and Common Market Protocols.

Rwanda

In 2015, 2.9 percent of Rwanda's total foreign direct investment originated from Kenya, Tanzania and Uganda. The number of investment projects to Rwanda increased from 7 in 2014 to 9 in 2015 while the value increased from US\$ 26.20 million in 2014 to US\$ 30.50 million in 2015. The share of total investments to Rwanda originating from Kenya, Tanzania and Uganda amounted to 70.5 percent, 19.0 percent and 10.5 percent, respectively. The analysis shows that the share of global investment flows originating from Kenya and Tanzania dropped during the year compared to 2014 while investments from Uganda increased marginally to about 10.5 percent in 2015 from 6.5 percent in 2014.

Tanzania

In 2015, total projects registered by Tanzania as intraEAC investments were 20, that is, from Kenya 14 projects distributed to sectors of finance, insurance, real estate and business, manufacturing, transportation, communication and storage and community; and social and personal services. Three investments were from Uganda to Tanzania, one in manufacturing sector and two in transportation sector. Investments from Rwanda were also three, one project in manufacturing sector and two in transportation sector. The intra-EAC investments flow to Tanzania valued US\$ 55.32 million in 2015 compared to US\$ 111.3 million in 2014. The Intra-EAC investment flows to Tanzania accounted for only 1.6 percent of the total FDI inflows of USD 3,449.7 million in 2015.

Uganda

The intra-EAC investment inflow to Uganda decreased by 23.5 percent to US\$ 19.8 million in 2015 from US\$ 60.4 million in 2014. The number of projects registered decreased to 13in 2015 from 17 in 2014, the bulk of which were registered by Kenyan investors. No projects were registered from Burundi during the year.

7.6 **EMPLOYMENT CREATION**

During the review period, the number of jobs created through licensed FDI declined by 27.4 percent to 72,268 in 2015 from 99,513 in 2014. All partner states recorded decline in the number of jobs created except Kenya and Rwanda which recorded increase of 61.9 percent and 33.9 percent, respectively.

TABLE 21: NUMBER OF JOBS EXPECTED THROUGH FOREIGN INVESTMENTS, 2011-2015

			Date		% Change	% Change	% Change	% Change	
Country	2011	2012	2013	2014	2015	2012	2013	2014	2015
Kenya	8,241	3,898	18,896	6,702	10,851	-52.7	384.8	-64.5	61.9
Tanzania	79,101	35,879	43,098	57,706	38,153	-54.6	20.1	33.9	-33.9
Uganda	17,664	46,285	63,583	28,980	16,343	162.0	37.4	-54.4	-43.6
Rwanda	5,553	17,311	3,845	5,169	6,921	211.7	-77.8	34.4	33.9
Burundi	2,118	2,245	2,545	956	51	6.0	13.4	-62.4	-94.66
Total EAC	112,677	105,618	131,967	99,513	72,268	-6.3	24.9	-24.6	-27.4

Source: Partner States Investment Promotion Agencies

7.7 SECTORAL DISTRIBUTION OF FOREIGN DIRECT INVESTMENT

Burundi

In 2015, one project amounting to US\$ 1.8 million was registered. The project, specifically related to Education, was registered under the Community, Social and Personal Services sector. This was a decline in investment inflows compared to 2014 where 10 key investment projects in communication, construction finance and transport were registered. In terms of value, the investment flows declined by over 94.4 percent from US\$ 151 million in 2014

TABLE 22: BURUNDI'S SECTORAL DISTRIBUTION OF FOREIGN INVESTMENT, 2014-2015

	Number of Projects	Amount	Employment	Number of Projects	Amount	Employment
Agriculture, forest, fishering and hunting	0	0	0	0	0	0
Construction	2	9.7	149	0	0	0
Manufacturing	4	2	97	0	0	0
Mining and quarrying	0	0	0	0	0	0
Finance, Insurance, Real estate and business services	1	0.4	13	0	0	0
Community, Social and Personal Services	0	0	0	1	1.8	51
Wholesale, retail trade, Tourism	1	2.7	148	0	0	0
Transport, Communication &storage	2	136.1	549	0	0	0
Utilities (water & energy)	0	0	0	0	0	0
Total	10	151	956	1	1.8	51

Source: Burundi Investment Promotion Authority

KENYA

In 2015, the leading sectors in attracting FDI were Construction, Mining and Quarry; Retail Trade and Tourism accounting for 60.4, 21.2 and 9.3 percent, respectively of the total FDI inflows. Also in 2014 Construction was the leading sector accounting for 55.9 per cent. However, Agriculture, Manufacturing, Tourism and Services (Banking and Financial services, ICT) have been the main sectors of growth. A lot more new investments are coming up in Construction, Real Estate Development, Transport and Logistics, Wholesale and Retail, Energy, Mining and Quarrying.

TABLE 23: KENYA'S SECTORAL DISTRIBUTION OF FOREIGN INVESTMENT, 2014-2015

	2014			2015		
Sector	No. of	Amount (US\$	Employment	No. of	Amount	Employment
	projects	Mn)		projects	(US\$ Mn)	
Agriculture, fishing, forestry & hunting	6	3	556	9	23	878
Manufacturing	12	29	650	35	36	1,402
Utilities (water & energy)	3	59	60	5	19	78
Wholesale, retail trade, Tourism	36	86	786	95	204	5,311
Construction	17	489	3,139	16	1,320	1,025
Finance, Insurance, Real estate & Business services	24	138	811	37	39	686
Community, Social & Personal services	11	2	109	24	32	815
Transport, Communication & Storage	12	10	311	26	50	342
Mining & Quarrying	3	58	280.00	4	465	314
TOTAL	124	874	6,702	251	2,187	10,851

Source: Kenya Investment Authority, 2016

RWANDA

In 2015, Community, Social and Personal Services; Utilities (water & energy); Finance, Insurance, Real Estate and Business Services; and Transport, Communication and Storage sectors were the main recipients of FDI jointly accounting for 76.1 percent. This amounts to US\$ 810.3 million of total FDI inflows. In terms of the number of investment projects, Manufacturing and Agriculture, Fishing, Forestry and Hunting sectors were leading with 41.0 percent. The total number of jobs expected to be created through FDI in 2015 were 11,005. The Agriculture, Fishing, Forestry and Hunting, Community, Social and Personal Services, and the Manufacturing sectors accounted for about 70.5 percent of the total number of employment opportunities.

TABLE 27: RWANDA'S SECTORAL DISTRIBUTION OF FOREIGN INVESTMENT, 2014-2015

		2014			2015	
Sector	No. of projects	Amount (US\$ m)	Employment	No. of projects	Amount (US\$ m)	Employment
Agriculture, fishing, forestry & hunting	20	17.9	889	24	71	3,440
Construction	10	63.8	420	5	28	296
Manufacturing	26	51.4	3,183	35	48	1,439
Mining & Quarrying	9	23.9	1,613	9	49	611
Finance, Insurance, Real estate & Business services	6	20.1	390	20	149	665
Community, Social & Personal services	12	38.3	661	18	340	2,878
Wholesale, retail trade, Tourism	17	38.1	778	19	58	785
Transport, Communication & Storage	6	98.1	272	7	92	372
Utilities (water & energy)	5	169.7	708	7	230	519
TOTAL	111	521.2	8,914	144	1,065	11,005

Source: Rwanda Development Board

TANZANIA

In 2015, Finance, Insurance, Real Estate and Business services together attracted the highest FDI inflows accounting for 36.73 percent of registered projects, amounting to about US\$ 1.3 billion and created 6,936 employment opportunities. Water and Utilities sector also attracted a significant level of investment in 2015 accounting for about 29.2 percent of all investments amounting to US\$ 1.0 billion and creating about 4,620 employment opportunities during the year. The contribution of the Transport, Communication and Storage sectors declined in value falling from US\$ 3.3 billion in 2014 to US\$ 114.4 million in 2015.

TABLE 25: TANZANIA'S SECTORAL DISTRIBUTION OF FOREIGN INVESTMENT, 2014-2015

Sector	2014			2015		
	No. of projects	Amount (US\$ m)	Employment	No. of projects	Amount (US\$ m)	Employment
Agriculture, fishing, forestry & hunting	27	48.25	10299	24	115.16	2869
Construction	2	155.96	1000	1	304.00	570
Manufacturing	164	1333.11	13699	136	440.12	15289
Mining & Quarrying	1	9.23	23	NA	NA	NA
Finance, Insurance, Real estate & Business services	74	607.95	3113	45	1267.02	6936
Community, Social & Personal services	9	5.98	618	6	23.78	1555
Wholesale, retail trade, Tourism	42	47.52	2093	43	177.24	3930
Transport, Communication & Storage	61	3294.64	7155	35	114.43	2384
Utilities (water & energy)	1	0.24	55	8	1007.94	4620
TOTAL	423	5,503	38,055	305	3,449.70	38,153.00

Source: Tanzania Investment Centre

UGANDA

The Manufacturing; Finance, Insurance, Real Estate and Business Services; Electricity, Gas & Water; and Agriculture sectors attracted the largest share of FDI inflows accounting for about 79.1 percent of total inflows valued at US\$ 408.7 million in 2015. The other six sectors, all together attracted a combined investment value of US\$ 108 million. With regard to expected employment, prospects were highest in the Manufacturing sector which accounts for 45 percent of the expected jobs. This was followed by Agriculture and Finance, Insurance, Real Estate and Business Services accounting 18.5 percent and 16.8 percent, respectively.

Manufacturing sector registered the highest number of projects, 103 projects, (42 percent) of the total projects while the Finance, Insurance, Real Estate and Business Services, and the Agriculture sectors registered 51 projects and 35 projects respectively as shown in Table 7.7.

TABLE 26: UGANDA'S SECTORAL DISTRIBUTION OF FOREIGN INVESTMENT, 2014-2015

		2014			2015	
Sector	No. of	Amount	Employment	No. of	Amount	Employment
	proje cts	(US\$ m)		proje cts	(US\$ m)	
Agric, Hunt, Forest & Fish	39	54.6	3,091	35	56.7	3,020
Community & Social Services	9	23.6	441	5	4.2	136
Construction	29	306.6	6,856	16	26.9	781
Electricity, Gas & Water	4	14.9	93	8	82.9	522
Fin, Ins, Real Est & Biz Svs	72	265.8	4,067	51	111.0	2,752
Manufacturing	129	402.3	11,198	103	158.0	7,357
Mining & Quarrying	12	655.8	2,289	9	17.2	909
Transport, Storage & Comm	10	6.1	370	10	28.3	543
Wh & Ret, Cat & Accom Svs	11	24.8	575	8	31.4	323
TOTAL	315	1,754.6	28,980	245	516.7	16,343

Source: Uganda Investment Authority

EAC COUNTRY SPECIFIC SOURCES OF INVESTMENT 7.8

BURUNDI

Burundi's major sources of investment are presented in Table 27. In 2015, major sources of investment inflow in Burundi were only Turkey which registered 1 project valued at US\$ 1.8 million.

2014				2015			
Country	Number of Projects	Employment	Value(US\$ MN	Country	Number of Projects	Employment	Value (US\$ MN)
USA	3	159	9.9	TURKEY	1	51	1.80
BELGIUM	1	10	0.9				
SOUTH AFRICA	1	15	0.32				
VIETNAM	1	528	135.3				
INDIA	1	148	2.7				
RWANDA	2	83	1.4				
CANADA	1	13	0.4				
TOTAL	10	956	151	TOTAL	1	51	1.80

TABLE 27: BURUNDI'S MAJOR SOURCES OF INVESTMENT, 2014-2015

Source: Burundi Investment Promotion Authority

KENYA

In 2015, South Africa, Ireland and Rwanda were the major sources FDI inflows to Kenya valued at US\$ 1.2 billion, US\$ 463.0 million and US\$ 112.0 million, respectively. The top ten source countries accounted for 91.9 percent of the total proposed FDI inflows to Kenya in 2015. Traditionally, major source countries for FDI inflows to Kenya are UK, EU mainly Germany, France and Italy; US, China and Japan. Other new entrants are South Korea, South Africa and Turkey.

TABLE 28: KENYA'S MAJOR SOURCES OF FDI, 2014-2015

	2014				2015		
Country	No. of projects	Employment	US \$ million		No. of projects	Employment	US \$ million
China	20	3,253	272	South Africa	9	357	1,201
Japan	2	48	33	Ireland	2	76	463
UK	7	331	26	Rwanda	4	554	112
Turkey	5	220	25	Japan	7	1,243	72
South Africa	4	387	27	United Kingdom	13	590	41
Switzerland	1	19	17	China	24	1,043	33
Italy	6	118	16	Qatar	1	35	29
USA	11	177	13	India	23	624	25
Malaysia	1	261	6	Italy	12	313	20
Mauritius	1	8	4	USA	16	322	14
Sub total	58	4,822	440	Sub total	111	5,157	2,010
Rest of world	66	1,880	434	Rest of the World	140	5,694	178
Total	124	6,702	874	Grand Total	251	10,851	2,187

Source: Kenya Investment Authority

RWANDA

In 2015, Rwanda's four major sources of FDI were USA, Germany, Mauritius, and Saudi Arabia while in 2014, the leading sources of FDI were USA, Mauritius, India and China. In terms of employment, projects from USA and India were expected to create 19.25 percent of total employment in 2015.

Country	Number of Projects	2014 Employ ment	Value (Million US\$)	Country	Number of Projects	2015 Employ ment	Value (Million US\$)
USA	9	978	166.7	United States of America	14	1,304	218.9
Mauritius	1	80	56.9	German	2	77	108.8
India	9	417	27.8	Maurituis	3	476	97.6
Uganda	2	179	19.1	Saudi Arabia	1	60	72.9
China	6	2,324	22.5	Sweden	2	33	56.8
Madagascar	1	36	5.7	Netherlands	1	230	41.7
Germany	2	160	6.0	India	11	815	40.4
Belgium	1	-	9.5	Oman	1	219	40.4
Italy	1	-	9.5	China	9	406	36.4
France	2	364	5.8	British Virgin Island	1	100	17.7
Subtotal	34	4,538	329.5	Subtotal	45	3,720	731.5
Other countries (incl. Rda)	77	4,376	191.7	Other countries (incl. Rda)	99	7,285	333.8
Total	111	8,914	521.2	Total	144	11,005	1,065.3

TABLE 29: RWANDA'S MAJOR SOURCES OF INVESTMENT, 2014-2015

Source: Rwanda **Development Board**

TANZANIA

In 2015, US, China, The Netherlands, UK and India were the major sources of Tanzania's projects registered for FDI together accounting for 85.23 percent of the total FDI expected. Investment from USA and China were expected to create 1,823 jobs and 6,232 jobs, respectively. Table 7.13 summarizes the major source of Tanzania's investment for 2014 and 2015.

TABLE 30: TANZANIA'S MAJOR SOURCES OF INVESTMENT, 2014-2015

Country	2014			2015			
	No. of Projects	Employment	Value (Million US\$)	Country	No. of Projects	Employment	Value (Million US\$)
USA	27	3,416	3,537.7	USA	16	1823	1,271.30
China	109	8,080	980.5	China	105	6232	1,146.83
UK	47	1,246	150.5	Dutch	5	401	306.42
UAE	10	1,238	84.2	UK	43	2151	142.63
Kenya	32	3,540	83.5	India	22	873	73.08
Lebanon	19	2,102	77.4	Mauritius	4	1094	60.00
India	38	3,046	74.6	Botswana	1	921	53.90
Cyprus	3	276	52.9	Libyan	1	20	50.99
Turkey	12	806	47.4	Kenya	14	1224	33.43
R.S.Aafrica	8	660	34.6	UAE	3	102	33.39
Subtotal	305	24,410	5,123.5	Subtotal	214	14,840	3,171.98
Other Countries	118	13,645	379.3	Other Countries	91	23314	277.73
TOTAL	423	38,055	5,502.9	TOTAL	305	38,153	3,449.71

Source: Kenya Investment Authority

UGANDA

In 2015, the value of FDI inflows to Uganda decreased by 70.6 percent from US\$ 1,755 million in 2014 to US\$ 517 million in 2015. The five major sources of investments were China (US\$ 111 million), Nigeria (US\$ 58 million), India (US\$ 43 million), Sri Lanka (US\$ 42 million) and United Kingdom (US\$ 28 million). With the exception of China, each of the other top 10 source countries provided projects valued at less than US\$ 100 million as shown in Table 7.12.

TABLE 31: UGANDA'S MAJOR SOURCES OF INVESTMENT, 2014-2015

		2014				2015	
Country	No. of Projects	Amount (US\$m)	Employment	Country	No. of Projects	Amount (US\$m)	Employment
China	55	701	10,591	China	58	111	5,432
Cayman Islands	1	620	214	Nigeria	3	58	538
Italy	5	85	434	India	58	43	2,966
India	102	75	6,783	Sri Lanka	5	42	670
Kenya	13	53	683	United Kingdom	13	28	371
South Africa	5	35	506	United States	7	26	658
Germany	1	25	130	Mauritius	5	21	185
Belgium	1	20	302	France	2	20	98
Sri Lanka	2	17	112	Spain	1	19	13
United States	13	15	548	South Africa	5	18	470
Sub Total	198	1,646	20,303	SubTotal	157	385	11,401
Rest of the World	117	108	8,677	Rest of the World	88	132	
Total	334	1,755	28,980	Total	245	517	16,343

Source: Uganda Investment Authority



CHAPTER 8: CHALLENGES AND POLICY RECOMMENDATIONS

8.1 CHALLENGES TO TRADE AND INVESTMENT IN THE EAC

Since the inception of the EAC Customs Union in 2005, there has been an increase in intra-EAC trade. Both intra-EAC trade as well as trade with the rest of the world has grown. Despite the growth in the volume of trade, EAC contribution to global trade is meagre amounting to less than one percent of global trade. The low volume of trade between EAC and the rest of the world can be attributed to a number of factors:

- i. Infrastructure constraints: The World Bank's World Economic Outlook Report for 2015 shows that EAC still suffers from infrastructure deficits specifically poor road connections as well as costly and unreliable power supply and internet connectivity. Road transport network is critical since three of the five Partner States are landlocked and have to transport raw materials as well as final products over long distances in order to reach markets in the Region and beyond. A study by TradeMark East Africa concluded that a one dollar investment in infrastructure can result in more than two dollars' worth of trade opportunities in the Region.
- ii. **Delays in conclusion of trade agreements:** EAC has negotiated a number of trade agreements in order to provide exporters with access to international markets. These trade agreements include the EAC-EU EPA agreement, COMESA-EAC-SADC TFTA and EAC-US TIPA.
- iii. Ineffective management of the EAC exemption regime: The EAC established an exemption regime in order to attract investment and spur industrial development in the Region. There are various types of exemption regimes in the EAC. Some relate to the Region while others are country specific. The exemption regimes include duty waivers and exemptions as well as exemptions on a range of domestic tax obligations for manufacturers for the export market. However, there is no mechanism yet for monitoring the implementation of the regime to ensure that goods produced from raw materials that have benefitted from duty exemptions are not sold on the domestic market.
- iv. Lack of value addition to export commodities: EAC countries mainly export commodities primarily agriculture products and mineral ores with very little value addition. For example, the top 10 exports from the Region are primarily agricultural raw material while the Region imports mainly capital goods, manufactured goods and services. While EAC has a comparative advantage in agriculture and agro processed goods, there is little value added to the few goods that are produced within the Region.
- Lack of complementarity: The EAC regional integration has yet to provide real benefits for member states due to lack of complementarity since almost all the Partner States are at the same level of development as highlighted by the real GDP growth figures of the five EAC Partner States. This affects the level of intra-EAC trade that can be undertaken.
- vi. Investment related policies and strategies exist in the Region but are scattered in numerous national programmes and strategic plans: There is yet no comprehensive regional investment strategy to guide investment promotion in the Region. Also, Partner States have developed national investment promotion strategies to enhance investment. However, these national level programmes are not linked among the five countries and have different implementation time frames which make regional approaches difficult.
- The investment regime in the EAC provides for exemptions and incentives to attract investment: These are contained in the protocols, laws and regulations of the EAC Partner States. However, there still exist variations in implementation of the exemptions and incentives regimes among the Partner States. Partner States are still applying discretion to grant exemptions on a case by case basis. For example, Rwanda has established Special Economic Zones (SEZ) while Uganda and

Tanzania operate Export Processing Zones (EPZ). These differences do not promote transparency in the investment promotion at the regional level.

- viii. The Region is reforming in order to attract investments, however, Partner States still practice cumbersome administrative and regulatory practices with regard to registering a business and getting a license: This has affected the competitiveness rankings of the individual countries on the World Bank Doing Business Index and the World Economic Forums' Competitiveness Index. The low ranking of the Partner States on these competitiveness indicators discourages investments into the Region.
- Delayed development of key policies that would promote the Region as a single ix. investment destination and provide guidance to the Community and individual EAC Partner States on how to engage third parties when negotiating trade and investment treaties: Such policies include:
 - a) EAC Trade Policy;
 - b) EAC Model Investment Treaty;
 - c) EAC Regional Investment Policy;
 - d) Private Sector Development Strategy; and
 - e) EAC Special Economic Zone Policy.
- The institutional arrangements for investment promotion exist in the respective X. Partner States and consist of dedicated public institutions including Ministries, Departments and Agencies: The capacity of these agencies to support investment promotion differs from country to country. Also, these institutions have inadequate capacity and resources to undertake large scale investment promotions. As a result, they tend to rely on support for firms that are already willing to invest in the Region.
- xi. The FDI inflows into EAC over the last five years have been dominated by resource extraction and energy sectors: These capital intensive sectors do not lead to long term strategic engagement in the host economies nor create many jobs through re-investment of profits. This has the effect of undermining domestic diversification efforts at the domestic level. There is also a risk of large scale profit repatriation that tends to worsen the balance of payments positions of the host countries.

8.2 **POLICY RECOMMENDATIONS**

In order to mitigate the unfavourable trade and investment position in EAC, the following policy recommendations are proposed:

- Enhance value addition for EAC export products, for example, agricultural and mineral products to attract high returns from exports;
- Partner States should adhere to EAC tariff bands;
- Conclude the on-going trade agreements with key trade partners;
- Improve the cost of doing business and the investment climate in the Region.
- Improve the policy framework for investment through the development of a common investment policy to guide investment from a regional perspective.
- Strengthen the capacity of investment promotion agencies at the national level and the Investment Department at the EAC Secretariat in order to harmonize the investment policies.



TABLE 1: INDIVIDUAL EAC COUNTRY'S TOTAL TRADE WITH THE REST OF THE WORLD, 2011- 2015 (US\$ MILLION)

	% change										
Partner State	Country/Region	2011	2012	2013	2014	2015	2011	2012	2013	2014	2015
	Kenya	871.16	844.26	877.25	891.32	981.54	24.13	-3.09	3.91	1.60	10.12
	Tanzania	80.18	103.99	93.89	131.74	123.65	-14.83	29.70	-9.71	40.31	-6.14
	Rwanda	201.38	231.46	223.70	256.22	246.94	28.48	14.94	-3.35	14.54	-3.62
	Burundi	43.64	47.50	49.17	47.57	49.66	-16.75	8.86	3.52	-3.26	4.40
	Rest of Africa	965.37	1,182.67	1,086.33	1,006.65	924.55	25.23	22.51	-8.15	-7.33	-8.16
UGANDA	EU	1,189.38	1,065.76	1,120.43	1,108.24	1,077.79	8.80	-10.39	5.13	-1.09	-2.75
	UAE	516.62	627.23	470.25	436.30	488.31	0.92	21.41	-25.03	-7.22	11.92
	China	549.20	713.29	660.03	805.64	932.76	25.78	29.88	-7.47	22.06	15.78
	USA	204.50	120.33	157.75	128.75	122.29	61.06	-41.16	31.10	-18.39	-5.01
	Japan	327.22	329.39	336.40	360.74	361.50	6.28	0.66	2.13	7.24	0.21
	India	947.30	1,280.56	1,573.72	1,518.07	1,178.68	35.66	35.18	22.89	-3.54	-22.36
	Rest of the World	1,894.00	1,855.35	1,576.31	1,644.25	1,307.45	42.19	-2.04	-15.04	4.31	-20.48
	Total Trade	7,789.95	8,401.94	8,225.25	8,335.49	7,795.13	23.99	7.86	-2.10	1.34	-6.48
	Kenya	561.21	913.93	1,200.00	1,235.50	1,031.21	103.34	62.85	31.30	2.96	-16.53
	Uganda	89.06	211.51	134.00	141.20	89.70	398.10	137.49	-36.65	5.37	-36.47
	Rwanda	96.74	107.96	111.00	50.40	42.41	6760.99	11.60	2.81	-54.59	-15.86
	Burundi	40.63	58.50	70.00	62.20	40.31	6671.67	43.97	19.66	-11.14	-35.19
	Rest of Africa	2,826.12	2,722.71	2,351.00	3,265.60	4,352.50	196.84	-3.66	-13.65	38.90	33.28
TANZANIA	EU	2,141.69	2,212.81	1,748.00	3,727.20	1,344.93	85.27	3.32	-21.01	113.23	-63.92
	UAE	1,321.25	1,121.67	1,279.00	1,339.50	1,014.59	96.61	-15.11	14.03	4.73	-24.26
	China	1,733.69	1,687.91	1,905.00	2,752.50	2,160.09	96.45	-2.64	12.86	44.49	-21.52
	USA	351.95	308.43	294.00	525.30	1,046.00	124.21	-12.37	-4.68	78.67	99.12
	Japan	850.01	817.23	736.00	811.44	630.34	52.85	-3.86	-9.94	10.25	-22.32
	India	1,775.14	1,361.27	3,060.00	3,727.20	1,702.65	129.68	-23.31	124.79	21.80	-54.32
	Rest of the World	4,123.41	5,739.03	4,811.00	2,023.66	7,105.46	60.02	39.18	-16.17	-57.94	251.12
	Total Trade	15,910.90	17,262.96	17,699.00	19,661.70	20,560.20	98.36	8.50	2.53	11.09	4.57
	Uganda	971.63	977.12	945.75	890.92	921.53	25.51	0.57	-3.21	-5.80	3.43
	Tanzania	646.47	713.46	605.70	694.81	512.90	16.78	10.36	-15.10	14.71	-26.18
	Rwanda	157.37	200.37	168.43	172.38	190.07	13.71	27.33	-15.94	2.35	10.26
	Burundi	71.75	66.33	65.62	89.61	69.16	1.47	-7.55	-1.07	36.55	-22.82
	Rest of Africa	2,643.82	2,450.24	2,425.06	2,320.40	2,101.78	15.13	-7.32	-1.03	-4.32	-9.42
KENYA	EU		-								
		3,483.49	3,693.18	3,624.30	3,914.66	3,629.26	4.37	6.02	-1.86	8.01	-7.29
	UAE	3,483.49 2,465.33	3,693.18 2,107.01	3,624.30 1,654.71	3,914.66 1,404.12		4.37 44.79	6.02 -14.53			-7.29 -13.45
	UAE China				,	3,629.26			-1.86	8.01	
		2,465.33	2,107.01	1,654.71	1,404.12	3,629.26 1,215.19	44.79	-14.53	-1.86 -21.47	8.01 -15.14	-13.45
	China	2,465.33 1,662.18	2,107.01 2,037.41	1,654.71 2,166.22	1,404.12 2,903.09	3,629.26 1,215.19 3,339.80	44.79 6.82	-14.53 22.57	-1.86 -21.47 6.32	8.01 -15.14 34.02	-13.45 15.04
	China USA	2,465.33 1,662.18 791.79	2,107.01 2,037.41 1,090.43	1,654.71 2,166.22 1,014.26	1,404.12 2,903.09 2,354.41	3,629.26 1,215.19 3,339.80 1,691.43	44.79 6.82 1.45	-14.53 22.57 37.72	-1.86 -21.47 6.32 -6.99	8.01 -15.14 34.02 132.13	-13.45 15.04 -28.16
	China USA JAPAN	2,465.33 1,662.18 791.79 663.30	2,107.01 2,037.41 1,090.43 774.30	1,654.71 2,166.22 1,014.26 1,003.62	1,404.12 2,903.09 2,354.41 1,024.54	3,629.26 1,215.19 3,339.80 1,691.43 936.09	44.79 6.82 1.45 -12.93	-14.53 22.57 37.72 16.73	-1.86 -21.47 6.32 -6.99 29.62	8.01 -15.14 34.02 132.13 2.08	-13.45 15.04 -28.16 -8.63
	China USA JAPAN INDIA	2,465.33 1,662.18 791.79 663.30 1,778.69	2,107.01 2,037.41 1,090.43 774.30 2,393.54	1,654.71 2,166.22 1,014.26 1,003.62 3,108.51	1,404.12 2,903.09 2,354.41 1,024.54 3,108.30 5,642.80	3,629.26 1,215.19 3,339.80 1,691.43 936.09 2,652.05	44.79 6.82 1.45 -12.93 26.14	-14.53 22.57 37.72 16.73 34.57	-1.86 -21.47 6.32 -6.99 29.62 29.87	8.01 -15.14 34.02 132.13 2.08 -0.01	-13.45 15.04 -28.16 -8.63 -14.68
	China USA JAPAN INDIA Rest of World	2,465.33 1,662.18 791.79 663.30 1,778.69 5,082.35	2,107.01 2,037.41 1,090.43 774.30 2,393.54 5,836.56	1,654.71 2,166.22 1,014.26 1,003.62 3,108.51 5,461.25	1,404.12 2,903.09 2,354.41 1,024.54 3,108.30 5,642.80	3,629.26 1,215.19 3,339.80 1,691.43 936.09 2,652.05 4,634.46	44.79 6.82 1.45 -12.93 26.14 35.79	-14.53 22.57 37.72 16.73 34.57 14.84	-1.86 -21.47 6.32 -6.99 29.62 29.87 -6.43	8.01 -15.14 34.02 132.13 2.08 -0.01 3.32	-13.45 15.04 -28.16 -8.63 -14.68 -17.87
	China USA JAPAN INDIA Rest of World Total Trade	2,465.33 1,662.18 791.79 663.30 1,778.69 5,082.35 20,418.18	2,107.01 2,037.41 1,090.43 774.30 2,393.54 5,836.56 22,339.96	1,654.71 2,166.22 1,014.26 1,003.62 3,108.51 5,461.25 22,243.43	1,404.12 2,903.09 2,354.41 1,024.54 3,108.30 5,642.80 24,520.04	3,629.26 1,215.19 3,339.80 1,691.43 936.09 2,652.05 4,634.46 21,893.70	44.79 6.82 1.45 -12.93 26.14 35.79 19.23	-14.53 22.57 37.72 16.73 34.57 14.84 9.41	-1.86 -21.47 6.32 -6.99 29.62 29.87 -6.43	8.01 -15.14 34.02 132.13 2.08 -0.01 3.32 10.23	-13.45 15.04 -28.16 -8.63 -14.68 -17.87
	China USA JAPAN INDIA Rest of World Total Trade Burundi	2,465.33 1,662.18 791.79 663.30 1,778.69 5,082.35 20,418.18 12.14	2,107.01 2,037.41 1,090.43 774.30 2,393.54 5,836.56 22,339.96 24.56	1,654.71 2,166.22 1,014.26 1,003.62 3,108.51 5,461.25 22,243.43 28.06	1,404.12 2,903.09 2,354.41 1,024.54 3,108.30 5,642.80 24,520.04 25.42	3,629.26 1,215.19 3,339.80 1,691.43 936.09 2,652.05 4,634.46 21,893.70 24.97	44.79 6.82 1.45 -12.93 26.14 35.79 19.23 123.22	-14.53 22.57 37.72 16.73 34.57 14.84 9.41 102.40	-1.86 -21.47 6.32 -6.99 29.62 29.87 -6.43 -0.43 14.26	8.01 -15.14 34.02 132.13 2.08 -0.01 3.32 10.23 -9.44	-13.45 15.04 -28.16 -8.63 -14.68 -17.87 -10.71 -1.76
	China USA JAPAN INDIA Rest of World Total Trade Burundi Kenya	2,465.33 1,662.18 791.79 663.30 1,778.69 5,082.35 20,418.18 12.14 182.25	2,107.01 2,037.41 1,090.43 774.30 2,393.54 5,836.56 22,339.96 24.56 230.77	1,654.71 2,166.22 1,014.26 1,003.62 3,108.51 5,461.25 22,243.43 28.06 204.25	1,404.12 2,903.09 2,354.41 1,024.54 3,108.30 5,642.80 24,520.04 25.42 237.23	3,629.26 1,215.19 3,339.80 1,691.43 936.09 2,652.05 4,634.46 21,893.70 24.97 238.50	44.79 6.82 1.45 -12.93 26.14 35.79 19.23 123.22 12.30	-14.53 22.57 37.72 16.73 34.57 14.84 9.41 102.40 26.62	-1.86 -21.47 6.32 -6.99 29.62 29.87 -6.43 -0.43 14.26 -11.49	8.01 -15.14 34.02 132.13 2.08 -0.01 3.32 10.23 -9.44 16.15	-13.45 15.04 -28.16 -8.63 -14.68 -17.87 -10.71 -1.76 0.53
RWANDA	China USA JAPAN INDIA Rest of World Total Trade Burundi Kenya Tanzania	2,465.33 1,662.18 791.79 663.30 1,778.69 5,082.35 20,418.18 12.14 182.25 75.45	2,107.01 2,037.41 1,090.43 774.30 2,393.54 5,836.56 22,339.96 24.56 230.77 242.67	1,654.71 2,166.22 1,014.26 1,003.62 3,108.51 5,461.25 22,243.43 28.06 204.25 356.30	1,404.12 2,903.09 2,354.41 1,024.54 3,108.30 5,642.80 24,520.04 25.42 237.23 248.60	3,629.26 1,215.19 3,339.80 1,691.43 936.09 2,652.05 4,634.46 21,893.70 24.97 238.50 85.79	44.79 6.82 1.45 -12.93 26.14 35.79 19.23 123.22 12.30 11.63	-14.53 22.57 37.72 16.73 34.57 14.84 9.41 102.40 26.62 221.64	-1.86 -21.47 6.32 -6.99 29.62 29.87 -6.43 -0.43 14.26 -11.49 46.83	8.01 -15.14 34.02 132.13 2.08 -0.01 3.32 10.23 -9.44 16.15 -30.23	-13.45 15.04 -28.16 -8.63 -14.68 -17.87 -10.71 -1.76 0.53 -65.49
RWANDA	China USA JAPAN INDIA Rest of World Total Trade Burundi Kenya Tanzania Uganda	2,465.33 1,662.18 791.79 663.30 1,778.69 5,082.35 20,418.18 12.14 182.25 75.45 196.38	2,107.01 2,037.41 1,090.43 774.30 2,393.54 5,836.56 22,339.96 24.56 230.77 242.67 303.29	1,654.71 2,166.22 1,014.26 1,003.62 3,108.51 5,461.25 22,243.43 28.06 204.25 356.30 290.86	1,404.12 2,903.09 2,354.41 1,024.54 3,108.30 5,642.80 24,520.04 25.42 237.23 248.60 306.23	3,629.26 1,215.19 3,339.80 1,691.43 936.09 2,652.05 4,634.46 21,893.70 24.97 238.50 85.79 243.38	44.79 6.82 1.45 -12.93 26.14 35.79 19.23 123.22 12.30 11.63 23.00	-14.53 22.57 37.72 16.73 34.57 14.84 9.41 102.40 26.62 221.64 54.44	-1.86 -21.47 6.32 -6.99 29.62 29.87 -6.43 -0.43 14.26 -11.49 46.83 -4.10	8.01 -15.14 34.02 132.13 2.08 -0.01 3.32 10.23 -9.44 16.15 -30.23 5.29	-13.45 15.04 -28.16 -8.63 -14.68 -17.87 -10.71 -1.76 0.53 -65.49 -20.52
RWANDA	China USA JAPAN INDIA Rest of World Total Trade Burundi Kenya Tanzania Uganda Rest of Africa	2,465.33 1,662.18 791.79 663.30 1,778.69 5,082.35 20,418.18 12.14 182.25 75.45 196.38 221.26	2,107.01 2,037.41 1,090.43 774.30 2,393.54 5,836.56 22,339.96 24.56 230.77 242.67 303.29 230.22	1,654.71 2,166.22 1,014.26 1,003.62 3,108.51 5,461.25 22,243.43 28.06 204.25 356.30 290.86 199.76	1,404.12 2,903.09 2,354.41 1,024.54 3,108.30 5,642.80 24,520.04 25.42 237.23 248.60 306.23 251.44	3,629.26 1,215.19 3,339.80 1,691.43 936.09 2,652.05 4,634.46 21,893.70 24.97 238.50 85.79 243.38 318.94	44.79 6.82 1.45 -12.93 26.14 35.79 19.23 123.22 12.30 11.63 23.00 123.26	-14.53 22.57 37.72 16.73 34.57 14.84 9.41 102.40 26.62 221.64 54.44 4.05	-1.86 -21.47 6.32 -6.99 29.62 29.87 -6.43 -0.43 14.26 -11.49 46.83 -4.10 -13.23	8.01 -15.14 34.02 132.13 2.08 -0.01 3.32 10.23 -9.44 16.15 -30.23 5.29 25.87	-13.45 15.04 -28.16 -8.63 -14.68 -17.87 -10.71 -1.76 0.53 -65.49 -20.52 26.84
RWANDA	China USA JAPAN INDIA Rest of World Total Trade Burundi Kenya Tanzania Uganda Rest of Africa EU United Arab	2,465.33 1,662.18 791.79 663.30 1,778.69 5,082.35 20,418.18 12.14 182.25 75.45 196.38 221.26 351.03	2,107.01 2,037.41 1,090.43 774.30 2,393.54 5,836.56 22,339.96 24.56 230.77 242.67 303.29 230.22 293.16	1,654.71 2,166.22 1,014.26 1,003.62 3,108.51 5,461.25 22,243.43 28.06 204.25 356.30 290.86 199.76 284.35	1,404.12 2,903.09 2,354.41 1,024.54 3,108.30 5,642.80 24,520.04 25.42 237.23 248.60 306.23 251.44 316.81	3,629.26 1,215.19 3,339.80 1,691.43 936.09 2,652.05 4,634.46 21,893.70 24.97 238.50 85.79 243.38 318.94 328.40	44.79 6.82 1.45 -12.93 26.14 35.79 19.23 123.22 12.30 11.63 23.00 123.26 39.33	-14.53 22.57 37.72 16.73 34.57 14.84 9.41 102.40 26.62 221.64 54.44 4.05 -16.49	-1.86 -21.47 6.32 -6.99 29.62 29.87 -6.43 -0.43 14.26 -11.49 46.83 -4.10 -13.23 -3.01	8.01 -15.14 34.02 132.13 2.08 -0.01 3.32 10.23 -9.44 16.15 -30.23 5.29 25.87 11.42	-13.45 15.04 -28.16 -8.63 -14.68 -17.87 -10.71 -1.76 0.53 -65.49 -20.52 26.84 3.66

TABLE 1 (CTD): INDIVIDUAL EAC COUNTRY'S TOTAL TRADE WITH THE REST OF THE WORLD, 2011- 2015 (US\$ MILLION)

	% change										
Partner State	Country/Region	2011	2012	2013	2014	2015	2011	2012	2013	2014	2015
	Japan	55.68	56.46	53.57	40.60	60.02	-16.22	1.40	-5.12	-24.22	47.85
	India	90.03	137.81	127.19	159.06	184.15	34.22	53.08	-7.71	25.06	15.77
	Rest of the World	281.95	255.79	330.86	247.69	375.76	23.37	-9.28	29.35	-25.14	51.71
	Total Trade	1778.06	2162.84	2,278.93	2,356.56	2439.18	31.66	21.64	5.37	3.41	3.51
	Kenya	62.0	49.6	197.96	50.31	62.89	69.21	-20.06	299.44	-74.58	25.00
	Uganda	59.3	52.6	48.62	27.24	45.52	114.67	-11.25	-7.56	-43.98	67.14
	Tanzania	53.5	56.7	109.41	59.04	56.30	117.03	5.96	92.93	-46.04	-4.65
BURUNDI	Rwanda	11.9	34.1	25.58	14.91	13.42	170.62	187.29	-25.06	-41.69	-9.99
	Rest of Africa	102.0	109.8	97.01	121.41	90.83	130.00	7.61	-11.62	25.16	-25.19
	EU	27.9	325.6	122.58	147.10	179.36	26.30	1068.77	-62.36	20.00	21.93
	UAE	78.4	133.4	108.96	53.36	92.38	530.04	70.21	-18.33	-51.03	73.12
	China	1.3	78.0	70.63	73.67	101.48	431.28	6032.85	-9.47	4.31	37.75
	USA	0.8	34.7	22.71	10.38	12.01	215.13	4333.47	-34.60	-54.30	15.78
	Japan	0.1	20.3	23.35	33.33	21.57	1078.71	18225.35	14.86	42.75	-35.28
	India	1.4	63.0	85.28	248.27	74.64	-24.17	4356.71	35.34	191.13	-69.94
	Rest of the world	674.4	261.7	160.90	170.06	167.80	68.44	-61.19	-38.52	5.69	-1.33
	Total Trade	1072.90	1219.58	1,072.99	1,009.10	918.22	86.62	13.67	-12.02	-5.95	-9.01

TABLE 2: TOTAL EAC TRADE BY COUNTRY AND REGIONAL BLOCS, 2011-2015 (US \$ MILLION)

							% Change				
Partner State	Country/Region	2011	2012	2013	2014	2015	2011	2012	2013	2014	2015
	Burundi	43.64	47.50	49.17	47.57	49.66	-16.75	8.86	3.52	-3.26	4.40
	Kenya	871.16	844.26	877.25	891.32	981.54	24.13	(3.09)	3.91	1.60	10.12
	Rwanda	201.38	231.46	223.70	256.22	246.94	28.48	14.94	(3.35)	14.54	(3.62)
	Tanzania	80.18	103.99	93.89	131.74	123.65	(14.83)	29.70	(9.71)	40.31	(6.14)
	Total EAC	1,196.36	1,227.21	1,244.02	1,326.85	1,401.80	19.03	2.58	1.37	6.66	5.65
	COMESA	627.46	898.07	600.22	407.34	363.07	28.07	43.13	(33.17)	(32.14)	(10.87)
UGANDA	ECOWAS	16.07	11.73	15.81	18.18	12.29	62.64	(26.97)	34.78	15.00	(32.39)
	SADC	519.07	627.26	562.01	508.03	467.30	5.35	20.84	(10.40)	(9.60)	(8.02)
	Rest Of Africa	39.76	42.68	208.53	304.47	279.94	629.90	7.35	388.58	46.01	(8.06)
	EU	1,189.38	1,065.91	1,120.43	1,107.01	1,077.79	8.80	(10.38)	5.12	(1.20)	(2.64)
	o/w United Kingdom	192.00	185.15	150.88	132.67	112.75	12.06	(3.57)	(18.51)	(12.07)	(15.02)
	USA	204.50	120.33	157.75	128.75	122.29	61.06	(41.16)	31.10	(18.39)	(5.01)
	Rest of the World	4,234.35	4,805.82	4,616.71	1,645.48	1,307.45	28.83	13.50	(3.94)	(64.36)	(20.54)
	Kenya	561.21	913.93	1,200.00	1,235.50	1,031.21	103.34	62.85	31.30	2.96	(16.53)
	Uganda	89.06	211.51	134.00	141.20	89.70	398.10	137.49	-36.65	5.37	(36.47)
	Rwanda	96.74	107.96	111.00	50.40	42.41	6760.99	11.60	2.81	(54.59)	(15.86)
	Burundi	40.63	58.50	70.00	62.20	40.31	6671.67	43.97	19.66	(11.14)	(35.19)
	Total EAC	787.64	1,291.90	1,515.00	1,489.30	1,203.64	166.19	64.02	17.27	(1.70)	(19.18)
	COMESA	520.88	568.09	585.00	68.60	5,048.95	292.82	9.06	2.98	(88.27)	7,259.98
TANZANIA	ECOWAS	25.39	9.88	53.00	18.10	14.79	428.96	-61.09	436.44	(65.85)	(18.29)
	SADC	1,972.59	2,605.91	2,231.00	2,856.20	7,235.59	148.57	32.11	-14.39	28.02	153.33
	Rest of Africa	206.15	42.59	67.00	27.50	54.95	877.48	-79.34	57.31	(58.96)	99.83
	EU	2,141.69	2,212.81	1,748.00	3,727.20	1,344.93	85.27	3.32	-21.01	113.23	(63.92)
	o/w United Kingdom	321.60	415.50	334.00	315.90	235.32	54.70	29.20	-19.61	(5.42)	(25.51)
	USA	351.95	308.43	294.00	525.30	1,046.00	124.21	-12.37	-4.68	78.67	99.12
	Rest of the World	4,123.42	5,739.03	11,206.00	9,144.3	4,376.0	-21.50	39.18	95.26	(18.40)	(52.14)

Source: National Statistical Offices and Revenue Authorities of Partner States

TABLE 2(CTD): TOTAL EAC TRADE BY COUNTRY AND REGIONAL BLOCS, 2011-2015 (US \$ MILLION)

									% Change		
Partner State	Country/Region	2011	2012	2013	2014	2015	2011	2012	2013	2014	2015
	Burundi	71.75	66.33	65.62	89.61	69.16	1.47	-7.55	-1.07	36.55	(22.82)
	Rwanda	157.37	200.37	168.43	172.38	190.07	13.71	27.33	-15.94	2.35	10.26
	Tanzania	646.47	713.46	605.70	694.81	512.90	16.78	10.36	-15.10	14.71	(26.18)
	Uganda	971.63	977.12	945.75	890.92	921.53	25.51	0.57	-3.21	(5.80)	3.43
	Total EAC	1,847.23	1,957.29	1,785.50	1,847.73	1,693.66	20.20	5.96	-8.78	3.49	(8.34)
KENIVA	COMESA	1,470.43	1,353.39	1,206.92	2,383.13	2,325.38	17.66	-7.96	-10.82	97.45	(2.42)
KENYA	ECOWAS	37.91	58.94	69.49	70.68	66.74	3.70	55.46	17.90	1.72	(5.58)
	SADC	1,521.00	1,356.66	1,509.80	1,530.23	1,718.30	18.47	-10.80	11.29	1.35	12.29
	Rest Of Africa	277.81	247.08	244.54	184.10	190.13	42.68	-11.06	-1.02	(24.72)	3.28
	EU	3,483.49	3,693.18	3,624.30	3,914.66	3,629.26	4.37	6.02	-1.86	8.01	(7.29)
	o/w United Kingdom	1,016.43	997.26	1,005.95	942.94	947.47	3.34	-1.89	0.87	(6.26)	0.48
	USA	791.79	1,090.43	1,014.26	2,354.41	1,691.43	1.45	37.72	-6.99	132.13	(28.16)
	Rest of the World	11,651.85	13,148.82	14,408.57	16,437.25	12,777.58	27.02	12.85	9.58	14.08	(22.26)
	Burundi	12.14	24.56	28.06	25.42	24.97	123.22	102.40	14.26	(9.44)	(1.76)
	Kenya	182.25	230.77	204.25	237.23	238.50	12.30	26.62	-11.49	16.15	0.53
	Tanzania	75.45	242.67	356.30	248.60	85.79	11.63	221.64	46.83	(30.23)	(65.49)
	Uganda	196.38	303.29	290.86	306.23	243.38	23.00	54.44	-4.10	5.29	(20.52)
	Total EAC	466.21	801.29	879.48	817.48	592.63	18.04	71.87	9.76	(7.05)	(27.50)
	COMESA	128.93	169.21	160.94	203.02	251.39	120.38	31.24	-4.88	26.14	23.83
RWANDA	ECOWAS	3.15	1.70	1.12	0.87	2.86	55.23	-46.07	-34.20	(21.81)	227.67
KWANDA	SADC	135.09	165.35	170.65	219.72	269.15	100.46	22.40	3.20	28.76	22.49
	Rest of Africa	39.03	17.81	37.71	5.58	12.89	1210.73	-54.38	111.73	(85.20)	131.03
	EU	351.03	293.16	284.35	316.81	328.40	39.33	-16.49	-3.01	11.42	3.66
	o/w United Kingdom	37.67	25.91	20.65	25.50	34.59	36.34	-31.23	-20.30	23.48	35.65
	USA	64.32	47.95	36.19	53.50	68.40	29.30	-25.44	-24.53	47.83	27.84
	Rest of the World	675.24	790.22	858.50	917.33	1096.22	15.95	17.03	8.64	6.85	19.50
	Kenya	62.00	49.56	198.0	50.3	62.89	69.21	-20.06	299.44	(74.58)	25.00
	Uganda	59.27	52.60	48.6	14.9	45.52	114.67	-11.25	-7.56	(69.33)	205.27
	Tanzania	53.52	56.71	109.4	59.0	56.30	117.03	5.96	92.93	(46.04)	(4.65)
	Rwanda	11.88	34.13	25.6	27.2	13.42	170.62	187.29	-25.06	6.49	(50.72)
	Total EAC	186.67	193.00	381.6	151.5	178.14	100.08	3.39	97.71	(60.29)	17.58
BURUNDI	COMESA	53.75	57.39	76.3	85.4	161.74	8.94	6.77	32.92	12.01	89.28
BORONDI	ECOWAS	0.77	1.28	0.3	1.0	1.29	379.70	66.46	-77.36	244.35	29.04
	SADC	25.31	48.30	78.7	99.4	178.11	188.95	90.82	62.96	26.29	79.18
	Rest of Africa	1.04	2.78	109.9	2.4	0.56	-1.48	167.19	3853.90	(97.80)	(76.85)
	EU	227.72	325.62	122.6	147.1	179.36	64.28	42.99	-62.36	20.00	21.93
	o/w United Kingdom	34.94	18.51	7.7	5.3	6.63	67.05	-47.03	-58.18	(32.16)	26.35
	USA	32.71	34.72	22.7	10.4	12.01	436.52	6.13	-34.60	(54.30)	15.78
	Rest of the world	544.92	556.49	449.1	170.1	619.18	96.31	2.12	-19.29	(62.14)	264.10

- (1) COMESA excludes Kenya, Uganda, Burundi and Rwanda
- (2) SADC excludes Tanzania
- (3) COMESA and SADC have overlapping membership

 TABLE 3:
 IMPORTS BY COUNTRY / REGION OF ORIGIN, 2011-2015 (US \$ MILLION)

		,			,		% change		<u></u>		
Partner State	Country/Region	2011	2012	2013	 2014	2015	2011	2012	2013	2014	2015
Faither State	Burundi	2.19	1.42	0.45	4.12	3.38	101.19	-35.00	-68.13	808.99	-17.92
UGANDA	Kenya	644.57	590.19	562.82	593.89	554.53	26.01	-8.44	-4.64	5.52	-6.63
UGANDA	Rwanda	7.88	5.36	7.40	10.88	9.37	6.64	-31.98	38.04	47.10	-13.88
	Tanzania	37.97	49.97	45.93	75.72	62.89	-32.83	31.60	-8.08	64.86	-16.95
	Total EAC	692.61	646.95	616.60	684.61	630.17	20.13	-6.59	-4.69	11.03	-7.95
	COMESA	92.02	112.93	83.39	115.69	112.56	2.45	22.72	-26.16	38.73	-2.71
	ECOWAS	14.82	9.76	9.25	12.76	5.98	91.08	-34.15	-5.21	37.91	-53.17
	SADC	364.51	363.93	279.30	307.68	302.79	25.12	-0.16	-23.26	10.16	-1.59
	Rest Of Africa	22.43	24.35	4.91	3.90	2.73	2632.51	8.55	-79.82	-20.73	-30.02
	EU	713.45	653.55	684.34	629.42	637.02	-1.93	-8.39	4.71	-8.02	1.21
	o/w United Kingdom	131.16	127.13	103.37	99.39	83.48	-2.46	-3.07	-18.69	-3.84	-16.01
	USA	169.54	96.49	121.02	88.96	89.33	60.66	-43.09	25.43	-26.49	0.41
	UAE	373.31	450.83	387.53	401.28	405.90	-4.53	20.77	-14.04	3.55	1.15
	India	928.08	1,266.18	1,559.86	1,490.20	1153.94	35.60	36.43	23.19	-4.47	-22.56
	China	522.49	684.23	622.04	739.64	875.02	26.01	30.95	-9.09	18.91	18.30
	Japan	323.34	323.70	331.69	354.64	346.85	5.83	0.11	2.47	6.92	-2.20
	Rest of world	1,506.45	1,461.17	1,144.99	1,291.46	1009.23	35.80	-3.01	-21.64	12.79	-21.85
TANZANIA	Kenya	339.34	564.24	336.00	657.90	237.30	22.95	66.28	-40.45	95.80	-63.93
	Uganda	36.43	108.35	58.00	48.20	39.20	103.75	197.42	-46.47	-16.90	-18.67
	ECOWAS	1.58	2.12	1.00	3.20	1.10	12.06	34.18	-52.83	220.00	-65.63
	Burundi	0.78	3.89	2.00	0.60	1.00	30.00	398.59	-48.57	-70.00	66.67
	Total EAC	378.13	678.60	397.00	709.90	278.60	27.79	79.46	-41.50	78.82	-60.76
	COMESA	201.09	155.26	165.00	176.50	153.30	51.65	-22.79	6.27	6.97	-13.14
	ECOWAS	15.63	5.18	35.00	5.50	24.00	225.63	-66.86	575.68	-84.29	336.36
	SADC	1,176.05	1,110.77	947.00	779.90	665.60	48.20	-5.55	-14.74	-17.65	-14.66
	Rest Of Africa	67.17	7.52	49.00	9.00	18.00	218.49	-88.80	551.60	-81.63	100.00
	EU	1,569.61	1,448.95	1,232.00	1,719.20	1,810.75	35.78	-7.69	-14.97	39.55	5.33
	o/w United Kingdom	291.32	368.12	277.00	264.30	216.23	40.13	26.36	-24.75	-4.58	-18.19
	USA	302.13	239.08	234.00	371.60	348.15	92.48	-20.87	-2.12	58.80	-6.31
	UAE	1,243.28	1,025.69	1,193.00	1,181.40	996.64	85.01	-17.50	16.31	-0.97	-15.64
	India	1,564.97	880.63	2,308.00	2,466.00	2,651.26	74.86	-43.73	162.09	6.85	7.51
	China	1,056.32	1,162.89	1,595.00	2,056.80	2,945.74	19.70	10.09	37.16	28.95	43.22
	Japan	493.21	518.33	515.00	562.40	622.00	-11.31	5.09	-0.64	9.20	10.60
	Rest of world	2,976.48	4,485.11	3,855.00	2,859.10	3,975.73	32.48	50.69	-14.05	-25.83	39.06
KENYA	Uganda	116.40	180.88	186.78	199.60	226.01	-0.05	55.40	3.26	6.86	13.23
	Tanzania	176.45	170.01	135.47	208.87	171.47	32.53	-3.65	-20.32	54.18	-17.90
	Rwanda	4.75	9.71	11.68	8.14	8.01	-12.42	104.17	20.31	-30.31	-1.59
	Burundi	5.28	3.66	0.61	0.33	2.27	188.76	-30.59	-83.34	-45.14	577.34
	Total EAC	292.84	350.89	334.54	416.94	407.76	17.33	19.82	-4.66	24.63	-2.20
	COMESA	496.17	535.79	478.77	674.09	681.18	26.63	7.99	-10.64	40.80	1.05
	ECOWAS	6.59	9.90	25.56	13.87	5.69	91.82	50.09	158.29	-45.73	-58.97
	SADC	1,096.08	908.62	844.94	945.39	808.71	18.19	-17.10	-7.01	11.89	-14.46
	Rest of Africa	82.90	9.07	32.62	15.05	16.43	263.17	-89.06	259.71	-53.87	9.16
	EU	2,178.85	2,409.77	2,409.25	2,550.39	2,352.14	3.68	10.60	-0.02	5.86	-7.77
	o/w United Kingdom	485.98	517.63	569.21	534.99	435.82	2.08	6.51	9.96	-6.01	-18.54
	USA	501.59	778.73	666.65	1,918.91	1,278.38	1.09	55.25	-14.39	187.84	-33.38
	UAE	2,241.06	1,769.30	1,362.75	1,174.39	918.64	53.01	-21.05	-22.98	-13.82	-21.78
	India	1,672.84	2,304.67	2,998.49	3,008.75	2,561.23	28.37	37.77	30.10	0.34	-14.87

TABLE 2(CTD): TOTAL EAC TRADE BY COUNTRY AND REGIONAL BLOCS, 2011-2015 (US \$ MILLION)

,	27. 101/12 2/10 11			17111111111		,	% Change	,	'		
Partner State	Country/Region	2011	2012	2013	2014	2015	2011	2012	2013	2014	2015
KENYA	Burundi	71.75	66.33	65.62	89.61	69.16	1.47	-7.55	-1.07	36.55	(22.82)
KEIVIA	Rwanda	157.37	200.37	168.43	172.38	190.07	13.71	27.33	-15.94	2.35	10.26
	Tanzania	646.47	713.46	605.70	694.81	512.90	16.78	10.36	-15.10	14.71	(26.18)
	Uganda	971.63	977.12	945.75	890.92	921.53	25.51	0.57	-3.21	(5.80)	3.43
	Total EAC	1,847.23	1,957.29	1,785.50	1,847.73	1,693.66	20.20	5.96	-8.78	3.49	(8.34)
	COMESA	1,470.43	1,353.39	1,206.92	2,383.13	2,325.38	17.66	-7.96	-10.82	97.45	(2.42)
	ECOWAS	37.91	58.94	69.49	70.68	66.74	3.70	55.46	17.90	1.72	(5.58)
	SADC	1,521.00	1,356.66	1,509.80	1,530.23	1,718.30	18.47	-10.80	11.29	1.35	12.29
	Rest Of Africa	277.81	247.08	244.54	184.10	190.13	42.68	-11.06	-1.02	(24.72)	3.28
	EU	3,483.49	3,693.18	3,624.30	3,914.66	3,629.26	4.37	6.02	-1.86	8.01	(7.29)
	o/w United Kingdom	1,016.43	997.26	1,005.95	942.94	947.47	3.34	-1.89	0.87	(6.26)	0.48
	USA	791.79	1,090.43	1,014.26	2,354.41	1,691.43	1.45	37.72	-6.99	132.13	(28.16)
	Rest of the World	11,651.85	13,148.82	14,408.57	16,437.25	12,777.58	27.02	12.85	9.58	14.08	(22.26)
RWANDA	Burundi	12.14	24.56	28.06	25.42	24.97	123.22	102.40	14.26	(9.44)	(1.76)
	Kenya	182.25	230.77	204.25	237.23	238.50	12.30	26.62	-11.49	16.15	0.53
	Tanzania	75.45	242.67	356.30	248.60	85.79	11.63	221.64	46.83	(30.23)	(65.49)
	Uganda	196.38	303.29	290.86	306.23	243.38	23.00	54.44	-4.10	5.29	(20.52)
	Total EAC	466.21	801.29	879.48	817.48	592.63	18.04	71.87	9.76	(7.05)	(27.50)
	COMESA	128.93	169.21	160.94	203.02	251.39	120.38	31.24	-4.88	26.14	23.83
	ECOWAS	3.15	1.70	1.12	0.87	2.86	55.23	-46.07	-34.20	(21.81)	227.67
	SADC	135.09	165.35	170.65	219.72	269.15	100.46	22.40	3.20	28.76	22.49
	Rest of Africa	39.03	17.81	37.71	5.58	12.89	1210.73	-54.38	111.73	(85.20)	131.03
	EU	351.03	293.16	284.35	316.81	328.40	39.33	-16.49	-3.01	11.42	3.66
	o/w United Kingdom	37.67	25.91	20.65	25.50	34.59	36.34	-31.23	-20.30	23.48	35.65
	USA	64.32	47.95	36.19	53.50	68.40	29.30	-25.44	-24.53	47.83	27.84
	Rest of the World	675.24	790.22	858.50	917.33	1096.22	15.95	17.03	8.64	6.85	19.50
BURUNDI	Kenya	62.00	49.56	198.0	50.3	62.89	69.21	-20.06	299.44	(74.58)	25.00
	Uganda	59.27	52.60	48.6	14.9	45.52	114.67	-11.25	-7.56	(69.33)	205.27
	Tanzania	53.52	56.71	109.4	59.0	56.30	117.03	5.96	92.93	(46.04)	(4.65)
	Rwanda	11.88	34.13	25.6	27.2	13.42	170.62	187.29	-25.06	6.49	(50.72)
	Total EAC	186.67	193.00	381.6	151.5	178.14	100.08	3.39	97.71	(60.29)	17.58
	COMESA	53.75	57.39	76.3	85.4	161.74	8.94	6.77	32.92	12.01	89.28
	ECOWAS	0.77	1.28	0.3	1.0	1.29	379.70	66.46	-77.36	244.35	29.04
	SADC	25.31	48.30	78.7	99.4	178.11	188.95	90.82	62.96	26.29	79.18
	Rest of Africa	1.04	2.78	109.9	2.4	0.56	-1.48	167.19	3853.90	(97.80)	(76.85)
	EU	227.72	325.62	122.6	147.1	179.36	64.28	42.99	-62.36	20.00	21.93
	o/w United Kingdom	34.94	18.51	7.7	5.3	6.63	67.05	-47.03	-58.18	(32.16)	26.35
	USA	32.71	34.72	22.7	10.4	12.01	436.52	6.13	-34.60	(54.30)	15.78
	Rest of the world	544.92	556.49	449.1	170.1	619.18	96.31	2.12	-19.29	(62.14)	264.10

Notes:

- (1) COMESA excludes Kenya, Uganda, Burundi and Rwanda
- (2) SADC excludes Tanzania
- (3) COMESA and SADC have overlapping membership

TABLE 4 (CTD): EXPORTS BY COUNTRY / REGION OF DESTINATION, 2011-2015 (US\$ MILLION)

	D). EXI ONIS BI		/ / / / /			,,		13(00			
Partner State	Country/Rogion	2011	2012	2013	2014	2015	2011	2012	% change	2014	2015
Partner State	Country/Region	2011	2012	0.45	2014	2015		l	2013		-17.92
	Burundi	2.19	1.42		4.12	3.38	101.19	-35.00	-68.13	808.99	
	Kenya	7.88	590.19	562.82	593.89	554.53	6.64	-8.44	-4.64	5.52	-6.63
	Rwanda		5.36	7.40	10.88	9.37		-31.98	38.04	47.10	-13.88
	Tanzania	37.97	49.97	45.93	75.72	62.89	-32.83	31.60	-8.08	64.86	-16.95
	Total EAC	692.61	646.95	616.60	684.61	630.17	20.13	-6.59	-4.69	11.03	-7.95
	COMESA	92.02	112.93	83.39	115.69	112.56	2.45	22.72	-26.16	38.73	-2.71
UGANDA	ECOWAS	14.82	9.76	9.25	12.76	5.98	91.08	-34.15	-5.21	37.91	-53.17
	SADC	364.51	363.93	279.30	307.68	302.79	25.12	-0.16	-23.26	10.16	-1.59
	Rest Of Africa	22.43	24.35	4.91	3.90	2.73	2632.51	8.55	-79.82	-20.73	-30.02
	EU	713.45	653.55	684.34	629.42	637.02	-1.93	-8.39	4.71	-8.02	1.21
	o/w United Kingdom	131.16	127.13	103.37	99.39	83.48	-2.46	-3.07	-18.69	-3.84	-16.01
	USA	169.54	96.49	121.02	88.96	89.33	60.66	-43.09	25.43	-26.49	0.41
	UAE	373.31	450.83	387.53	401.28	405.90	-4.53	20.77	-14.04	3.55	1.15
	India	928.08	1,266.18	1,559.86	1,490.20	1153.94	35.60	36.43	23.19	-4.47	-22.56
	China	522.49	684.23	622.04	739.64	875.02	26.01	30.95	-9.09	18.91	18.30
	Japan	323.34	323.70	331.69	354.64	346.85	5.83	0.11	2.47	6.92	-2.20
	Rest of world	1,506.45	1,461.17	1,144.99	1,291.46	1009.23	35.80	-3.01	-21.64	12.79	-21.85
	Kenya	339.34	564.24	336.00	657.90	237.30	22.95	66.28	-40.45	95.80	-63.93
	Uganda	36.43	108.35	58.00	48.20	39.20	103.75	197.42	-46.47	-16.90	-18.67
	ECOWAS	1.58	2.12	1.00	3.20	1.10	12.06	34.18	-52.83	220.00	-65.63
	Burundi	0.78	3.89	2.00	0.60	1.00	30.00	398.59	-48.57	-70.00	66.67
	Total EAC	378.13	678.60	397.00	709.90	278.60	27.79	79.46	-41.50	78.82	-60.76
	COMESA	201.09	155.26	165.00	176.50	153.30	51.65	-22.79	6.27	6.97	-13.14
	ECOWAS	15.63	5.18	35.00	5.50	24.00	225.63	-66.86	575.68	-84.29	336.36
TANZANIA	SADC	1,176.05	1,110.77	947.00	779.90	665.60	48.20	-5.55	-14.74	-17.65	-14.66
IAIVEAIVIA	Rest Of Africa	67.17	7.52	49.00	9.00	18.00	218.49	-88.80	551.60	-81.63	100.00
	EU	1,569.61	1,448.95	1,232.00	1,719.20	1,810.75	35.78	-7.69	-14.97	39.55	5.33
	o/w United Kingdom	291.32	368.12	277.00	264.30	216.23	40.13	26.36	-24.75	-4.58	-18.19
	USA	302.13	239.08	234.00	371.60	348.15	92.48	-20.87	-2.12	58.80	-6.31
	UAE	1,243.28	1,025.69	1,193.00	1,181.40	996.64	85.01	-17.50	16.31	-0.97	-15.64
	India	1,564.97	880.63	2,308.00	2,466.00	2,651.26	74.86	-43.73	162.09	6.85	7.51
	China	1,056.32	1,162.89	1,595.00	2,056.80	2,945.74	19.70	10.09	37.16	28.95	43.22
	Japan	493.21	518.33	515.00	562.40	622.00	-11.31	5.09	-0.64	9.20	10.60
	Rest of world	2,976.48	4,485.11	3,855.00	2,859.10	3,975.73	32.48	50.69	-14.05	-25.83	39.06
	Uganda	116.40	180.88	186.78	199.60	226.01	-0.05	55.40	3.26	6.86	13.23
	Tanzania	176.45	170.01	135.47	208.87	171.47	32.53	-3.65	-20.32	54.18	-17.90
	Rwanda	4.75	9.71	11.68	8.14	8.01	-12.42	104.17	20.31	-30.31	-1.59
	Burundi	5.28	3.66	0.61	0.33	2.27	188.76	-30.59	-83.34	-45.14	577.34
	Total EAC	292.84	350.89	334.54	416.94	407.76	17.33	19.82	-4.66	24.63	-2.20
	COMESA	496.17	535.79	478.77	674.09	681.18	26.63	7.99	-10.64	40.80	1.05
I/ENIVA	ECOWAS	6.59	9.90	25.56	13.87	5.69	91.82	50.09	158.29	-45.73	-58.97
KENYA	SADC	1,096.08	908.62	844.94	945.39	808.71	18.19	-17.10	-7.01	11.89	-14.46
	Rest of Africa	82.90	9.07	32.62	15.05	16.43	263.17	-89.06	259.71	-53.87	9.16
	EU	2,178.85	2,409.77	2,409.25	2,550.39	2,352.14	3.68	10.60	-0.02	5.86	-7.77
	o/w United Kingdom	485.98	517.63	569.21	534.99	435.82	2.08	6.51	9.96	-6.01	-18.54
	USA	501.59	778.73	666.65	1,918.91	1,278.38	1.09	55.25	-14.39	187.84	-33.38
	UAE	2,241.06	1,769.30	1,362.75	1,174.39	918.64	53.01	-21.05	-22.98	-13.82	-21.78
	India	1,672.84	2,304.67	2,998.49	3,008.75	2,561.23	28.37	37.77	30.10	0.34	-14.87

TABLE 4 (CTD): EXPORTS BY COUNTRY / REGION OF DESTINATION, 2011-2015(US\$ MILLION)

								9	6 CHANGE		
PARTNER STATE	COUNTRY/REGION	2011	2012	2013	2014	2015	2011	2012	2013	2014	2015
KENYA	Japan	26.07	29.00	31.48	40.10	41.12	-1.22	11.24	8.56	27.39	2.54
	Rest of World	990.08	1252.76	1293.39	1349.93	1405.39	15.03	26.53	3.24	4.37	4.11
RWANDA	Burundi	8.52	13.63	20.81	19.25	6.76	117.90	60.00	52.65	-7.47	-64.89
	Kenya	63.85	95.55	83.00	74.12	80.30	64.53	49.66	-13.14	-10.69	8.33
	Tanzania	1.55	165.72	275.40	181.14	2.03	-25.94	10604.50	66.19	-34.23	-98.88
	Uganda	7.24	68.56	87.78	77.91	9.26	28.87	846.89	28.03	-11.24	-88.12
	Total EAC	81.15	343.46	466.99	352.43	98.34	60.95	323.23	35.96	-24.53	-72.10
	COMESA	72.00	128.85	119.27	158.16	63.00	244.16	78.95	-7.44	32.60	-60.17
	ECOWAS	1.92	0.37	0.09	0.12	1.41	246.76	-80.93	-75.70	40.34	1028.58
	SADC	62.39	110.01	115.33	154.36	61.89	173.92	76.31	4.84	33.84	-59.91
	Rest of Africa	0.35	0.42	0.25	0.49	1.47	31.75	19.63	-39.99	96.17	198.07
	EU	123.25	13.60	7.45	53.13	53.73	169.67	-88.97	-45.19	612.96	1.12
	o/w United Kingdom	17.42	2.51	1.65	5.54	6.51	60.04	-85.57	-34.44	236.44	17.39
	USA	9.99	6.32	4.47	21.38	23.81	35.64	-36.80	-29.21	378.07	11.40
	AUE	3.26	0.60	16.55	12.93	34.06	746.27	-81.64	2668.74	-21.87	163.49
	India	0.43	0.25	0.23	0.76	0.92	382.66	-42.46	-9.52	234.55	22.02
	China	17.59	1.89	0.35	8.00	12.82	-0.02	-89.25	-81.67	2208.93	60.33
	Rest of World	107.16	12.31	5.80	38.86	98.51	113.60	-88.51	-52.91	570.39	153.51
BURUNDI	Kenya	15.30	3.76	8.01	12.96	14.9	55.45	-75.42	113.16	61.66	15.07
	Uganda	4.97	8.80	5.06	6.42	4.2	83.39	77.06	-42.54	27.01	-34.87
	Tanzania	0.72	5.61	12.13	2.74	2.3	-47.06	679.17	116.21	-77.39	-16.07
	Rwanda	4.877	6.73	9.99	3.33	5.6	122.69	37.99	48.49	-66.65	69.48
	Total EAC	25.86	24.90	35.19	25.45	27.0	60.64	-3.72	41.34	-27.67	6.24
	COMESA	0.03	6.49	16.85	52.89	34.5	-97.74	21533.33	159.62	213.92	-34.81
	ECOWAS	0.11	0.18	0.01	0.57	0.1	266.67	64.55	-92.03	3824.87	-83.52
	SADC	0.12	13.40	16.00	51.09	32.0	-47.83	11066.67	19.42	219.26	-37.44
	Rest of Africa	0.01	1.38	0.01	0.85	0.1	0.00	13700.00	-99.11	6822.06	-88.95
	EU	45.06	39.92	9.15	23.95	10.2	20.13	-11.41	-77.08	161.76	-57.30
	o/w United Kingdom	18.00	18.31	1.83	1.18	0.6	13.92	1.72	-90.01	-35.67	-50.34
	USA	0.60	0.62	0.66	0.82	1.4	-	3.33	6.92	23.00	68.69
	AUE	39.20	105.41	78.63	25.09	15.7	522.22	168.90	-25.41	-68.09	-37.39
	India	0.50	0.11	0.06	0.22	0.2	400.00	-78.00	-46.85	284.12	-29.28
	China	1.30	0.61	0.29	1.18	2.0	550.00	-53.08	-52.58	309.15	72.15
	Japan	0.00	0.00	0.40	0.35	0.4	-	-	-	-13.24	23.94
	Rest of World	88.59	63.68	20.37	31.36	20.1	68.82	-28.12	-68.01	53.95	-35.81

Notes:

- (1) COMESA excludes Kenya, Uganda, Burundi and Rwanda
- (2) SADC excludes Tanzania
- (3) COMESA and SADC have overlapping membership

TABLE 5A: INTRA-EAC TRADE OF THE MAJOR TWENTY IMPORTS, 2014 (VALUES IN US\$ MILLION)

	Ctry of Origin		Description of Goods	CIF Values
Iganda	Burundi	2 digits		4.76
		72	Iron and steel	1.73
		09	Coffee, tea, mate and spices	1.28
		84	Nuclear reactors, boilers, machinery & mechanical appliances; parts	0.62
		41	Raw hides and skins (other than fur skins) and leather	0.35
		24	Tobacco and manufactured tobacco substitutes	0.04
		87	Vehicles other than railway/tramway roll-stock, parts & accessories	0.03
		39	Plastics and articles thereof	0.02
		48	Paper & paperboard; art of paper pulp, paper/paperboard	0.02
		05	Products of animal origin, nes or included	0.00
		76	Aluminium and articles thereof	0.00
		49	Printed books, newspapers, pictures & other products,etc	0.00
		06	Live tree & other plants; bulb, root; cut flowers, etc	0.00
		96	Miscellaneous manufactured articles	0.00
		73	Articles of iron or steel	0.00
		90	Optical, photographic, cinematographic, measuring, checking, precision, etc instruments and apparatus	0.00
		85	Electrical machinery mechanical parts thereof; sound recorder, etc	0.00
		63	Other made up textile articles; sets; worn clothing, etc	0.00
		94	Furniture; bedding, mattress, mattress support, cushion, etc	0.00
		47	Pulp of wood/of other fibrous cellulosic material; waste, etc	0.00
		14	Vegetable plaiting materials; vegetable products nes	0.00
		4 digits		
		7204	Ferrous waste and scrap; remelting scrap ingots of iron or steel	1.72
		0901	Coffee; coffee husks and skins; coffee substitutes containing coffee	1.28
		4101	Raw hides and skins of bovine or equine animals, not tanned	0.35
		8474	Machinery for sorting, agglomerating Earth, stone, ores, etc	0.23
		8462	Machine-tools (incl. Presses) for working metal by forging, etc	0.18
		8429	Self-propelled bulldozers, angle dozers, graders, levellers, etc	0.13
		2401	Unmanufactured tobacco; tobacco refuse	0.04
		8704	Motor vehicles for the transport of goods	0.03
		8443	Printing machinery; machines for uses ancillary to printing	0.03
		8438	Machinery, nes, for the industrial preparation of food or drink	0.02
		8422	Dish washing machines; machinery for cleaning, filling, aerating	0.02
		4819	Cartons, boxes, etc; box files, etc, of paper, paperboard, etc	0.02
		3917	Tubes, pipes and hoses, and fittings thereof, of plastics	0.02
		7216	Angles, shapes and sections of iron or non-alloy steel	0.01
		3923	Articles for the of goods, of plastics; stoppers, etc, of plastics	0.01
		0507	Ivory, tortoise-shell, whalebone and whalebone hair, etc, unworked	0.00
		7611	Aluminium reservoirs, tanks, etc, (excl. For gas) >=300 l	0.00
		4901	Printed books, brochures, leaflets and similar printed matter	0.00
		0602	Other live plants, cuttings and slips, mushroom spawn	0.00
		8420	Calendering or other rolling machines and cylinders thereof	0.00
	Kenya	2 digits		
		25	Salt; sulphur; earth & stone; plastering material; lime & cement	86.93
		72	Iron and steel	57.69
		39	Plastics and articles thereof	46.43
		27	Mineral fuels, oils & product of their distillation,etc	45.84
		22	Beverages, spirits and vinegar	38.47
		30	Pharmaceutical products	23.37
		34	Soap, organic surface-active agents, washing preparations, etc	22.50
		87	Vehicles other than railway/tramway roll-stock, parts & accessories	20.27
		17	Sugars and sugar confectionery	18.20
		48	Paper & paperboard; art of paper pulp, paper/paperboard	17.31
		15	Animal/vegetable fats & oils & their cleavage products; etc	16.25
		73	Articles of iron or steel	12.91
	-	21	Miscellaneous edible preparations	12.50

TABLE 5A: INTRA-EAC TRADE OF THE MAJOR TWENTY IMPORTS, 2014 (VALUES IN US\$ MILLION)

artner state	Ctry of Origin	HS level	Description of Goods	CIF Values
		28	Inorganic chemicals; compounds of precious metals, radioactive elements, etc	11.62
		64	Footwear, gaiters and the like; parts of such articles	10.64
		85	Electrical machinery mechanical parts thereof; sound recorder, etc	9.75
		24	Tobacco and manufactured tobacco substitutes	9.59
		76	Aluminium and articles thereof	8.57
		49	Printed books, newspapers, pictures & other products, etc	7.96
		84	Nuclear reactors, boilers, machinery & mechanical appliance; parts	7.66
		4 digits		
		2523	Portland cement, aluminous cement, persulphate cement, etc	51.38
		7210	Rolled iron or non-alloy steel, >=600mm wide, clad, plated or coated	37.37
		2710	Petroleum oils, etc, (excl. crude); preparations thereof, nes	36.26
		2501	Salt and pure sodium chloride; sea water	30.61
		3923	Articles for the of goods, of plastics; stoppers, etc,	24.05
		3004	Medicaments of mixed or unmixed products, for retail sale	22.02
		1704	Sugar confectionery (incl. white chocolate), not containing cocoa	17.80
		7209	Cold-rolled iron or non-alloy steel, >=600mm wide	15.24
		2203	Beer made from malt	14.85
		3402		12.79
		2207	Non-soap surface-active agents; washing preparations, nes	
		<u> </u>	Ethyl alcohol, undenatured of >=80% alcohol, denatured spirits	12.08
		2402	Cigars, cigarillos, cigarettes, etc, of tobacco or tobacco substitutes	9.59
		8716	Trailers and semi-trailers; other vehicles, not mechanically propelled	9.18
		1517	Margarine; edible preparations of animal or vegetable fats or oils, nes	8.70
		8702	Public-transport type passenger motor vehicles	7.61
		6402	Other footwear with outer soles and uppers of rubber or plastics	7.32
		2716	Electrical energy	6.88
		8309	Stoppers, caps and lids, capsules for bottles of base metal	6.83
		3401	Soap; organic surface-active products in bars, etc; paper with soap, etc	6.71
		2 digits		
	Rwanda	72	Iron and steel	4.65
		41	Raw hides and skins (other than fur skins) and leather	3.30
		55	Man-made staple fibres	0.80
			Coffee, tea, mate and spices	0.26
		09		0.36
		09 27	Mineral fuels, oils & product of their distillation,etc	0.36
		<u> </u>	Mineral fuels, oils & product of their distillation,etc Edible vegetables and certain roots and tubers	
		27		0.31
		27 07	Edible vegetables and certain roots and tubers	0.31 0.29
		27 07 84	Edible vegetables and certain roots and tubers Nuclear reactors, boilers, machinery & mechanical appliance; parts	0.31 0.29 0.19
		27 07 84 29	Edible vegetables and certain roots and tubers Nuclear reactors, boilers, machinery & mechanical appliance; parts Organic chemicals	0.31 0.29 0.19 0.16
		27 07 84 29 33	Edible vegetables and certain roots and tubers Nuclear reactors, boilers, machinery & mechanical appliance; parts Organic chemicals Essential oils & resinoids; perfumery, cosmetic/toilet preparations	0.31 0.29 0.19 0.16 0.15
		27 07 84 29 33 87	Edible vegetables and certain roots and tubers Nuclear reactors, boilers, machinery & mechanical appliance; parts Organic chemicals Essential oils & resinoids; perfumery, cosmetic/toilet preparations Vehicles other than railway/tramway roll-stock, parts & accessories	0.31 0.29 0.19 0.16 0.15 0.09
		27 07 84 29 33 87 22	Edible vegetables and certain roots and tubers Nuclear reactors, boilers, machinery & mechanical appliance; parts Organic chemicals Essential oils & resinoids; perfumery, cosmetic/toilet preparations Vehicles other than railway/tramway roll-stock, parts & accessories Beverages, spirits and vinegar	0.31 0.29 0.19 0.16 0.15 0.09
		27 07 84 29 33 87 22 63	Edible vegetables and certain roots and tubers Nuclear reactors, boilers, machinery & mechanical appliance; parts Organic chemicals Essential oils & resinoids; perfumery, cosmetic/toilet preparations Vehicles other than railway/tramway roll-stock, parts & accessories Beverages, spirits and vinegar Other made up textile articles; sets; worn clothing, etc Articles of iron or steel	0.31 0.29 0.19 0.16 0.15 0.09 0.06 0.06
		27 07 84 29 33 87 22 63 73	Edible vegetables and certain roots and tubers Nuclear reactors, boilers, machinery & mechanical appliance; parts Organic chemicals Essential oils & resinoids; perfumery, cosmetic/toilet preparations Vehicles other than railway/tramway roll-stock, parts & accessories Beverages, spirits and vinegar Other made up textile articles; sets; worn clothing, etc Articles of iron or steel Paper & paperboard; art of paper pulp, paper/paperboard	0.31 0.29 0.19 0.16 0.15 0.09 0.06 0.06 0.06
		27 07 84 29 33 87 22 63 73 48	Edible vegetables and certain roots and tubers Nuclear reactors, boilers, machinery & mechanical appliance; parts Organic chemicals Essential oils & resinoids; perfumery, cosmetic/toilet preparations Vehicles other than railway/tramway roll-stock, parts & accessories Beverages, spirits and vinegar Other made up textile articles; sets; worn clothing, etc Articles of iron or steel Paper & paperboard; art of paper pulp, paper/paperboard Ceramic products	0.31 0.29 0.19 0.16 0.15 0.09 0.06 0.06 0.05
		27 07 84 29 33 87 22 63 73 48 69	Edible vegetables and certain roots and tubers Nuclear reactors, boilers, machinery & mechanical appliance; parts Organic chemicals Essential oils & resinoids; perfumery, cosmetic/toilet preparations Vehicles other than railway/tramway roll-stock, parts & accessories Beverages, spirits and vinegar Other made up textile articles; sets; worn clothing, etc Articles of iron or steel Paper & paperboard; art of paper pulp, paper/paperboard Ceramic products Electrical machinery equipment parts thereof; sound recorder, etc	0.31 0.29 0.19 0.16 0.15 0.09 0.06 0.06 0.05 0.05 0.04
		27 07 84 29 33 87 22 63 73 48 69 85	Edible vegetables and certain roots and tubers Nuclear reactors, boilers, machinery & mechanical appliance; parts Organic chemicals Essential oils & resinoids; perfumery, cosmetic/toilet preparations Vehicles other than railway/tramway roll-stock, parts & accessories Beverages, spirits and vinegar Other made up textile articles; sets; worn clothing, etc Articles of iron or steel Paper & paperboard; art of paper pulp, paper/paperboard Ceramic products Electrical machinery equipment parts thereof; sound recorder, etc Dairy products; birds' eggs; natural honey; edible products nes	0.31 0.29 0.19 0.16 0.15 0.09 0.06 0.06 0.05 0.05 0.04 0.03
		27 07 84 29 33 87 22 63 73 48 69 85 04	Edible vegetables and certain roots and tubers Nuclear reactors, boilers, machinery & mechanical appliance; parts Organic chemicals Essential oils & resinoids; perfumery, cosmetic/toilet preparations Vehicles other than railway/tramway roll-stock, parts & accessories Beverages, spirits and vinegar Other made up textile articles; sets; worn clothing, etc Articles of iron or steel Paper & paperboard; art of paper pulp, paper/paperboard Ceramic products Electrical machinery equipment parts thereof; sound recorder, etc Dairy products; birds' eggs; natural honey; edible products nes Furniture; bedding, mattress, mattress support, cushion, etc	0.31 0.29 0.19 0.16 0.15 0.09 0.06 0.06 0.05 0.05 0.04 0.03
		27 07 84 29 33 87 22 63 73 48 69 85 04 94	Edible vegetables and certain roots and tubers Nuclear reactors, boilers, machinery & mechanical appliance; parts Organic chemicals Essential oils & resinoids; perfumery, cosmetic/toilet preparations Vehicles other than railway/tramway roll-stock, parts & accessories Beverages, spirits and vinegar Other made up textile articles; sets; worn clothing, etc Articles of iron or steel Paper & paperboard; art of paper pulp, paper/paperboard Ceramic products Electrical machinery equipment parts thereof; sound recorder, etc Dairy products; birds' eggs; natural honey; edible products nes Furniture; bedding, mattress, mattress support, cushion, etc Art of stone, plaster, cement, asbestos, mica/sim material	0.31 0.29 0.19 0.16 0.15 0.09 0.06 0.06 0.05 0.05 0.04 0.03 0.03
		27 07 84 29 33 87 22 63 73 48 69 85 04 94 68	Edible vegetables and certain roots and tubers Nuclear reactors, boilers, machinery & mechanical appliance; parts Organic chemicals Essential oils & resinoids; perfumery, cosmetic/toilet preparations Vehicles other than railway/tramway roll-stock, parts & accessories Beverages, spirits and vinegar Other made up textile articles; sets; worn clothing, etc Articles of iron or steel Paper & paperboard; art of paper pulp, paper/paperboard Ceramic products Electrical machinery equipment parts thereof; sound recorder, etc Dairy products; birds' eggs; natural honey; edible products nes Furniture; bedding, mattress, mattress support, cushion, etc	0.31 0.29 0.19 0.16 0.15 0.09 0.06 0.06 0.05 0.05 0.04 0.03
		27 07 84 29 33 87 22 63 73 48 69 85 04 94 68 34 2 digits	Edible vegetables and certain roots and tubers Nuclear reactors, boilers, machinery & mechanical appliance; parts Organic chemicals Essential oils & resinoids; perfumery, cosmetic/toilet preparations Vehicles other than railway/tramway roll-stock, parts & accessories Beverages, spirits and vinegar Other made up textile articles; sets; worn clothing, etc Articles of iron or steel Paper & paperboard; art of paper pulp, paper/paperboard Ceramic products Electrical machinery equipment parts thereof; sound recorder, etc Dairy products; birds' eggs; natural honey; edible products nes Furniture; bedding, mattress, mattress support, cushion, etc Art of stone, plaster, cement, asbestos, mica/sim material Soap, organic surface-active agents, washing preparations, etc	0.31 0.29 0.19 0.16 0.15 0.09 0.06 0.06 0.05 0.05 0.04 0.03 0.03 0.03 0.02
		27 07 84 29 33 87 22 63 73 48 69 85 04 94 68 34 2 digits 7204	Edible vegetables and certain roots and tubers Nuclear reactors, boilers, machinery & mechanical appliance; parts Organic chemicals Essential oils & resinoids; perfumery, cosmetic/toilet preparations Vehicles other than railway/tramway roll-stock, parts & accessories Beverages, spirits and vinegar Other made up textile articles; sets; worn clothing, etc Articles of iron or steel Paper & paperboard; art of paper pulp, paper/paperboard Ceramic products Electrical machinery equipment parts thereof; sound recorder, etc Dairy products; birds' eggs; natural honey; edible products nes Furniture; bedding, mattress, mattress support, cushion, etc Art of stone, plaster, cement, asbestos, mica/sim material Soap, organic surface-active agents, washing preparations, etc Ferrous waste and scrap; remelting scrap ingots of iron or steel	0.31 0.29 0.19 0.16 0.15 0.09 0.06 0.06 0.05 0.05 0.04 0.03 0.03 0.03 0.02
		27 07 84 29 33 87 22 63 73 48 69 85 04 94 68 34 2 digits 7204 4101	Edible vegetables and certain roots and tubers Nuclear reactors, boilers, machinery & mechanical appliance; parts Organic chemicals Essential oils & resinoids; perfumery, cosmetic/toilet preparations Vehicles other than railway/tramway roll-stock, parts & accessories Beverages, spirits and vinegar Other made up textile articles; sets; worn clothing, etc Articles of iron or steel Paper & paperboard; art of paper pulp, paper/paperboard Ceramic products Electrical machinery equipment parts thereof; sound recorder, etc Dairy products; birds' eggs; natural honey; edible products nes Furniture; bedding, mattress, mattress support, cushion, etc Art of stone, plaster, cement, asbestos, mica/sim material Soap, organic surface-active agents, washing preparations, etc Ferrous waste and scrap; remelting scrap ingots of iron or steel Raw hides and skins of bovine or equine animals, not tanned	0.31 0.29 0.19 0.16 0.15 0.09 0.06 0.06 0.05 0.05 0.03 0.03 0.03 0.03 0.03 0.03
		27 07 84 29 33 87 22 63 73 48 69 85 04 94 68 34 2 digits 7204	Edible vegetables and certain roots and tubers Nuclear reactors, boilers, machinery & mechanical appliance; parts Organic chemicals Essential oils & resinoids; perfumery, cosmetic/toilet preparations Vehicles other than railway/tramway roll-stock, parts & accessories Beverages, spirits and vinegar Other made up textile articles; sets; worn clothing, etc Articles of iron or steel Paper & paperboard; art of paper pulp, paper/paperboard Ceramic products Electrical machinery equipment parts thereof; sound recorder, etc Dairy products; birds' eggs; natural honey; edible products nes Furniture; bedding, mattress, mattress support, cushion, etc Art of stone, plaster, cement, asbestos, mica/sim material Soap, organic surface-active agents, washing preparations, etc Ferrous waste and scrap; remelting scrap ingots of iron or steel Raw hides and skins of bovine or equine animals, not tanned Woven fabrics, <85% synthetic staple fibres, with cotton, =<170g/m2	0.31 0.29 0.19 0.16 0.15 0.09 0.06 0.06 0.05 0.05 0.03 0.03 0.03 0.03 0.03 0.03
		27 07 84 29 33 87 22 63 73 48 69 85 04 94 68 34 2 digits 7204 4101	Edible vegetables and certain roots and tubers Nuclear reactors, boilers, machinery & mechanical appliance; parts Organic chemicals Essential oils & resinoids; perfumery, cosmetic/toilet preparations Vehicles other than railway/tramway roll-stock, parts & accessories Beverages, spirits and vinegar Other made up textile articles; sets; worn clothing, etc Articles of iron or steel Paper & paperboard; art of paper pulp, paper/paperboard Ceramic products Electrical machinery equipment parts thereof; sound recorder, etc Dairy products; birds' eggs; natural honey; edible products nes Furniture; bedding, mattress, mattress support, cushion, etc Art of stone, plaster, cement, asbestos, mica/sim material Soap, organic surface-active agents, washing preparations, etc Ferrous waste and scrap; remelting scrap ingots of iron or steel Raw hides and skins of bovine or equine animals, not tanned	0.31 0.29 0.19 0.16 0.15 0.09 0.06 0.06 0.05 0.05 0.03 0.03 0.03 0.03 0.03 0.03
		27 07 84 29 33 87 22 63 73 48 69 85 04 94 68 34 2 digits 7204 4101 5513	Edible vegetables and certain roots and tubers Nuclear reactors, boilers, machinery & mechanical appliance; parts Organic chemicals Essential oils & resinoids; perfumery, cosmetic/toilet preparations Vehicles other than railway/tramway roll-stock, parts & accessories Beverages, spirits and vinegar Other made up textile articles; sets; worn clothing, etc Articles of iron or steel Paper & paperboard; art of paper pulp, paper/paperboard Ceramic products Electrical machinery equipment parts thereof; sound recorder, etc Dairy products; birds' eggs; natural honey; edible products nes Furniture; bedding, mattress, mattress support, cushion, etc Art of stone, plaster, cement, asbestos, mica/sim material Soap, organic surface-active agents, washing preparations, etc Ferrous waste and scrap; remelting scrap ingots of iron or steel Raw hides and skins of bovine or equine animals, not tanned Woven fabrics, <85% synthetic staple fibres, with cotton, =<170g/m2	0.31 0.29 0.19 0.16 0.15 0.09 0.06 0.06 0.05 0.05 0.03 0.03 0.03 0.03 0.03 0.03
		27 07 84 29 33 87 22 63 73 48 69 85 04 94 68 34 2 digits 7204 4101 5513 0901	Edible vegetables and certain roots and tubers Nuclear reactors, boilers, machinery & mechanical appliance; parts Organic chemicals Essential oils & resinoids; perfumery, cosmetic/toilet preparations Vehicles other than railway/tramway roll-stock, parts & accessories Beverages, spirits and vinegar Other made up textile articles; sets; worn clothing, etc Articles of iron or steel Paper & paperboard; art of paper pulp, paper/paperboard Ceramic products Electrical machinery equipment parts thereof; sound recorder, etc Dairy products; birds' eggs; natural honey; edible products nes Furniture; bedding, mattress, mattress support, cushion, etc Art of stone, plaster, cement, asbestos, mica/sim material Soap, organic surface-active agents, washing preparations, etc Ferrous waste and scrap; remelting scrap ingots of iron or steel Raw hides and skins of bovine or equine animals, not tanned Woven fabrics, <85% synthetic staple fibres, with cotton, =<170g/m2 Coffee; coffee husks and skins; coffee substitutes containing coffee	0.31 0.29 0.19 0.16 0.15 0.09 0.06 0.06 0.05 0.05 0.03 0.03 0.03 0.02 4.65 3.30 0.80 0.36
		27 07 84 29 33 87 22 63 73 48 69 85 04 94 68 34 2 digits 7204 4101 5513 0901 2716	Edible vegetables and certain roots and tubers Nuclear reactors, boilers, machinery & mechanical appliance; parts Organic chemicals Essential oils & resinoids; perfumery, cosmetic/toilet preparations Vehicles other than railway/tramway roll-stock, parts & accessories Beverages, spirits and vinegar Other made up textile articles; sets; worn clothing, etc Articles of iron or steel Paper & paperboard; art of paper pulp, paper/paperboard Ceramic products Electrical machinery equipment parts thereof; sound recorder, etc Dairy products; birds' eggs; natural honey; edible products nes Furniture; bedding, mattress, mattress support, cushion, etc Art of stone, plaster, cement, asbestos, mica/sim material Soap, organic surface-active agents, washing preparations, etc Ferrous waste and scrap; remelting scrap ingots of iron or steel Raw hides and skins of bovine or equine animals, not tanned Woven fabrics, <85% synthetic staple fibres, with cotton, =<170g/m2 Coffee; coffee husks and skins; coffee substitutes containing coffee Electrical energy	0.31 0.29 0.19 0.16 0.15 0.09 0.06 0.06 0.05 0.05 0.03 0.03 0.03 0.02 4.65 3.30 0.80 0.36 0.30

TABLE 5A: INTRA-EAC TRADE OF THE MAJOR TWENTY IMPORTS, 2014 (VALUES IN US\$ MILLION)

artner state	Ctry of Origin	HS level	Description of Goods	CIF Values
		2939	Vegetable alkaloids and their salts, ethers, esters and derivatives	0.11
		3306	Preparations for oral or dental hygiene (incl. denture fixative)	0.08
		0710	Vegetables, frozen	0.08
		3304	Beauty, make-up, skin-care (incl. suntan), manicure. preparations	0.07
		2203	Beer made from malt	0.06
		4820	Registers, account books, etc; albums for samples, of paper, paperboard	0.05
		2942	Other organic compounds, nes	0.05
		7326	Other articles of iron or steel	0.04
		6309	Worn clothing and other worn articles	0.04
		8703	Motor cars and other motor vehicles for the transport of persons	0.04
		8705	Special purpose motor vehicles (eg crane, fire-fighting, etc, vehicles)	0.04
		6904	Ceramic building bricks, flooring blocks, support or filler tiles, etc	0.04
		0402	Milk and cream, concentrated or sweetened	0.03
	Tanzania	2 digits		
		09	Coffee, tea, mate and spices	15.68
		63	Other made up textile articles; sets; worn clothing, etc	10.95
		10	Cereals	8.68
		27	Mineral fuels, oils & product of their distillation, etc	6.06
		70	Glass and glassware	4.36
		48	Paper & paperboard; art of paper pulp, paper/paperboard	4.08
		22		3.57
		+	Beverages, spirits and vinegar	+
		89	Ships, boats and floating structures	3.15
		39	Plastics and articles thereof	2.95
		85	Electrical machinery equipment parts thereof; sound recorder ,etc	1.91
		84	Nuclear reactors, boilers, machinery & mechanical appliance; parts	1.59
		23	Residues & waste from the food industries; prepared animal fodder	1.22
		72	Iron and steel	1.15
		34	Soap, organic surface-active agents, washing preparations, etc	1.08
		33	Essential oils & resinoids; perfumery, cosmetic/toilet preparations	1.07
		96	Miscellaneous manufactured articles	0.90
		12	Oil seed, oleaginous fruits; miscellaneous grain, seed, fruit, etc	0.88
		11	Products of the milling industry; malt; starches; insulin; wheat gluten	0.76
		15	Animal/vegetable fats & oils & their cleavage products,etc	0.75
		79	Zinc and articles thereof	0.48
		4 digits		
		0901	Coffee; coffee husks and skins; coffee substitutes containing coffee	15.64
		6304	Other furnishing articles, nes (excl. Of 94.04)	8.86
		1006	Rice	8.62
		7010	Carboys, bottles, flasks Ampoules, etc; stoppers, lids, of glass	4.36
		2710	Petroleum oils, etc, (excl. crude); preparations thereof, nes	4.35
		4819	Cartons, boxes, etc; box files, etc, of paper, paperboard, etc	3.58
		8901	Cruise ships, excursion boats, etc, for transport of people or goods	3.15
		2207	Ethyl alcohol, undenatured of >=80% alcohol, denatured spirits	3.09
		6305	Sacks and bags, used for packing goods	2.08
		2711	Petroleum gases and other gaseous hydrocarbons	1.56
		3923	Articles for the of goods, of plastics; stoppers, etc, of plastics	1.52
		2306	Oil-cake and other solid residues, of vegetable fats	1.21
		8504	Electrical transformers, static converters and inductors	1.05
		7208	Hot-rolled iron or non-alloy steel, >=600mm wide	1.00
		<u> </u>		+
		3402	Non-soap surface-active agents; washing preparations, nes	0.98
		3920	Other plates, of plastics, not reinforced, etc	0.97
		9619	Sanitary towels (pads) and tampons, napkins and napkin liners for babies and similar	0.89
	i .	1202	Ground-nuts, not roasted or otherwise cooked	0.79
		1101	Wheat or meslin flour	0.76

TABLE 5A: INTRA-EAC TRADE OF THE MAJOR TWENTY IMPORTS, 2014 (VALUES IN US\$ MILLION)

Partner state	Ctry of Origin	HS level	Description of Goods	CIF Values
		2208	Undenatured ethyl alcohol of an alcoholic strength <80%; spirits, etc	11.62
Kenya	Uganda	2 digits		10.64
		24	Tobacco and manufactured tobacco substitutes.	9.75
		10	Cereals.	9.59
		04	Dairy produce; birds' eggs; natural honey; edible products of animal origin,nes	
		17	Sugars and sugar confectionery.	
		07	Edible vegetables and certain roots and tubers.	
		09	Coffee, tea, maté and spices.	
		12	Oil seeds and oleaginous fruits; miscellaneous grains, seeds, fruit	
		84	Nuclear reactors, boilers, machinery and mechanical appliances	
		23	Residues and waste from the food industries; prepared animal fodder	
		72	Iron and steel.	
		44	Wood and articles of wood; wood charcoal.	
		48	Paper and paperboard; articles of paper pulp, of paper or of paperboard	
		52	Cotton.	
		15	Animal or vegetable fats and oils and their cleavage products;	
		41	Raw hides and skins (other than fur skins) and leather	
		22	Beverages, spirits and vinegar.	
		30	Pharmaceutical products.	
		08	Edible fruit and nuts; peel of citrus fruit or melons	
		90	Optical, photographic, cinematographic, measuring, etc instruments & apparatus	
		20	Preparations of vegetables, fruit, nuts or other parts of plants	
		4 digits		
		2401	Unmanufactured tobacco; tobacco refuse	
		1701	Cane or beet sugar and chemically pure sucrose, in solid form	
		0402	Milk and cream, concentrated or sweetened	
		1005	Maize(corn)	
		0713	Dried leguminous vegetables, shelled	
		1008	Buckwheat, millet and canary seed and other cereal	
		0902	Теа	
		0401	Milk and cream, not concentrated or sweetened	
		1207	Other oil seeds and oleaginous fruits	
		5203	Cotton, carded or combed	
		4410	Particle board and similar board of wood or other ligneous materials	
		8431	Parts suitable for use with the machinery of 84.25	
	-	2306	Oil-cake and other solid residues, of vegetable fats	
	-	0708	Leguminous vegetables, shelled or unshelled, fresh	
		1512	Sunflower-seed, safflower or cotton-seed oil and their fractions	
		7214	Iron/steel bars and rods, forged, etc (incl. twisted),uncoiled	
	-	4104	Leather of bovine or equine animals, without hair	
		2304	Oil cake from soya bean oil	
		4819	Cartons, boxes, etc; box files, etc, of paper, paper or of paperboard	
	-	0714	Roots and tubers with high starch content, fresh or dried	
	Tanzania	2 digits		
		10	Cereals.	
	-	63	Other made up textile articles; sets; worn clothing	
		48	Paper and paperboard; articles of paper pulp, of paper or of paperboard	
	-	27	Mineral fuels, mineral oils and products of their distillation	
		22	Beverages, spirits and vinegar.	
		07	Edible vegetables and certain roots and tubers.	
		12	Oil seeds and oleaginous fruits; miscellaneous grains, seeds, fruits	

TABLE 5A: INTRA-EAC TRADE OF THE MAJOR TWENTY IMPORTS, 2014 (VALUES IN US\$ MILLION)

tner state	Ctry of Origin	HS level	Description of Goods	CIF Values
		52	Cotton.	4.74
		60	Knitted or crocheted fabrics.	3.92
		11	Products of the milling industry; malt; starches	3.89
		23	Residues and waste from the food industries; prepared animal fodder	3.35
		70	Glass and glassware.	3.11
		73	Articles of iron or steel.	2.66
		03	Fish and crustaceans, molluscs and other aquatic invertebrates	2.60
		85	Electrical machinery and equipment and parts thereof	2.14
		84	Nuclear reactors, boilers, machinery and mechanical appliances	1.87
		33	Essential oils and resinoids; perfumery, cosmetic	1.60
		74	Copper and articles thereof.	1.59
		09	Coffee, tea, maté and spices.	1.32
		44	Wood and articles of wood; wood charcoal.	1.23
		4 digits	Nood and dictions of wood, wood charcoan	1.25
		1005	Maize(corn)	74.89
		4804	Uncoated kraft paper and paperboard, in rolls or sheets	20.18
		6304	Other furnishing articles, nes (excl. of 94.04)	19.74
		6305	Sacks and bags, used for packing goods	7.29
	1	2208	Undenatured ethyl alcohol of an alcoholic strength <80%; spirits, etc	6.35
	1	1006	Rice	5.95
		+		_
		2711	Petroleum gases and other gaseous hydrocarbons	5.26
		1208	Flours and meals of oil seeds or oleaginous fruits	4.28
		6006	Other knitted or crocheted fabrics.	3.91
		1101	Wheat or meslin flour	3.56
		2710	Petroleum oils and oils obtained from bituminous minerals, other than crude; preparation	3.15
		2306	Oil-cake and other solid residues, of vegetable fats	3.13
		0713	Dried leguminous vegetables, shelled	3.12
		7010	Carboys, bottles, flasks ampoules, etc; stopper	3.11
		0703	Onions, shallots, garlic, leeksetc, fresh or chilled	2.65
		2701	Coal; briquettes, ovoids and similar solid fuels manufactured from coal	2.26
		0304	Fish fillets and other fish meat, fresh, chilled or frozen	1.94
		4821	Paper or paperboard labels of all kinds, whether or not printed	1.81
		7320	Springs and leaves for springs, of iron or steel	1.77
		5203	Cotton, carded or combed	1.70
	Rwanda	2 digits		
		41	Raw hides and skins (other than fur skins) and leather	6.17
		09	Coffee, tea, maté and spices.	1.24
		26	Ores, slag and ash.	0.50
		25	Salt; sulphur; earths and stone; plastering material	0.08
		72	Iron and steel.	0.04
		63	Other made up textile articles; sets; worn clothing	0.03
		88	Aircraft, spacecraft, and parts thereof.	0.02
		49	Printed books, newspapers, pictures and other products	0.02
		40	Rubber and articles thereof.	0.01
		86	Railway or tramway locomotives, rolling-stock and	0.01
	1	85	Electrical machinery and equipment and parts there	0.00
		84	Nuclear reactors, boilers, machinery and mechanical	0.00
		69	Ceramic products.	0.00
		33	Essential oils and resinoids; perfumery, cosmetic	
		33	Laseritiai ons and resinous, perfumery, cosmetic	0.00
		+	Eurniture, hodding mattrosses mattross supports suchian ata	0.00
		94	Furniture; bedding, mattresses, mattress supports, cushion, etc Edible fruit and nuts; peel of citrus fruit or melons	0.00

TABLE 5A: INTRA-EAC TRADE OF THE MAJOR TWENTY IMPORTS, 2014 (VALUES IN US\$ MILLION)

Partner state	Ctry of Origin	HS level	Description of Goods	CIF Values
		82	Tools, implements, cutlery, spoons and forks, etc	0.00
		90	Optical, photographic, cinematographic, measuring, instruments and apparatus	0.00
		70	Glass and glassware.	
		4 digits		
		4103	Other raw hides and skins, fresh or preserved, etc	3.98
		4101	Raw hides and skins of bovine or equine animals, not tanned	2.19
		0902	Tea	1.00
		2601	Iron ores and concentrates, including roasted	0.50
		0901	Coffee; coffee husks and skins; coffee substitutes containing coffee	0.24
		2506	Quartz; quartzite	0.08
		7201	Pig iron and spiegeleisen in pigs, blocks or other	0.04
		6309	Worn clothing	0.03
		8803	Parts of goods of 88.01 or 88.02	0.02
		4907	Unused posted, revenue or stamps	0.02
		4011	New pneumatic tyres, of rubber	0.01
		2530	Mineral substances not elsewhere specified or included	0.01
		8609	Containers for transport of one or more modes	0.01
		6911	Tableware, kitchenware, other household articles, of plastics	0.00
		0802	Other nuts, fresh or dried, nes	0.00
		8481	Taps, cocks, valves and similar appliances	0.00
		4707	Waste and scrap of paper or paperboard	0.00
		3304	Beauty, make-up, skin-care (incl. suntan), manicure	0.00
		8517	Electrical apparatus for line telephony or line telegraphy	0.00
		8518	Microphones; loudspeakers; headphones.,etc	0.00
	Burundi	2 digits		
		48	Paper and paperboard; articles of paper pulp, of paper or of paperboard	0.00
		09	Coffee, tea, maté and spices.	0.31
		27	Mineral fuels, mineral oils and products of their distillation;	0.02
		63	Other made up textile articles; sets; worn clothing	0.01
		87	Vehicles other than railway or tramway rolling-stock	0.00
		85	Electrical machinery and equipment and parts thereof	0.00
		12	Oil seeds and oleaginous fruits; miscellaneous grains, seeds, fruits	0.00
		4 digits		
		0902	Теа	0.31
		2710	Petroleum oils and oils obtained from bituminous minerals, other than crude	0.02
		6309	Worn clothing	0.01
		8703	Motor cars and other motor vehicles for the transport of persons	0.00
		8507	Electric accumulators (incl. Separators thereof)	0.00
		1209	Seeds, fruits and spores, of a kind used for sowing	0.00
		8516	Electric water and space heaters, hair-dressing apparatus	0.00
Rwanda	Kenya	2 digits		
		49	Printed books, newspapers, pictures and other products of the printing industry; manuscripts, typescripts and plans	36.02
		72	Iron and steel	15.31
		39	Plastics and articles thereof	9.36
		15	Animal or vegetable fats and oils and their cleavage products; prepared edible fats; animal or vegetable waxes	8.76
		25	Salt; sulphur; earths and stone; plastering materials, lime and cement	8.27
		85	Electrical machinery and equipment and parts thereof;sound recorders and reproducers, television image and sound recorders and reproducers, and parts and accessories of such articles	8.11

TABLE 5A: INTRA-EAC TRADE OF THE MAJOR TWENTY IMPORTS, 2014 (VALUES IN US\$ MILLION)

Partner state	Ctry of Origin	HS level	Description of Goods	CIF Values
		48	Paper and paperboard; articles of paper pulp, of paper or of paperboard	6.43
		30	Pharmaceutical products	6.07
		64	Footwear, gaiters and the like; parts of such articles	5.23
		24	Tobacco and manufactured tobacco substitutes	5.03
		76	Aluminium and articles thereof	4.10
		17	Sugars and sugar confectionery	3.95
		32	Tanning or dyeing extracts; tannins and their derivatives; dyes,pigments,etc colouring matter; paints and varnishes; putty and other mastics; inks	3.38
		22	Beverages, spirits and vinegar	3.14
		73	Articles of iron or steel	3.08
		10	Cereals	3.02
		84	Nuclear reactors, boilers, machinery and mechanical appliances; parts thereof	2.96
		34	Soap, organic surface-active agents, washing preparations, lubricating preparations, artificial waxes, prepared waxes, polishing or scouring preparations, candles and similar articles, modelling pastes,	2.63
		27	Mineral fuels, mineral oils and products of their distillation; bituminous substances; mineral waxes	2.57
		90	Optical, photographic, cinematographic, measuring, checking, precision, medical or surgical instruments and apparatus; parts and accessories thereof	2.11
		4 digits		
		4901	Printed books, brochures, leaflets and similar printed matter, etc	35.12
		7210	Flat-rolled products of iron or non-alloy steel, of a width of 600 mm or more, clad, plated or coated	11.30
		2501	Salt (including table salt and denatured salt) and pure sodium chloride, etc	5.60
		3004	Medicaments (excluding goods of heading 30.02, 30.05 or 30.06) consisting of mixed or unmixed for retail sale	5.36
		2402	Cigars, cheroots, cigarillos and cigarettes, of tobacco or of tobacco substitutes.	5.03
		1511	Palm oil and its fractions, whether or not refined, but not chemically modified.	4.65
		4819	Cartons, boxes, cases, bags and other packing containers, of paper, paperboard, cellulose	4.15
		6402	Other footwear with outer soles and uppers of rubber or plastics.	3.77
		1704	Sugar confectionery (including white chocolate), not containing cocoa.	3.74
		3923	Articles for the conveyance or packing of goods, of plastics; stoppers, lids, caps, etc	2.92
		8528	Reception apparatus for television, whether or not incorporating radio- broadcast receivers	2.57
		1005	Maize (corn).	2.44
		2523	Portland cement, aluminous cement, slag cement, supersulphate cement and similar	2.22
		8544	Insulated (including enamelled or anodised) wire, cable (including co-axial cable)	2.20
		7605	Aluminium wire.	2.18
		2710	Petroleum oils and oils obtained from bituminous minerals, other than crude; preparation	2.15
		7214	Other bars and rods of iron or non-alloy steel, not further worked than forged, hot-roll	1.99
		3924	Tableware, kitchenware, other household articles and toilet articles, of plastics.	1.87
	I .			+
		3917	Tubes, pipes and hoses, and fittings thereof (for example, joints, elbows, flanges), etc	1.72

TABLE 5A: INTRA-EAC TRADE OF THE MAJOR TWENTY IMPORTS, 2014 (VALUES IN US\$ MILLION)

artner state	Ctry of Origin	HS level	Description of Goods	CIF Valu
	Tanzania	2 digits	Fish and an atomic and a substitute of the supervisit in a stable atomic	0.02
		03	Fish and crustaceans, molluscs and other aquatic invertebrates	9.92
		12	Oil seeds and oleaginous fruits; miscellaneous grains, seeds and fruit; industrial or medicinal plants; straw and fodder	8.35
		25	Salt; sulphur; earths and stone; plastering materials, lime and cement	6.90
		27	Mineral fuels, mineral oils and products of their distillation; bituminous	6.68
			substances; mineral waxes	
		31	Fertilizers	5.65
		10	Cereals	4.79
		72	Iron and steel	2.69
		70	Ceramic products	2.39
		19	Preparations of cereals, flour, starch or milk;pastrycooks' products	1.90
		15	Animal or vegetable fats and oils and their cleavage products; prepared edible fats; animal or vegetable waxes	1.76
		22	Beverages, spirits and vinegar	1.66
		63	Other made up textile articles; sets; worn clothing and worn textile articles; rags	1.66
		33	Essential oils and resinoids; perfumery, cosmetic or toilet preparations	1.58
		39	Plastics and articles thereof	1.55
		07	Edible vegetables and certain roots and tubers	1.47
		48	Paper and paperboard; articles of paper pulp,of paper or of paperboard	1.29
		73	Articles of iron or steel	0.88
		36	Explosives; pyrotechnic products; matches; pyrophoric alloys; certain combustible preparations	0.84
		32	Tanning or dyeing extracts; tannins and their derivatives; dyes,pigments and other colouring matter; paints and varnishes; putty and other mastics; inks	0.60
		04	Dairy produce; birds' eggs; natural honey;edible products of animal origin,not elsewhere specified or included	0.56
		4 digits		
		0305	Fish, dried, salted or in brine; smoked fish, whether or not cooked	9.68
		1202	Ground-nuts, not roasted or otherwise cooked, whether or not shelled or broken.	8.31
		2523	Portland cement, aluminous cement, slag cement, supersulphate cement, etc	5.69
		3105	Mineral or chemical fertilisers containing two or three of the fertilising elements	3.83
		2712	Petroleum jelly; paraffin wax, micro-crystalline petroleum wax, slack wax, ozokerite,	2.76
		7010	Carboys, bottles, flasks, jars, pots, phials, ampoules and other containers, of glass,	2.37
		2711	Petroleum gases and other gaseous hydrocarbons.	2.26
		1006	Rice.	2.10
		1905	Bread, pastry, cakes, biscuits and other bakers' wares, whether or not containing cocoa;	1.90
		3104	Mineral or chemical fertilisers, potassic.	1.74
		1512	Sunflower-seed, safflower or cotton-seed oil and fractions thereof, whether or not refined	1.70
		6305	Sacks and bags, of a kind used for the packing of goods.	1.59
		1007	Grain sorghum.	1.50
		7213	Bars and rods, hot-rolled, in irregularly wound coils, of iron or non-alloy steel.	1.34
		2202	Waters, including mineral waters and aerated waters, containing added sugar ,etc	1.32
		1005	Maize (corn).	1.18
		0714	Manioc, arrowroot, salep, Jerusalem artichokes, sweet potatoes and similar roots and tub	1.10
		3304	Beauty or make-up preparations and preparations for the care of the skin	1.07
		7214	Other bars and rods of iron or non-alloy steel, not further worked than forged, hot-roll	1.05
		2713	Petroleum coke, petroleum bitumen and other residues of petroleum oils,etc	1.04
	Uganda	2 digits		
		25	Salt; sulphur; earths and stone; plastering materials, lime and cement	57.78
		15	Animal or vegetable fats and oils and their cleavage products; prepared edible fats; animal or vegetable waxes	55.66
	1	34	Soap, organic surface-active agents, washing preparations, lubricating	15.53

TABLE 5A: INTRA-EAC TRADE OF THE MAJOR TWENTY IMPORTS, 2014 (VALUES IN US\$ MILLION)

irtner state	Ctry of Origin		Description of Goods	CIF Values
		72	Iron and steel	14.02
		17	Sugars and sugar confectionery	9.60
		10	Cereals	8.74
		22	Beverages, spirits and vinegar	6.00
		48	Paper and paperboard; articles of paper pulp,of paper or of paperboard	5.86
		73	Articles of iron or steel	5.55
		39	Plastics and articles thereof	5.51
		03	Fish and crustaceans, molluscs and other aquatic invertebrates	4.39
		07	Edible vegetables and certain roots and tubers	3.89
		32	Tanning or dyeing extracts; tannins and their derivatives; dyes,pigments,etc colouring matter;paints and varnishes; putty and other mastics; inks	3.33
		33	Essential oils and resinoids; perfumery, cosmetic or toilet preparations	3.26
		44	Wood and articles of wood; wood charcoal	3.26
		90	Optical, photographic, cinematographic, measuring, checking, precision, medical or surgical instrumentsand apparatus; parts and accessories thereof	2.50
		08	Edible fruit and nuts; peel of citrus fruit or melons	2.22
		30	Pharmaceutical products	1.69
		84	Nuclear reactors, boilers, machinery and mechanical appliances; parts thereof	1.68
		76	Aluminium and articles thereof	1.56
		4 digits		
		2523	Portland cement, aluminous cement, slag cement, supersulphate cement and similar	56.55
		1516	Animal or vegetable fats and oils and their fractions, partly or wholly hydrogenated	46.07
		3401	Soap; organic surface-active products and preparations for use as soap,etc	13.18
		1701	Cane or beet sugar and chemically pure sucrose, in solid form.	9.41
		1511	Palm oil and its fractions, whether or not refined, but not chemically modified.	8.05
		1005	Maize (corn).	7.31
		7214	Other bars and rods of iron or non-alloy steel, not further worked than forged, hot-roll	5.87
		4819	Cartons, boxes, cases, bags and other packing containers, of paper, paperboard,	4.41
		7306	Other tubes, pipes and hollow profiles (for example, open seam or welded, riveted or similarly closed)	4.31
		7210	Flat-rolled products of iron or non-alloy steel, of a width of 600 mm or more, clad, plated or coated	3.66
		0305	Fish, dried, salted or in brine; smoked fish,	3.64
		3208	Paints and varnishes (including enamels and lacquers) based on synthetic polymers	3.07
		4403	Wood in the rough, whether or not stripped of bark or sapwood, or roughly squared.	2.63
		3923	Articles for the conveyance or packing of goods, of plastics; stoppers, lids, caps,etc	2.45
		9018	Instruments and appliances used in medical, surgical, dental or veterinary sciences	2.33
		3402	Organic surface-active agents (other than soap); surface-active preparations, etc	2.32
		7217	Wire of iron or non-alloy steel.	2.07
		2208	Undenatured ethyl alcohol of an alcoholic strength by volume of less than 80 % vol; spirits	1.91
		3304	Beauty or make-up preparations and preparations for the care of the skin (other than medicinal)	1.77
		2207	Undenatured ethyl alcohol of alcoholic strength by volume of 80 % vol or higher	1.75
	Burundi	2 digit 34	Soap, organic surface-active agents, washing preparations, lubricating preparations, artificial waxes, prepared waxes, polishing or scouring preparations, candles and similar articles, modelling pastes,	1.51
		07	Edible vegetables and certain roots and tubers	0.86
		09	Coffee, tea, mate and spices	0.80
		08	Edible fruit and nuts; peel of citrus fruit or melons	0.72
	1	100	Laible trait and hats, peer of citrus trait of filelons	0.43

TABLE 5A: INTRA-EAC TRADE OF THE MAJOR TWENTY IMPORTS, 2014 (VALUES IN US\$ MILLION)

Partner state	Ctry of Origin	HS level	Description of Goods	CIF Values
		39	Plastics and articles thereof	0.32
		70	Ceramic products	0.27
		73	Articles of iron or steel	0.25
		10	Cereals	0.18
		22	Beverages, spirits and vinegar	0.18
		03	Fish and crustaceans, molluscs and other aquatic invertebrates	0.16
		85	Electrical machinery and equipment and parts thereof;sound recorders and reproducers, television image and sound recorders and reproducers, and parts and accessories of such articles	0.12
		84	Nuclear reactors, boilers, machinery and mechanical appliances; parts thereof	0.11
		52	Cotton	0.09
		28	Inorganic chemicals; organic or inorganic compounds of precious metals, of rareearth metals, of radioactive elements or of isotopes	0.09
		14	Vegetable plaiting materials; vegetable products not elsewhere specified or included	0.07
		41	Raw hides and skins (other than fur skins) and leather	0.06
		11	Products of the milling industry; malt; starches; inulin; wheat gluten	0.06
		23	Residues and waste from the food industries; prepared animal fodder	0.05
		21	Miscellaneous edible preparations	0.04
		4 digit		
		3401	Soap; organic surface-active products and preparations for use as soap	1.51
		0901	Coffee, whether or not roasted or decaffeinated; coffee husks and skins; coffee substitutes containing coffee	0.71
		0714	Manioc, arrowroot, salep, Jerusalem artichokes, sweet potatoes and similar roots	0.47
		0805	Citrus fruit, fresh or dried.	0.31
		7010	Carboys, bottles, flasks, jars, pots, phials, ampoules and other containers	0.27
		7311	Containers for compressed or liquefied gas, of iron or steel.	0.24
		7214	Other bars and rods of iron or non-alloy steel, not further worked than forged, hot-roll	0.20
		2203	Beer made from malt.	0.17
		1001	Wheat and meslin.	0.16
		3925	Builders' ware of plastics, not elsewhere specified or included.	0.15
		7204	Ferrous waste and scrap; remelting scrap ingots of iron or steel.	0.13
		0305	Fish, dried, salted or in brine; smoked fish, whether or not cooked	0.13
		0702	Tomatoes, fresh or chilled.	0.12
		0703	Onions, shallots, garlic, leeks and other alliaceous vegetables, fresh or chilled.	0.11
		3923	Articles for the conveyance or packing of goods, of plastics; stoppers, lids, caps,etc	0.11
		0810	Other fruit, fresh.	0.09
		0708	Leguminous vegetables, shelled or unshelled, fresh or chilled.	0.08
		5208	Woven fabrics of cotton, containing 85 % or more by weight of cotton	0.07
		1404	Vegetable products not elsewhere specified or included.	0.07
		4101	Raw hides and skins of bovine (including buffalo) or equine animals (fresh, or salted)	0.06

TABLE 5A: INTRA-EAC TRADE OF THE MAJOR TWENTY IMPORTS, 2014 (VALUES IN US\$ MILLION)

Partner state Burundi	Ctry of Origin Kenya	HS level 2 digits	Description of Goods	CIF Values
	,	31	Fertilisers	7.92
		27	Mineral fuels, oils & product of their distillation; etc	5.31
		72	Iron and steel	4.33
		73	Articles of iron and steel	2.52
		39	Plastics and articles thereof	1.77
		85	Electrical machinery equipment parts thereof, sound recorder, etc	1.75
		34	Soap, organic surface-active agents, washing preparations, etc	1.46
		30	Pharmaceutical products	1.43
		32	Tanning/dyeing extract; tannins & derivatives; pigments, etc	1.01
		40	Rubber and articles thereof	0.83
		84	Nuclear reactors, boilers, machinery & mechanical appliance, parts	0.77
		48	Paper & paperboard; art of paper pulp, paper/paperboard	0.73
		87	Vehicles other than Railway/Tramway Roll-Stock, Parts & Accessories	0.70
		10	Cereals	0.64
		28	Inorganic chemicals; compounds of precious metals, radioactive elements, etc	0.50
		25	Salt; sulphur; earth & stone; plastering material; lime & cement	0.49
		17	Sugars and sugar confectionery	0.49
		76	Aluminium and articles thereof	0.45
		44		+
		-	Wood and articles of wood; wood charcoal	0.42
		49	Printed books, newspapers, pictures & other products, etc	0.39
		4 digits	Mineral and an incident for till and an artist and an artist and for a filling for till and	7.26
		3105	Mineral or chemical fertilisers containing two or three of the fertilising elements:	7.36
		2710	Petroleum oils and oils obtained from bituminous minerals, other than crude; preparation:	5.14
		7210	Flat-rolled products of iron or non-alloy steel, of a width of 600 mm or more, clad, plated or coated:	2.23
		7306	Other tubes, pipes and hollow profiles (for example, open seam or welded, riveted or similarly closed):	1.93
		3402	Organic surface-active agents (other than soap); surface-active preparations, washing preparations:	1.35
		3004	Medicaments (excluding goods of heading 30.02, 30.05 or 30.06) consisting of mixed or unmixed:	1.30
		7208	Flat-rolled products of iron or non-alloy steel, of a width of 600 mm or more, hot-roll:	0.68
		4011	New pneumatic tyres, of rubber:	0.67
		7216	Angles, shapes and sections of iron or non-alloy steel:	0.65
		1008	Buckwheat, millet and canary seed; other cereals:	0.64
		3923	Articles for the conveyance or packing of goods, of plastics; stoppers, lids, caps,etc	0.60
		3209	Paints and varnishes (including enamels and lacquers) based on synthetic polymers,etc:	0.55
		8507	Electric accumulators, including separators thereof, whether or not rectangular:	0.53
		4820	Registers, account books, note books, order books, receipt books, letter pads, memorandums:	0.45
		3917	Tubes, pipes and hoses, and fittings thereof (for example, joints, elbows, flanges):	0.45
		8519	Turntables (record-decks), record-players, cassette-players and other sound reproducing:	0.43
		7308	Structures (excluding prefabricated buildings of heading 94.06) and parts of structures:	0.39
		1704	Sugar confectionery (including white chocolate), not containing cocoa:	0.38
		4411	Fibreboard of wood or other ligneous materials, whether or not bonded with resins or other:	0.38
		1102	Cereal flours other than of wheat or meslin:	0.38

TABLE 5A: INTRA-EAC TRADE OF THE MAJOR TWENTY IMPORTS, 2014 (VALUES IN US\$ MILLION)

tner state	Ctry of Origin	i	Description of Goods	CIF Values
	Rwanda	2 digits	Edible verstables and contain reats and title and	1.26
		07	Edible vegetables and certain roots and tubers	1.36
		25	Salt; sulphur; earth & stone; plastering material; lime & cement	1.17
		84	Nuclear reactors, boilers, machinery & mechanical appliance, parts	1.12
		39	Plastics and articles thereof	1.00
		70	Glass and glassware	0.48
		72	Iron and steel	0.41
		94	Furniture; bedding, mattress, mattress support, cushion ,etc	0.39
		22	Beverages, spirits and vinegar	0.30
		27	Mineral fuels, oils & product of their distillation,etc	0.28
		33	Essential oils & resinoids; perfumery, cosmetic/toilet preparations	0.24
		85	Electrical machinery equipment parts thereof, sound recorder etc	0.23
		04	Dairy products; birds' eggs; natural honey; edible products nes	0.15
		48	Paper & paperboard; art of paper pulp, paper/paperboard	0.14
		10	Cereals	0.11
		87	Vehicles other than railway/tramway roll-stock, parts & accessories	0.10
		69	Ceramic products	0.09
		20	Preparations of vegetable, fruit, nuts or other parts of plants	0.08
		64	Footwear, gaiters and the like, parts of such articles	0.07
		63	Other made up textile articles; sets; worn clothing, etc	0.06
		30	Pharmaceutical products	0.05
		4 digits		
		2523	Portland cement, aluminous cement, slag cement, supersulphate cement, etc	1.15
		0701	Potatoes, fresh or chilled:	1.03
		3923	Articles for the conveyance or packing of goods, of plastics; stoppers, lids,	0.65
			caps,etc	
		7010	Carboys, bottles, flasks, jars, pots, phials, ampoules and other containers,	0.48
		8429	Self-propelled bulldozers, angle dozers, graders, levellers, scrapers, mechanical	0.41
			shovels:	
		8471	Automatic data processing machines and units thereof; magnetic or optical	0.38
			readers	
		2203	Beer made from malt:	0.28
		9404	Mattress supports; articles of bedding and similar furnishing (for example,	0.28
			mattresses)	0.20
		3901	Polymers of ethylene, in primary forms:	0.24
		2710	Petroleum oils and oils obtained from bituminous minerals, other than crude;	0.22
		2,10	preparation	0.22
		0702	· ·	0.21
	1	7214	Other bars and rods of iron or non-alloy steel, not further worked than forged,	0.18
		/217	hot-roll:	0.10
		7217	Wire of iron or non-alloy steel:	0.12
		3304	Beauty or make-up preparations and preparations for the care of the skin (other	0.12
		3301	than medicinal):	0.12
	1	3305	Preparations for use on the hair.	0.11
		1005	Maize (Corn)	0.11
		8466	Parts and accessories suitable for use solely or principally with specified	0.11
		0400	machines	0.03
				1
		0401		0.00
		0401	Milk and cream, not concentrated or containing added sugar or other	0.09
			Milk and cream, not concentrated or containing added sugar or other sweetening matter.	
		0401 2009 9405	Milk and cream, not concentrated or containing added sugar or other	0.09 0.08 0.08

TABLE 5A: INTRA-EAC TRADE OF THE MAJOR TWENTY IMPORTS, 2014 (VALUES IN US\$ MILLION)

Partner state	Ctry of Origin		Description of Goods	CIF Values
	Tanzania	2 digits		
		25	Salt; sulphur; earth & stone; plastering materials; lime & cement	14.30
		10	Cereals	9.08
		27	Mineral fuels, oils & products of their distillation, etc	8.31
		15	Animal/Vegetable fats & oil & their cleavage products etc	4.34
		63	Other made up textile articles; sets; worn clothing, etc	4.10
		70	Glass and glassware	3.01
		31	Fertilisers	2.75
		03	Fish & crustacean, mollusc & other aquatic invertebrates	1.77
		72	Iron and steel	1.73
		12	Oil seeds, oleaginous fruits; miscellaneous grains, seeds, fruit, etc	1.42
		84	Nuclear reactors, boilers, machinery & mechanical appliance, parts	0.75
		48	Paper & paperboard; art of paper pulp, paper/paperboard	0.68
		19	Preparations of cereal, flour, starch/milk; pastrycooks' products,etc	0.53
		33	Essential oils & resinoids; perfumery, cosmetic/toilet Preparations	0.49
		39	Plastics and articles thereof	0.46
		07	Edible vegetables and certain roots and tubers	0.45
		11	Products of the milling industry; malt; starches; Insulin; Wheat Gluten	0.25
		85	Electrical machinery equipment parts thereof, sound recorder, etc	0.23
	-	02	Meat and edible meat offal	0.23
		73	Articles of iron and steel	0.16
			Articles of from and steel	0.16
		4 digits	Double of consent along in our consent also consent and consent about	11 01
		2523	Portland cement, aluminous cement, slag cement, supersulphate cement, etc::	11.91
		2710	Petroleum oils and oils obtained from bituminous minerals, other than crude;	6.51
		1000	preparation:	C 04
		1006	Rice:	6.04
		1518	Animal or vegetable fats and oils and their fractions, boiled, oxidised, dehydrated	3.70
		6304	Other furnishing articles, excluding those of heading 94.04.:	3.40
		7010	Carboys, bottles, flasks, jars, pots, phials, ampoules and other containers,etc	3.01
		1005	Maize (Corn):	2.54
		2501	Salt (including table salt and denatured salt) and pure sodium chloride,	2.28
		3105	Mineral or chemical fertilisers containing two or three of the fertilising elements:	1.94
		0305	Fish, dried, salted or in brine; smoked fish, whether or not cooked	1.72
		2712	Petroleum jelly; paraffin wax, micro-crystalline petroleum wax, slack wax,	1.37
			ozokerite,	
		1202	Ground-nuts, not roasted or otherwise cooked, whether or not shelled or broken.	1.37
		7210	Flat-rolled products of iron or non-alloy steel, of a width of 600 mm or more, clad, plated or coated:	1.13
		3102	Mineral or chemical fertilisers, nitrogenous:	0.78
		6305	Sacks and bags, of a kind used for the packing of goods:	0.68
		7214	Other bars and rods of iron or non-alloy steel, not further worked than forged, hot-roll:	0.54
		1905	Bread, pastry, cakes, biscuits and other bakers' wares, whether or not containing	0.52
		3304	Beauty or make-up preparations and preparations for the care of the skin (other	0.48
			than medicinal):	
		1008	Buckwheat, millet and canary seed; other cereals:	0.45
		8429	Self-propelled bulldozers, angle dozers, graders, levellers, scrapers, mechanical	0.44

TABLE 5A: INTRA-EAC TRADE OF THE MAJOR TWENTY IMPORTS, 2014 (VALUES IN US\$ MILLION)

Partner state	Ctry of Origin		Description of Goods	CIF Values
	Uganda	2 digits	Line and the self-	6.40
		72	Iron and steel	6.48
		15	Animal/Vegetable fats & oil & their cleavage products; etc	3.41
		48	Paper & paperboard; art of paper pulp, paper/paperboard	2.01
		25	Salt; sulphur; earth & stone; plastering material; lime & cement	1.72
		73	Articles of iron and steel	1.59
		24	Tobacco and manufactured tobacco substitutes	1.44
		30	Pharmaceutical products	1.21
		01	Live animals	0.95
		32	Tanning/Dyeing extract; tannins & derivatives; pigments, etc	0.69
		39	Plastics and articles thereof	0.64
		33	Essential oils & resinoids; perfumery, cosmetic/toilet preparations	0.58
		11	Products of the milling industry; malt; starches; insulin; wheat gluten	0.45
		87	Vehicles other than Railway/Tramway roll-stock, parts & accessories	0.39
		04	Dairy products; birds' eggs; natural honey; edible products nes	0.34
		63	Other made up textile articles; sets; worn clothing etc	0.26
		84	Nuclear reactors, boilers, machinery & mechanical appliance, parts	0.24
		44	Wood and articles of wood; wood charcoal	0.23
		34	Soap, organic surface-active agents, washing preparations, etc	0.19
		07	Edible vegetables and certain roots and tubers	0.15
		35	Albuminoidal subs; modified starches; glues; enzymes	0.11
		4 digits	Albuminolaur subs, mounicu starches, glues, enzymes	0.11
		7210	Flat-rolled products of iron or non-alloy steel, of a width of 600 mm or more,	2.68
		7210	clad, plated or coated:	2.00
		1516	Animal or vegetable fats and oils and their fractions, partly or wholly hydrogenated	2.40
		7214	Other bars and rods of iron or non-alloy steel, not further worked than forged, hot-roll:	1.81
		2523	Portland cement, aluminous cement, slag cement, supersulphate cement::	1.68
		4820	Registers, account books, note books, order books, receipt books, letter pads, memorandums:	1.65
		2401	Unmanufactured tobacco; tobacco refuse:	1.34
		7306	Other tubes, pipes and hollow profiles (for example, open seam or welded): riveted or similarly closed)	1.30
		3004	Medicaments (excluding goods of heading 30.02, 30.05 or 30.06) consisting of mixed or unmixed:	1.16
		1511	Palm oil and its fractions, whether or not refined, but not chemically modified:	0.87
		0102	Live bovine animals:	0.85
		7208	Flat-rolled products of iron or non-alloy steel, of a width of 600 mm or more, hot-roll:	0.83
		7216	Angles, shapes and sections of iron or non-alloy steel:	0.52
		3208	Paints and varnishes (including enamels and lacquers) based on synthetic polymers	0.46
		7209	Flat-rolled products of iron or non-alloy steel, of a width of 600 mm or more, cold-roll:	0.42
		3304	Beauty or make-up preparations and preparations for the care of the skin (other than medicinal):	0.39
		0401	Milk and cream, not concentrated nor containing added sugar or other sweetening matter:	0.32
		1102	Cereal flours other than of wheat or meslin:	0.32
		4819	Cartons, boxes, cases, bags and other packing containers, of paper, paperboard, cellulose:	0.32
		3901	Polymers of ethylene, in primary forms:	0.26
		3917	Tubes, pipes and hoses, and fittings thereof (for example, joints, elbows,	0.20
		221/	flanges):	0.22

TABLE 5A: INTRA-EAC TRADE OF THE MAJOR TWENTY IMPORTS, 2014 (VALUES IN US\$ MILLION)

	1	Description of Goods	CIF Values
Kenya	1 -		424.40
			124.49
	-		51.12
			42.90
	1		41.27
			32.57
			31.93
	†		30.26
			28.88
	<u> </u>		27.35
	1		20.96
			14.73
	 		14.17
			14.08
	49		13.32
	94		12.56
	27	·	12.50
	83		11.38
	02	Meat and edible meat offal	10.40
	48	Paper & paperboard; art of paper pulp, paper/paperboard	10.10
	04	Dairy products; birds' eggs; natural honey; edible products nes	9.60
	4 digits		
	2839	Silicates; commercial alkali metal silicates	114.43
	3004	Medicaments of mixed or unmixed products, for retail sale	37.99
	8802	Other aircraft (eg helicopters, aeroplanes); spacecraft, etc	30.48
	3401	Soap; organic surface-active products in bars, etc; paper with Soap,etc	26.53
	3923	Articles for conveyance or packing of goods, of plastics	22.39
	8431	Parts suitable for use with the machinery Of 84.25 To 84.30	20.66
	2523	Portland cement, aluminous cement, persulphate cement, etc	17.04
	3402	Non-soap surface-active agents; washing preparations in powder, liquid, etc	14.50
	1517	Margarine; edible preparations of animal or vegetable fats or oils, nes	13.83
	1704	Sugar confectionery (incl. white chocolate), not containing cocoa	13.81
	8716	Trailers and semi-trailers; other vehicles, not mechanically propelled	12.39
	8507	Electric accumulators (incl. separators thereof)	11.56
	2710	Petroleum oils and oils obtained from bituminous minerals, other than crude	11.01
	8309	Stoppers, caps and lids, capsules for bottles of base metal	9.90
	2501		9.75
			9.11
			8.76
			8.62
	9406		8.44
			8.11
Uganda	1		
- Gamara		Wood and articles of wood: wood charcoal	13.63
			4.21
			3.79
	30	Pharmaceutical products	3.54
	15	Animal/Vegetable fats & oil & their cleavage products; etc	2.43
l .		TARRELIANT ACCUMENT TO A COLOR OF CONTROL OF	2.70
	-		2.40
	85	Electrical machinery equipment parts thereof; sound recorder, etc	2.40
	85 24	Electrical machinery equipment parts thereof; sound recorder, etc Tobacco and manufactured tobacco substitutes	2.38
	85 24 34	Electrical machinery equipment parts thereof; sound recorder, etc Tobacco and manufactured tobacco substitutes Soap, organic surface-active agents, washing preparations, etc	2.38 1.99
	85 24	Electrical machinery equipment parts thereof; sound recorder, etc Tobacco and manufactured tobacco substitutes	2.38
		28 84 34 30 39 88 87 15 25 85 73 76 17 49 94 27 83 02 48 04 4 digits 2839 3004 8802 3401 3923 8431 2523 3402 1517 1704 8716 8507 2710 8309 2501 0401 8479 7615 9406 1511 Uganda 2 digits	2 digits

TABLE 5A: INTRA-EAC TRADE OF THE MAJOR TWENTY IMPORTS, 2014 (VALUES IN US\$ MILLION)

Ctry of Origin	HS level	Description of Goods	CIF Value
	22	Beverages, spirits and vinegar	1.35
	12	Oil seeds and oleaginous fruits; miscellaneous grain, seed, fruit, etc	1.33
	48	Paper & paperboard; art of paper pulp, paper/paperboard	1.20
	10	Cereals	1.12
	04	Dairy products; birds' eggs; natural honey; edible products nes	1.07
	07	Edible vegetables and certain roots and tubers	1.05
	33	Essential oils & resinoids; perfumery, cosmetic/toilet preparations	0.78
	39	Plastics and articles thereof	0.57
	27	Mineral fuels, oils & product of their distillation; etc	0.49
	73	Articles of iron and steel	0.24
	4 digits		48.22
	4404	Hoopwood; split poles; piles, etc; wooden sticks, etc; chipwood	8.72
	4403	Wood in the rough or roughly squared	4.91
	3004	Medicaments of mixed or unmixed products, for retail sale	3.48
	2401	Unmanufactured tobacco; tobacco refuse	2.38
 +	8704	Motor vehicles for the transport of goods	2.22
 +	3401	Soap; organic surface-active products in bars, etc; paper with soap,etc	1.85
	8429	Self-propelled bulldozers, angle dozers, graders, levellers, etc	1.35
	8703	Motor cars and other motor vehicles for the transport of persons	1.33
 +	1	Rolled iron or non-alloy steel, >=600mm wide, clad, plated or coated	1.32
 1	7210 8459		
 +	+	Machine-tools for drilling, boring, milling by removing metal	1.26
	2201	Waters, (incl. mineral waters and aerated waters); ice and snow	1.18
 +	9015	Surveying, hydrographic, oceanographic instruments/appliances, nes	1.15
 1	1511	Palm oil and its fractions whether or not refined not chemically modified	1.02
	8517	Electrical apparatus for line telephony or line telegraphy	0.92
 -	4821	Paper or paperboard labels of all kinds, whether or not printed	0.92
	1515	Other fixed vegetable fats and oils (incl. jojoba oil) and fractions	0.83
 ļ	0713	Dried leguminous vegetables, shelled	0.79
 	1008	Buckwheat, millet and canary seed and other cereals, nes	0.73
 	1201	Soya beans	0.67
	0402	Milk and cream, concentrated or sweetened	0.62
Burundi	2 digits		
	20	Miscellaneous chemical products	
	38		0.28
	22	Beverages, spirits and vinegar	0.28 0.17
	+	Beverages, spirits and vinegar Vehicles other than railway/tramway roll-stock, parts & accessories	
	22	Beverages, spirits and vinegar	0.17
	22 87	Beverages, spirits and vinegar Vehicles other than railway/tramway roll-stock, parts & accessories	0.17 0.07
	22 87 39	Beverages, spirits and vinegar Vehicles other than railway/tramway roll-stock, parts & accessories Plastics and articles thereof	0.17 0.07 0.03
	22 87 39 72	Beverages, spirits and vinegar Vehicles other than railway/tramway roll-stock, parts & accessories Plastics and articles thereof Iron and steel	0.17 0.07 0.03 0.02
	22 87 39 72 83	Beverages, spirits and vinegar Vehicles other than railway/tramway roll-stock, parts & accessories Plastics and articles thereof Iron and steel Miscellaneous articles of base metal	0.17 0.07 0.03 0.02 0.00
	22 87 39 72 83 85	Beverages, spirits and vinegar Vehicles other than railway/tramway roll-stock, parts & accessories Plastics and articles thereof Iron and steel Miscellaneous articles of base metal Electrical machinery equipment parts thereof; sound recorder, etc	0.17 0.07 0.03 0.02 0.00 0.00
	22 87 39 72 83 85 09	Beverages, spirits and vinegar Vehicles other than railway/tramway roll-stock, parts & accessories Plastics and articles thereof Iron and steel Miscellaneous articles of base metal Electrical machinery equipment parts thereof; sound recorder, etc Coffee, tea, mate and spices	0.17 0.07 0.03 0.02 0.00 0.00
	22 87 39 72 83 85 09 94	Beverages, spirits and vinegar Vehicles other than railway/tramway roll-stock, parts & accessories Plastics and articles thereof Iron and steel Miscellaneous articles of base metal Electrical machinery equipment parts thereof; sound recorder, etc Coffee, tea, mate and spices Furniture; bedding, mattress, mattress support, cushion, etc	0.17 0.07 0.03 0.02 0.00 0.00 0.00
	22 87 39 72 83 85 09 94 62	Beverages, spirits and vinegar Vehicles other than railway/tramway roll-stock, parts & accessories Plastics and articles thereof Iron and steel Miscellaneous articles of base metal Electrical machinery equipment parts thereof; sound recorder, etc Coffee, tea, mate and spices Furniture; bedding, mattress, mattress support, cushion, etc Art of apparel & clothing access, not knitted/crocheted	0.17 0.07 0.03 0.02 0.00 0.00 0.00 0.00
	22 87 39 72 83 85 09 94 62 49	Beverages, spirits and vinegar Vehicles other than railway/tramway roll-stock, parts & accessories Plastics and articles thereof Iron and steel Miscellaneous articles of base metal Electrical machinery equipment parts thereof; sound recorder, etc Coffee, tea, mate and spices Furniture; bedding, mattress, mattress support, cushion, etc Art of apparel & clothing access, not knitted/crocheted Printed books, newspapers, pictures & other products, etc	0.17 0.07 0.03 0.02 0.00 0.00 0.00 0.00 0.00 0.00
	22 87 39 72 83 85 09 94 62 49 25	Beverages, spirits and vinegar Vehicles other than railway/tramway roll-stock, parts & accessories Plastics and articles thereof Iron and steel Miscellaneous articles of base metal Electrical machinery equipment parts thereof; sound recorder, etc Coffee, tea, mate and spices Furniture; bedding, mattress, mattress support, cushion, etc Art of apparel & clothing access, not knitted/crocheted Printed books, newspapers, pictures & other products, etc Salt; sulphur; earth & stone; plastering material; lime & cement	0.17 0.07 0.03 0.02 0.00 0.00 0.00 0.00 0.00 0.00 0.00 0.00 0.00
	22 87 39 72 83 85 09 94 62 49 25 10	Beverages, spirits and vinegar Vehicles other than railway/tramway roll-stock, parts & accessories Plastics and articles thereof Iron and steel Miscellaneous articles of base metal Electrical machinery equipment parts thereof; sound recorder, etc Coffee, tea, mate and spices Furniture; bedding, mattress, mattress support, cushion, etc Art of apparel & clothing access, not knitted/crocheted Printed books, newspapers, pictures & other products, etc Salt; sulphur; earth & stone; plastering material; lime & cement Cereals Pharmaceutical products	0.17 0.07 0.03 0.02 0.00 0.00 0.00 0.00 0.00 0.00 0.00
	22 87 39 72 83 85 09 94 62 49 25 10	Beverages, spirits and vinegar Vehicles other than railway/tramway roll-stock, parts & accessories Plastics and articles thereof Iron and steel Miscellaneous articles of base metal Electrical machinery equipment parts thereof; sound recorder, etc Coffee, tea, mate and spices Furniture; bedding, mattress, mattress support, cushion, etc Art of apparel & clothing access, not knitted/crocheted Printed books, newspapers, pictures & other products, etc Salt; sulphur; earth & stone; plastering material; lime & cement Cereals Pharmaceutical products Aluminium and articles thereof Optical, photographic, cinematography, measuring, checking, precision, etc	0.17 0.07 0.03 0.02 0.00 0.00 0.00 0.00 0.00 0.00 0.00 0.00 0.00
	22 87 39 72 83 85 09 94 62 49 25 10 30 76	Beverages, spirits and vinegar Vehicles other than railway/tramway roll-stock, parts & accessories Plastics and articles thereof Iron and steel Miscellaneous articles of base metal Electrical machinery equipment parts thereof; sound recorder, etc Coffee, tea, mate and spices Furniture; bedding, mattress, mattress support, cushion, etc Art of apparel & clothing access, not knitted/crocheted Printed books, newspapers, pictures & other products, etc Salt; sulphur; earth & stone; plastering material; lime & cement Cereals Pharmaceutical products Aluminium and articles thereof Optical, photographic, cinematography, measuring, checking, precision, etc instruments and apparatus	0.17 0.07 0.03 0.02 0.00 0.00 0.00 0.00 0.00 0.00 0.00 0.00 -
	22 87 39 72 83 85 09 94 62 49 25 10 30 76 90	Beverages, spirits and vinegar Vehicles other than railway/tramway roll-stock, parts & accessories Plastics and articles thereof Iron and steel Miscellaneous articles of base metal Electrical machinery equipment parts thereof; sound recorder, etc Coffee, tea, mate and spices Furniture; bedding, mattress, mattress support, cushion, etc Art of apparel & clothing access, not knitted/crocheted Printed books, newspapers, pictures & other products, etc Salt; sulphur; earth & stone; plastering material; lime & cement Cereals Pharmaceutical products Aluminium and articles thereof Optical, photographic, cinematography, measuring, checking, precision, etc instruments and apparatus Miscellaneous manufactured articles	0.17 0.07 0.03 0.02 0.00 0.00 0.00 0.00 0.00 0.00 0.00 0.00 0.00 0.00
	22 87 39 72 83 85 09 94 62 49 25 10 30 76	Beverages, spirits and vinegar Vehicles other than railway/tramway roll-stock, parts & accessories Plastics and articles thereof Iron and steel Miscellaneous articles of base metal Electrical machinery equipment parts thereof; sound recorder, etc Coffee, tea, mate and spices Furniture; bedding, mattress, mattress support, cushion, etc Art of apparel & clothing access, not knitted/crocheted Printed books, newspapers, pictures & other products, etc Salt; sulphur; earth & stone; plastering material; lime & cement Cereals Pharmaceutical products Aluminium and articles thereof Optical, photographic, cinematography, measuring, checking, precision, etc instruments and apparatus	0.17 0.07 0.03 0.02 0.00 0.00 0.00 0.00 0.00 0.00 0.00 0.00 0.00

TABLE 5A: INTRA-EAC TRADE OF THE MAJOR TWENTY IMPORTS, 2014 (VALUES IN US\$ MILLION)

3824 Prepared binders for foundry mould or cores 0.28	Partner state	Ctry of Origin	HS level	Description of Goods	CIF Values
3824 Prepared binders for foundry mould or cores 0.28					
2033 Beer made from malt 8703 Motor cars and other motor vehicles for the transport of persons 0.03 3915 Waste, parings and scrap, of plastics 0.03 8704 Motor vehicles for the transport of goods 0.02 7224 Other alloy steel in primary forms; semi-products thereof 0.02 8711 Motoroxycles (incl. mopeds) and cycles fitted with an auxiliary motor 0.01 8707 Bodies (incl. cabs) for the motorwhicles of 87.01 to 87.05 0.01 8708 Parts and accessories of the motorwhicles of 87.01 to 87.05 0.01 8805 Fittings for loose-leaf binders or files, letter clips of base metal 0.00 8805 Fittings for loose-leaf binders or files, letter clips of base metal 0.00 0.00 0.00 0.00 0.00 0.00 0.00 0.00 0.00 0.00 0.00 0.00 0.00 0.00 0.00 0.00 0.00 0.00 0.00 0.00 0.00 0.00 0.00 0.00 0.00 0.00 0.00 0.00 0.00 0.00 0.00 0.00 0.00 0.00 0.00 0.00 0.00 0.00 0.00 0.00 0.00 0.00 0.00 0.00 0.00 0.00 0.00 0.00 0.00 0.00 0.00 0.00 0.00 0.00 0.00 0.00 0.00 0.00 0.00 0.00 0.00 0.00 0.00 0.00 0.00 0.00 0.00 0.00 0.00 0.00 0.00 0.00 0.00 0.00 0.00 0.00 0.00 0.00 0.00 0.00 0.00 0.00 0.00 0.00 0.00 0.00 0.00 0.00 0.00 0.00 0.00 0.00 0.00 0.00 0.00 0.00 0.00 0.00 0.00 0.00 0.00 0.00 0.00 0.00 0.00 0.00 0.00 0.00 0.00 0.00 0.00 0.00 0.00 0.00 0.00 0.00 0.00 0.00 0.00 0.00 0.00 0.00 0.00 0.00 0.00 0.00 0.00 0.00 0.00 0.00 0.00 0.00 0.00 0.00 0.00 0.00 0.00 0.00 0.00 0.00 0.00 0.00 0.00 0.00 0.00 0.00 0.00 0.00 0.00 0.00 0.00 0.00 0.00 0.00 0.00 0.00 0.00 0.00 0.00 0.00 0.00 0.00 0.00 0.00 0.00 0.00 0.00 0.00 0.00 0.00 0.00 0.00 0.00 0.00 0.00 0.00 0.00 0.00 0.00 0.00 0.00 0.00 0.00 0.00 0.00 0.00 0.00 0.00 0.00 0.00 0.00 0.00 0.00			1 -	Prepared binders for foundry mould or cores	0.28
8703 Motor cars and other motor vehicles for the transport of persons 3915 Waste, parings and scrap, of plastics 0.03 8704 Motor vehicles for the transport of goods 0.02 7224 Other alloy steel in primary forms; semi-products thereof 0.02 8711 Motorcycles (incl. cabs) for the motor vehicles of 87.01 to 87.05 0.01 8708 Parts and accessories of the motor vehicles of 87.01 to 87.05 0.01 8708 Parts and accessories of the motor vehicles of 87.01 to 87.05 0.00 88305 Ethings for loose leaf binders or files, letter clips of base metal 0.00 8517 Electrical apparatus for line telephony or line telegraphy 0.00 0.01 0.02 0.01 0.01 0.01 0.01 0.01 0.01 0.01 0.01 0.01 0.01 0.01 0.01 0.01 0.01 0.01 0.01 0.01 0.01 0.01 0.01 0.01 0.01 0.01 0.01 0.01 0.01 0.01 0.01 0.01 0.01 0.01 0.01 0.01 0.01 0.01 0.01 0.01 0.01 0.01 0.01 0.01 0.01 0.01 0.01 0.01 0.01 0.01 0.01 0.01 0.01 0.01 0.01 0.01 0.01 0.01 0.01 0.01 0.01 0.01 0.01 0.01 0.01 0.01 0.01 0.01 0.01 0.01 0.01 0.01 0.01 0.01 0.01 0.01 0.01 0.01 0.01 0.01 0.01 0.01 0.01 0.01 0.01 0.01 0.01 0.01 0.01 0.01 0.01 0.01 0.01 0.01 0.01 0.01 0.01 0.01 0.01 0.01 0.01 0.01 0.01 0.01 0.01 0.01 0.01 0.01 0.01 0.01 0.01 0.01 0.01 0.01 0.01 0.01 0.01 0.01 0.01 0.01 0.01 0.01 0.01 0.01 0.01 0.01 0.01 0.01 0.01 0.01 0.01 0.01 0.01 0.01 0.01 0.01 0.01 0.01 0.01 0.01 0.01 0.01 0.01 0.01 0.01 0.01 0.01 0.01 0.01 0.01 0.01 0.01 0.01 0.01 0.01 0.01 0.01 0.01 0.01 0.01 0.01 0.01 0.01 0.01 0.01 0.01 0.01 0.01 0.01 0.01 0.01 0.01 0.01 0.01 0.01 0.01 0.01 0.01 0.01 0.01 0.01 0.01 0.01 0.01 0.01 0.01 0.01 0.01 0.01 0.01 0.01 0.01 0.01 0.01 0.01 0.01 0.01 0.01 0.01 0.01 0.01 0.01 0.01 0.01 0.01 0.01 0.01 0.01 0.01 0.01 0.01 0.01 0.01 0.01 0.01 0.01 0.01 0.01 0.01 0.01 0.01 0.01 0.01 0.01 0.01 0.01 0.01 0.01 0.01 0.01 0.01 0.01 0.01 0.01 0.01 0.01 0.01 0.01 0			1		0.17
8704 Motor vehicles for the transport of goods 8704 Motor vehicles for the transport of goods 8704 Motor vehicles for the transport of goods 8711 Motorcycles (Incl. mopeds) and cycles fitted with an auxiliary motor 9707 Bodies (Incl. cabs) for the motor vehicles of 87.01 to 87.05 9708 Parts and accessories of the motor vehicles of 87.01 to 87.05 9708 Parts and accessories of the motor vehicles of 87.01 to 87.05 9709 Parts and accessories of the motor vehicles of 87.01 to 87.05 9709 Parts and accessories of the motor vehicles of 87.01 to 87.05 9709 Parts and accessories of the motor vehicles of 87.01 to 87.05 9709 Parts and parts for incered period provided period pe			<u> </u>		1
8704 Motor vehicles for the transport of goods 7224 Other alloy steel in primary forms; semi-products thereof 0.02 8711 Motorcycles (Incl. mopeds) and cycles fitted with an auxiliary motor 0.01 8707 Sociales (Incl. cabs) for the motor-whicles of 87.01 to 87.05 0.01 8708 8708 Parts and accessories of the motor vehicles of 87.01 to 87.05 0.00 8305 Fittings for loose-leaf binders or files, letter clips of base metal 0.00 0.00 0.001 Coffee; coffee fluxishs and skins; coffee substitutes containing coffee 0.00 0.001 Coffee; coffee fluxishs and skins; coffee substitutes containing coffee 0.00 0.001 Coffee; coffee fluxishs and skins; coffee substitutes containing coffee 0.00 0.001 0.001 0.001 0.001 0.001 0.001 0.001 0.001 0.001 0.001 0.001 0.001 0.001 0.001 0.001 0.001 0.001 0.001 0.001 0.001 0.001 0.001 0.001 0.001 0.001 0.001 0.001 0.001 0.001 0.001 0.001 0.001 0.001 0.001 0.001 0.001 0.001 0.001 0.001 0.001 0.001 0.001 0.001 0.001 0.001 0.001 0.001 0.001 0.001 0.001 0.001 0.001 0.001 0.001 0.001 0.001 0.001 0.001 0.001 0.001 0.001 0.001 0.001 0.001 0.001 0.001 0.001 0.001 0.001 0.001 0.001 0.001 0.001 0.001 0.001 0.001 0.001 0.001 0.001 0.001 0.001 0.001 0.001 0.001 0.001 0.001 0.001 0.001 0.001 0.001 0.001 0.001 0.001 0.001 0.001 0.001 0.001 0.001 0.001 0.001 0.001 0.001 0.001 0.001 0.001 0.001 0.001 0.001 0.001 0.001 0.001 0.001 0.001 0.001 0.001 0.001 0.001 0.001 0.001 0.001 0.001 0.001 0.001 0.001 0.001 0.001 0.001 0.001 0.001 0.001 0.001 0.001 0.001 0.001 0.001 0.001 0.001 0.001 0.001 0.001 0.001 0.001 0.001 0.001 0.001 0.001 0.001 0.001 0.001 0.001 0.001 0.001 0.001 0.001 0.001 0.001 0.001 0.001 0.001 0.001 0.001 0.001 0.001 0.001					
7224 Other alloy steel in primary forms; semi-products thereof 0.02					+
8711 Motorcycles (incl. mopeds) and cycles fitted with an auxiliary motor 8707 Bodies (incl. cabs) for the motorvehicles of 87.01 to 87.05 8708 Parts and accessories of the motor vehicles of 87.01 to 87.05 8305 Fittings for loose-leaf binders or files, letter clips of base metal 0.00 8517 Electrical apparatus for line telephony or line telegraphy 0.00 9901 Coffee; coffee husks and skins; coffee substitutes containing offee 0.00 9403 Other furniture and parts thereof 0.00 4901 Printed books, brochures, leaflets and similar printed matter 0.00 4901 Printed books, brochures, leaflets and similar printed matter 0.00 2505 Natural sands of all linds, (excl. metal-bearing sands of Chapter 26) 0.00 2512 Electrical lighting/signalling equipment, etc, for cycles/motor vehicles 0.00 1007 Grain sorghum 0.00 3002 Human blood; animal blood; antimal blood; antisera, etc; vaccines, toxins, etc 0.00 1007 Tractors (excl. tractors of 87.09) 1511 Palm oil and its fractions whether or not refined not chemically modified 8.11 8wanda 2 digits 44 Wood and articles of wood; wood charcoal 2.57 85 Electrical machinery equipment parts thereof; sound recorder, etc 0.32 87 Vehicles other than railway/tramway roll-stock, parts & accessories 0.16 84 Nuclear reactors, bollers, machinery & mechanical appliance; parts 0.07 0 disas and glassware 0.07 0 disas and glassware 1 oo, implement, cutlery, spoon & fork, of base metal, etc 0.01 2 beverages, spirits and vinegar 1 oo, implement, cutlery, spoon & fork, of base metal, etc 0.01 2 beverages, spirits and vinegar 1 oo, implement, cutlery, spoon & fork, of base metal, etc 0.00 1 Natural/cultured pearls, precious stones & metals, coin, etc 1 oo, implement, cutlery, spoon & fork, of base metal, etc 0.01 2 beverages, spirits and vinegar 1 noraginic chemicals; compounds of precious metals, radioactive elements, etc 0.00 1 Natural/cultured pearls, precious stones & metals, coin, etc 0.00 1 Natural/cultured pearls, precious stones & metals, coin, etc			 		+
8707 Bodies (incl. cabs) for the motorvehicles of 87.01 to 87.05 0.01 8708 Parts and accessories of the motor vehicles of 87.01 to 87.05 0.00 8305 Fittings for loose-leaf binders or files, letter cilps of base metal 0.00 8517 Electrical apparatus for line telephony or line telegraphy 0.00 0901 Coffee; coffee huss and skins; coffee substitutes containing coffee 0.00 9403 Other furniture and parts thereof 0.00 14901 Printed books, brochures, leaflets and similar printed matter 0.00 14901 Printed books, brochures, leaflets and similar printed matter 0.00 1500 Natural sands of all kinds, (excl. metal-bearing sands of Chapter 26) 0.00 1511 Electrical lighting/signalling equipment, etc, for cycles/motor vehicles 0.00 1512 Electrical lighting/signalling equipment, etc, for cycles/motor vehicles 0.00 1513 Tractors (excl. tractors of 87.09) - 1 1511 Palm oil and its fractions whether or not refined not chemically modified 8.11 1514 Wood and articles of wood; wood charcoal 2.57 1515 Electrical machinery equipment parts thereof; sound recorder, etc 0.32 1516 Electrical machinery equipment parts thereof; sound recorder, etc 0.32 1517 Vehicles other than railway/tramway roll-stock, parts & accessories 0.16 1518 All Nuclear reactors, boliers, machinery & mechanical appliance; parts 0.07 1519 Optical, photographic, cinematography, measuring, checking, precision, etc instruments 0.03 and apparatus 0.01 152 Beverages, spirits and vinegar 0.01 153 Beverages, spirits and vinegar 0.01 154 Robert of 0.01 Robert of 0.01 155 Salt; sulphur; earth & stone; plastering material; lime & cement 0.00 151 Art of apparel & chemicals; compounds of precious metals, radioactive elements, etc 0.01 152 Salt; sulphur; earth & stone; plastering material; lime & cement 0.00 153 Art of sone, plaster, cement, asbestos, mica/sim material 0.00 154 Art of apparel & clothing access, not knitted/crocheted 0.00 153 Art of apparel & clothing access, not knitted/crocheted 0.00 154 Adol Wood in the rough or roughly squared 0.54 155 Art of apparel & clothing acc					1
8708 Parts and accessories of the motor vehicles of 87.01 to 87.05 8305 Fittings for loose-leaf binders or files, letter clips of base metal 0.00 8517 Electrical apparatus for fine telephony or line telegraphy 0.00 9901 Coffee; coffee husks and skins; coffee substitutes containing coffee 0.00 9403 Other furniture and parts thereof 0.00 8510 Men's or boys' suits, ensembles, jackets, blazers, trousers, etc 0.00 4901 Printed books, brochures, leaflets and similar printed matter 0.00 8512 Electrical lighting/signalling equipment, etc, for cycles/motor vehicles 0.00 8512 Electrical lighting/signalling equipment, etc, for cycles/motor vehicles 0.00 1007 Grain sorghum 0.00 1007 Grain sorghum 0.00 1007 Human blood; annial blood; antisera, etc; vaccines, toxins, etc 0.00 8701 Tractors (excl. tractors of 87.09) - 1 1511 Palm oil and its fractions whether or not refined not chemically modified 8.11 Rwanda 2 digits 44 Wood and articles of wood; wood charcoal 2.57 85 Electrical machinery equipment parts thereof; sound recorder, etc 0.32 87 Vehicles other than railway/tramway roll-stock, parts & accessories 0.16 84 Nuclear reactors, boilers, machinery & mechanical appliance; parts 0.07 90 Optical, photographic, cinematography, measuring, checking, precision, etc instruments and apparatus 1.00 82 Tool, implement, cutlery, spoon & fork, of base metal, etc 0.01 82 Beverages, spirits and vinegar 0.01 83 Inorganic chemicals; compounds of precious metals, radioactive elements, etc 0.01 96 Miscellaneous manufactured matricles in material; lime & cement 0.00 97 Articles of iron and steel 0.00 40 Rubber and articles thereof 0.00 71 Natural/cultured pearls, precious stones & metals, coin, etc 0.00 41 Articles of iron and steel 0.00 42 Articles of iron and steel 0.00 43 Articles of iron and steel 0.00 44 Art of apparel & clothing access, not knitted/crocheted 0.00 44 Art of apparel & clothing access, not knitted/crocheted 0.00 440 Wood in the rough or roughly squared 0.54 450 Mood in the rough or roughl			+		1
8305 Fittings for loose-leaf binders or files, letter clips of base metal 8517 Electrical apparatus for line telephony or line telegraphy 9001 Coffee; orfee husks and skins; coffee substritutes containing coffee 9403 Other furniture and parts thereof 9403 Other furniture and parts thereof 9401 Printed books, brochures, leaflets and similar printed matter 9401 Printed books, brochures, leaflets and similar printed matter 9401 Printed books, brochures, leaflets and similar printed matter 9401 Printed books, brochures, leaflets and similar printed matter 9401 Printed books, brochures, leaflets and similar printed matter 9400 Printed books, brochures, leaflets and similar printed matter 9400 Printed books, brochures, leaflets and similar printed matter 9400 Printed books, brochures, leaflets and similar printed matter 9400 Printed books, brochures, leaflets and similar printed matter 9400 Printed books, brochures, leaflets and similar printed matter 9400 Printed books, brochures, leaflets and similar printed matter 9400 Printed books, brochures, leaflets and similar printed matter 9401 Printed books, brochures, leaflets and similar printed matter 9401 Printed books, brochures, leaflets and similar printed matter 9402 Printed books, brochures, leaflets and similar printed matter 9403 Printed books, brochures, leaflets and similar printed matter. 9503 Printed Books, brochures, leaflets and similar printed matter. 9603 Printed Books, brochures, leaflets, leaflets and similar printed matter. 9704 Printed Books, leaflets, leaf			1		
8517 Electrical apparatus for line telephony or line telegraphy 0.00 0.001 Coffee; coffee husks and skins; coffee substitutes containing coffee 0.00 9403 Other furniture and parts thereof 0.00 4901 Printed books, brochures, leaflets and similar printed matter 0.00 4901 Printed books, brochures, leaflets and similar printed matter 0.00 8512 Electrical lighting/signalling equipment, etc., for cycles/motor vehicles 1007 Grain sorghum 0.00 1007 Grain sorghum 0.00 3002 Human blood; animal blood; antisera, etc; vaccines, toxins, etc 0.00 8701 Tractors (excl. tractors of 87.09) 1511 Palm oil and its fractions whether or not refined not chemically modified 8.11 Rwanda 2 digits 4 Wood and articles of wood; wood charcoal 2 digits 4 Wood and articles of wood; wood charcoal 8 Electrical machinery equipment parts thereof; sound recorder, etc 0.32 8 Electrical machinery equipment parts thereof; sound recorder, etc 0.32 8 Vehicles other than railway/tramway roll-stock, parts & accessories 0.16 8 Al Nuclear reactors, boilers, machinery & mechanical appliance; parts 0.07 0 Optical, photographic, cinematography, measuring, checking, precision, etc instruments and apparatus 7 Glass and glassware 0.01 8 2 Tool, implement, cutlery, spoon & fork, of base metal, etc 0.01 2 8 Beverages, spirits and vinegar 0.01 1 Natural/cultured pearls, precious stones & metals, radioactive elements, etc 0.01 2 7 Inon and steel 4 Articles of ine and steel 0.00 4 Rubber and articles thereof 0.00 17 Natural/cultured pearls, precious stones & metals, coin, etc 0.00 17 Articles of inon and steel 0.00 18 Art of spone, plaster, cement, asbestos, mica/sim material 0.00 19 Plastics and articles thereof 0.00 10 Art of apparel & clothing access, not knitted/crocheted 10 Art of apparel & clothing access, knitted or crocheted 10 Art of apparel & clothing access, knitted or crocheted			<u> </u>		1
O901 Coffee; coffee husks and skins; coffee substitutes containing coffee O.00					
9403 Other furniture and parts thereof 6203 Men's or boys' suits, ensembles, jackets, blazers, trousers, etc 9401 Printed books, brochures, leaflets and similar printed matter 9,000 1007 Printed books, brochures, leaflets and similar printed matter 9,000 1007 Establishing, signalling equipment, etc, for cycles/motor vehicles 1007 Grain sorghum 9,000 Human blood; animal blood; antisera, etc; vaccines, toxins, etc 9,000 Human blood; animal blood; antisera, etc; vaccines, toxins, etc 10,000 Human blood; animal blood; antisera, etc; vaccines, toxins, etc 10,000 Human blood; animal blood; antisera, etc; vaccines, toxins, etc 10,000 Human blood; animal blood; antisera, etc; vaccines, toxins, etc 10,000 Human blood; animal blood; antisera, etc; vaccines, toxins, etc 10,000 Human blood; animal blood; antisera, etc; vaccines, toxins, etc 10,000 Human blood; animal blood; antisera, etc; vaccines, toxins, etc 10,000 Human blood; animal blood; antisera, etc; vaccines, toxins, etc 10,000 Human blood; animal blood; antisera, etc; vaccines, toxins, etc 10,000 Human blood; animal blood; antisera, etc; vaccines, toxins, etc 10,000 Human blood; animal blood; antisera, etc; vaccines, toxins, etc 10,000 Human blood; animal blood; antisera, etc; vaccines, toxins, etc 10,010 Human blood; animal blood; antisera, etc; vaccines, toxins, etc 10,011 Human blood; animal blood; antisera, etc; vaccines, toxins, etc 10,011 Human blood; animal blood; antisera, etc; vaccines, toxins, etc 10,012 Human blood; animal blood; antisera, etc; vaccines, toxins, etc 10,012 Human blood; animal blood; antisera, etc; vaccines, toxins, etc 10,013 Human blood; animal blood; antisera, etc; vaccines, toxins, etc 10,014 Human blood; animal blood; antisera, etc; vaccines, toxins, etc 10,015 Human blood; animal blood; antisera, etc; vaccines, toxins, etc; vaccines, etc; vaccines, etc; vaccines, toxins, etc 10,016 Human blood; animal blood; antisera, etc; vaccines, toxins, etc; vaccines, etc; vaccines, etc; vaccines, etc; vaccines, etc; vaccines, etc; vaccines, e			ł		+
6203 Men's or boys' suits, ensembles, jackets, blazers, trousers,etc 0.00			+	<u> </u>	1
4901 Printed books, brochures, leaflets and similar printed matter 2505 Natural sands of all kinds, (excl. metal-bearing sands of Chapter 26) 0.00 8512 Electrical lighting/signalling equipment, etc, for cycles/motor vehicles 0.00 1007 Grain sorghum 0.00 8701 Tractors (excl. tractors of 87.09) 1511 Palm oil and its fractions whether or not refined not chemically modified 8.11 Rwanda 2 digits 44 Wood and articles of wood; wood charcoal 85 Electrical machinery equipment parts thereof; sound recorder, etc 0.32 87 Vehicles other than railway/tramway roll-stock, parts & accessories 0.16 84 Nuclear reactors, boilers, machinery & mechanical appliance; parts 0.07 90 Optical, photographic, cinematography, measuring, checking, precision, etc instruments and apparatus 70 Glass and glassware 70 Glass and glassware 10.01 22 Beverages, spirits and vinegar 28 Inorganic chemicals; compounds of precious metals, radioactive elements, etc 0.01 22 Beverages, spirits and vinegar 0.01 23 Inorganic chemicals; compounds of precious metals, radioactive elements, etc 0.01 71 Natural/cultured pearls, precious stones & metals, coin, etc 0.00 71 Natural/cultured pearls, precious stones & metals, coin, etc 0.00 40 Rubber and articles thereof 0.00 42 Articles of leather; saddlery/harness; travel goods, etc 0.00 42 Articles of iron and steel 44 Articles of iron and steel 45 Art of stone, plaster, cement, asbestos, mica/sim material 0.00 46 Art of apparel & clothing access, not knitted/crocheted 0.00 44 Art of apparel & clothing access, knitted or crocheted 4404 Hoopwood; split poles; piles, etc; wooden sticks, etc; chipwood 440 4404 Hoopwood; split poles; piles, etc; wooden sticks, etc; chipwood 0.54 8501 Electrical apparatus for line telephony or line telegraphy 0.65 0.66 0.67 0.69 0.69 0.60 0.61 0.66 0.60 0.66 0.67 0.67 0.67 0.67 0.69 0.69 0.69 0.69 0.60			<u> </u>		+
2505 Natural sands of all kinds, (excl. metal-bearing sands of Chapter 26) 0.00 8512 Electrical lighting/signalling equipment, etc, for cycles/motor vehicles 0.00 1007 Grain sorghum 0.00 3002 Human blood; animal blood; antisera, etc; vaccines, toxins, etc 0.00 8701 Tractors (excl. tractors of 87.09) - 1511 Palm oil and its fractions whether or not refined not chemically modified 8.11 Rwanda 2 digits			<u> </u>		1
8512 Electrical lighting/signalling equipment, etc, for cycles/motor vehicles 0.00 1007 Grain sorghum 0.00 3002 Human blood; animal blood; antisera, etc; vaccines, toxins, etc 0.00 8701 Tractors (excl. tractors of 87.09) - 1511 Palm oil and its fractions whether or not refined not chemically modified 8.11 Rwanda 2 digits 2 digits 2 digits 2 digits 2 digits 2 digits 2 digits 2 digits 2 digits 2 digits 2 digits 2 digits 2 digits 2 digits 2 digits 2 digits 2 digits 2 digits 2 digits 2 digits 2 digits 2 digits 2 digits 2 digits 2 digits 2 digits 2 digits 2 digits 2 digits 2 digits 2 digits 2 digits 2 digits 2 digits 2 digits 2 digits 2 digits 2 digits 2 digits 2 digits 2 digits 2 digits 2 digits 2 digits 2 digits 2 digits 2 digits 2 digits 2 digits 2 digits 2 digits 2 digits 2 digits 2 digits 2 digits 2 digits 2 digits 2 digits 2 digits 2 digits 2 digits 2 digits 2 digits 2 digits 2 digits 2 digits 2 digits 2 digits 2 digits 2 digits 2 digits 2 digits 2 digits 2 digits 2 digits 2 digits 2 digits 2 digits 2 digits 2 digits 2 digits 2 digits 2 digits 2 digits 2 digits 2 digits 2 digits 2 digits 2 digits 2 digits 2 digits 2 digits 2 digits 2 digits 2 digits 2 digits 2 digits 2 digits 2 digits 2 digits 2 digits 2 digits 2 digits 2 digits 2 digits 2 digits 2 digits 2 digits 2 digits 2 digits 2 digits 2 digits 2 digits 2 digits 2 digits 2 digits 2 digits 2 digits 2 digits 2 digits 2 digits 2 digits 2 digits 2 digits 2 digits 2 digits 2 digits 2 digits 2 digits 2 digits 2 digits 2 digits 2 digits 2 digits 2 digits 2 digits 2 digits 2 digits 2 digits 2 digits 2 digits 2 digits 2 digits 2 digits 2 digits 2 digits 2 digits 2 digits 2 digits 2 digits 2 digits 2 digits 2 digits 2				•	+
1007 Grain sorghum 0.00 1000 1000 1000 1000 1000 1000 1000 1000 1000 1000 1000 1000 1000 1000 1000 1000 1000 1000 1000 1000 1000 1000 1000 1000 1000 1000 1000 1000 1000 1000 1000 1000 1000 1000 1000 1000 1000 1000 1000 1000 1000 1000 1000 1000 1000 1000 1000 1000 1000 1000 1000 1000 1000 1000 1000 1000 1000 1000 1000 1000 1000 1000 1000 1000 1000 1000 1000 1000 1000 1000 1000 1000 1000 1000 1000 1000 1000 1000 1000 1000 1000 1000 1000 1000 1000 1000 1000 1000 1000 1000 1000 1000 1000 1000 1000 1000 1000 1000 1000 1000 1000 1000 1000 1000 1000 1000 1000 1000 1000 1000 1000 1000 1000 1000 1000 1000 1000 1000 1000 1000 1000 1000 1000 1000 1000 1000 1000 1000 1000 1000 1000 1000 1000 1000 1000 1000 1000 1000 1000 1000 1000 1000 1000 1000 1000 1000 1000 1000 1000 1000 1000 1000 1000 1000 1000 1000 1000 1000 1000 1000 1000 1000 1000 1000 1000 1000 1000 1000 1000 1000 1000 1000 1000 1000 1000 1000 1000 1000 1000 1000 1000 1000 1000 1000 1000 1000 1000 1000 1000 1000 1000 1000 1000 1000 1000 1000 1000 1000 1000 1000 1000 1000 1000 1000 1000 1000 1000 1000 1000 1000 1000 1000 1000 1000 1000 1000 1000 1000 1000 1000 1000 1000 1000 1000 1000 1000 1000 1000 1000 1000 1000 1000 1000 1000 1000 1000 1000 1000 1000 1000 1000 1000 1000 1000 1000 1000 1000 1000 1000 1000 1000 1000 1000 1000 1000 1000 1000 1000 1000 1000 1000 1000 1000 1000 1000 1000 1000 1000 1000 1000 1000 1000 1000 1000 1000 1000 1000 1000 1000 1000 1000 1000 1000 1000 1000 1000 1000 1000			+		+
Human blood; animal blood; antisera, etc; vaccines, toxins, etc 0.00					
Rwanda 2 digits 2 digits 44 Wood and articles of wood; wood charcoal 2.57 85 Electrical machinery equipment parts thereof; sound recorder, etc 0.32 87 Vehicles other than railway/tramway roll-stock, parts & accessories 0.16 0.07 0.07 0.07 0.07 0.07 0.07 0.07 0.07 0.07 0.07 0.07 0.07 0.07 0.07 0.07 0.07 0.07 0.07 0.07 0.07 0.07 0.07 0.07 0.07 0.07 0.07 0.07 0.07 0.07 0.07 0.07 0.07 0.07 0.07 0.07 0.07 0.07 0.07 0.07 0.07 0.07 0.07 0.07 0.07 0.07 0.07 0.07 0.07 0.07 0.07 0.07 0.07 0.07 0.07 0.07 0.07 0.07 0.07 0.07 0.07 0.07 0.07 0.07 0.07 0.07 0.07 0.07 0.07 0.07 0.07 0.07 0.07 0.07 0.07 0.07 0.07 0.07 0.07 0.07 0.07 0.07 0.07 0.07 0.07 0.07 0.07 0.07 0.07 0.07 0.07 0.07 0.07 0.07 0.07 0.07 0.07 0.07 0.07 0.07 0.07 0.07 0.07 0.07 0.07 0.07 0.07 0.07 0.07 0.07 0.07 0.07 0.07 0.07 0.07 0.07 0.07 0.07 0.07 0.07 0.07 0.07 0.07 0.07 0.07 0.07 0.07 0.07 0.07 0.07 0.07 0.07 0.07 0.07 0.07 0.07 0.07 0.07 0.07 0.07 0.07 0.07 0.07 0.07 0.07 0.07 0.07 0.07 0.07 0.07 0.07 0.07 0.07 0.07 0.07 0.07 0.07 0.07 0.07 0.07 0.07 0.07 0.07 0.07 0.07 0.07 0.07 0.07 0.07 0.07 0.07 0.07 0.07 0.07 0.07 0.07 0.07 0.07 0.07 0.07 0.07 0.07 0.07 0.07 0.07 0.07 0.07 0.07 0.07 0.07 0.07 0.07 0.07 0.07 0.07 0.07 0.07 0.07 0.07 0.07 0.07 0.07 0.07 0.07 0.07 0.07 0.07 0.07 0.07 0.07 0.07 0.07 0.07 0.07 0.07 0.07 0.07 0.07 0.07 0.07 0.07 0.07 0.07 0.07 0.07 0.07 0.07 0.07 0.07 0.07 0.07 0.07 0.07 0.07 0.07 0.07 0.07 0.07 0.07 0.07 0.07 0.07 0.07 0.07 0.07 0.07 0.07 0.07 0.07 0.07 0.07 0.07 0.07 0.07 0.07 0.07 0.07 0.07					
Rwanda 2 digits Wood and articles of wood; wood charcoal 2.57					0.00
Rwanda 2 digits			 		Q 11
44 Wood and articles of wood; wood charcoal 85 Electrical machinery equipment parts thereof; sound recorder, etc. 87 Vehicles other than railway/tramway roll-stock, parts & accessories 88 Nuclear reactors, boilers, machinery & mechanical appliance; parts 90 Optical, photographic, cinematography, measuring, checking, precision, etc instruments and apparatus 70 Glass and glassware 82 Tool, implement, cutlery, spoon & fork, of base metal, etc. 91 Optical, photographic, cinematography, measuring, checking, precision, etc instruments and apparatus 92 Beverages, spirits and vinegar 93 Inorganic chemicals; compounds of precious metals, radioactive elements, etc. 94 Inorganic chemicals; compounds of precious metals, radioactive elements, etc. 95 Salt; sulphur; earth & stone; plastering material; lime & cement. 96 Miscellaneous manufactured articles. 90 Optical vine and articles are the stone; precious stones & metals, coin, etc. 96 Rubber and articles thereof. 97 Iron and steel. 98 Articles of leather; saddleny/harness; travel goods, etc. 99 Optical vine and steel. 90 Articles of iron and steel. 90 Articles of iron and steel. 90 Art of apparel & clothing access, not knitted/crocheted. 90 Art of apparel & clothing access, not knitted/crocheted. 99 Art of apparel & clothing access, not knitted/crocheted. 90 Art of apparel & clothing access, not knitted/crocheted. 90 Art of apparel & clothing access, not knitted/crocheted. 90 Art of apparel & clothing access, not knitted/crocheted. 90 Art of apparel & clothing access, not knitted/crocheted. 90 Art of apparel & clothing access, not knitted/crocheted. 90 Art of apparel & clothing access, not knitted/crocheted. 90 Art of apparel & clothing access, not knitted/crocheted. 90 Art of apparel & clothing access, not knitted/crocheted. 90 Art of apparel & clothing access, not knitted/crocheted. 90 Art of apparel & clothing access, not knitted/crocheted. 90 Articles of the transport of goods. 90 Articles for the transport of goods. 90 Articles for		Pwanda		Paint oil and its fractions whether of not refined not chemically modified	0.11
85 Electrical machinery equipment parts thereof; sound recorder, etc 0.32 87 Vehicles other than railway/tramway roll-stock, parts & accessories 0.16 84 Nuclear reactors, boilers, machinery & mechanical appliance; parts 0.07 90 Optical, photographic, cinematography, measuring, checking, precision, etc instruments and apparatus 0.03 81 Tool, implement, cutlery, spoon & fork, of base metal, etc 0.01 82 Beverages, spirits and vinegar 0.01 83 Inorganic chemicals; compounds of precious metals, radioactive elements, etc 0.01 84 Inorganic chemicals; compounds of precious metals, radioactive elements, etc 0.01 85 Salt; sulphur, earth & stone; plastering material; lime & cement 0.00 86 Miscellaneous manufactured articles 0.00 87 Natural/cultured pearls, precious stones & metals, coin, etc 0.00 87 Natural/cultured pearls, precious stones & metals, coin, etc 0.00 80 To 1 Iron and steel 0.00 81 Articles of leather; saddlery/harness; travel goods, etc 0.00 82 Articles of iron and steel 0.00 83 Articles of iron and steel 0.00 84 Art of stone, plaster, cement, asbestos, mica/sim material 0.00 85 Art of apparel & clothing access, not knitted/crocheted 0.00 86 Art of apparel & clothing access, knitted or crocheted 0.00 87 Articles of iron and steel 0.00 88 Art of apparel & clothing access, knitted or crocheted 0.00 89 Plastics and articles thereof 0.00 80 Art of apparel & clothing access, knitted or crocheted 0.00 80 Art of apparel & clothing access, knitted or crocheted 0.00 81 Electrical apparatus for line telephony or line telegraphy 0.16 81 Electrical apparatus for line telephony or line telegraphy 0.16 81 Electrical apparatus for line telephony or line telegraphy 0.16		itwanua	1	Wood and articles of wood; wood charcoal	2 57
87 Vehicles other than railway/tramway roll-stock, parts & accessories 84 Nuclear reactors, boilers, machinery & mechanical appliance; parts 90 Optical, photographic, cinematography, measuring, checking, precision, etc instruments and apparatus 70 Glass and glassware 82 Tool, implement, cutlery, spoon & fork, of base metal, etc 82 Beverages, spirits and vinegar 90 Optical, implement, cutlery, spoon & fork, of base metal, etc 91 Inorganic chemicals; compounds of precious metals, radioactive elements, etc 92 Salt, sulphur, earth & stone; plastering material; lime & cement 93 Miscellaneous manufactured articles 94 Natural/cultured pearls, precious stones & metals, coin, etc 95 Natural/cultured pearls, precious stones & metals, coin, etc 96 Rubber and articles thereof 97 Iron and steel 98 Articles of leather; saddlery/harness; travel goods, etc 99 Articles of iron and steel 90 Articles of iron and steel 90 Articles of iron and steel 90 Art of stone, plaster, cement, asbestos, mica/sim material 90 Optical plastics and articles thereof 90 Optical plastics and articles thereof 91 Art of apparel & clothing access, not knitted/crocheted 92 Art of apparel & clothing access, knitted or crocheted 93 Plastics and articles thereof 94 Adol Hoopwood; split poles; piles, etc; wooden sticks, etc; chipwood 95 Atol Popwood; split poles; piles, etc; wooden sticks, etc; chipwood 96 Atol Room vehicles for the transport of goods 96 Atol Popwood; video recording or reproducing apparatus			<u> </u>		
84 Nuclear reactors, boilers, machinery & mechanical appliance; parts 90 Optical, photographic, cinematography, measuring, checking, precision, etc instruments and apparatus 70 Glass and glassware 10.01 82 Tool, implement, cutlery, spoon & fork, of base metal, etc 10.01 82 Beverages, spirits and vinegar 10.01 28 Inorganic chemicals; compounds of precious metals, radioactive elements, etc 10.01 25 Salt; sulphur; earth & stone; plastering material; lime & cement 10.00 96 Miscellaneous manufactured articles 10.00 71 Natural/cultured pearls, precious stones & metals, coin, etc 10.00 40 Rubber and articles thereof 10.00 72 Iron and steel 10.00 41 Articles of leather; saddlery/harness; travel goods, etc 10.00 73 Articles of iron and steel 10.00 68 Art of stone, plaster, cement, asbestos, mica/sim material 10.00 69 Art of apparel & clothing access, not knitted/crocheted 10.00 40 Articles of vicine access, not knitted/crocheted 10.00 40 Art of apparel & clothing access, knitted or crocheted 10.00 40 Articles of iron and steel 10.00 10 Articles of iron in the rough or roughly squared 10 Articles of iron in the rough or roughly squared 10 Articles of the rough or roughly squared 10 Articles of the rough or roughly squared 10 Articles of the transport of goods			+		+
90 Optical, photographic, cinematography, measuring, checking, precision, etc instruments and apparatus 70 Glass and glassware 82 Tool, implement, cutlery, spoon & fork, of base metal, etc 83 Horganic chemicals; compounds of precious metals, radioactive elements, etc 84 Inorganic chemicals; compounds of precious metals, radioactive elements, etc 85 Inorganic chemicals; compounds of precious metals, radioactive elements, etc 86 Inorganic chemicals; compounds of precious metals, radioactive elements, etc 87 Inorganic chemicals; compounds of precious metals, radioactive elements, etc 88 Inorganic chemicals; compounds of precious metals, radioactive elements, etc 89 Miscellaneous manufactured articles 90 Miscellaneous manufactured articles 90 Miscellaneous manufactured articles 90 Noto 91 Natural/cultured pearls, precious stones & metals, coin, etc 90 Noto 90 Rubber and articles thereof 90 Noto 90 Articles of leather; saddlery/harness; travel goods, etc 90 Noto 90 Articles of iron and steel 90 Noto 90 Art of stone, plaster, cement, asbestos, mica/sim material 90 Noto 91 Plastics and articles thereof 90 Noto 91 Art of apparel & clothing access, not knitted/crocheted 90 Noto 91 Art of apparel & clothing access, not knitted/crocheted 90 Art of apparel & clothing access, knitted or crocheted 90 Art of apparel & clothing access, knitted or crocheted 90 Art of apparel & clothing access, knitted or crocheted 90 Art of apparel & clothing access, knitted or crocheted 90 Art of apparel & clothing access, knitted or crocheted 90 Art of apparel & clothing access, knitted or crocheted 90 Art of apparel & clothing access, knitted or crocheted 90 Art of apparel & clothing access, knitted or crocheted 90 Art of apparel & clothing access, knitted or crocheted 90 Art of apparel & clothing access, knitted or crocheted 90 Art of apparel & clothing access, knitted or crocheted 90 Articles of inchemicals and articles and			 		
and apparatus 70 Glass and glassware 70 Glass and glassware 82 Tool, implement, cutlery, spoon & fork, of base metal, etc 90.01 22 Beverages, spirits and vinegar 90.01 28 Inorganic chemicals; compounds of precious metals, radioactive elements, etc 90.01 25 Salts, sulphur; earth & stone; plastering material; lime & cement 90.00 91 Miscellaneous manufactured articles 92 Ono 73 Natural/cultured pearls, precious stones & metals, coin, etc 93 Rubber and articles thereof 94 Rubber and articles thereof 95 Iron and steel 96 Ono 77 Iron and steel 97 Ono 98 Articles of leather; saddlery/harness; travel goods, etc 98 Ono 99 Plastics and articles thereof 99 Ono 90 Ono 91 Art of stone, plaster, cement, asbestos, mica/sim material 90 Ono 91 Plastics and articles thereof 90 Ono 91 Plastics and articles thereof 90 Ono 92 Art of apparel & clothing access, not knitted/crocheted 90 Ono 91 Addigits 92 And Hoopwood; split poles; piles, etc; wooden sticks, etc; chipwood 95 Aland 96 And Motor vehicles for the transport of goods 96 Ono 97 Ono 98 B521 Video recording or reproducing apparatus			-		
70 Glass and glassware 0.01 82 Tool, implement, cutlery, spoon & fork, of base metal, etc 0.01 22 Beverages, spirits and vinegar 0.01 28 Inorganic chemicals; compounds of precious metals, radioactive elements, etc 0.01 25 Salt; sulphur; earth & stone; plastering material; lime & cement 0.00 96 Miscellaneous manufactured articles 0.00 71 Natural/cultured pearls, precious stones & metals, coin, etc 0.00 40 Rubber and articles thereof 0.00 72 Iron and steel 0.00 42 Articles of leather; saddlery/harness; travel goods, etc 0.00 43 Articles of iron and steel 0.00 64 Art of stone, plaster, cement, asbestos, mica/sim material 0.00 65 Art of stone, plaster, cement, asbestos, mica/sim material 0.00 66 Art of apparel & clothing access, not knitted/crocheted 0.00 61 Art of apparel & clothing access, knitted or crocheted 0.00 400 41 Hoopwood; split poles; piles, etc; wooden sticks, etc; chipwood 2.03 4403 Wood in the rough or roughly squared 0.54 8517 Electrical apparatus for line telephony or line telegraphy 0.16 8704 Motor vehicles for the transport of goods 0.09 8521 Video recording or reproducing apparatus			30		0.03
82 Tool, implement, cutlery, spoon & fork, of base metal, etc 0.01 22 Beverages, spirits and vinegar 0.01 28 Inorganic chemicals; compounds of precious metals, radioactive elements, etc 0.01 25 Salt; sulphur; earth & stone; plastering material; lime & cement 0.00 96 Miscellaneous manufactured articles 0.00 71 Natural/cultured pearls, precious stones & metals, coin, etc 0.00 40 Rubber and articles thereof 0.00 72 Iron and steel 0.00 41 Articles of leather; saddlery/harness; travel goods, etc 0.00 42 Articles of iron and steel 0.00 68 Art of stone, plaster, cement, asbestos, mica/sim material 0.00 69 Art of apparel & clothing access, not knitted/crocheted 0.00 60 Art of apparel & clothing access, not knitted/crocheted 0.00 61 Art of apparel & clothing access, knitted or crocheted 0.00 4digits 4404 Hoopwood; split poles; piles, etc; wooden sticks, etc; chipwood 2.03 4403 Wood in the rough or roughly squared 0.54 8517 Electrical apparatus for line telephony or line telegraphy 0.16 8704 Motor vehicles for the transport of goods 0.09 8521 Video recording or reproducing apparatus 0.04			70		0.01
22 Beverages, spirits and vinegar 0.01 28 Inorganic chemicals; compounds of precious metals, radioactive elements, etc 0.01 25 Salt; sulphur; earth & stone; plastering material; lime & cement 0.00 96 Miscellaneous manufactured articles 0.00 71 Natural/cultured pearls, precious stones & metals, coin, etc 0.00 40 Rubber and articles thereof 0.00 72 Iron and steel 0.00 42 Articles of leather; saddlery/harness; travel goods, etc 0.00 73 Articles of iron and steel 0.00 68 Art of stone, plaster, cement, asbestos, mica/sim material 0.00 69 Art of apparel & clothing access, not knitted/crocheted 0.00 60 Art of apparel & clothing access, knitted or crocheted 0.00 4 digits 4404 Hoopwood; split poles; piles, etc; wooden sticks, etc; chipwood 2.03 4403 Wood in the rough or roughly squared 0.54 8517 Electrical apparatus for line telephony or line telegraphy 0.16 8704 Motor vehicles for the transport of goods 0.09 8521 Video recording or reproducing apparatus			+		+
28 Inorganic chemicals; compounds of precious metals, radioactive elements, etc 25 Salt; sulphur; earth & stone; plastering material; lime & cement 0.00 96 Miscellaneous manufactured articles 0.00 71 Natural/cultured pearls, precious stones & metals, coin, etc 0.00 40 Rubber and articles thereof 0.00 72 Iron and steel 0.00 42 Articles of leather; saddlery/harness; travel goods, etc 0.00 73 Articles of iron and steel 0.00 68 Art of stone, plaster, cement, asbestos, mica/sim material 0.00 39 Plastics and articles thereof 0.00 62 Art of apparel & clothing access, not knitted/crocheted 0.00 61 Art of apparel & clothing access, knitted or crocheted 0.00 4 digits 4404 Hoopwood; split poles; piles, etc; wooden sticks, etc; chipwood 450 461 Electrical apparatus for line telephony or line telegraphy 0.16 8704 Motor vehicles for the transport of goods 0.00 8521 Video recording or reproducing apparatus			<u> </u>		+
25 Salt; sulphur; earth & stone; plastering material; lime & cement 96 Miscellaneous manufactured articles 71 Natural/cultured pearls, precious stones & metals, coin, etc 40 Rubber and articles thereof 72 Iron and steel 90.00 42 Articles of leather; saddlery/harness; travel goods, etc 73 Articles of iron and steel 90.00 68 Art of stone, plaster, cement, asbestos, mica/sim material 90.00 91 Plastics and articles thereof 90.00 62 Art of apparel & clothing access, not knitted/crocheted 90.00 61 Art of apparel & clothing access, knitted or crocheted 90.00 4 digits 4404 Hoopwood; split poles; piles, etc; wooden sticks, etc; chipwood 4403 Wood in the rough or roughly squared 8517 Electrical apparatus for line telephony or line telegraphy 90.04 8521 Video recording or reproducing apparatus			-		
96 Miscellaneous manufactured articles 0.00 71 Natural/cultured pearls, precious stones & metals, coin, etc 0.00 40 Rubber and articles thereof 0.00 72 Iron and steel 0.00 42 Articles of leather; saddlery/harness; travel goods, etc 0.00 73 Articles of iron and steel 0.00 68 Art of stone, plaster, cement, asbestos, mica/sim material 0.00 39 Plastics and articles thereof 0.00 62 Art of apparel & clothing access, not knitted/crocheted 0.00 61 Art of apparel & clothing access, knitted or crocheted 0.00 4 digits 0.00 4 digits 0.00 4403 Wood in the rough or roughly squared 0.54 8517 Electrical apparatus for line telephony or line telegraphy 0.16 8704 Motor vehicles for the transport of goods 0.09 8521 Video recording or reproducing apparatus 0.004					
71 Natural/cultured pearls, precious stones & metals, coin, etc 0.00 40 Rubber and articles thereof 0.00 71 Iron and steel 0.00 42 Articles of leather; saddlery/harness; travel goods, etc 0.00 43 Articles of iron and steel 0.00 68 Art of stone, plaster, cement, asbestos, mica/sim material 0.00 39 Plastics and articles thereof 0.00 62 Art of apparel & clothing access, not knitted/crocheted 0.00 63 Art of apparel & clothing access, knitted or crocheted 0.00 64 Art of apparel & clothing access, knitted or crocheted 0.00 4 digits 4040 405 Hoopwood; split poles; piles, etc; wooden sticks, etc; chipwood 2.03 4403 Wood in the rough or roughly squared 0.54 8517 Electrical apparatus for line telephony or line telegraphy 0.16 8704 Motor vehicles for the transport of goods 0.09 8521 Video recording or reproducing apparatus					
40 Rubber and articles thereof 0.00 72 Iron and steel 0.00 42 Articles of leather; saddlery/harness; travel goods, etc 0.00 73 Articles of iron and steel 0.00 68 Art of stone, plaster, cement, asbestos, mica/sim material 0.00 39 Plastics and articles thereof 0.00 62 Art of apparel & clothing access, not knitted/crocheted 0.00 61 Art of apparel & clothing access, knitted or crocheted 0.00 4 digits 0.00 4 digits 0.00 4403 Wood in the rough or roughly squared 0.54 8517 Electrical apparatus for line telephony or line telegraphy 0.16 8704 Motor vehicles for the transport of goods 0.09 8521 Video recording or reproducing apparatus 0.04			<u> </u>		
72 Iron and steel 0.00 42 Articles of leather; saddlery/harness; travel goods, etc 0.00 73 Articles of iron and steel 0.00 68 Art of stone, plaster, cement, asbestos, mica/sim material 0.00 39 Plastics and articles thereof 0.00 62 Art of apparel & clothing access, not knitted/crocheted 0.00 61 Art of apparel & clothing access, knitted or crocheted 0.00 4 digits 4404 Hoopwood; split poles; piles, etc; wooden sticks, etc; chipwood 2.03 4403 Wood in the rough or roughly squared 0.54 8517 Electrical apparatus for line telephony or line telegraphy 0.16 8704 Motor vehicles for the transport of goods 0.09 8521 Video recording or reproducing apparatus 0.04			†		+
42 Articles of leather; saddlery/harness; travel goods, etc 73 Articles of iron and steel 0.00 68 Art of stone, plaster, cement, asbestos, mica/sim material 0.00 39 Plastics and articles thereof 0.00 62 Art of apparel & clothing access, not knitted/crocheted 0.00 61 Art of apparel & clothing access, knitted or crocheted 0.00 4 digits 4404 Hoopwood; split poles; piles, etc; wooden sticks, etc; chipwood 4403 Wood in the rough or roughly squared 0.54 8517 Electrical apparatus for line telephony or line telegraphy 0.16 8704 Motor vehicles for the transport of goods 0.04			+		
73 Articles of iron and steel 0.00 68 Art of stone, plaster, cement, asbestos, mica/sim material 0.00 39 Plastics and articles thereof 0.00 62 Art of apparel & clothing access, not knitted/crocheted 0.00 61 Art of apparel & clothing access, knitted or crocheted 0.00 4 digits 0.00 4 40404 Hoopwood; split poles; piles, etc; wooden sticks, etc; chipwood 2.03 4403 Wood in the rough or roughly squared 0.54 8517 Electrical apparatus for line telephony or line telegraphy 0.16 8704 Motor vehicles for the transport of goods 0.09 8521 Video recording or reproducing apparatus			1		1
68 Art of stone, plaster, cement, asbestos, mica/sim material 0.00 39 Plastics and articles thereof 0.00 62 Art of apparel & clothing access, not knitted/crocheted 0.00 61 Art of apparel & clothing access, knitted or crocheted 0.00 4 digits 0.00 4 403 Wood in the rough or roughly squared 0.54 8517 Electrical apparatus for line telephony or line telegraphy 0.16 8704 Motor vehicles for the transport of goods 0.09 8521 Video recording or reproducing apparatus 0.04					+
39 Plastics and articles thereof 0.00 62 Art of apparel & clothing access, not knitted/crocheted 0.00 61 Art of apparel & clothing access, knitted or crocheted 0.00 4 digits 0.00 4404 Hoopwood; split poles; piles, etc; wooden sticks, etc; chipwood 2.03 4403 Wood in the rough or roughly squared 0.54 8517 Electrical apparatus for line telephony or line telegraphy 0.16 8704 Motor vehicles for the transport of goods 0.09 8521 Video recording or reproducing apparatus 0.04			 		+
62 Art of apparel & clothing access, not knitted/crocheted 0.00 61 Art of apparel & clothing access, knitted or crocheted 0.00 4 digits 4404 Hoopwood; split poles; piles, etc; wooden sticks, etc; chipwood 2.03 4403 Wood in the rough or roughly squared 0.54 8517 Electrical apparatus for line telephony or line telegraphy 0.16 8704 Motor vehicles for the transport of goods 0.09 8521 Video recording or reproducing apparatus 0.04			1		
61 Art of apparel & clothing access, knitted or crocheted 0.00 4 digits 4404 Hoopwood; split poles; piles, etc; wooden sticks, etc; chipwood 2.03 4403 Wood in the rough or roughly squared 0.54 8517 Electrical apparatus for line telephony or line telegraphy 0.16 8704 Motor vehicles for the transport of goods 0.09 8521 Video recording or reproducing apparatus 0.04					+
4 digits 4404 Hoopwood; split poles; piles, etc; wooden sticks, etc; chipwood 2.03 4403 Wood in the rough or roughly squared 0.54 8517 Electrical apparatus for line telephony or line telegraphy 0.16 8704 Motor vehicles for the transport of goods 0.09 8521 Video recording or reproducing apparatus 0.04			1		+
4404 Hoopwood; split poles; piles, etc; wooden sticks, etc; chipwood 2.03 4403 Wood in the rough or roughly squared 0.54 8517 Electrical apparatus for line telephony or line telegraphy 0.16 8704 Motor vehicles for the transport of goods 0.09 8521 Video recording or reproducing apparatus 0.04				The Strapparet & doctring access, Military of Goothetea	5.55
4403 Wood in the rough or roughly squared 0.54 8517 Electrical apparatus for line telephony or line telegraphy 0.16 8704 Motor vehicles for the transport of goods 0.09 8521 Video recording or reproducing apparatus 0.04			i	Hoopwood: split poles; piles, etc; wooden sticks, etc; chinwood	2.03
8517 Electrical apparatus for line telephony or line telegraphy 0.16 8704 Motor vehicles for the transport of goods 0.09 8521 Video recording or reproducing apparatus 0.04			<u> </u>		1
8704 Motor vehicles for the transport of goods 0.09 8521 Video recording or reproducing apparatus 0.04			1		+
8521 Video recording or reproducing apparatus 0.04					
			 		1
0.05					+
9022 Apparatus based on x-rays or on alpha, beta or gamma radiation, etc 0.03			 		1

TABLE 5A: INTRA-EAC TRADE OF THE MAJOR TWENTY IMPORTS, 2014 (VALUES IN US\$ MILLION)

Partner state	Ctry of Origin	HS level	Description of Goods	CIF Values
		4 digits		
		8430	Earth moving machinery, nes; pile-drivers/extractors; snow-ploughs	0.02
		8716	Trailers and semi-trailers; other vehicles, not mechanically propelled	0.02
		8542	Electronic integrated circuits and micro assemblies	0.02
		8528	Television receivers (incl. video monitors and video projectors)	0.02
		8518	Microphones; loudspeakers; headphones; electric amplifiers	0.02
		8538	Parts suitable for use with the apparatus of 85.35, 85.36 or 85.37	0.02
		8435	Presses, crushers, etc, for making wine, cider, fruit juices, etc	0.01
		7001	Cullet and other waste of glass	0.01
		8205	Hand tools, nes; blow lamps; vices, clamps, etc; anvils, etc	0.01
		8536	Electrical apparatus for switching electrical circuits, =<1000v	0.01
		2203	Beer made from malt	0.01
		8507	Electric accumulators (incl. separators thereof)	0.01
		8701	Tractors (excl. tractors of 87.09)	0.01



TABLE 5B: INTRA-EAC TRADE OF THE MAJOR TWENTY IMPORTS, 2015 (VALUES IN US\$ MILLION)

Partner state	Ctry of Origin		Description of Goods	CIF Values
Jganda	Burundi	2 digits		
		72	Iron and steel	1.71
		41	Raw hides and skins (other than fur skins) and leather	1.00
		09	Coffee, tea, mate and spices	0.39
		84	Nuclear reactors, boilers, machinery & mechanical appliance; parts	0.18
		85	Electrical machinery equipment parts thereof; sound recorder, etc	0.04
		48	Paper & paperboard; art of paper pulp, paper/paperboard	0.01
		90	Optical, photographic, cinematography, measuring, checking, precision, etc	0.01
			instruments and apparatus	
		39	Plastics and articles thereof	0.01
		87	Vehicles other than railway/tramway roll-stock, parts & accessories	0.01
		96	Miscellaneous manufactured articles	0.00
		29	Organic chemicals	0.00
		95	Toys, games & sports requisites; parts & access thereof	0.00
		73	Articles of iron or steel	0.00
		69	Ceramic products	0.00
		40	Rubber and articles thereof	0.00
		28	Inorganic chemicals; compounds of precious metals, radioactive elements, etc	0.00
		06	Live tree & other plant; bulb, root; cut flowers, etc	0.00
		64	Footwear, gaiters and the like; parts of such articles	0.00
		47	Pulp of wood/of other fibrous cellulosic material; waste, etc	0.00
		05	Products of animal origin, nes or included.	0.00
		4 digits		
		7204	Ferrous waste and scrap; remelting scrap ingots of iron or steel	1.29
		4101	Raw hides and skins of bovine or equine animals, not tanned	0.99
		7214	Iron/steel bars and rods, forged, etc (incl. twisted), uncoiled	0.42
		0901	Coffee; coffee husks and skins; coffee substitutes containing coffee	0.39
		8479	Machines and mechanical appliances, having individual functions, nes	0.08
		8437	Machines for cleaning seed; milling machinery	0.08
		8517	Electrical apparatus for line telephony or line telegraphy	0.04
		4103	Other raw hides and skins, fresh or preserved, not tanned, nes	0.02
		9015	Surveying, hydrographic, oceanographic Instruments/appliances, nes	0.01
		4819	Cartons, boxes, etc; box files, etc, of paper, paperboard, etc	0.01
		8422	Dish washing machines; machinery for cleaning. filling.etc	0.01
		3915	Waste, parings and scrap, of plastics	0.01
		8703	Motor cars and other motor vehicles for the transport of persons	0.01
		9601	Worked ivory, bone, tortoise-shell And articles thereof	0.00
		8716	Trailers and semi-trailers; other vehicles, not mechanically propelled	0.00
		3920	Other plates, of plastics, not reinforced, etc	0.00
		2915	Saturated acyclic monocarboxylic acids and their derivatives	0.00
		4813	Cigarette paper	0.00
		8431	Parts suitable for use with the machinery of 84.25 to 84.30	0.00
		8516	Electric water and space heaters, hair-dressing apparatus, irons, etc	0.00
	Kenya	2 digits		
		25	Salt; sulphur; earth & stone; plastering material; lime & cement	71.78
		72	Iron and steel	53.25
		27	Mineral fuels, oils & product of their distillation, etc	45.62
		39	Plastics and articles thereof	41.53
		22	Beverages, spirits and vinegar	41.36
		30	Pharmaceutical products	22.65
		87	Vehicles other than railway/tramway roll-stock, parts & accessories	21.51
		34	Soap, organic surface-active agents, washing preparations, etc	19.04
		17	Sugars and sugar confectionery	17.26
		48	Paper & paperboard; art of paper pulp, paper/paperboard	15.10

TABLE 5B: INTRA-EAC TRADE OF THE MAJOR TWENTY IMPORTS, 2015 (VALUES IN US\$ MILLION)

Partner state Uganda	Ctry of Origin Burundi	HS level 2 digits	Description of Goods	CIF Values
-0		21	Miscellaneous edible preparations	14.18
		73	Articles of iron or steel	13.13
		28	Inorganic chemicals; compounds of precious metals, radioactive elements, etc	12.67
		15	Animal/vegetable fats & oils & their cleavage products, etc	11.33
		49	Printed books, newspapers, pictures & other products, etc	10.22
		24	Tobacco and manufactured tobacco substitutes	9.11
		85	Electrical machinery equipment parts thereof; sound recorder, etc	8.90
		38	Miscellaneous chemical products	8.74
		84	Nuclear reactors, boilers, machinery & mechanical appliance; parts	8.69
		64	Footwear, gaiters and the like; parts of such articles	8.66
		4 digits		
		2523	Portland cement, aluminous cement, persulphate cement, etc	39.28
		7210	Rolled iron or non-alloy steel, >=600mm wide, clad, plated or coated	36.14
		2710	Petroleum oils, etc, (excl. Crude); preparations thereof, nes	35.87
		2501	Salt and pure sodium chloride; sea water	27.68
		3923	Articles for the of goods, of plastics; stoppers, etc, of plastics	22.97
		3004	Medicaments of mixed or unmixed products, for retail sale	20.68
		1704	Sugar confectionery (incl. White chocolate), not containing cocoa	16.67
		2203	Beer made from malt	13.63
		2207	Ethyl alcohol, undenatured of >=80% alcohol, denatured spirits	13.51
		3402	Non-soap surface-active agents; washing preparations, nes	9.92
		2202	Waters (incl. Mineral and aerated), with added sugar (incl. Sweetened)	9.42
		2402	Cigars, cigarillos, cigarettes, etc, of tobacco or tobacco substitutes	9.11
		8716	Trailers and semi-trailers; other vehicles, not mechanically propelled	8.67
		2716	Electrical energy	8.66
		8702	Public-transport type passenger motor vehicles	8.36
		1517	Margarine; edible preparations of animal or vegetable fats or oils, nes	8.31
		7204	Ferrous waste and scrap; remelting scrap ingots of iron or steel	7.46
		3808	Insecticides, rodenticides And similar products, for retail sale	7.32
		2103	Sauces and sauce preparations; mixed condiments and seasonings; mustard	7.20
		7209	Cold-rolled iron or non-alloy steel, >=600mm wide	6.98
	Rwanda	2 digits	Control of the contro	0.50
	TTT CITCLE	41	Raw hides and skins (other than fur skins) and leather	3.93
		72	Iron and steel	2.81
		07	Edible vegetables and certain roots and tubers	0.56
		23	Residues & waste from the food industries; prepared animal fodder	0.41
		55	Man-made staple fibres	0.32
		27	Mineral fuels, oils & product of their distillation,etc	0.32
		85	Electrical machinery equipment parts thereof; sound recorder, etc	0.16
		76	Aluminium and articles thereof	0.14
		09	Coffee, tea, mate and spices	0.14
		15	Animal/vegetable fats & oils & their cleavage products, etc	0.14
		 	Essential oils & resinoids; perfumery, cosmetic/toilet preparations	0.09
		1 4 4		0.03
		33		
		39	Plastics and articles thereof	0.06
		39 84	Plastics and articles thereof Nuclear reactors, boilers, machinery & mechanical appliance; parts	0.06 0.06
		39 84 96	Plastics and articles thereof Nuclear reactors, boilers, machinery & mechanical appliance; parts Miscellaneous manufactured articles	0.06 0.06 0.06
		39 84 96 32	Plastics and articles thereof Nuclear reactors, boilers, machinery & mechanical appliance; parts Miscellaneous manufactured articles Tanning/dyeing extract; tannins & derivatives; pigments, etc	0.06 0.06 0.06 0.03
		39 84 96 32 22	Plastics and articles thereof Nuclear reactors, boilers, machinery & mechanical appliance; parts Miscellaneous manufactured articles Tanning/dyeing extract; tannins & derivatives; pigments, etc Beverages, spirits and vinegar	0.06 0.06 0.06 0.03 0.03
		39 84 96 32 22 68	Plastics and articles thereof Nuclear reactors, boilers, machinery & mechanical appliance; parts Miscellaneous manufactured articles Tanning/dyeing extract; tannins & derivatives; pigments, etc Beverages, spirits and vinegar Art of stone, plaster, cement, asbestos, mica/sim material	0.06 0.06 0.06 0.03 0.03
		39 84 96 32 22	Plastics and articles thereof Nuclear reactors, boilers, machinery & mechanical appliance; parts Miscellaneous manufactured articles Tanning/dyeing extract; tannins & derivatives; pigments, etc Beverages, spirits and vinegar Art of stone, plaster, cement, asbestos, mica/sim material Optical, photographic, cinematography, measuring, checking, precision, etc	0.06 0.06 0.06 0.03 0.03
		39 84 96 32 22 68	Plastics and articles thereof Nuclear reactors, boilers, machinery & mechanical appliance; parts Miscellaneous manufactured articles Tanning/dyeing extract; tannins & derivatives; pigments, etc Beverages, spirits and vinegar Art of stone, plaster, cement, asbestos, mica/sim material	0.06 0.06 0.06 0.03 0.03

TABLE 5B: INTRA-EAC TRADE OF THE MAJOR TWENTY IMPORTS, 2015 (VALUES IN US\$ MILLION)

Partner state	Ctry of Origin	HS level	Description of Goods	CIF Values
		4 digits		
		4101	Raw hides and skins of bovine or equine animals, not tanned	3.89
		7204	Ferrous waste and scrap; remelting scrap ingots of iron or steel	2.81
		2304	Oil-cake and other solid residues, of soya-bean	0.41
		5513	Woven fabrics, <85% synthetic staple fibres, with cotton, =<170g/m2	0.32
		2716	Electrical energy	0.32
		0713	Dried leguminous vegetables, shelled	0.19
		0706	Carrots, turnips, salad beetrootetc, fresh or chilled	0.16
		0701	Potatoes, fresh or chilled	0.15
		7602	Aluminium waste and scrap	0.14
		0901	Coffee; coffee husks and skins; coffee substitutes containing coffee	0.14
		1516	Animal or vegetable fats and oils and fractions, hydrogenated, etc	0.11
		3304	Beauty, make-up, skin-care (incl. Suntan), manicure Preparations	0.09
		3915	Waste, parings and scrap, of plastics	0.06
		9605	Travel sets for personal toilet, sewing or shoe or clothes cleaning	0.06
		8528	Television receivers (incl. video monitors and video projectors)	0.06
		8517	Electrical apparatus for line telephony or line telegraphy	0.06
		0708	Leguminous vegetables, shelled or unshelled, fresh or chilled	0.04
		4103	Other raw hides and skins, fresh or preserved, not tanned, nes	0.04
		8471	Automatic data processing machines; magnetic readers, nes	0.04
		2203	Beer made from malt	0.03
	Tanzania	2 digits		
		09	Coffee, tea, mate and spices	15.05
		27	Mineral fuels, oils & product of their distillation, etc	8.19
		10	Cereals	6.85
		70	Glass and glassware	5.73
		72	Iron and steel	4.01
		63	Other made up textile articles; sets; worn clothing, etc	3.58
		39	Plastics and articles thereof	2.88
		48	Paper & paperboard; art of paper pulp, paper/paperboard	2.32
		22	Beverages, spirits and vinegar	2.19
		07	Edible vegetables and certain roots and tubers	1.67
		85	Electrical machinery equipment parts thereof; sound recorder, etc	1.41
		33	Essential oils & resinoids; perfumery, cosmetic/toilet preparations	1.18
		79	Zinc and articles thereof	1.12
		84	Nuclear reactors, boilers, machinery & mechanical appliance; parts	0.88
		03	Fish & crustacean, mollusc & other aquatic invertebrate	0.82
		23	Residues & waste from the food industries; prepared animal fodder	0.62
		64	Footwear, gaiters and the like; parts of such articles	0.55
		25	Salt; sulphur; earth & stone; plastering material; lime & cement	0.52
		56	Wadding, felt & nonwoven; yarns; twine, cordage, etc	0.47
		11	Products of the milling industry; malt; starches; inulin; wheat gluten	0.41
		4 digits	,, ,,,,,,,,,,,,,,,,,,,,,,,,,,,,,,,,,,,,	
		0901	Coffee; coffee husks and skins; coffee substitutes containing coffee	15.01
		2710	Petroleum oils, etc, (excl. crude); preparations thereof, nes	7.57
		1006	Rice	5.81
		7010	Carboys, bottles, flasks ampoules, etc; stoppers, lids., of glass	5.73
		7210	Rolled iron or non-alloy steel, >=600mm wide, clad, plated or coated	3.58
		6305	Sacks and bags, used for packing goods	3.37
		4819	Cartons, boxes, etc; box files, etc, of paper, paperboard, etc	1.99
			, and and a second control of the co	1

 TABLE 5B:
 INTRA-EAC TRADE OF THE MAJOR TWENTY IMPORTS, 2015 (VALUES IN US\$ MILLION)

Partner state	Ctry of Origin	HS level	Description of Goods	CIF Value
		2 digits		
		2207	Ethyl alcohol, undenatured of >=80% alcohol, denatured spirits	1.46
		3304	Beauty, make-up, skin-care (incl. Suntan), manicure Preparations	0.93
		8504	Electrical transformers, static converters and inductors	0.92
		0714	Roots and tubers with high starch content, fresh or dried	0.90
		7901	Unwrought zinc	0.87
		3923	Articles for the of goods, of plastics; stoppers, etc, of plastics	0.85
		0305	Fish, salted, dried; smoked fish; fish meal fit for human consumption	0.78
		2202	Waters (incl. Mineral and aerated), with added sugar(incl. sweetened)	0.72
		2306	Oil-cake and other solid residues, of vegetable fats	0.62
		2711	Petroleum gases and other gaseous hydrocarbons	0.58
		6402	Other footwear with outer soles and uppers of rubber or plastics	0.54
		1003	Barley	0.50
enya	Uganda	2 digits		
		10	Cereals.	42.75
		24	Tobacco and manufactured tobacco substitutes.	42.69
		04	Dairy produce; birds' eggs; natural honey; edible products of animal origin,nes	35.94
		07	Edible vegetables and certain roots and tubers.	32.04
		12	Oil seeds and oleaginous fruits; miscellaneous grain, seeds, fruits	19.34
		17	Sugars and sugar confectionery.	17.77
		09	Coffee, tea, maté and spices.	7.04
		44	Wood and articles of wood; wood charcoal.	5.68
		23	Residues and waste from the food industries; preparations	5.04
		15	Animal or vegetable fats and oils and their cleavage products;	2.95
		52	Cotton.	2.12
		72	Iron and steel.	1.92
		48	Paper and paperboard; articles of paper pulp, of paper or of paperboard	1.63
		30	Pharmaceutical products.	1.44
		08	Edible fruit and nuts; peel of citrus fruit or melons	1.18
		41	Raw hides and skins (other than fur skins) and leather	0.93
		26	Ores, slag and ash.	0.92
		96	Miscellaneous manufactured articles.	0.35
		22	Beverages, spirits and vinegar.	0.33
		06	Live trees and other plants; bulbs, roots ,etc	0.27
		4 digits		
		2401	Unmanufactured tobacco; tobacco refuse	42.55
		1005	Maize(corn)	30.41
		0713	Dried leguminous vegetables, shelled	30.26
		0402	Milk and cream, concentrated or sweetened	25.69
		1207	Other oil seeds and oleaginous fruits	18.52
		1701	Cane or beet sugar and chemically pure sucrose, in solid form	17.55
		1008	Buckwheat, millet and canary seed and other cereals	11.30
		0401	Milk and cream, not concentrated or sweetened	9.72
		0902	Tea	6.81
		2304	Oil cake from soya bean oil	3.40
		1512	Sunflower-seed, safflower or cotton-seed oil and their fractions	2.64
		4404	Hoopwood; split poles; piles, etc; wooden sticks,	2.51
		5203	Cotton, carded or combed	2.10
		4410	Particle board and similar board of wood or other ligneous materials	1.92
		2306	Oil-cake and other solid residues, of vegetable fats	1.45
		0714	Roots and tubers with high starch content, fresh or dried	1.45

TABLE 5B: INTRA-EAC TRADE OF THE MAJOR TWENTY IMPORTS, 2015 (VALUES IN US\$ MILLION)

Partner state	Ctry of Origin	HS level	Description of Goods	CIF Values
		4 digits		
		3004	Medicaments of mixed or unmixed products, for retail sale	1.24
		1007	Grain sorghum	0.93
		2601	Iron ores and concentrates, including roasted iron	0.92
		4104	Leather of bovine or equine animals, without hair	0.90
	Tanzania	2 digits		
		10	Cereals.	46.36
		63	Other made up textile articles; sets; worn clothing	27.12
		48	Paper and paperboard; articles of paper pulp, of paper or of paperboard	26.09
		07	Edible vegetables and certain roots and tubers.	6.67
		22	Beverages, spirits and vinegar.	5.13
		01	Live animals.	5.05
		27	Mineral fuels, mineral oils and products of their distillation	4.85
		60	Knitted or crocheted fabrics.	4.41
		11	Products of the milling industry; malt; starches;	3.92
		70	Glass and glassware.	3.89
		25	Salt; sulphur; earths and stone; plastering material	3.79
		73	Articles of iron or steel.	3.59
		23	Residues and waste from the food industries; preparations	3.19
		74	Copper and articles thereof.	3.02
		52	Cotton.	2.85
		03	Fish and crustaceans, molluscs and other aquatic invertebrates	2.67
		12	Oil seeds and oleaginous fruits; miscellaneous grains, seeds, fruits	2.42
		09	Coffee, tea, maté and spices.	2.40
		31	Fertilisers.	1.61
		85	Electrical machinery and equipment and parts thereof	1.42
		4 digits		
		1005	Maize(corn)	45.20
		4804	Uncoated kraft paper and paperboard, in rolls or sheets	23.63
		6304	Other furnishing articles, nes (excl. Of 94.04)	19.08
		6305	Sacks and bags, used for packing goods	7.02
		6006	Other knitted or crocheted fabrics.	4.41
		2208	Undenatured ethyl alcohol of an alcoholic strength <80%; spirits, etc	4.17
		0102	Live bovine animals	4.06
		7010	Carboys, bottles, flasks ampoules, etc;	3.89
		2306	Oil-cake and other solid residues, of vegetable fats	3.03
		7408	Copper wire	2.84
		2710	Petroleum oils and oils obtained from bituminous	2.65
		0703	Onions, shallots, garlic, leeksetc, fresh or chilled	2.55
		2523	Portland cement, aluminous cement, persulphate cement	2.49
		0304	Fish fillets and other fish meat, fresh, chilled,etc	2.18
		0902	Tea	2.01
		1101	Wheat or meslin flour	2.01
		1101	Cereal flours, (excl. Wheat or meslin)	1.91
		0708	Leguminous vegetables, shelled or unshelled, fresh	1.84
		1208	Flours and meals of oil seeds or oleaginous fruits	1.83
		7320		1.81
1			Springs and leaves for springs, of iron or steel	1.01
	Pwanda	2 digite		
	Rwanda	2 digits	Day hides and skips (athor than for skips) and lasthan	4.10
	Rwanda	2 digits 41 09	Raw hides and skins (other than fur skins) and leather Coffee, tea, maté and spices.	4.18 2.46

TABLE 5B: INTRA-EAC TRADE OF THE MAJOR TWENTY IMPORTS, 2015 (VALUES IN US\$ MILLION)

Partner state	Ctry of Origin		Description of Goods	CIF Value
		2 digits	Over elegand ask	0.22
		26 88	Ores, slag and ash.	0.33
			Aircraft, spacecraft, and parts thereof. Residues and waste from the food industries; preparations	
		23 08		0.09
			Edible fruit and nuts; peel of citrus fruit,etc Other made up textile articles; sets; worn clothing	
		63 25	Salt; sulphur; earths and stone; plastering material	0.02
		40	Rubber and articles thereof.	0.02
		82	Tools, implements, cutlery, spoons and forks, etc	0.02
		85	Electrical machinery and equipment and parts thereof	
				0.00
		94	Furniture; bedding, mattresses, mattress supports, cushions, etc	0.00
		49	Printed books, newspapers, pictures and other similar products	0.00
		84	Nuclear reactors, boilers, machinery and mechanical	0.00
		47	Pulp of wood or of other fibrous cellulosic material	0.00
		90	Optical, photographic, cinematographic, measuring, instruments and apparatus	0.00
		69	Ceramic products.	0.00
		73	Articles of iron or steel.	0.00
		87	Vehicles other than railway or tramway, rolling-stock, parts and accessories	0.00
		4 digits	Other was hide and disc fresh as assessment	2.26
		4103	Other raw hides and skins, fresh or preserved	2.26
		4101	Raw hides and skins of bovine or equine animals, not tanned	1.78
		0901	Coffee; coffee husks and skins; coffee substitutes	1.51
		0902	Tea Control of the co	0.96
		1208	Flours and meals of oil seeds or oleaginous fruits	0.65
		2601	Iron ores and concentrates, including roasted iron	0.33
		8803	Parts of goods of 88.01 or 88.02	0.15
		4102	Raw skins of sheep or lambs, but not tanned	0.13
		2304	Oil cake from soya bean oil	0.09
		0802	Other nuts, fresh or dried, nes	0.06
		6309	Worn clothing	0.02
		2530	Mineral substances not elsewhere specified or included	0.02
		4011	New pneumatic tyres, of rubber	0.02
	Burundi	2 digits		
		09	Coffee, tea, maté and spices.	0.31
		27	Mineral fuels, mineral oils and products of their distillation	0.02
		63	Other made up textile articles; sets; worn clothing	0.01
		87	Vehicles other than railway or tramway rolling-stock	0.00
		85	Electrical machinery and equipment and parts thereof	0.00
		12	Oil seeds and oleaginous fruits; miscellaneous grains, seeds, fruits	0.00
		4 digits		
		4101	Raw hides and skins of bovine or equine animals, not tanned	0.89
		4103	Other raw hides and skins, fresh or preserved	0.60
		0901	Coffee; coffee husks and skins; coffee substitutes	0.41
		0902	Tea	0.20
		4102	Raw skins of sheep or lambs, but not tanned	0.05
		4104	Leather of bovine or equine animals, without hair	0.04
		6309	Worn clothing	0.04
		8517	Electrical apparatus for line telephony or line telegraphy	0.01
		6902	Refractory bricks, blocks, tiles	0.01
		8471	Automatic data processing machines; magnetic readers, etc	0.01
		8463	Other machine-tools for working metal, sintered metal	0.01

TABLE 5B: INTRA-EAC TRADE OF THE MAJOR TWENTY IMPORTS, 2015 (VALUES IN US\$ MILLION)

Partner state	Ctry of Origin	HS level	Description of Goods	C lFues
		4 digits		
		6903	Other refractory ceramic goods (excl. Siliceous)	0.01
Rwanda	Kenya	2 digits		
		25	Salt; sulphur; earths and stone; plastering materials, lime and cement	15.8
		15	Animal or vegetable fats and oils and their cleavage products; prepared edible	12.8
			fats;animal or vegetable waxes	
		72	Iron and steel	9.9
		39	Plastics and articles thereof	9.8
		48	Paper and paperboard; articles of paper pulp,of paper or of paperboard	8.3
		64	Footwear, gaiters and the like; parts of such articles	8.2
		85	Electrical machinery and equipment and parts thereof;sound recorders and	5.8
			reproducers, television image and sound recorders and reproducers, and parts	
			and accessories of such articles	
		17	Sugars and sugar confectionery	5.3
		30	Pharmaceutical products	5.1
		32	Tanning or dyeing extracts; tannins and their derivatives; dyes,pigments and	5.1
			other colouring matter; paints and varnishes; putty and other mastics; inks	
		73	Articles of iron or steel	4.8
		22	Beverages, spirits and vinegar	4.7
		24	Tobacco and manufactured tobacco substitutes	3.8
		84	Nuclear reactors, boilers, machinery and mechanical appliances; parts thereof	3.7
		38	Miscellaneous chemical products	3.4
		76	Aluminium and articles thereof	2.8
		34	Soap, organic surface-active agents, washing preparationslubricating	2.7
			preparations, artificial waxes, prepared waxes, polishing or scouring	
			preparations, candles and similar articles, modelling pastes,	
		83	Miscellaneous articles of base metal	2.7
		63	Other made up textile articles; sets; worn clothing and worn textile articles; rags	2.5
		21	Miscellaneous edible preparations	2.5
		4 digits		
		1511	Palm oil and its fractions, whether or not refined, but not chemically modified.	9.91
		2501	Salt (including table salt and denatured salt) and pure sodium chloride	9.54
		6402	Other footwear with outer soles and uppers of rubber or plastics.	5.77
		4819	Cartons, boxes, cases, bags and other packing containers, of paper, paperboard, cellulose	5.24
		1704	Sugar confectionery (including white chocolate), not containing cocoa.	5.15
		7210	Flat-rolled products of iron or non-alloy steel, of a width of 600 mm or more, clad, plated or coated	5.09
		2523	Portland cement, aluminous cement, slag cement, supersulphate cement, etc	4.81
		3004	Medicaments (excluding goods of heading 30.02, 30.05 or 30.06) consisting of mixed or unmixed for retail sale	4.53
		2402	Cigars, cheroots, cigarillos and cigarettes, of tobacco or of tobacco substitutes.	3.84
		3209	Paints and varnishes (including enamels and lacquers) based on synthetic polymers	3.03
		3923	Articles for the conveyance or packing of goods, of plastics; stoppers, lids, caps,	2.72
		2024	etc	2.69
		3924	Tableware, kitchenware, other household articles and toilet articles, of plastics.	1
		8309	Stoppers, caps and lids (including crown corks, screw caps and pouring stoppers),	2.53

TABLE 5B: INTRA-EAC TRADE OF THE MAJOR TWENTY IMPORTS, 2015 (VALUES IN US\$ MILLION)

Partner state	Ctry of Origin	HS level	Description of Goods	CIF Values
		2 digits		
		8544	Insulated (including enamelled or anodised) wire, cable (including co-axial cable)	2.45
		7214	Other bars and rods of iron or non-alloy steel, not further worked than forged, hot-roll	2.02
		2207	Undenatured ethyl alcohol of an alcoholic strength by volume of 80 % vol or higher;	1.87
		7306	Other tubes, pipes and hollow profiles (for example, open seam or welded,	1.82
			riveted or similarly closed)	
		4820	Registers, account books, note books, order books, receipt books, letter pads,	1.76
			memorandums	
		7615	Table, kitchen or other household articles and parts thereof, of aluminium; pot	1.74
			scourers	
		2710	Petroleum oils and oils obtained from bituminous minerals, other than crude;	1.74
			preparation	
	Tanzania	2 digits		
		25	Salt; sulphur; earths and stone;plastering materials, lime and cement	18.16
		03	Fish and crustaceans, molluscs and other aquatic invertebrates	8.59
		72	Iron and steel	8.25
		07	Edible vegetables and certain roots and tubers	7.21
		27	Mineral fuels, mineral oils and products of their distillation; bituminous	6.29
			substances; mineral waxes	
		70	Ceramic products	4.47
		12	Oil seeds and oleaginous fruits; miscellaneous grains, seeds and fruit; industrial	3.40
			or medicinal plants; straw and fodder	
		48	Paper and paperboard; articles of paper pulp,of paper or of paperboard	3.39
		31	Fertilisers	3.13
		10	Cereals	2.87
		63	Other made up textile articles; sets; worn clothing and worn textile articles; rags	2.08
		22	Beverages, spirits and vinegar	1.70
		19	Preparations of cereals, flour, starch or milk;pastrycooks' products	1.69
		39	Plastics and articles thereof	1.52
		84	Nuclear reactors, boilers, machinery and mechanical appliances; parts thereof	1.39
		73	Articles of iron or steel	1.15
		08	Edible fruit and nuts; peel of citrus fruit or melons	1.02
		33	Essential oils and resinoids; perfumery,cosmetic or toilet preparations	0.92
		34	Soap, organic surface-active agents, washing preparations, lubricating	0.83
			preparations, artificial waxes, prepared waxes, polishing or scouring preparations, candles and similar articles, modelling pastes,	
		23	Residues and waste from the food industries; prepared animal fodder	0.82
		4 digits	nesidues and waste from the food industries, prepared affilial fouder	0.02
		2523	Portland cement, aluminous cement, slag cement, supersulphate cement	13.95
		0305	Fish, dried, salted or in brine; smoked fish, whether or not cooked	8.43
		7210	Flat-rolled products of iron or non-alloy steel, of a width of 600 mm or more,	6.26
		/210	clad, plated or coated	0.20
		0714	Manioc, arrowroot, salep, Jerusalem artichokes, sweet potatoes and similar	5.33
			roots and tubers	
		7010	Carboys, bottles, flasks, jars, pots, phials, ampoules and other containers, of	4.47
			glass,	
		2712	Petroleum jelly; paraffin wax, micro-crystalline petroleum wax, slack wax,	3.38
			ozokerite,	
		1202	Ground-nuts, not roasted or otherwise cooked, whether or not shelled or	3.36
		10-		

TABLE 5B: INTRA-EAC TRADE OF THE MAJOR TWENTY IMPORTS, 2015 (VALUES IN US\$ MILLION)

Partner state	Ctry of Origin		Description of Goods	CIF Values
		4 digits		
		3105	Mineral or chemical fertilisers containing two or three of the fertilising elements	2.40
		2520	Gypsum; anhydrite; plasters (consisting of calcined gypsum or calcium sulphate)	2.25
		6305	Sacks and bags, of a kind used for the packing of goods.	1.92
		1006	Rice.	1.85
		7214	Other bars and rods of iron or non-alloy steel, not further worked than forged, hot-roll	1.83
		2501	Salt (including table salt and denatured salt) and pure sodium chloride	1.80
		1905	Bread, pastry, cakes, biscuits and other bakers' wares, whether or not containing cocoa;	1.69
		0713	Dried leguminous vegetables, shelled, whether or not skinned or split.	1.45
		4821	Paper or paperboard labels of all kinds, whether or not printed.	1.43
		2701	Coal; briquettes, ovoids and similar solid fuels manufactured from coal.	1.31
		4804	Uncoated kraft paper and paperboard, in rolls or sheets, other than that of heading 48.0	1.03
		2711	Petroleum gases and other gaseous hydrocarbons.	1.02
		2202	Waters, including mineral waters and aerated waters, containing added sugar or other sweetening	0.99
	Uganda	2 digits		
		25	Salt; sulphur; earths and stone; plastering materials, lime and cement	62.40
		15	Animal or vegetable fats and oils and their cleavage products;prepared edible fats;animal or vegetable waxes	38.30
		10	Cereals	17.07
		34	Soap, organic surface-active agents, washing preparations, lubricating	15.94
			preparations, artificial waxes, prepared waxes, polishing or scouring preparations, candles and similar articles, modelling pastes,	15.5
		72	Iron and steel	15.11
	I	03	Fish and crustaceans, molluscs and other aquatic invertebrates	10.79
		39	Plastics and articles thereof	7.88
		07	Edible vegetables and certain roots and tubers	6.50
		48	Paper and paperboard; articles of paper pulp,of paper or of paperboard	6.08
		73	Articles of iron or steel	5.73
		22	Beverages, spirits and vinegar	5.23
		33	Essential oils and resinoids; perfumery, cosmetic or toilet preparations	4.84
		12	Oil seeds and oleaginous fruits; miscellaneous grains, seeds and fruit; industrial or medicinal plants; straw and fodder	3.82
		32	Tanning or dyeing extracts; tannins and their derivatives; dyes,pigments and other colouring matter; paints and varnishes; putty and other mastics; inks	3.31
		08	Edible fruit and nuts; peel of citrus fruit or melons	3.01
		76	Aluminium and articles thereof	2.48
		38	Miscellaneous chemical products	2.02
		44	Wood and articles of wood; wood charcoal	1.96
		11	Products of the milling industry; malt; starches; inulin; wheat gluten	1.63
		04	Dairy produce; birds' eggs; natural honey;edible products of animal origin,not elsewhere specified or included	1.59
		4 digits		
		2523	Portland cement, aluminous cement, slag cement, supersulphate cement and similar	61.62
		1516	Animal or vegetable fats and oils and their fractions, partly or wholly hydrogenated	33.16

TABLE 5B: INTRA-EAC TRADE OF THE MAJOR TWENTY IMPORTS, 2015 (VALUES IN US\$ MILLION)

Partner state	Ctry of Origin	HS level	Description of Goods	CIF Values
		2 digits		
		3401	Soap; organic surface-active products and preparations for use as soap	13.52
		1005	Maize (corn).	13.10
		0305	Fish, dried, salted or in brine; smoked fish, whether or not cooked	10.10
		7214	Other bars and rods of iron or non-alloy steel, not further worked than forged, hot-roll	6.10
		4819	Cartons, boxes, cases, bags and other packing containers, of paper, paperboard, cellulose	4.40
		7306	Other tubes, pipes and hollow profiles (for example, open seam or welded, riveted or similarly closed)	4.06
		7210	Flat-rolled products of iron or non-alloy steel, of a width of 600 mm or more, clad, plated or coated	3.98
		1007	Grain sorghum.	3.93
		3923	Articles for the conveyance or packing of goods, of plastics; stoppers, lids, caps	3.78
		1202	Ground-nuts, not roasted or otherwise cooked, whether or not shelled or broken.	3.10
		3208	Paints and varnishes (including enamels and lacquers) based on synthetic polymers	2.99
		3304	Beauty or make-up preparations and preparations for the care of the skin (other than medicinal)	2.95
		0714	Manioc, arrowroot, salep, Jerusalem artichokes, sweet potatoes and similar roots and tubers	2.87
		1511	Palm oil and its fractions, whether or not refined, but not chemically modified.	2 70
		1511 0701	Potatoes, fresh or chilled.	2.78
			Wire of iron or non-alloy steel.	+
		7217 3402		2.52
			Organic surface-active agents (other than soap); surface-active preparations, etc Undenatured ethyl alcohol of an alcoholic strength by volume of less than 80 % vol;	
		2208	spirits	2.08
	Burundi	2 digit		
		34	Soap, organic surface-active agents, washing preparations, lubricating preparations,	3.34
			artificial waxes, prepared waxes, polishing or scouring preparations, candles and similar articles, modelling pastes,	
		07		
		07	Edible vegetables and certain roots and tubers	2.56
		08	Edible vegetables and certain roots and tubers Edible fruit and nuts; peel of citrus fruit or melons	2.56 0.53
		1		
		08	Edible fruit and nuts; peel of citrus fruit or melons	0.53
		08 73	Edible fruit and nuts; peel of citrus fruit or melons Articles of iron or steel	0.53 0.39
		08 73 70	Edible fruit and nuts; peel of citrus fruit or melons Articles of iron or steel Ceramic products	0.53 0.39 0.33
		08 73 70 03	Edible fruit and nuts; peel of citrus fruit or melons Articles of iron or steel Ceramic products Fish and crustaceans, molluscs and other aquatic invertebrates	0.53 0.39 0.33 0.26
		08 73 70 03 72	Edible fruit and nuts; peel of citrus fruit or melons Articles of iron or steel Ceramic products Fish and crustaceans, molluscs and other aquatic invertebrates Iron and steel Electrical machinery and equipment and parts thereof; sound recorders and reproducers, television image and sound recorders and reproducers, and parts and	0.53 0.39 0.33 0.26 0.25
		08 73 70 03 72 85	Edible fruit and nuts; peel of citrus fruit or melons Articles of iron or steel Ceramic products Fish and crustaceans, molluscs and other aquatic invertebrates Iron and steel Electrical machinery and equipment and parts thereof; sound recorders and reproducers, television image and sound recorders and reproducers, and parts and accessories of such articles	0.53 0.39 0.33 0.26 0.25 0.20
		08 73 70 03 72 85	Edible fruit and nuts; peel of citrus fruit or melons Articles of iron or steel Ceramic products Fish and crustaceans, molluscs and other aquatic invertebrates Iron and steel Electrical machinery and equipment and parts thereof; sound recorders and reproducers, television image and sound recorders and reproducers, and parts and accessories of such articles Residues and waste from the food industries; prepared animal fodder	0.53 0.39 0.33 0.26 0.25 0.20
		08 73 70 03 72 85 23 39	Edible fruit and nuts; peel of citrus fruit or melons Articles of iron or steel Ceramic products Fish and crustaceans, molluscs and other aquatic invertebrates Iron and steel Electrical machinery and equipment and parts thereof; sound recorders and reproducers, television image and sound recorders and reproducers, and parts and accessories of such articles Residues and waste from the food industries; prepared animal fodder Plastics and articles thereof	0.53 0.39 0.33 0.26 0.25 0.20
		08 73 70 03 72 85 23 39	Edible fruit and nuts; peel of citrus fruit or melons Articles of iron or steel Ceramic products Fish and crustaceans, molluscs and other aquatic invertebrates Iron and steel Electrical machinery and equipment and parts thereof; sound recorders and reproducers, television image and sound recorders and reproducers, and parts and accessories of such articles Residues and waste from the food industries; prepared animal fodder Plastics and articles thereof Cereals	0.53 0.39 0.33 0.26 0.25 0.20 0.13 0.11 0.08
		08 73 70 03 72 85 23 39 10 52	Edible fruit and nuts; peel of citrus fruit or melons Articles of iron or steel Ceramic products Fish and crustaceans, molluscs and other aquatic invertebrates Iron and steel Electrical machinery and equipment and parts thereof; sound recorders and reproducers, television image and sound recorders and reproducers, and parts and accessories of such articles Residues and waste from the food industries; prepared animal fodder Plastics and articles thereof Cereals Cotton	0.53 0.39 0.33 0.26 0.25 0.20 0.13 0.11 0.08 0.07

TABLE 5B: INTRA-EAC TRADE OF THE MAJOR TWENTY IMPORTS, 2015 (VALUES IN US\$ MILLION)

Partner state	Ctry of Origin Burundi	HS level 2 digits	Description of Goods	CIF Values
	Bururiui	15	Animal or vegetable fats and oils and their cleavage products; prepared edible fats;animal or vegetable waxes	0.04
		11	Products of the milling industry; malt; starches;inulin; wheat gluten	0.04
		28	Inorganic chemicals; organic or inorganic compounds of precious metals, of rare-earth metals, of radioactive elements or of isotopes	0.04
		44	Wood and articles of wood; wood charcoal	0.03
		41	Raw hides and skins (other than fur skins) and leather	0.03
		4 digit		
		3401	Soap; organic surface-active products and preparations for use as soap	3.29
		0714	Manioc, arrowroot, salep, Jerusalem artichokes, sweet potatoes and similar roots and tubers	1.44
		0713	Dried leguminous vegetables, shelled, whether or not skinned or split.	0.58
		0805	Citrus fruit, fresh or dried.	0.37
		7010	Carboys, bottles, flasks, jars, pots, phials, ampoules and other containers	0.33
		7311	Containers for compressed or liquefied gas, of iron or steel.	0.25
		7204	Ferrous waste and scrap; remelting scrap ingots of iron or steel.	0.24
		0708	Leguminous vegetables, shelled or unshelled, fresh or chilled.	0.17
		0702	Tomatoes, fresh or chilled.	0.16
		8548	Waste and scrap of primary cells, primary batteries and electric accumulators;	0.15
		0302	Fish, fresh or chilled, excluding fish fillets and other fish meat of heading 03.04.	0.13
		0810	Other fruit, fresh.	0.13
		0305	Fish, dried, salted or in brine; smoked fish, whether or not cooked	0.12
		0712	Dried vegetables, whole, cut, sliced, broken or in powder, but not further prepared.	0.12
		2302	Bran, sharps and other residues, whether or not in the form of pellets	0.08
		7307	Tube or pipe fittings (for example, couplings, elbows, sleeves), of iron or steel.	0.07
		3925	Builders' ware of plastics, not elsewhere specified or included.	0.07
		0703	Onions, shallots, garlic, leeks and other alliaceous vegetables, fresh or chilled.	0.07
		1007	Grain sorghum.	0.06
		5201	Cotton, not carded or combed.	0.06
Tanzania	Kenya	2 digits		
		30	Pharmaceutical products	30.61
		39	Plastics and articles thereof	22.20
		34	Soap, organic surface-active agents, washing preparations, etc	20.38
		85	Electrical machinery equipment parts thereof; sound recorder, etc	15.73
		84	Nuclear reactors, boilers, machinery & mechanical appliance; parts	15.26
		27	Mineral fuels, oils & product of their distillation, etc	14.55
		15	Animal/vegetable fats & oil & their cleavage products, etc	12.28
		25	Salt; sulphur; earth & stone; plastering material; lime & cement	10.73
		17	Sugars and sugar confectionery	10.62
		87	Vehicles other than railway/tramway roll-stock, parts & accessories	9.08
		28	Inorganic chemicals; compounds of precious metals, radioactive elements, etc	8.72
		83	Miscellaneous articles of base metal	7.20
		48	Paper & paperboard; art of paper pulp, paper/paperboard	7.16
		76	Aluminium and articles thereof	7.00
		02	Meat and edible meat, offal	6.64

 TABLE 5B:
 INTRA-EAC TRADE OF THE MAJOR TWENTY IMPORTS, 2015 (VALUES IN US\$ MILLION)

Partner state	Ctry of Origin	HS level	Description of Goods	CIF Values
anzania	Kenya	2 digits		
		73	Articles of iron and steel	5.98
		94	Furniture; bedding, mattress, mattress support, cushion, etc	5.64
		31	Fertilisers	5.40
		04	Dairy products; birds' eggs; natural honey; edible products	4.61
		63	Other made up textile articles; sets; worn clothing, etc	4.48
		3004	Medicaments of mixed or unmixed products, for retail sale	29.90
		3923	Articles for conveyance or packing of goods, of plastics	15.43
		2710	Petroleum oils and oils obtained from bituminous minerals, other than crude	12.66
		3401	Soap; organic surface-active products in bars, etc; paper with soap,etc	11.88
		1704	Sugar confectionery (incl. white chocolate), not containing cocoa	10.45
		8507	Electric accumulators (incl. separators thereof)	9.84
		2501	Salt/pure sodium chloride whether or not containing anti-caking agents; seawater	8.74
		3402	Non-soap surface-active agents; washing preparations in powder, liquid, etc	7.26
	1	8309	Stoppers, caps and lids, capsules for bottles. Of base metal	6.83
		1517	Margarine; edible preparations of animal or vegetable fats or oils, nes	5.99
		8431	Parts suitable for use with the machinery of 84.25 to 84.30	5.90
		3105	Mineral or chemical fertilizers, nes; other fertilizers; goods =<10kg	5.31
		1511	Palm oil and its fractions whether or not refined not chemically modified	5.06
		8716	Trailers and semi-trailers; other vehicles, not mechanically propelled	4.91
		4819	Cartons, boxes, etc; box files, etc, of paper, paperboard, etc	4.62
		7615	Table, kitchen, household and sanitary articles of aluminium	4.40
		2836	Carbonates; peroxocarbonates; commercial ammonium carbonate	4.00
		0401	Milk and cream, not concentrated or sweetened	3.74
			Other plates, of plastics, not reinforced, etc	
		3920	TOUTEL DIGLES OF DIGSLICS, HOLFEITHOLCEU, ELC	3.49
		3920 4011		3.49
	Uganda	4011	New pneumatic tyres, of rubber	3.49
	Uganda	4011 2 digits	New pneumatic tyres, of rubber	3.10
	Uganda	4011 2 digits 10	New pneumatic tyres, of rubber Cereals	3.10 17.65
	Uganda	4011 2 digits 10 24	New pneumatic tyres, of rubber Cereals Tobacco and manufactured tobacco substitutes	3.10 17.65 10.59
	Uganda	4011 2 digits 10 24 44	New pneumatic tyres, of rubber Cereals Tobacco and manufactured tobacco substitutes Wood and articles of wood; wood charcoal	3.10 17.65 10.59 3.54
	Uganda	4011 2 digits 10 24 44 30	New pneumatic tyres, of rubber Cereals Tobacco and manufactured tobacco substitutes Wood and articles of wood; wood charcoal Pharmaceutical products	3.10 17.65 10.59 3.54 2.44
	Uganda	4011 2 digits 10 24 44 30 48	New pneumatic tyres, of rubber Cereals Tobacco and manufactured tobacco substitutes Wood and articles of wood; wood charcoal Pharmaceutical products Paper & paperboard; art of paper pulp, paper/paperboard	3.10 17.65 10.59 3.54 2.44 2.36
	Uganda	4011 2 digits 10 24 44 30 48 12	New pneumatic tyres, of rubber Cereals Tobacco and manufactured tobacco substitutes Wood and articles of wood; wood charcoal Pharmaceutical products Paper & paperboard; art of paper pulp, paper/paperboard Oil seed, oleaginous fruits; miscellaneous grains, seeds, fruits, etc	3.10 17.65 10.59 3.54 2.44 2.36 1.69
	Uganda	4011 2 digits 10 24 44 30 48 12 72	New pneumatic tyres, of rubber Cereals Tobacco and manufactured tobacco substitutes Wood and articles of wood; wood charcoal Pharmaceutical products Paper & paperboard; art of paper pulp, paper/paperboard Oil seed, oleaginous fruits; miscellaneous grains, seeds, fruits, etc Iron and steel	3.10 17.65 10.59 3.54 2.44 2.36 1.69 1.47
	Uganda	4011 2 digits 10 24 44 30 48 12 72 34	New pneumatic tyres, of rubber Cereals Tobacco and manufactured tobacco substitutes Wood and articles of wood; wood charcoal Pharmaceutical products Paper & paperboard; art of paper pulp, paper/paperboard Oil seed, oleaginous fruits; miscellaneous grains, seeds, fruits, etc Iron and steel Soap, organic surface-active agents, washing preparations, etc	3.10 17.65 10.59 3.54 2.44 2.36 1.69 1.47 1.06
	Uganda	4011 2 digits 10 24 44 30 48 12 72 34 15	New pneumatic tyres, of rubber Cereals Tobacco and manufactured tobacco substitutes Wood and articles of wood; wood charcoal Pharmaceutical products Paper & paperboard; art of paper pulp, paper/paperboard Oil seed, oleaginous fruits; miscellaneous grains, seeds, fruits, etc Iron and steel Soap, organic surface-active agents, washing preparations, etc Animal/vegetable fats & oil & their cleavage products; etc	3.10 17.65 10.59 3.54 2.44 2.36 1.69 1.47 1.06 0.68
	Uganda	4011 2 digits 10 24 44 30 48 12 72 34 15 33	New pneumatic tyres, of rubber Cereals Tobacco and manufactured tobacco substitutes Wood and articles of wood; wood charcoal Pharmaceutical products Paper & paperboard; art of paper pulp, paper/paperboard Oil seed, oleaginous fruits; miscellaneous grains, seeds, fruits, etc Iron and steel Soap, organic surface-active agents, washing preparations, etc Animal/vegetable fats & oil & their cleavage products; etc Essential oils & resinoids; perfumery, cosmetic/toilet preparations	3.10 17.65 10.59 3.54 2.44 2.36 1.69 1.47 1.06 0.68 0.56
	Uganda	4011 2 digits 10 24 44 30 48 12 72 34 15 33 96	New pneumatic tyres, of rubber Cereals Tobacco and manufactured tobacco substitutes Wood and articles of wood; wood charcoal Pharmaceutical products Paper & paperboard; art of paper pulp, paper/paperboard Oil seed, oleaginous fruits; miscellaneous grains, seeds, fruits, etc Iron and steel Soap, organic surface-active agents, washing preparations, etc Animal/vegetable fats & oil & their cleavage products; etc Essential oils & resinoids; perfumery, cosmetic/toilet preparations Miscellaneous manufactured articles	3.10 17.65 10.59 3.54 2.44 2.36 1.69 1.47 1.06 0.68 0.56
	Uganda	4011 2 digits 10 24 44 30 48 12 72 34 15 33 96 07	Cereals Tobacco and manufactured tobacco substitutes Wood and articles of wood; wood charcoal Pharmaceutical products Paper & paperboard; art of paper pulp, paper/paperboard Oil seed, oleaginous fruits; miscellaneous grains, seeds, fruits, etc Iron and steel Soap, organic surface-active agents, washing preparations, etc Animal/vegetable fats & oil & their cleavage products; etc Essential oils & resinoids; perfumery, cosmetic/toilet preparations Miscellaneous manufactured articles Edible vegetables and certain roots and tubers	3.10 17.65 10.59 3.54 2.44 2.36 1.69 1.47 1.06 0.68 0.56 0.56 0.53
	Uganda	4011 2 digits 10 24 44 30 48 12 72 34 15 33 96 07 04	Cereals Tobacco and manufactured tobacco substitutes Wood and articles of wood; wood charcoal Pharmaceutical products Paper & paperboard; art of paper pulp, paper/paperboard Oil seed, oleaginous fruits; miscellaneous grains, seeds, fruits, etc Iron and steel Soap, organic surface-active agents, washing preparations, etc Animal/vegetable fats & oil & their cleavage products; etc Essential oils & resinoids; perfumery, cosmetic/toilet preparations Miscellaneous manufactured articles Edible vegetables and certain roots and tubers Dairy products; birds' eggs; natural honey; edible products nes	3.10 17.65 10.59 3.54 2.44 2.36 1.69 1.47 1.06 0.68 0.56 0.56 0.53 0.39
	Uganda	4011 2 digits 10 24 44 30 48 12 72 34 15 33 96 07 04 85	Cereals Tobacco and manufactured tobacco substitutes Wood and articles of wood; wood charcoal Pharmaceutical products Paper & paperboard; art of paper pulp, paper/paperboard Oil seed, oleaginous fruits; miscellaneous grains, seeds, fruits, etc Iron and steel Soap, organic surface-active agents, washing preparations, etc Animal/vegetable fats & oil & their cleavage products; etc Essential oils & resinoids; perfumery, cosmetic/toilet preparations Miscellaneous manufactured articles Edible vegetables and certain roots and tubers Dairy products; birds' eggs; natural honey; edible products nes Electrical machinery equipment parts thereof; sound recorder etc	3.10 17.65 10.59 3.54 2.44 2.36 1.69 1.47 1.06 0.68 0.56 0.56 0.53 0.39 0.37
	Uganda	4011 2 digits 10 24 44 30 48 12 72 34 15 33 96 07 04 85 11	Cereals Tobacco and manufactured tobacco substitutes Wood and articles of wood; wood charcoal Pharmaceutical products Paper & paperboard; art of paper pulp, paper/paperboard Oil seed, oleaginous fruits; miscellaneous grains, seeds, fruits, etc Iron and steel Soap, organic surface-active agents, washing preparations, etc Animal/vegetable fats & oil & their cleavage products; etc Essential oils & resinoids; perfumery, cosmetic/toilet preparations Miscellaneous manufactured articles Edible vegetables and certain roots and tubers Dairy products; birds' eggs; natural honey; edible products nes Electrical machinery equipment parts thereof; sound recorder etc Products of the milling industry; malt; starches; insulin; wheat gluten	3.10 17.65 10.59 3.54 2.44 2.36 1.69 1.47 1.06 0.68 0.56 0.56 0.53 0.39 0.37 0.33
	Uganda	4011 2 digits 10 24 44 30 48 12 72 34 15 33 96 07 04 85 11 22	Cereals Tobacco and manufactured tobacco substitutes Wood and articles of wood; wood charcoal Pharmaceutical products Paper & paperboard; art of paper pulp, paper/paperboard Oil seed, oleaginous fruits; miscellaneous grains, seeds, fruits, etc Iron and steel Soap, organic surface-active agents, washing preparations, etc Animal/vegetable fats & oil & their cleavage products; etc Essential oils & resinoids; perfumery, cosmetic/toilet preparations Miscellaneous manufactured articles Edible vegetables and certain roots and tubers Dairy products; birds' eggs; natural honey; edible products nes Electrical machinery equipment parts thereof; sound recorder etc Products of the milling industry; malt; starches; insulin; wheat gluten Beverages, spirits and vinegar	3.10 17.65 10.59 3.54 2.44 2.36 1.69 1.47 1.06 0.68 0.56 0.56 0.53 0.39 0.37 0.33 0.27
	Uganda	4011 2 digits 10 24 44 30 48 12 72 34 15 33 96 07 04 85 11 22 39	Cereals Tobacco and manufactured tobacco substitutes Wood and articles of wood; wood charcoal Pharmaceutical products Paper & paperboard; art of paper pulp, paper/paperboard Oil seed, oleaginous fruits; miscellaneous grains, seeds, fruits, etc Iron and steel Soap, organic surface-active agents, washing preparations, etc Animal/vegetable fats & oil & their cleavage products; etc Essential oils & resinoids; perfumery, cosmetic/toilet preparations Miscellaneous manufactured articles Edible vegetables and certain roots and tubers Dairy products; birds' eggs; natural honey; edible products nes Electrical machinery equipment parts thereof; sound recorder etc Products of the milling industry; malt; starches; insulin; wheat gluten Beverages, spirits and vinegar Plastics and articles thereof	3.10 17.65 10.59 3.54 2.44 2.36 1.69 1.47 1.06 0.68 0.56 0.56 0.53 0.39 0.37 0.33 0.27 0.25
	Uganda	4011 2 digits 10 24 44 30 48 12 72 34 15 33 96 07 04 85 11 22 39 23	New pneumatic tyres, of rubber Cereals Tobacco and manufactured tobacco substitutes Wood and articles of wood; wood charcoal Pharmaceutical products Paper & paperboard; art of paper pulp, paper/paperboard Oil seed, oleaginous fruits; miscellaneous grains, seeds, fruits, etc Iron and steel Soap, organic surface-active agents, washing preparations, etc Animal/vegetable fats & oil & their cleavage products; etc Essential oils & resinoids; perfumery, cosmetic/toilet preparations Miscellaneous manufactured articles Edible vegetables and certain roots and tubers Dairy products; birds' eggs; natural honey; edible products nes Electrical machinery equipment parts thereof; sound recorder etc Products of the milling industry; malt; starches; insulin; wheat gluten Beverages, spirits and vinegar Plastics and articles thereof Residues & waste from the food industries; prepared animal fodder	3.10 17.65 10.59 3.54 2.44 2.36 1.69 1.47 1.06 0.68 0.56 0.53 0.39 0.37 0.33 0.27 0.25 0.23
	Uganda	4011 2 digits 10 24 44 30 48 12 72 34 15 33 96 07 04 85 11 22 39 23 09	Cereals Tobacco and manufactured tobacco substitutes Wood and articles of wood; wood charcoal Pharmaceutical products Paper & paperboard; art of paper pulp, paper/paperboard Oil seed, oleaginous fruits; miscellaneous grains, seeds, fruits, etc Iron and steel Soap, organic surface-active agents, washing preparations, etc Animal/vegetable fats & oil & their cleavage products; etc Essential oils & resinoids; perfumery, cosmetic/toilet preparations Miscellaneous manufactured articles Edible vegetables and certain roots and tubers Dairy products; birds' eggs; natural honey; edible products nes Electrical machinery equipment parts thereof; sound recorder etc Products of the milling industry; malt; starches; insulin; wheat gluten Beverages, spirits and vinegar Plastics and articles thereof Residues & waste from the food industries; prepared animal fodder Coffee, tea, mate and spices	3.10 17.65 10.59 3.54 2.44 2.36 1.69 1.47 1.06 0.56 0.56 0.53 0.39 0.37 0.33 0.27 0.25 0.23 0.22
	Uganda	4011 2 digits 10 24 44 30 48 12 72 34 15 33 96 07 04 85 11 22 39 23	New pneumatic tyres, of rubber Cereals Tobacco and manufactured tobacco substitutes Wood and articles of wood; wood charcoal Pharmaceutical products Paper & paperboard; art of paper pulp, paper/paperboard Oil seed, oleaginous fruits; miscellaneous grains, seeds, fruits, etc Iron and steel Soap, organic surface-active agents, washing preparations, etc Animal/vegetable fats & oil & their cleavage products; etc Essential oils & resinoids; perfumery, cosmetic/toilet preparations Miscellaneous manufactured articles Edible vegetables and certain roots and tubers Dairy products; birds' eggs; natural honey; edible products nes Electrical machinery equipment parts thereof; sound recorder etc Products of the milling industry; malt; starches; insulin; wheat gluten Beverages, spirits and vinegar Plastics and articles thereof Residues & waste from the food industries; prepared animal fodder	3.10 17.65 10.59 3.54 2.44 2.36 1.69 1.47 1.06 0.68 0.56 0.53 0.39 0.37 0.33 0.27 0.25 0.23

TABLE 5B: INTRA-EAC TRADE OF THE MAJOR TWENTY IMPORTS, 2015 (VALUES IN US\$ MILLION)

Partner state	Ctry of Origin		Description of Goods	CIF Values
		4 digits		
		2401	Unmanufactured tobacco; tobacco refuse	10.59
		3004	Medicaments of mixed or unmixed products, for retail sale	2.44
		4821	Paper or paperboard labels of all kinds, whether or not printed	2.18
		4404	Hoopwood; split poles; piles, etc; wooden sticks, etc; chipwood	1.85
		4403	Wood in the rough or roughly squared	1.68
		7210	Rolled iron or non-alloy steel, >=600mm wide, clad, plated or coated	1.45
		3401	Soap; organic surface-active products in bars, etc; paper with soap,etc	0.90
		1211	Plants and parts of plants, of a kind used in perfumery, pharmacy,etc	0.81
		1511	Palm oil and its fractions whether or not refined not chemically modified	0.59
		9619	#N/A	0.56
		1209	Seeds, fruits and spores, of a kind used for sowing	0.46
		0713	Dried leguminous vegetables, shelled	0.32
		3305	Preparations for use on the hair	0.32
		1102	Cereal flours, (excl. Wheat or meslin)	0.30
		1207	Other oil seeds and oleaginous fruits	0.28
		3304	Beauty, make-up, skin-care (incl. suntan), manicure preparations	0.25
		2304	Oil cake from soya bean oil	0.23
		2201	Waters, (incl. mineral waters and aerated waters); ice and snow	0.23
		0902	Tea	0.22
	Burundi	2 digits		
		85	Electrical machinery equipment parts thereof; sound recorder, etc	0.41
		12	Oil seed, oleaginous fruits; miscellaneous grains, seeds, fruits, etc	0.32
		27	Mineral fuels, oils & product of their distillation,etc	0.26
		22	Beverages, spirits and vinegar	0.13
		38	Miscellaneous chemical products	0.07
		48	Paper & paperboard; art of paper pulp, paper/paperboard	0.03
		94	Furniture; bedding, mattress, mattress support, cushion, etc	0.01
		73	Articles of iron and steel	0.01
		39	Plastics and articles thereof	0.01
		34	Soap, organic surface-active agents, washing preparations, etc	0.01
		87	Vehicles other than railway/tramway roll-stock, parts & accessories	0.00
		84	Nuclear reactors, boilers, machinery & mechanical appliance; parts	0.00
		83	Miscellaneous articles of base metal	0.00
		92	Musical instruments; parts and access of such articles	0.00
		70	Glass and glassware	0.00
		64	Footwear, gaiters and the like; parts of such articles	0.00
		97	Works of art, collectors' pieces and antiques	0.00
		61	Art of apparel & clothing access, knitted or crocheted	0.00
		76	Aluminium and articles thereof	0.00
		69	Ceramic products	0.00
		4 digits		
		8517	Electrical apparatus for line telephony or line telegraphy	0.41
		1211	Plants and parts of plants, of a kind used in perfumery, pharmacy,etc	0.32
		2714	Bitumen and asphalt, natural; bituminous or oil shale; asphaltites	0.26
		2203	Beer made from malt	0.13
		3824	Prepared binders for foundry mould or cores	0.07
		4811	Paper, paperboard, etc, coated, in rolls or sheets, nes	0.07
		7308	Iron/steel structures and parts thereof; plates, rods Thereof	0.03
		3401	Soap; organic surface-active products in bars, etc; paper with soap,etc	0.01
		3920	Other plates, of plastics, not reinforced, etc	0.00

TABLE 5B: INTRA-EAC TRADE OF THE MAJOR TWENTY IMPORTS, 2015 (VALUES IN US\$ MILLION)

Partner state	Ctry of Origin	HS level	Description of Goods	CIF Value
ānzania	Kenya	2 digits		
		73	Articles of iron and steel	5.98
		94	Furniture; bedding, mattress, mattress support, cushion, etc	5.64
		31	Fertilisers	5.40
		04	Dairy products; birds' eggs; natural honey; edible products	4.61
		63	Other made up textile articles; sets; worn clothing, etc	4.48
		3004	Medicaments of mixed or unmixed products, for retail sale	29.90
		3923	Articles for conveyance or packing of goods, of plastics	15.43
		2710	Petroleum oils and oils obtained from bituminous minerals, other than crude	12.66
		3401	Soap; organic surface-active products in bars, etc; paper with soap,etc	11.88
		1704	Sugar confectionery (incl. white chocolate), not containing cocoa	10.45
		8507	Electric accumulators (incl. separators thereof)	9.84
		2501	Salt/pure sodium chloride whether or not containing anti-caking agents;	8.74
			seawater	
		3402	Non-soap surface-active agents; washing preparations in powder, liquid, etc	7.26
		8309	Stoppers, caps and lids, capsules for bottles. Of base metal	6.83
		1517	Margarine; edible preparations of animal or vegetable fats or oils, nes	5.99
		8431	Parts suitable for use with the machinery of 84.25 to 84.30	5.90
		3105	Mineral or chemical fertilizers, nes; other fertilizers; goods =<10kg	5.31
		1511	Palm oil and its fractions whether or not refined not chemically modified	5.06
		8716	Trailers and semi-trailers; other vehicles, not mechanically propelled	4.91
		4819	Cartons, boxes, etc; box files, etc, of paper, paperboard, etc	4.62
		7615	Table, kitchen, household and sanitary articles of aluminium	4.40
		2836	Carbonates; peroxocarbonates; commercial ammonium carbonate	4.00
		0401	Milk and cream, not concentrated or sweetened	3.74
		3920	Other plates, of plastics, not reinforced, etc	3.49
		1011	New pneumatic tyres, of rubber	3.10
_		4011	inew pricarriatic tyres, or rabber	3.10
	Uganda	2 digits	new predimate cyces, or rabber	3.10
	Uganda		Cereals	17.65
	Uganda	2 digits		
	Uganda	2 digits	Cereals	17.65
	Uganda	2 digits 10 24	Cereals Tobacco and manufactured tobacco substitutes	17.65 10.59
	Uganda	2 digits 10 24 44 30	Cereals Tobacco and manufactured tobacco substitutes Wood and articles of wood; wood charcoal Pharmaceutical products	17.65 10.59 3.54 2.44
	Uganda	2 digits 10 24 44	Cereals Tobacco and manufactured tobacco substitutes Wood and articles of wood; wood charcoal Pharmaceutical products Paper & paperboard; art of paper pulp, paper/paperboard	17.65 10.59 3.54
	Uganda	2 digits 10 24 44 30 48 12	Cereals Tobacco and manufactured tobacco substitutes Wood and articles of wood; wood charcoal Pharmaceutical products Paper & paperboard; art of paper pulp, paper/paperboard Oil seed, oleaginous fruits; miscellaneous grains, seeds, fruits, etc	17.65 10.59 3.54 2.44 2.36 1.69
	Uganda	2 digits 10 24 44 30 48 12 72	Cereals Tobacco and manufactured tobacco substitutes Wood and articles of wood; wood charcoal Pharmaceutical products Paper & paperboard; art of paper pulp, paper/paperboard Oil seed, oleaginous fruits; miscellaneous grains, seeds, fruits, etc Iron and steel	17.65 10.59 3.54 2.44 2.36 1.69 1.47
	Uganda	2 digits 10 24 44 30 48 12 72 34	Cereals Tobacco and manufactured tobacco substitutes Wood and articles of wood; wood charcoal Pharmaceutical products Paper & paperboard; art of paper pulp, paper/paperboard Oil seed, oleaginous fruits; miscellaneous grains, seeds, fruits, etc Iron and steel Soap, organic surface-active agents, washing preparations, etc	17.65 10.59 3.54 2.44 2.36 1.69 1.47 1.06
	Uganda	2 digits 10 24 44 30 48 12 72 34 15	Cereals Tobacco and manufactured tobacco substitutes Wood and articles of wood; wood charcoal Pharmaceutical products Paper & paperboard; art of paper pulp, paper/paperboard Oil seed, oleaginous fruits; miscellaneous grains, seeds, fruits, etc Iron and steel Soap, organic surface-active agents, washing preparations, etc Animal/vegetable fats & oil & their cleavage products; etc	17.65 10.59 3.54 2.44 2.36 1.69 1.47 1.06 0.68
	Uganda	2 digits 10 24 44 30 48 12 72 34 15 33	Cereals Tobacco and manufactured tobacco substitutes Wood and articles of wood; wood charcoal Pharmaceutical products Paper & paperboard; art of paper pulp, paper/paperboard Oil seed, oleaginous fruits; miscellaneous grains, seeds, fruits, etc Iron and steel Soap, organic surface-active agents, washing preparations, etc Animal/vegetable fats & oil & their cleavage products; etc Essential oils & resinoids; perfumery, cosmetic/toilet preparations	17.65 10.59 3.54 2.44 2.36 1.69 1.47 1.06 0.68 0.56
	Uganda	2 digits 10 24 44 30 48 12 72 34 15 33 96	Cereals Tobacco and manufactured tobacco substitutes Wood and articles of wood; wood charcoal Pharmaceutical products Paper & paperboard; art of paper pulp, paper/paperboard Oil seed, oleaginous fruits; miscellaneous grains, seeds, fruits, etc Iron and steel Soap, organic surface-active agents, washing preparations, etc Animal/vegetable fats & oil & their cleavage products; etc Essential oils & resinoids; perfumery, cosmetic/toilet preparations Miscellaneous manufactured articles	17.65 10.59 3.54 2.44 2.36 1.69 1.47 1.06 0.68 0.56
	Uganda	2 digits 10 24 44 30 48 12 72 34 15 33 96 07	Cereals Tobacco and manufactured tobacco substitutes Wood and articles of wood; wood charcoal Pharmaceutical products Paper & paperboard; art of paper pulp, paper/paperboard Oil seed, oleaginous fruits; miscellaneous grains, seeds, fruits, etc Iron and steel Soap, organic surface-active agents, washing preparations, etc Animal/vegetable fats & oil & their cleavage products; etc Essential oils & resinoids; perfumery, cosmetic/toilet preparations Miscellaneous manufactured articles Edible vegetables and certain roots and tubers	17.65 10.59 3.54 2.44 2.36 1.69 1.47 1.06 0.68 0.56 0.56
	Uganda	2 digits 10 24 44 30 48 12 72 34 15 33 96 07	Cereals Tobacco and manufactured tobacco substitutes Wood and articles of wood; wood charcoal Pharmaceutical products Paper & paperboard; art of paper pulp, paper/paperboard Oil seed, oleaginous fruits; miscellaneous grains, seeds, fruits, etc Iron and steel Soap, organic surface-active agents, washing preparations, etc Animal/vegetable fats & oil & their cleavage products; etc Essential oils & resinoids; perfumery, cosmetic/toilet preparations Miscellaneous manufactured articles Edible vegetables and certain roots and tubers Dairy products; birds' eggs; natural honey; edible products nes	17.65 10.59 3.54 2.44 2.36 1.69 1.47 1.06 0.68 0.56 0.56 0.53
	Uganda	2 digits 10 24 44 30 48 12 72 34 15 33 96 07 04 85	Cereals Tobacco and manufactured tobacco substitutes Wood and articles of wood; wood charcoal Pharmaceutical products Paper & paperboard; art of paper pulp, paper/paperboard Oil seed, oleaginous fruits; miscellaneous grains, seeds, fruits, etc Iron and steel Soap, organic surface-active agents, washing preparations, etc Animal/vegetable fats & oil & their cleavage products; etc Essential oils & resinoids; perfumery, cosmetic/toilet preparations Miscellaneous manufactured articles Edible vegetables and certain roots and tubers Dairy products; birds' eggs; natural honey; edible products nes Electrical machinery equipment parts thereof; sound recorder etc	17.65 10.59 3.54 2.44 2.36 1.69 1.47 1.06 0.68 0.56 0.56 0.53 0.39
	Uganda	2 digits 10 24 44 30 48 12 72 34 15 33 96 07 04 85	Cereals Tobacco and manufactured tobacco substitutes Wood and articles of wood; wood charcoal Pharmaceutical products Paper & paperboard; art of paper pulp, paper/paperboard Oil seed, oleaginous fruits; miscellaneous grains, seeds, fruits, etc Iron and steel Soap, organic surface-active agents, washing preparations, etc Animal/vegetable fats & oil & their cleavage products; etc Essential oils & resinoids; perfumery, cosmetic/toilet preparations Miscellaneous manufactured articles Edible vegetables and certain roots and tubers Dairy products; birds' eggs; natural honey; edible products nes Electrical machinery equipment parts thereof; sound recorder etc Products of the milling industry; malt; starches; insulin; wheat gluten	17.65 10.59 3.54 2.44 2.36 1.69 1.47 1.06 0.68 0.56 0.56 0.53 0.39 0.37
	Uganda	2 digits 10 24 44 30 48 12 72 34 15 33 96 07 04 85 11 22	Cereals Tobacco and manufactured tobacco substitutes Wood and articles of wood; wood charcoal Pharmaceutical products Paper & paperboard; art of paper pulp, paper/paperboard Oil seed, oleaginous fruits; miscellaneous grains, seeds, fruits, etc Iron and steel Soap, organic surface-active agents, washing preparations, etc Animal/vegetable fats & oil & their cleavage products; etc Essential oils & resinoids; perfumery, cosmetic/toilet preparations Miscellaneous manufactured articles Edible vegetables and certain roots and tubers Dairy products; birds' eggs; natural honey; edible products nes Electrical machinery equipment parts thereof; sound recorder etc Products of the milling industry; malt; starches; insulin; wheat gluten Beverages, spirits and vinegar	17.65 10.59 3.54 2.44 2.36 1.69 1.47 1.06 0.68 0.56 0.56 0.53 0.39 0.37 0.33
	Uganda	2 digits 10 24 44 30 48 12 72 34 15 33 96 07 04 85 11 22 39	Cereals Tobacco and manufactured tobacco substitutes Wood and articles of wood; wood charcoal Pharmaceutical products Paper & paperboard; art of paper pulp, paper/paperboard Oil seed, oleaginous fruits; miscellaneous grains, seeds, fruits, etc Iron and steel Soap, organic surface-active agents, washing preparations, etc Animal/vegetable fats & oil & their cleavage products; etc Essential oils & resinoids; perfumery, cosmetic/toilet preparations Miscellaneous manufactured articles Edible vegetables and certain roots and tubers Dairy products; birds' eggs; natural honey; edible products nes Electrical machinery equipment parts thereof; sound recorder etc Products of the milling industry; malt; starches; insulin; wheat gluten Beverages, spirits and vinegar Plastics and articles thereof	17.65 10.59 3.54 2.44 2.36 1.69 1.47 1.06 0.68 0.56 0.56 0.53 0.39 0.37 0.33 0.27
	Uganda	2 digits 10 24 44 30 48 12 72 34 15 33 96 07 04 85 11 22 39 23	Cereals Tobacco and manufactured tobacco substitutes Wood and articles of wood; wood charcoal Pharmaceutical products Paper & paperboard; art of paper pulp, paper/paperboard Oil seed, oleaginous fruits; miscellaneous grains, seeds, fruits, etc Iron and steel Soap, organic surface-active agents, washing preparations, etc Animal/vegetable fats & oil & their cleavage products; etc Essential oils & resinoids; perfumery, cosmetic/toilet preparations Miscellaneous manufactured articles Edible vegetables and certain roots and tubers Dairy products; birds' eggs; natural honey; edible products nes Electrical machinery equipment parts thereof; sound recorder etc Products of the milling industry; malt; starches; insulin; wheat gluten Beverages, spirits and vinegar Plastics and articles thereof Residues & waste from the food industries; prepared animal fodder	17.65 10.59 3.54 2.44 2.36 1.69 1.47 1.06 0.68 0.56 0.56 0.39 0.37 0.33 0.27 0.25
	Uganda	2 digits 10 24 44 30 48 12 72 34 15 33 96 07 04 85 11 22 39 23 09	Cereals Tobacco and manufactured tobacco substitutes Wood and articles of wood; wood charcoal Pharmaceutical products Paper & paperboard; art of paper pulp, paper/paperboard Oil seed, oleaginous fruits; miscellaneous grains, seeds, fruits, etc Iron and steel Soap, organic surface-active agents, washing preparations, etc Animal/vegetable fats & oil & their cleavage products; etc Essential oils & resinoids; perfumery, cosmetic/toilet preparations Miscellaneous manufactured articles Edible vegetables and certain roots and tubers Dairy products; birds' eggs; natural honey; edible products nes Electrical machinery equipment parts thereof; sound recorder etc Products of the milling industry; malt; starches; insulin; wheat gluten Beverages, spirits and vinegar Plastics and articles thereof Residues & waste from the food industries; prepared animal fodder Coffee, tea, mate and spices	17.65 10.59 3.54 2.44 2.36 1.69 1.47 1.06 0.56 0.56 0.53 0.39 0.37 0.33 0.27 0.25 0.22
	Uganda	2 digits 10 24 44 30 48 12 72 34 15 33 96 07 04 85 11 22 39 23	Cereals Tobacco and manufactured tobacco substitutes Wood and articles of wood; wood charcoal Pharmaceutical products Paper & paperboard; art of paper pulp, paper/paperboard Oil seed, oleaginous fruits; miscellaneous grains, seeds, fruits, etc Iron and steel Soap, organic surface-active agents, washing preparations, etc Animal/vegetable fats & oil & their cleavage products; etc Essential oils & resinoids; perfumery, cosmetic/toilet preparations Miscellaneous manufactured articles Edible vegetables and certain roots and tubers Dairy products; birds' eggs; natural honey; edible products nes Electrical machinery equipment parts thereof; sound recorder etc Products of the milling industry; malt; starches; insulin; wheat gluten Beverages, spirits and vinegar Plastics and articles thereof Residues & waste from the food industries; prepared animal fodder	17.65 10.59 3.54 2.44 2.36 1.69 1.47 1.06 0.68 0.56 0.56 0.53 0.39 0.37 0.33 0.27 0.25

TABLE 5B: INTRA-EAC TRADE OF THE MAJOR TWENTY IMPORTS, 2015 (VALUES IN US\$ MILLION)

Partner state	Ctry of Origin	HS level	Description of Goods	CIF Values
		4 digits		
		2401	Unmanufactured tobacco; tobacco refuse	10.59
		3004	Medicaments of mixed or unmixed products, for retail sale	2.44
		4821	Paper or paperboard labels of all kinds, whether or not printed	2.18
		4404	Hoopwood; split poles; piles, etc; wooden sticks, etc; chipwood	1.85
		4403	Wood in the rough or roughly squared	1.68
		7210	Rolled iron or non-alloy steel, >=600mm wide, clad, plated or coated	1.45
		3401	Soap; organic surface-active products in bars, etc; paper with soap,etc	0.90
		1211	Plants and parts of plants, of a kind used in perfumery, pharmacy,etc	0.81
		1511	Palm oil and its fractions whether or not refined not chemically modified	0.59
		9619	#N/A	0.56
		1209	Seeds, fruits and spores, of a kind used for sowing	0.46
		0713	Dried leguminous vegetables, shelled	0.32
		3305	Preparations for use on the hair	0.32
		1102	Cereal flours, (excl. Wheat or meslin)	0.30
		1207	Other oil seeds and oleaginous fruits	0.30
		3304	Beauty, make-up, skin-care (incl. suntan), manicure preparations	0.25
		2304	Oil cake from soya bean oil	0.25
		2201	Waters, (incl. mineral waters and aerated waters); ice and snow	0.23
	D !!	0902	Tea	0.22
	Burundi	2 digits		
		85	Electrical machinery equipment parts thereof; sound recorder, etc	0.41
		12	Oil seed, oleaginous fruits; miscellaneous grains, seeds, fruits, etc	0.32
		27	Mineral fuels, oils & product of their distillation,etc	0.26
		22	Beverages, spirits and vinegar	0.13
		38	Miscellaneous chemical products	0.07
		48	Paper & paperboard; art of paper pulp, paper/paperboard	0.03
		94	Furniture; bedding, mattress, mattress support, cushion, etc	0.01
		73	Articles of iron and steel	0.01
		39	Plastics and articles thereof	0.01
		34	Soap, organic surface-active agents, washing preparations, etc	0.01
		87	Vehicles other than railway/tramway roll-stock, parts & accessories	0.00
		84	Nuclear reactors, boilers, machinery & mechanical appliance; parts	0.00
		83	Miscellaneous articles of base metal	0.00
		92	Musical instruments; parts and access of such articles	0.00
		70	Glass and glassware	0.00
		64	Footwear, gaiters and the like; parts of such articles	0.00
		97	Works of art, collectors' pieces and antiques	0.00
		61	Art of apparel & clothing access, knitted or crocheted	0.00
		76	Aluminium and articles thereof	0.00
		69	Ceramic products	0.00
		4 digits		
		8517	Electrical apparatus for line telephony or line telegraphy	0.41
		1211	Plants and parts of plants, of a kind used in perfumery, pharmacy,etc	0.32
		2714	Bitumen and asphalt, natural; bituminous or oil shale; asphaltites	0.26
		2203	Beer made from malt	0.13
		3824	Prepared binders for foundry mould or cores	0.07
		4811	Paper, paperboard, etc, coated, in rolls or sheets, nes	0.03
		7308	Iron/steel structures and parts thereof; plates, rods Thereof	0.03
		3401	Soap; organic surface-active products in bars, etc; paper with soap,etc	0.01
	I	7-01	Soup, organic surface active products in pars, etc, paper with soup,etc	0.01

TABLE 5B: INTRA-EAC TRADE OF THE MAJOR TWENTY IMPORTS, 2015 (VALUES IN US\$ MILLION)

Partner state	Ctry of Origin	HS level	Description of Goods	CIF Values
r driffer state	etry or origin	4 digits	Description of Goods	Cii Valaes
		9403	Other furniture and parts thereof	0.00
		8703	Motor cars and other motor vehicles for the transport of persons	0.00
		9404	Mattress supports; articles of bedding, sprung, stuffed, etc	0.00
		8304	Filing cabinets, desk equipments, of base metal	0.00
		8418	Refrigerators, freezers, etc; heat pumps (excl. air conditioners)	0.00
		8431	Parts suitable for use with the machinery of 84.25 to 84.30	0.00
		9405	Lamps and lighting fittings, nes; illuminated signs, name-plates, etc	0.00
		7013	Glassware used for table, kitchen, toilet, office., nes	0.00
		9701	Paintings, drawings, pastels, collages, etc, done entirely by hand	0.00
		9207	Musical instruments with electrically produced or amplified sound	0.00
		7615	Table, kitchen, household and sanitary articles.of aluminium	0.00
	Rwanda	2 digits		
		12	Oil seed, oleaginous fruits; miscellaneous grains, seeds, fruits, etc	0.72
		70	Glass and glassware	0.18
		85	Electrical machinery equipment parts thereof; sound recorder, etc	0.18
		23	Residues & waste from the food industries; prepared animal fodder	0.08
		41	Raw hides and skins (other than fur skins) and leather	0.06
		29	Organic chemicals	0.03
		86	Railway/tramway locomotives, rolling-stock & parts thereof, etc	0.02
		84	Nuclear reactors, boilers, machinery & mechanical appliance; parts	0.01
		10	Cereals	0.01
		82	Tool, implement, cutlery, spoon & fork, of base metal etc	0.01
		73	Articles of iron and steel	0.01
		39	Plastics and articles thereof	0.00
		48	Paper & paperboard; art of paper pulp, paper/paperboard	0.00
		94	Furniture; bedding, mattress, mattress support, cushion, etc	0.00
		63	Other made up textile articles; sets; worn clothing, etc	0.00
		44	Wood and articles of wood; wood charcoal	0.00
		49	Printed books, newspapers, pictures & other products, etc	0.00
		42	Articles of leather; saddlery/harness; travel goods, etc	0.00
		97	Works of art, collectors' pieces and antiques	0.00
		61	Art of apparel & clothing access, knitted or crocheted	0.00
		4 digits		
		1208	Flours and meals of oil seeds or oleaginous fruits (excl. mustard)	0.70
		7001	Cullet and other waste of glass	0.18
		8502	Electric generating sets and rotary converters	0.13
		2304	Oil cake from soya bean oil	0.08
		4101	Raw hides and skins of bovine or equine animals, not tanned	0.06
		8517	Electrical apparatus for line telephony or line telegraphy	0.04
		2939	Vegetable alkaloids and their salts, ethers, esters and derivatives	0.03
		8609	Containers for transport of one or more modes of transport	0.02
		1201	Soya beans	0.02
		1006	Rice	0.01
		8443	Printing machinery; machines for uses ancillary to printing	0.01
		8205	Hand tools, nes; blow lamps; vices, clamps, etc; anvils, etc	0.01
		7323	Table, kitchen or household articles and parts thereof of iron or steel	0.01
		8538	Parts suitable for use with the apparatus of 85.35, 85.36 or 85.37	0.00
		8471	Automatic data processing machines; magnetic readers, nes	0.00

TABLE 5B: INTRA-EAC TRADE OF THE MAJOR TWENTY IMPORTS, 2015 (VALUES IN US\$ MILLION)

	Ctry of Origin		Description of Goods	CIF Values
		4 digits		
		8525	Radio-communication/television transmission apparatus; tv cameras	0.00
		8409	Parts suitable for use with engines of 84.07 or 84.08	0.00
		3924	Tableware, kitchenware and toilet articles, of plastics	0.00
		7020	Other articles of glass	0.00
		8542	Electronic integrated circuits and micro assemblies	0.00
Burundi	Kenya	2 digit		
		27	Mineral fuels, oils & product of their distillation, etc	10.00
		72	Iron and steel	4.93
		31	Fertilisers	4.55
		39	Plastics and articles thereof	4.35
		73	Articles of iron or steel.	3.08
		48	Paper & paperboard; art of paper pulp, paper/paperboard	2.53
		83	Miscellaneous articles of base metal	1.71
	34	Soap, organic surface-active agents, washing preparations, etc	1.43	
		17	Sugars and sugar confectionery	1.38
		30	Pharmaceutical products	1.33
		84	Nuclear reactors, boilers, machinery & mechanical appliance; parts	1.28
		32	Tanning/dyeing extract; tannins & derivatives; pigments, etc	1.03
		15	Animal/vegetable fats & oils & their cleavage products,etc	1.02
		85	Electrical machinery equipment parts thereof; sound recorder, etc	1.00
		21	Miscellaneous edible preparations.	0.91
		49	Printed books, newspapers, pictures and other products of the printing industry; manuscripts, typescripts and Plans	0.77
		28	Inorganic chem; compounds of precious metals, radioactive elements, etc	0.76
		64	Footwear, gaiters and the like; parts of such articles.	0.63
		40	Rubber and articles thereof.	0.58
		90	Optical, photographic, cinematographic, measuring, etc instruments and apparatus	0.54
		4 digit		
		2710	Petroleum oils and oils obtained from bituminous minerals, other than crude;	
		2/10	preparation	9.86
		3105		9.86 4.37
		3105 3923	preparation Mineral or chemical fertilisers containing two or three of the fertilising elements Articles for the conveyance or packing of goods, of plastics; stoppers, lids, caps	4.37 2.89
		3105	preparation Mineral or chemical fertilisers containing two or three of the fertilising elements	4.37
		3105 3923	preparation Mineral or chemical fertilisers containing two or three of the fertilising elements Articles for the conveyance or packing of goods, of plastics; stoppers, lids, caps Other tubes, pipes and hollow profiles (for example, open seam or welded, riveted or	4.37 2.89
		3105 3923 7306	preparation Mineral or chemical fertilisers containing two or three of the fertilising elements Articles for the conveyance or packing of goods, of plastics; stoppers, lids, caps Other tubes, pipes and hollow profiles (for example, open seam or welded, riveted or similarly closed) Flat-rolled products of iron or non-alloy steel, of a width of 600 mm or more, clad, plated	4.37 2.89 2.68
		3105 3923 7306 7210	preparation Mineral or chemical fertilisers containing two or three of the fertilising elements Articles for the conveyance or packing of goods, of plastics; stoppers, lids, caps Other tubes, pipes and hollow profiles (for example, open seam or welded, riveted or similarly closed) Flat-rolled products of iron or non-alloy steel, of a width of 600 mm or more, clad, plated or coated	4.37 2.89 2.68 2.41
		3105 3923 7306 7210 8309	preparation Mineral or chemical fertilisers containing two or three of the fertilising elements Articles for the conveyance or packing of goods, of plastics; stoppers, lids, caps Other tubes, pipes and hollow profiles (for example, open seam or welded, riveted or similarly closed) Flat-rolled products of iron or non-alloy steel, of a width of 600 mm or more, clad, plated or coated Stoppers, caps and lids (including crown corks, screw caps and pouring stoppers)	4.37 2.89 2.68 2.41 1.71
		3105 3923 7306 7210 8309 1704	preparation Mineral or chemical fertilisers containing two or three of the fertilising elements Articles for the conveyance or packing of goods, of plastics; stoppers, lids, caps Other tubes, pipes and hollow profiles (for example, open seam or welded, riveted or similarly closed) Flat-rolled products of iron or non-alloy steel, of a width of 600 mm or more, clad, plated or coated Stoppers, caps and lids (including crown corks, screw caps and pouring stoppers) Sugar confectionery (including white chocolate), not containing cocoa. Registers, account books, note books, order books, receipt books, letter pads, memorandums Medicaments (excluding goods of heading 30.02, 30.05 or 30.06) consisting of mixed or	2.89 2.68 2.41 1.71 1.37
		3105 3923 7306 7210 8309 1704 4820	preparation Mineral or chemical fertilisers containing two or three of the fertilising elements Articles for the conveyance or packing of goods, of plastics; stoppers, lids, caps Other tubes, pipes and hollow profiles (for example, open seam or welded, riveted or similarly closed) Flat-rolled products of iron or non-alloy steel, of a width of 600 mm or more, clad, plated or coated Stoppers, caps and lids (including crown corks, screw caps and pouring stoppers) Sugar confectionery (including white chocolate), not containing cocoa. Registers, account books, note books, order books, receipt books, letter pads, memorandums Medicaments (excluding goods of heading 30.02, 30.05 or 30.06) consisting of mixed or unmixed for retail sale Organic surface-active agents (other than soap); surface-active preparations, washing	2.89 2.68 2.41 1.71 1.37 1.36
		3105 3923 7306 7210 8309 1704 4820 3004	Mineral or chemical fertilisers containing two or three of the fertilising elements Articles for the conveyance or packing of goods, of plastics; stoppers, lids, caps Other tubes, pipes and hollow profiles (for example, open seam or welded, riveted or similarly closed) Flat-rolled products of iron or non-alloy steel, of a width of 600 mm or more, clad, plated or coated Stoppers, caps and lids (including crown corks, screw caps and pouring stoppers) Sugar confectionery (including white chocolate), not containing cocoa. Registers, account books, note books, order books, receipt books, letter pads, memorandums Medicaments (excluding goods of heading 30.02, 30.05 or 30.06) consisting of mixed or unmixed for retail sale Organic surface-active agents (other than soap); surface-active preparations, washing preparations	4.37 2.89 2.68 2.41 1.71 1.37 1.36
		3105 3923 7306 7210 8309 1704 4820 3004	preparation Mineral or chemical fertilisers containing two or three of the fertilising elements Articles for the conveyance or packing of goods, of plastics; stoppers, lids, caps Other tubes, pipes and hollow profiles (for example, open seam or welded, riveted or similarly closed) Flat-rolled products of iron or non-alloy steel, of a width of 600 mm or more, clad, plated or coated Stoppers, caps and lids (including crown corks, screw caps and pouring stoppers) Sugar confectionery (including white chocolate), not containing cocoa. Registers, account books, note books, order books, receipt books, letter pads, memorandums Medicaments (excluding goods of heading 30.02, 30.05 or 30.06) consisting of mixed or unmixed for retail sale Organic surface-active agents (other than soap); surface-active preparations, washing	4.37 2.89 2.68 2.41 1.71 1.37 1.36 1.31
		3105 3923 7306 7210 8309 1704 4820 3004 3402 4819	Mineral or chemical fertilisers containing two or three of the fertilising elements Articles for the conveyance or packing of goods, of plastics; stoppers, lids, caps Other tubes, pipes and hollow profiles (for example, open seam or welded, riveted or similarly closed) Flat-rolled products of iron or non-alloy steel, of a width of 600 mm or more, clad, plated or coated Stoppers, caps and lids (including crown corks, screw caps and pouring stoppers) Sugar confectionery (including white chocolate), not containing cocoa. Registers, account books, note books, order books, receipt books, letter pads, memorandums Medicaments (excluding goods of heading 30.02, 30.05 or 30.06) consisting of mixed or unmixed for retail sale Organic surface-active agents (other than soap); surface-active preparations, washing preparations Cartons, boxes, cases, bags and other packing containers, of paper, paperboard, cellulose	4.37 2.89 2.68 2.41 1.71 1.37 1.36 1.31 1.12
		3105 3923 7306 7210 8309 1704 4820 3004 3402 4819 2106 7216	Mineral or chemical fertilisers containing two or three of the fertilising elements Articles for the conveyance or packing of goods, of plastics; stoppers, lids, caps Other tubes, pipes and hollow profiles (for example, open seam or welded, riveted or similarly closed) Flat-rolled products of iron or non-alloy steel, of a width of 600 mm or more, clad, plated or coated Stoppers, caps and lids (including crown corks, screw caps and pouring stoppers) Sugar confectionery (including white chocolate), not containing cocoa. Registers, account books, note books, order books, receipt books, letter pads, memorandums Medicaments (excluding goods of heading 30.02, 30.05 or 30.06) consisting of mixed or unmixed for retail sale Organic surface-active agents (other than soap); surface-active preparations, washing preparations Cartons, boxes, cases, bags and other packing containers, of paper, paperboard, cellulose Food preparations not elsewhere specified or included. Angles, shapes and sections of iron or non-alloy steel.	4.37 2.89 2.68 2.41 1.71 1.37 1.36 1.31 1.12 0.96 0.78 0.77
		3105 3923 7306 7210 8309 1704 4820 3004 3402 4819 2106	Mineral or chemical fertilisers containing two or three of the fertilising elements Articles for the conveyance or packing of goods, of plastics; stoppers, lids, caps Other tubes, pipes and hollow profiles (for example, open seam or welded, riveted or similarly closed) Flat-rolled products of iron or non-alloy steel, of a width of 600 mm or more, clad, plated or coated Stoppers, caps and lids (including crown corks, screw caps and pouring stoppers) Sugar confectionery (including white chocolate), not containing cocoa. Registers, account books, note books, order books, receipt books, letter pads, memorandums Medicaments (excluding goods of heading 30.02, 30.05 or 30.06) consisting of mixed or unmixed for retail sale Organic surface-active agents (other than soap); surface-active preparations, washing preparations Cartons, boxes, cases, bags and other packing containers, of paper, paperboard, cellulose Food preparations not elsewhere specified or included. Angles, shapes and sections of iron or non-alloy steel. Flat-rolled products of iron or non-alloy steel, of a width of 600 mm or more, hot-roll	2.89 2.68 2.41 1.71 1.37 1.36 1.31 1.12 0.96 0.78
		3105 3923 7306 7210 8309 1704 4820 3004 3402 4819 2106 7216 7208	Mineral or chemical fertilisers containing two or three of the fertilising elements Articles for the conveyance or packing of goods, of plastics; stoppers, lids, caps Other tubes, pipes and hollow profiles (for example, open seam or welded, riveted or similarly closed) Flat-rolled products of iron or non-alloy steel, of a width of 600 mm or more, clad, plated or coated Stoppers, caps and lids (including crown corks, screw caps and pouring stoppers) Sugar confectionery (including white chocolate), not containing cocoa. Registers, account books, note books, order books, receipt books, letter pads, memorandums Medicaments (excluding goods of heading 30.02, 30.05 or 30.06) consisting of mixed or unmixed for retail sale Organic surface-active agents (other than soap); surface-active preparations, washing preparations Cartons, boxes, cases, bags and other packing containers, of paper, paperboard, cellulose Food preparations not elsewhere specified or included. Angles, shapes and sections of iron or non-alloy steel. Flat-rolled products of iron or non-alloy steel, of a width of 600 mm or more, hot-roll Other bars and rods of iron or non-alloy steel, not further worked than forged, hot-roll Machinery, not specified or included elsewhere in this Chapter, for the industrial	4.37 2.89 2.68 2.41 1.71 1.37 1.36 1.31 1.12 0.96 0.78 0.77 0.71
		3105 3923 7306 7210 8309 1704 4820 3004 3402 4819 2106 7216 7208 7214 8438	Mineral or chemical fertilisers containing two or three of the fertilising elements Articles for the conveyance or packing of goods, of plastics; stoppers, lids, caps Other tubes, pipes and hollow profiles (for example, open seam or welded, riveted or similarly closed) Flat-rolled products of iron or non-alloy steel, of a width of 600 mm or more, clad, plated or coated Stoppers, caps and lids (including crown corks, screw caps and pouring stoppers) Sugar confectionery (including white chocolate), not containing cocoa. Registers, account books, note books, order books, receipt books, letter pads, memorandums Medicaments (excluding goods of heading 30.02, 30.05 or 30.06) consisting of mixed or unmixed for retail sale Organic surface-active agents (other than soap); surface-active preparations, washing preparations Cartons, boxes, cases, bags and other packing containers, of paper, paperboard, cellulose Food preparations not elsewhere specified or included. Angles, shapes and sections of iron or non-alloy steel. Flat-rolled products of iron or non-alloy steel, of a width of 600 mm or more, hot-roll Other bars and rods of iron or non-alloy steel, not further worked than forged, hot-roll Machinery, not specified or included elsewhere in this Chapter, for the industrial preparations	4.37 2.89 2.68 2.41 1.71 1.37 1.36 1.31 1.12 0.96 0.78 0.77 0.71 0.70 0.66
		3105 3923 7306 7210 8309 1704 4820 3004 3402 4819 2106 7216 7208 7214 8438	Mineral or chemical fertilisers containing two or three of the fertilising elements Articles for the conveyance or packing of goods, of plastics; stoppers, lids, caps Other tubes, pipes and hollow profiles (for example, open seam or welded, riveted or similarly closed) Flat-rolled products of iron or non-alloy steel, of a width of 600 mm or more, clad, plated or coated Stoppers, caps and lids (including crown corks, screw caps and pouring stoppers) Sugar confectionery (including white chocolate), not containing cocoa. Registers, account books, note books, order books, receipt books, letter pads, memorandums Medicaments (excluding goods of heading 30.02, 30.05 or 30.06) consisting of mixed or unmixed for retail sale Organic surface-active agents (other than soap); surface-active preparations, washing preparations Cartons, boxes, cases, bags and other packing containers, of paper, paperboard, cellulose Food preparations not elsewhere specified or included. Angles, shapes and sections of iron or non-alloy steel. Flat-rolled products of iron or non-alloy steel, of a width of 600 mm or more, hot-roll Other bars and rods of iron or non-alloy steel, not further worked than forged, hot-roll Machinery, not specified or included elsewhere in this Chapter, for the industrial preparations New pneumatic tyres, of rubber.	4.37 2.89 2.68 2.41 1.71 1.37 1.36 1.31 1.12 0.96 0.78 0.77 0.71 0.70 0.66
		3105 3923 7306 7210 8309 1704 4820 3004 3402 4819 2106 7216 7208 7214 8438	preparation Mineral or chemical fertilisers containing two or three of the fertilising elements Articles for the conveyance or packing of goods, of plastics; stoppers, lids, caps Other tubes, pipes and hollow profiles (for example, open seam or welded, riveted or similarly closed) Flat-rolled products of iron or non-alloy steel, of a width of 600 mm or more, clad, plated or coated Stoppers, caps and lids (including crown corks, screw caps and pouring stoppers) Sugar confectionery (including white chocolate), not containing cocoa. Registers, account books, note books, order books, receipt books, letter pads, memorandums Medicaments (excluding goods of heading 30.02, 30.05 or 30.06) consisting of mixed or unmixed for retail sale Organic surface-active agents (other than soap); surface-active preparations, washing preparations Cartons, boxes, cases, bags and other packing containers, of paper, paperboard, cellulose Food preparations not elsewhere specified or included. Angles, shapes and sections of iron or non-alloy steel. Flat-rolled products of iron or non-alloy steel, of a width of 600 mm or more, hot-roll Other bars and rods of iron or non-alloy steel, not further worked than forged, hot-roll Machinery, not specified or included elsewhere in this Chapter, for the industrial preparations New pneumatic tyres, of rubber. Instruments and appliances used in medical, surgical, dental or veterinary sciences	4.37 2.89 2.68 2.41 1.71 1.37 1.36 1.31 1.12 0.96 0.78 0.77 0.71 0.70 0.66
		3105 3923 7306 7210 8309 1704 4820 3004 3402 4819 2106 7216 7208 7214 8438	Mineral or chemical fertilisers containing two or three of the fertilising elements Articles for the conveyance or packing of goods, of plastics; stoppers, lids, caps Other tubes, pipes and hollow profiles (for example, open seam or welded, riveted or similarly closed) Flat-rolled products of iron or non-alloy steel, of a width of 600 mm or more, clad, plated or coated Stoppers, caps and lids (including crown corks, screw caps and pouring stoppers) Sugar confectionery (including white chocolate), not containing cocoa. Registers, account books, note books, order books, receipt books, letter pads, memorandums Medicaments (excluding goods of heading 30.02, 30.05 or 30.06) consisting of mixed or unmixed for retail sale Organic surface-active agents (other than soap); surface-active preparations, washing preparations Cartons, boxes, cases, bags and other packing containers, of paper, paperboard, cellulose Food preparations not elsewhere specified or included. Angles, shapes and sections of iron or non-alloy steel. Flat-rolled products of iron or non-alloy steel, of a width of 600 mm or more, hot-roll Other bars and rods of iron or non-alloy steel, not further worked than forged, hot-roll Machinery, not specified or included elsewhere in this Chapter, for the industrial preparations New pneumatic tyres, of rubber.	4.37 2.89 2.68 2.41 1.71 1.37 1.36 1.31 1.12 0.96 0.78 0.77 0.71 0.70 0.66

TABLE 5B: INTRA-EAC TRADE OF THE MAJOR TWENTY IMPORTS, 2015 (VALUES IN US\$ MILLION)

Partner state	Ctry of Origin Rwanda	HS level 2 digit	Description of Goods	CIF Values
		07	Edible vegetables and certain roots and tubers	1.39
		10	Cereals	0.91
		94	Furniture; bedding, mattresses, mattress supports, cushions and similar stuffed furnishings; lamps and lighting fittings, not elsewhere specified included; illuminated signs, illuminated name-plates and the like	0.61
		33	Essential oils and resinoids; perfumery, cosmetic or toilet preparations	0.54
		22	Beverages, spirits and vinegar	0.53
		84	Nuclear reactors, boilers, machinery and mechanical appliances; parts thereof	0.47
		25	Salt; sulphur; earths and stone; plastering materials, lime and cement	0.45
		70	Ceramic products	0.29
		85	Electrical machinery and equipment and parts thereof;sound recorders and reproducers, television image and sound recorders and reproducers, and parts and accessories of such articles	0.26
		27	Mineral fuels, mineral oils and products of their distillation; bituminous substances; mineral waxes	0.25
		87	Vehicles other than railway or tramway rolling-stock,and parts and accessories thereof	0.23
		72	Iron and steel	0.19
		21	Miscellaneous edible preparations	0.18
		41	Raw hides and skins (other than fur skins) and leather	0.15
		64	Footwear, gaiters and the like; parts of such articles	0.13
		39	Plastics and articles thereof	0.12
		04	Dairy produce; birds' eggs; natural honey;edible products of animal origin, not elsewhere specified or included	
		32	Tanning or dyeing extracts; tannins and their derivatives; dyes, pigments and other colouring matter; paints and varnishes; putty and other mastics; inks	0.10
		44	Wood and articles of wood; wood charcoal	0.07
		34	Soap, organic surface-active agents, washing preparations, lubricating preparations, artificial waxes, prepared waxes,polishing or scouring preparations, candles and similar articles,modelling pastes,	0.07
		4 digits		
		1005	Maize (corn).	0.91
		0701	Potatoes, fresh or chilled.	0.73
		2203	Beer made from malt.	0.53
		0713	Dried leguminous vegetables, shelled, whether or not skinned or split.	0.48
		9404	Mattress supports; articles of bedding and similar furnishing	0.41
		2523	Portland cement, aluminous cement, slag cement, supersulphate cement	0.41
		7010	Carboys, bottles, flasks, jars, pots, phials, ampoules and other containers, etc	0.29
		3302	Mixtures of odoriferous substances and mixtures (including alcoholic solutions)	0.25
		3304	Beauty or make-up preparations and preparations for the care of the skin (other than medicinal)	0.19
		9405	Lamps and lighting fittings including searchlights and spotlights and parts thereof,	0.17
		8704	Motor vehicles for the transport of goods.	0.17
		8459	Machine-tools (including way-type unit head machines) for drilling, boring, milling,etc	0.17

TABLE 5B: INTRA-EAC TRADE OF THE MAJOR TWENTY IMPORTS, 2015 (VALUES IN US\$ MILLION)

Partner state	Ctry of Origin		Description of Goods	CIF Values
		4 digits		-
		2710	Petroleum oils and oils obtained from bituminous minerals, other than crude; preparation	0.17
		0708	Leguminous vegetables, shelled or unshelled, fresh or chilled.	0.16
		7214	Other bars and rods of iron or non-alloy steel, not further worked than forged,	0.16
			hot-roll	
		4101	Raw hides and skins of bovine (including buffalo) or equine animals (fresh, or	0.15
			salted)	
		8517	Electrical apparatus for line telephony or line telegraphy, including line	0.13
		6404	telephone sets	0.42
		6404	Footwear with outer soles of rubber, plastics, leather or composition leather	0.12
		0.4.40	and uppers	0.44
		8443	Printing machinery used for printing by means of the printing type, blocks,	0.11
		24.02	plates,etc	0.44
		2103	Sauces and preparations thereof; mixed condiments and mixed seasonings;	0.11
		2 1: ::	mustard flour ,etc	
	Tanzania	2 digits		44.62
		25	Salt; sulphur; earths and stone; plastering materials, lime and cement	11.63
		31	Fertilisers	7.88
		27	Mineral fuels, mineral oils and products of their distillation; bituminous	6.91
	-	10	substances; mineral waxes	F 2F
		10	Cereals	5.25
		70	Ceramic products	4.76
		15	Animal or vegetable fats and oils and their cleavage products; prepared edible	3.58
			fats;animal or vegetable waxes	• • •
		48	Paper and paperboard; articles of paper pulp,of paper or of paperboard	2.09
		72	Iron and steel	2.03
		03	Fish and crustaceans, molluscs and other aquatic invertebrates	1.76
		39	Plastics and articles thereof	1.25
		33	Essential oils and resinoids; perfumery,cosmetic or toilet preparations	0.79
		12	Oil seeds and oleaginous fruits; miscellaneous grains, seeds and fruit;	0.68
			industrial or medicinal plants; straw and fodder	
		63	Other made up textile articles; sets; worn clothing and worn textile articles; rags	0.65
		84	Nuclear reactors, boilers, machinery and mechanical appliances; parts	0.55
			thereof	
		19	Preparations of cereals, flour, starch or milk; pastrycooks' products	0.53
		07	Edible vegetables and certain roots and tubers	0.50
		73	Articles of iron or steel	0.35
		85	Electrical machinery and equipment and parts thereof;sound recorders and	0.32
			reproducers, television image and sound recorders and reproducers, andparts	
			and accessories of such articles	
		87	Vehicles other than railway or tramway rollingstock, and parts and	0.28
			accessories thereof	
	1	34	Soap, organic surface-active agents, washing preparations, lubricating	0.27
		_		
			preparations, artificial waxes, prepared waxes, polishing or scouring	

TABLE 5B: INTRA-EAC TRADE OF THE MAJOR TWENTY IMPORTS, 2015 (VALUES IN US\$ MILLION)

Partner state	Ctry of Origin	HS level	Description of Goods	CIF Values
		0-00	4 digits	
		2523	Portland cement, aluminous cement, slag cement, supersulphate, etc	8.48
		3105	Mineral or chemical fertilisers containing two or three of the fertilising elements	6.64
		2710	Petroleum oils and oils obtained from bituminous minerals, other than crude; preparation	4.98
		7010	Carboys, bottles, flasks, jars, pots, phials, ampoules and other containers, of glass,	4.76
		1006	Rice.	3.58
		2501	Salt (including table salt and denatured salt) and pure sodium chloride, whether or not	3.05
		1518	Animal or vegetable fats and oils and their fractions, boiled, oxidised, dehydrated, etc	2.90
		0305	Fish, dried, salted or in brine; smoked fish, whether or not cooked	1.69
		1005	Maize (corn).	1.63
		4821	Paper or paperboard labels of all kinds, whether or not printed.	1.53
		2712	Petroleum jelly; paraffin wax, micro-crystalline petroleum wax, slack wax, ozokerite, etc	1.49
		7210	Flat-rolled products of iron or non-alloy steel, of a width of 600 mm or more, clad, plated or coated	1.28
		3102	Mineral or chemical fertilisers, nitrogenous.	1.22
		7214	Other bars and rods of iron or non-alloy steel, not further worked than forged, hot-roll	0.68
		1202	Ground-nuts, not roasted or otherwise cooked, whether or not shelled or broken.	0.67
		3924	Tableware, kitchenware, other household articles and toilet articles, of plastics.	0.66
		3304	Beauty or make-up preparations and preparations for the care of the skin (other than medicinal)	0.58
		6305	Sacks and bags, of a kind used for the packing of goods.	0.55
		1905	Bread, pastry, cakes, biscuits and other bakers' wares, whether or not containing cocoa;	0.52
		1511	Palm oil and its fractions, whether or not refined, but not chemically modified.	0.46
	Uganda	2 digits		
		72	Iron and steel	10.92
			Paper and paperboard; articles of paper pulp, of paper or of paperboard	4.90
		48	ruper and paper board, articles of paper parp, or paper or or paper board	1.50
		48	Tobacco and manufactured tobacco substitutes	4.64
		+		
		24	Tobacco and manufactured tobacco substitutes	4.64
		24 73	Tobacco and manufactured tobacco substitutes Articles of iron or steel Animal or vegetable fats and oils and their cleavage products;prepared edible	4.64 2.37
		24 73 15	Tobacco and manufactured tobacco substitutes Articles of iron or steel Animal or vegetable fats and oils and their cleavage products;prepared edible fats;animal or vegetable waxes	4.64 2.37 2.06
		24 73 15 64	Tobacco and manufactured tobacco substitutes Articles of iron or steel Animal or vegetable fats and oils and their cleavage products;prepared edible fats;animal or vegetable waxes Footwear, gaiters and the like; parts of such articles	4.64 2.37 2.06 1.88
		24 73 15 64 30	Tobacco and manufactured tobacco substitutes Articles of iron or steel Animal or vegetable fats and oils and their cleavage products;prepared edible fats;animal or vegetable waxes Footwear, gaiters and the like; parts of such articles Pharmaceutical products	4.64 2.37 2.06 1.88 1.48
		24 73 15 64 30 33	Tobacco and manufactured tobacco substitutes Articles of iron or steel Animal or vegetable fats and oils and their cleavage products;prepared edible fats;animal or vegetable waxes Footwear, gaiters and the like; parts of such articles Pharmaceutical products Essential oils and resinoids; perfumery,cosmetic or toilet preparations	4.64 2.37 2.06 1.88 1.48 1.35
		24 73 15 64 30 33 39	Tobacco and manufactured tobacco substitutes Articles of iron or steel Animal or vegetable fats and oils and their cleavage products;prepared edible fats;animal or vegetable waxes Footwear, gaiters and the like; parts of such articles Pharmaceutical products Essential oils and resinoids; perfumery,cosmetic or toilet preparations Plastics and articles thereof	4.64 2.37 2.06 1.88 1.48 1.35 1.07
		24 73 15 64 30 33 39 84	Tobacco and manufactured tobacco substitutes Articles of iron or steel Animal or vegetable fats and oils and their cleavage products; prepared edible fats; animal or vegetable waxes Footwear, gaiters and the like; parts of such articles Pharmaceutical products Essential oils and resinoids; perfumery, cosmetic or toilet preparations Plastics and articles thereof Nuclear reactors, boilers, machinery and mechanical appliances; parts thereof Other made up textile articles; sets; worn clothing and worn textile articles;	4.64 2.37 2.06 1.88 1.48 1.35 1.07
		24 73 15 64 30 33 39 84 63	Tobacco and manufactured tobacco substitutes Articles of iron or steel Animal or vegetable fats and oils and their cleavage products;prepared edible fats;animal or vegetable waxes Footwear, gaiters and the like; parts of such articles Pharmaceutical products Essential oils and resinoids; perfumery,cosmetic or toilet preparations Plastics and articles thereof Nuclear reactors, boilers, machinery and mechanical appliances; parts thereof Other made up textile articles; sets; worn clothing and worn textile articles; rags	4.64 2.37 2.06 1.88 1.48 1.35 1.07 1.05
		24 73 15 64 30 33 39 84 63	Tobacco and manufactured tobacco substitutes Articles of iron or steel Animal or vegetable fats and oils and their cleavage products;prepared edible fats;animal or vegetable waxes Footwear, gaiters and the like; parts of such articles Pharmaceutical products Essential oils and resinoids; perfumery,cosmetic or toilet preparations Plastics and articles thereof Nuclear reactors, boilers, machinery and mechanical appliances; parts thereof Other made up textile articles; sets;worn clothing and worn textile articles; rags Live animals	4.64 2.37 2.06 1.88 1.48 1.35 1.07 1.05 0.95
		24 73 15 64 30 33 39 84 63 01 11	Tobacco and manufactured tobacco substitutes Articles of iron or steel Animal or vegetable fats and oils and their cleavage products; prepared edible fats; animal or vegetable waxes Footwear, gaiters and the like; parts of such articles Pharmaceutical products Essential oils and resinoids; perfumery, cosmetic or toilet preparations Plastics and articles thereof Nuclear reactors, boilers, machinery and mechanical appliances; parts thereof Other made up textile articles; sets; worn clothing and worn textile articles; rags Live animals Products of the milling industry; malt; starches; inulin; wheat gluten	4.64 2.37 2.06 1.88 1.48 1.35 1.07 1.05 0.95
		24 73 15 64 30 33 39 84 63 01 11 62	Tobacco and manufactured tobacco substitutes Articles of iron or steel Animal or vegetable fats and oils and their cleavage products;prepared edible fats;animal or vegetable waxes Footwear, gaiters and the like; parts of such articles Pharmaceutical products Essential oils and resinoids; perfumery,cosmetic or toilet preparations Plastics and articles thereof Nuclear reactors, boilers, machinery and mechanical appliances; parts thereof Other made up textile articles; sets;worn clothing and worn textile articles; rags Live animals Products of the milling industry; malt; starches; inulin; wheat gluten Articles of apparel and clothing accessories, not knittedor crocheted Tanning or dyeing extracts; tannins and their derivatives; dyes,pigments and	4.64 2.37 2.06 1.88 1.48 1.35 1.07 1.05 0.95 0.73 0.68 0.67
		24 73 15 64 30 33 39 84 63 01 11 62 32	Tobacco and manufactured tobacco substitutes Articles of iron or steel Animal or vegetable fats and oils and their cleavage products;prepared edible fats;animal or vegetable waxes Footwear, gaiters and the like; parts of such articles Pharmaceutical products Essential oils and resinoids; perfumery,cosmetic or toilet preparations Plastics and articles thereof Nuclear reactors, boilers, machinery and mechanical appliances; parts thereof Other made up textile articles; sets;worn clothing and worn textile articles; rags Live animals Products of the milling industry; malt; starches; inulin; wheat gluten Articles of apparel and clothing accessories, not knittedor crocheted Tanning or dyeing extracts; tannins and their derivatives; dyes,pigments and other colouring matter;paints and varnishes; putty and other mastics; inks Dairy produce; birds' eggs; natural honey;edible products of animal origin,not	4.64 2.37 2.06 1.88 1.48 1.35 1.07 1.05 0.95 0.73 0.68 0.67
		24 73 15 64 30 33 39 84 63 01 11 62 32 04	Tobacco and manufactured tobacco substitutes Articles of iron or steel Animal or vegetable fats and oils and their cleavage products; prepared edible fats; animal or vegetable waxes Footwear, gaiters and the like; parts of such articles Pharmaceutical products Essential oils and resinoids; perfumery, cosmetic or toilet preparations Plastics and articles thereof Nuclear reactors, boilers, machinery and mechanical appliances; parts thereof Other made up textile articles; sets; worn clothing and worn textile articles; rags Live animals Products of the milling industry; malt; starches; inulin; wheat gluten Articles of apparel and clothing accessories, not knittedor crocheted Tanning or dyeing extracts; tannins and their derivatives; dyes, pigments and other colouring matter; paints and varnishes; putty and other mastics; inks Dairy produce; birds' eggs; natural honey; edible products of animal origin, not elsewhere specified or included Vehicles other than railway or tramway rolling stock, and parts and accessories	4.64 2.37 2.06 1.88 1.48 1.35 1.07 1.05 0.95 0.73 0.68 0.67 0.65
		24 73 15 64 30 33 39 84 63 01 11 62 32 04	Tobacco and manufactured tobacco substitutes Articles of iron or steel Animal or vegetable fats and oils and their cleavage products; prepared edible fats; animal or vegetable waxes Footwear, gaiters and the like; parts of such articles Pharmaceutical products Essential oils and resinoids; perfumery, cosmetic or toilet preparations Plastics and articles thereof Nuclear reactors, boilers, machinery and mechanical appliances; parts thereof Other made up textile articles; sets; worn clothing and worn textile articles; rags Live animals Products of the milling industry; malt; starches; inulin; wheat gluten Articles of apparel and clothing accessories, not knittedor crocheted Tanning or dyeing extracts; tannins and their derivatives; dyes, pigments and other colouring matter; paints and varnishes; putty and other mastics; inks Dairy produce; birds' eggs; natural honey; edible products of animal origin, not elsewhere specified or included Vehicles other than railway or tramway rolling stock, and parts and accessories thereof	4.64 2.37 2.06 1.88 1.48 1.35 1.07 1.05 0.95 0.73 0.68 0.67 0.65 0.54

TABLE 5B: INTRA-EAC TRADE OF THE MAJOR TWENTY IMPORTS, 2015 (VALUES IN US\$ MILLION)

Partner state	Ctry of Origin	HS level	Description of Goods	CIF Values
		4 digits		
		7210	Flat-rolled products of iron or non-alloy steel, of a width of 600 mm or more, clad, plated or coated	6.20
		4820	Registers, account books, note books, order books, receipt books, letter pads, memorandums	4.25
		2401	Unmanufactured tobacco; tobacco refuse.	4.19
		7306	Other tubes, pipes and hollow profiles (for example, open seam or welded, riveted or similarly closed)	1.76
		6402	Other footwear with outer soles and uppers of rubber or plastics.	1.63
		3004	Medicaments (excluding goods of heading 30.02, 30.05 or 30.06) consisting of mixed or unmixed for retail sale	1.47
		7214	Other bars and rods of iron or non-alloy steel, not further worked than forged, hot-roll	1.37
		1516	Animal or vegetable fats and oils and their fractions, partly or wholly hydrogenated,	1.29
		7216	Angles, shapes and sections of iron or non-alloy steel.	0.91
		7208	Flat-rolled products of iron or non-alloy steel, of a width of 600 mm or more, hot-roll	0.90
		3304	Beauty or make-up preparations and preparations for the care of the skin (other than medicinal)	0.88
		0102	Live bovine animals.	0.70
		1102	Cereal flours other than of wheat or meslin.	0.65
		1511	Palm oil and its fractions, whether or not refined, but not chemically modified.	0.63
		6210	Garments, made up of fabrics of heading 56.02, 56.03, 59.03, 59.06 or 59.07.	0.60
		7215	Other bars and rods of iron or non-alloy steel.	0.60
		3208	Paints and varnishes (including enamels and lacquers) based on synthetic polymers	0.47
		0401	Milk and cream, not concentrated or containing added sugar or other sweetening matter.	0.46
		3306	Preparations for oral or dental hygiene, including denture fixative pastes and powders;	0.45
		2403	Other manufactured tobacco and manufactured tobacco substitutes	0.45

Partner state	Ctry of Origin	HS level	Description of Goods	2014	2015	2015/14 '% change
Uganda	Burundi	2 digits				
		72	Iron and steel	1.73	1.71	(1.09)
		41	Raw hides and skins (other than fur skins) and leather	0.35	1.00	185.94
		09	Coffee, tea, mate and spices	1.28	0.39	(69.52)
		84	Nuclear reactors, boilers, machinery & mechanical appliance; parts	0.62	0.18	(70.84)
		85	Electrical machinery equipment parts thereof; sound recorder, etc	0.00	0.04	3,249.81
		48	Paper & paperboard; art of paper pulp, paper/paperboard	0.02	0.01	(19.88)
		90	Optical, photographic, cinematography, measuring, checking, precision, etc instruments and apparatus	0.00	0.01	877.46
		39	Plastics and articles thereof	0.02	0.01	(58.03)
		87	Vehicles other than railway/tramway roll-stock, parts & accessories	0.03	0.01	(70.01)
		96	Miscellaneous manufactured articles	0.00	0.00	102.60
		29	Organic chemicals		0.00	-
		95	Toys, games & sports requisites; parts & access thereof	0.00		(100.00)
		73	Articles of iron or steel	0.00		(100.00)
		69	Ceramic products	0.00		(100.00)
	+	40	Rubber and articles thereof	0.00		(100.00)
		28	Inorganic chemicals; compounds of precious metals, radioactive elements, etc	0.00		(100.00)
		06	Live tree & other plant; bulb, root; cut flowers, etc	0.00		(100.00)
		64	Footwear, gaiters and the like; parts of such articles	1		(100.00)
		1		0.00		,
		47	Pulp of wood/of other fibrous cellulosic material; waste,etc	0.00		(100.00)
		05	Products of animal origin, nes or included.	0		(100.00)
		4 digits				1
		4101	Raw hides and skins of bovine or equine animals, not tanned	0.35	0.99	181.38
		7214	Iron/steel bars and rods, forged, etc (incl. twisted), uncoiled		0.42	-
		0901	Coffee; coffee husks and skins; coffee substitutes containing coffee	1.28	0.39	(69.52)
		8479	Machines and mechanical appliances, having individual functions, nes	0.08	-	
		8437	Machines for cleaning seed; milling machinery	0.00	0.08	16,692.44
		8517	Electrical apparatus for line telephony or line telegraphy		0.04	-
		4103	Other raw hides and skins, fresh or preserved, not tanned, nes		0.02	-
		9015	Surveying, hydrographic, oceanographic instruments/appliances, nes	0.00	0.01	877.46
		4819	Cartons, boxes, etc; box files, etc, of paper, paperboard, etc	0.02	0.01	(26.29)
		8422	Dish washing machines; machinery for cleaning., filling, aerating	0.02	0.01	(35.78)
		3915	Waste, parings and scrap, of plastics	0.00	0.01	2,340.48
		8703	Motor cars and other motor vehicles for the transport of persons		0.01	0.00
		9601	Worked ivory, bone, tortoise-shell and articles thereof		0.00	0.00
		8716	Trailers and semi-trailers; other vehicles, not mechanically propelled		0.00	0.00
		3920	Other plates, of plastics, not reinforced, etc		0.00	0.00
		2915	Saturated acyclic monocarboxylic acids and their derivatives		0.00	0.00
		4813	Cigarette paper		0.00	0.00
		8431	Parts suitable for use with the machinery of 84.25 to 84.30		0.00	0.00
		8516	Electric water and space heaters, hair-dressing apparatus, irons, etc	0.00	0.00	145.16
	Kenya	2 digits				
		25	Salt; sulphur; earth & stone; plastering material; lime & cement	86.93	71.78	(17.42)
		72	Iron and steel	57.69	53.25	(7.70)
		27	Mineral fuels, oils & product of their distillation, etc	45.84	45.62	(0.47)
	+	39	Plastics and articles thereof	46.43	41.53	(10.57)
		22	Beverages, spirits and vinegar	38.47	41.36	7.52
	+	30	Pharmaceutical products	23.37	22.65	(3.08)
		87	Vehicles other than railway/tramway roll-stock, parts & accessories	20.27	21.51	6.09
		34		22.50		
		J ³⁴	Soap, organic surface-active agents, washing preparations, etc	1 44.50	19.04	(15.38)

Partner state	Ctry of Origin	HS level	Description of Goods	2014	2015	2015/14 '% change
Uganda	Burundi	2 digits				
		17	Sugars and sugar confectionery	18.20	17.26	(5.13)
		48	Paper & paperboard; art of paper pulp, paper/paperboard	17.31	15.10	(12.76)
		21	Miscellaneous edible preparations	12.50	14.18	13.39
		73	Articles of iron or steel	12.91	13.13	1.70
		28	Inorganic chemicals; compounds of precious metals, radioactive elements, etc	11.62	12.67	9.09
		15	Animal/vegetable fats & oils & their cleavage products, etc	16.25	11.33	(30.27)
		49	Printed books, newspapers, pictures & other products, etc	7.96	10.22	28.36
		24	Tobacco and manufactured tobacco substitutes	9.59	9.11	(4.99)
		85	Electrical machinery equipment parts thereof; sound recorder, etc	9.75	8.90	(8.76)
		38	Miscellaneous chemical products	5.38	8.74	62.54
		84	Nuclear reactors, boilers, machinery & mechanical appliance; parts	7.66	8.69	13.52
		64	Footwear, gaiters and the like; parts of such articles	10.64	8.66	(18.61)
		4 digits				
		2523	Portland cement, aluminous cement, persulphate cement, etc	51.38	39.28	(23.54)
		7210	Rolled iron or non-alloy steel, >=600mm wide, clad, plated or coated	37.37	36.14	(3.28)
		2710	Petroleum oils, etc, (excl. crude); preparations thereof, nes	36.26	35.87	(1.08)
		2501	Salt and pure sodium chloride; sea water	30.61	27.68	(9.55)
		3923	Articles for the of goods, of plastics; stoppers, etc, of plastics	24.05	22.97	(4.46)
		3004	Medicaments of mixed or unmixed products, for retail sale	22.02	20.68	(6.10)
		1704	Sugar confectionery (incl. white chocolate), not containing cocoa	17.80	16.67	(6.35)
		2203	Beer made from malt	14.85	13.63	(8.23)
		2207	Ethyl alcohol, undenatured of >=80% alcohol, denatured spirits	12.08	13.51	11.84
		3402	Non-soap surface-active agents; washing preparations, nes	12.79	9.92	-22.48
		2202	Waters (incl. mineral and aerated), with added sugar(incl. sweetened)	5.96	9.42	58.16
		2402	Cigars, cigarillos, cigarettes, etc, of tobacco or tobacco substitutes	9.59	9.11	(4.99)
		8716	Trailers and semi-trailers; other vehicles, not mechanically propelled	9.18	8.67	(5.52)
		2716	Electrical energy	6.88	8.66	25.92
		8702	Public-transport type passenger motor vehicles	7.61	8.36	9.84
		1517	Margarine; edible preparations of animal or vegetable fats or oils, nes	8.70	8.31	(4.47)
		7204	Ferrous waste and scrap; remelting scrap ingots of iron or steel	1.89	7.46	0.00
		3808	Insecticides, rodenticides And similar products, for retail sale	3.99	7.32	83.64
		2103	Sauces and sauce preparations; mixed condiments and seasonings; mustard	6.22	7.20	15.86
		7209	Cold-rolled iron or non-alloy steel, >=600mm wide	15.24	6.98	(54.19)
	Rwanda	2 digits				
		41	Raw hides and skins (other than fur skins) and leather	3.30	3.93	19.10
		72	Iron and steel	4.65	2.81	(39.50)
		07	Edible vegetables and certain roots and tubers	0.29	0.56	91.45
		23	Residues & waste from the food industries; prepared animal fodder	0.01	0.41	6,651.06
		55	Man-made staple fibres	0.80	0.32	(60.14)
		27	Mineral fuels, oils & product of their distillation, etc	0.31	0.32	2.65
	1	85	Electrical machinery equipment parts thereof; sound recorder, etc	0.04	0.16	286.81
		76	Aluminium and articles thereof	0.00	0.14	5,875.42
		09	Coffee, tea, mate and spices	0.36	0.14	(62.43)
	+	15	Animal/vegetable fats & oils & their cleavage products, etc	1	0.11	#DIV/0
	+	33	Essential oils & resinoids; perfumery, cosmetic/toilet preparations	0.15	0.09	(38.95)
		39	Plastics and articles thereof	0.01	0.06	422.96
	+	84	Nuclear reactors, boilers, machinery & mechanical appliance; parts	0.19	0.06	(68.34)

Partner state	Ctry of Origin	HS level	Description of Goods	2014	2015	2015/14 '% change
	Rwanda	2 digits				
		96	Miscellaneous manufactured articles		0.06	#DIV/0!
		32	Tanning/dyeing extract; tannins & derivatives; pigments,etc	0.00	0.03	2,844.26
		22	Beverages, spirits and vinegar	0.06	0.03	(54.10)
		68	Art of stone, plaster, cement, asbestos, mica, etc	0.03	0.03	(11.13)
		90	Optical, photographic, cinematography, measuring, checking, precision, etc instruments and apparatus	0.00	0.02	2,317.62
		49	Printed books, newspapers, pictures & other product, etc	0.01	0.02	11.94
		04	Dairy products; birds' eggs; natural honey; edible products nes	0.03	0.02	(51.88)
		4 digits				
		4101	Raw hides and skins of bovine or equine animals, not tanned	3.30	3.89	18.00
		7204	Ferrous waste and scrap; remelting scrap ingots of iron or steel	4.65	2.81	(39.50)
		2304	Oil-cake and other solid residues, of soya-bean		0.41	-
		5513	Woven fabrics, <85% synthetic staple fibres, with cotton,=<170g/m2	0.80	0.32	(60.14)
		2716	Electrical energy	0.30	0.32	4.01
		0713	Dried leguminous vegetables, shelled	0.00	0.19	7,170.16
		0706	Carrots, turnips, salad beetrootetc, fresh or chilled	0.00	0.16	3,625.79
		0701	Potatoes, fresh or chilled	0.19	0.15	(20.54)
		7602	Aluminium waste and scrap		0.14	-
		0901	Coffee; coffee husks and skins; coffee substitutes containing coffee	0.36	0.14	(62.42)
		1516	Animal or vegetable fats and oils and fractions, hydrogenated, etc		0.11	-
		3304	Beauty, make-up, skin-care (incl. suntan), manicure Preparations	0.07	0.09	33.98
		3915	Waste, parings and scrap, of plastics	0.01	0.06	639.10
		9605	Travel sets for personal toilet, sewing or shoe or clothes cleaning		0.06	-
		8528	Television receivers (incl. video monitors and video projectors)		0.06	-
		8517	Electrical apparatus for line telephony or line telegraphy	0.00	0.06	2,863.65
		0708	Leguminous vegetables, shelled or unshelled, fresh or chilled	0.02	0.04	138.18
		4103	Other raw hides and skins, fresh or preserved, not tanned, nes		0.04	-
		8471	Automatic data processing machines; magnetic readers, nes	0.01	0.04	296.77
		2203	Beer made from malt	0.06	0.03	(54.10)
	Tanzania	2 digits				
		09	Coffee, tea, mate and spices	15.68	15.05	(4.06)
		27	Mineral fuels, oils & product of their distillation; etc	6.06	8.19	35.15
		10	Cereals	8.68	6.85	(21.06)
		70	Glass and glassware	4.36	5.73	31.39
		72	Iron and steel	1.15	4.01	250.13
		63	Other made up textile articles; sets; worn clothing etc	10.95	3.58	(67.36)
		39	Plastics and articles thereof	2.95	2.88	(2.13)
		48	Paper & paperboard; art of paper pulp, paper/paperboard	4.08	2.32	(43.18)
		22	Beverages, spirits and vinegar	3.57	2.19	(38.65)
		07	Edible vegetables and certain roots and tubers	0.34	1.67	390.15
		85	Electrical machinery equipment parts thereof; sound recorder, etc	1.91	1.41	(26.23)
		33	Essential oils & resinoids; perfumery, cosmetic/toilet preparations	1.07	1.18	10.99
		79	Zinc and articles thereof	0.48	1.12	130.98
		84	Nuclear reactors, boilers, machinery & mechanical appliance; parts thereof	1.59	0.88	(44.49)
		03	Fish & crustacean, mollusc & other aquatic invertebrate	0.35	0.82	134.43
		23	Residues & waste from the food industries; prepared animal fodder	1.22	0.62	(49.18)
		64	Footwear, gaiters and the like; parts of such articles	0.40	0.55	38.16

state	Ctry of Origin	HS level	Description of Goods	2014	2015	2015/14 '% change
	Tanzania	2 digits				
		25	Salt; sulphur; earth & stone; plastering material; lime & cement	0.24	0.52	112.15
		56	Wadding, felt & nonwoven; yarns; twine, cordage, etc	0.39	0.47	20.00
		11	Products of the milling industry; malt; starches; inulin; wheat gluten	0.76	0.41	(45.59)
		4 digits				
		0901	Coffee; coffee husks and skins; coffee substitutes containing coffee	15.64	15.01	(4.07)
		2710	Petroleum oils, etc, (excl. crude); preparations thereof, nes	4.35	7.57	74.09
		1006	Rice	8.62	5.81	(32.60)
		7010	Carboys, bottles, flasks ampoules, etc; stoppers, lids of glass	4.36	5.73	31.35
		7210	Rolled iron or non-alloy steel, >=600mm wide, clad, plated or coated	0.06	3.58	6,305.74
		6305	Sacks and bags, used for packing goods	2.08	3.37	61.81
		4819	Cartons, boxes, etc; box files, etc, of paper, paperboard, etc	3.58	1.99	(44.54)
		3920	Other plates, of plastics, not reinforced, etc	0.97	1.78	84.09
		2207	Ethyl alcohol, undenatured of >=80% alcohol, denatured spirits	3.09	1.46	(52.65)
		3304	Beauty, make-up, skin-care (incl. suntan), manicure preparations	0.76	0.93	23.09
		8504	Electrical transformers, static converters and inductors	1.05	0.92	(12.62)
		0714	Roots and tubers with high starch content, fresh or dried	0.04	0.90	2,078.62
		7901	Unwrought zinc	0.32	0.87	174.89
		3923	Articles for the of goods, of plastics; stoppers, etc, of plastics	1.52	0.85	(43.95)
		0305	Fish, salted, dried; smoked fish; fish meal fit for human consumption	0.31	0.78	152.22
		2202	Waters (incl. mineral and aerated), with added sugar(incl. sweetened)	0.48	0.72	50.90
		2306	Oil-cake and other solid residues, of vegetable fats	1.21	0.62	(49.06)
		2711	Petroleum gases and other gaseous hydrocarbons	1.56	0.58	(62.97)
		6402	Other footwear with outer soles and uppers of rubber or plastics	0.38	0.54	43.18
		1003	barley	0.55	0.50	-
enya	Uganda	2 digits			0.00	
, u	Обантаа					
			Cereals.	27.90	42.75	53.23
		10	Cereals. Tobacco and manufactured tobacco substitutes.	27.90 59.73	42.75	53.23
			Tobacco and manufactured tobacco substitutes. Dairy produce; birds' eggs; natural honey; edible products of animal	27.90 59.73 25.89	42.75 42.69 35.94	53.23 -28.52 38.80
		10 24	Tobacco and manufactured tobacco substitutes. Dairy produce; birds' eggs; natural honey; edible products of animal origin,nes	59.73	42.69 35.94	-28.52
		10 24 04	Tobacco and manufactured tobacco substitutes. Dairy produce; birds' eggs; natural honey; edible products of animal origin,nes Edible vegetables and certain roots and tubers.	59.73 25.89	42.69 35.94 32.04	-28.52 38.80 84.71
		10 24 04 07 12	Tobacco and manufactured tobacco substitutes. Dairy produce; birds' eggs; natural honey; edible products of animal origin,nes Edible vegetables and certain roots and tubers. Oil seeds and oleaginous fruits; miscellaneous grains, seeds, fruits	59.73 25.89 17.34 5.94	42.69 35.94 32.04 19.34	-28.52 38.80 84.71 225.49
		10 24 04 07 12 17	Tobacco and manufactured tobacco substitutes. Dairy produce; birds' eggs; natural honey; edible products of animal origin,nes Edible vegetables and certain roots and tubers. Oil seeds and oleaginous fruits; miscellaneous grains, seeds, fruits Sugars and sugar confectionery.	59.73 25.89 17.34 5.94 25.24	42.69 35.94 32.04 19.34 17.77	-28.52 38.80 84.71 225.49 -29.58
		10 24 04 07 12 17 09	Tobacco and manufactured tobacco substitutes. Dairy produce; birds' eggs; natural honey; edible products of animal origin,nes Edible vegetables and certain roots and tubers. Oil seeds and oleaginous fruits; miscellaneous grains, seeds, fruits Sugars and sugar confectionery. Coffee, tea, maté and spices.	59.73 25.89 17.34 5.94 25.24 7.53	42.69 35.94 32.04 19.34 17.77 7.04	-28.52 38.80 84.71 225.49 -29.58 -6.47
		10 24 04 07 12 17 09 44	Tobacco and manufactured tobacco substitutes. Dairy produce; birds' eggs; natural honey; edible products of animal origin,nes Edible vegetables and certain roots and tubers. Oil seeds and oleaginous fruits; miscellaneous grains, seeds, fruits Sugars and sugar confectionery. Coffee, tea, maté and spices. Wood and articles of wood; wood charcoal.	59.73 25.89 17.34 5.94 25.24 7.53 3.00	42.69 35.94 32.04 19.34 17.77 7.04 5.68	-28.52 38.80 84.71 225.49 -29.58 -6.47 89.01
		10 24 04 07 12 17 09 44 23	Tobacco and manufactured tobacco substitutes. Dairy produce; birds' eggs; natural honey; edible products of animal origin,nes Edible vegetables and certain roots and tubers. Oil seeds and oleaginous fruits; miscellaneous grains, seeds, fruits Sugars and sugar confectionery. Coffee, tea, maté and spices. Wood and articles of wood; wood charcoal. Residues and waste from the food industries; preparations	59.73 25.89 17.34 5.94 25.24 7.53 3.00 3.29	42.69 35.94 32.04 19.34 17.77 7.04 5.68 5.04	-28.52 38.80 84.71 225.49 -29.58 -6.47 89.01 53.20
		10 24 04 07 12 17 09 44 23 15	Tobacco and manufactured tobacco substitutes. Dairy produce; birds' eggs; natural honey; edible products of animal origin,nes Edible vegetables and certain roots and tubers. Oil seeds and oleaginous fruits; miscellaneous grains, seeds, fruits Sugars and sugar confectionery. Coffee, tea, maté and spices. Wood and articles of wood; wood charcoal. Residues and waste from the food industries; preparations Animal or vegetable fats and oils and their cleavage products;	59.73 25.89 17.34 5.94 25.24 7.53 3.00 3.29 2.12	42.69 35.94 32.04 19.34 17.77 7.04 5.68 5.04 2.95	-28.52 38.80 84.71 225.49 -29.58 -6.47 89.01 53.20 39.02
		10 24 04 07 12 17 09 44 23 15	Tobacco and manufactured tobacco substitutes. Dairy produce; birds' eggs; natural honey; edible products of animal origin,nes Edible vegetables and certain roots and tubers. Oil seeds and oleaginous fruits; miscellaneous grains, seeds, fruits Sugars and sugar confectionery. Coffee, tea, maté and spices. Wood and articles of wood; wood charcoal. Residues and waste from the food industries; preparations Animal or vegetable fats and oils and their cleavage products; Cotton.	59.73 25.89 17.34 5.94 25.24 7.53 3.00 3.29 2.12 2.64	42.69 35.94 32.04 19.34 17.77 7.04 5.68 5.04 2.95 2.12	-28.52 38.80 84.71 225.49 -29.58 -6.47 89.01 53.20 39.02 -19.60
		10 24 04 07 12 17 09 44 23 15 52 72	Tobacco and manufactured tobacco substitutes. Dairy produce; birds' eggs; natural honey; edible products of animal origin,nes Edible vegetables and certain roots and tubers. Oil seeds and oleaginous fruits; miscellaneous grains, seeds, fruits Sugars and sugar confectionery. Coffee, tea, maté and spices. Wood and articles of wood; wood charcoal. Residues and waste from the food industries; preparations Animal or vegetable fats and oils and their cleavage products; Cotton. Iron and steel.	59.73 25.89 17.34 5.94 25.24 7.53 3.00 3.29 2.12 2.64 3.23	42.69 35.94 32.04 19.34 17.77 7.04 5.68 5.04 2.95 2.12 1.92	-28.52 38.80 84.71 225.49 -29.58 -6.47 89.01 53.20 39.02 -19.60 -40.43
		10 24 04 07 12 17 09 44 23 15 52 72 48	Tobacco and manufactured tobacco substitutes. Dairy produce; birds' eggs; natural honey; edible products of animal origin,nes Edible vegetables and certain roots and tubers. Oil seeds and oleaginous fruits; miscellaneous grains, seeds, fruits Sugars and sugar confectionery. Coffee, tea, maté and spices. Wood and articles of wood; wood charcoal. Residues and waste from the food industries; preparations Animal or vegetable fats and oils and their cleavage products; Cotton. Iron and steel. Paper and paperboard; articles of paper pulp, of paper or of paperboard	59.73 25.89 17.34 5.94 25.24 7.53 3.00 3.29 2.12 2.64 3.23 2.95	42.69 35.94 32.04 19.34 17.77 7.04 5.68 5.04 2.95 2.12 1.92 1.63	-28.52 38.80 84.71 225.49 -29.58 -6.47 89.01 53.20 39.02 -19.60 -40.43 -44.70
		10 24 04 07 12 17 09 44 23 15 52 72 48 30	Tobacco and manufactured tobacco substitutes. Dairy produce; birds' eggs; natural honey; edible products of animal origin,nes Edible vegetables and certain roots and tubers. Oil seeds and oleaginous fruits; miscellaneous grains, seeds, fruits Sugars and sugar confectionery. Coffee, tea, maté and spices. Wood and articles of wood; wood charcoal. Residues and waste from the food industries; preparations Animal or vegetable fats and oils and their cleavage products; Cotton. Iron and steel. Paper and paperboard; articles of paper pulp, of paper or of paperboard Pharmaceutical products.	59.73 25.89 17.34 5.94 25.24 7.53 3.00 3.29 2.12 2.64 3.23 2.95 0.73	42.69 35.94 32.04 19.34 17.77 7.04 5.68 5.04 2.95 2.12 1.92 1.63 1.44	-28.52 38.80 84.71 225.49 -29.58 -6.47 89.01 53.20 39.02 -19.60 -40.43 -44.70 98.48
		10 24 04 07 12 17 09 44 23 15 52 72 48 30 08	Tobacco and manufactured tobacco substitutes. Dairy produce; birds' eggs; natural honey; edible products of animal origin,nes Edible vegetables and certain roots and tubers. Oil seeds and oleaginous fruits; miscellaneous grains, seeds, fruits Sugars and sugar confectionery. Coffee, tea, maté and spices. Wood and articles of wood; wood charcoal. Residues and waste from the food industries; preparations Animal or vegetable fats and oils and their cleavage products; Cotton. Iron and steel. Paper and paperboard; articles of paper pulp, of paper or of paperboard Pharmaceutical products. Edible fruit and nuts; peel of citrus fruit or melons	59.73 25.89 17.34 5.94 25.24 7.53 3.00 3.29 2.12 2.64 3.23 2.95 0.73	42.69 35.94 32.04 19.34 17.77 7.04 5.68 5.04 2.95 2.12 1.92 1.63 1.44 1.18	-28.52 38.80 84.71 225.49 -29.58 -6.47 89.01 53.20 39.02 -19.60 -40.43 -44.70 98.48 64.66
		10 24 04 07 12 17 09 44 23 15 52 72 48 30 08 41	Tobacco and manufactured tobacco substitutes. Dairy produce; birds' eggs; natural honey; edible products of animal origin,nes Edible vegetables and certain roots and tubers. Oil seeds and oleaginous fruits; miscellaneous grains, seeds, fruits Sugars and sugar confectionery. Coffee, tea, maté and spices. Wood and articles of wood; wood charcoal. Residues and waste from the food industries; preparations Animal or vegetable fats and oils and their cleavage products; Cotton. Iron and steel. Paper and paperboard; articles of paper pulp, of paper or of paperboard Pharmaceutical products. Edible fruit and nuts; peel of citrus fruit or melons Raw hides and skins (other than fur skins) and leather	59.73 25.89 17.34 5.94 25.24 7.53 3.00 3.29 2.12 2.64 3.23 2.95 0.73 0.72 1.58	42.69 35.94 32.04 19.34 17.77 7.04 5.68 5.04 2.95 2.12 1.92 1.63 1.44 1.18 0.93	-28.52 38.80 84.71 225.49 -29.58 -6.47 89.01 53.20 39.02 -19.60 -40.43 -44.70 98.48 64.66 -40.91
		10 24 04 07 12 17 09 44 23 15 52 72 48 30 08 41 26	Tobacco and manufactured tobacco substitutes. Dairy produce; birds' eggs; natural honey; edible products of animal origin,nes Edible vegetables and certain roots and tubers. Oil seeds and oleaginous fruits; miscellaneous grains, seeds, fruits Sugars and sugar confectionery. Coffee, tea, maté and spices. Wood and articles of wood; wood charcoal. Residues and waste from the food industries; preparations Animal or vegetable fats and oils and their cleavage products; Cotton. Iron and steel. Paper and paperboard; articles of paper pulp, of paper or of paperboard Pharmaceutical products. Edible fruit and nuts; peel of citrus fruit or melons Raw hides and skins (other than fur skins) and leather Ores, slag and ash.	59.73 25.89 17.34 5.94 25.24 7.53 3.00 3.29 2.12 2.64 3.23 2.95 0.73 0.72 1.58 0.47	42.69 35.94 32.04 19.34 17.77 7.04 5.68 5.04 2.95 2.12 1.92 1.63 1.44 1.18 0.93	-28.52 38.80 84.71 225.49 -29.58 -6.47 89.01 53.20 39.02 -19.60 -40.43 -44.70 98.48 64.66 -40.91 95.34
		10 24 04 07 12 17 09 44 23 15 52 72 48 30 08 41	Tobacco and manufactured tobacco substitutes. Dairy produce; birds' eggs; natural honey; edible products of animal origin,nes Edible vegetables and certain roots and tubers. Oil seeds and oleaginous fruits; miscellaneous grains, seeds, fruits Sugars and sugar confectionery. Coffee, tea, maté and spices. Wood and articles of wood; wood charcoal. Residues and waste from the food industries; preparations Animal or vegetable fats and oils and their cleavage products; Cotton. Iron and steel. Paper and paperboard; articles of paper pulp, of paper or of paperboard Pharmaceutical products. Edible fruit and nuts; peel of citrus fruit or melons Raw hides and skins (other than fur skins) and leather	59.73 25.89 17.34 5.94 25.24 7.53 3.00 3.29 2.12 2.64 3.23 2.95 0.73 0.72 1.58	42.69 35.94 32.04 19.34 17.77 7.04 5.68 5.04 2.95 2.12 1.92 1.63 1.44 1.18 0.93	-28.52 38.80 84.71 225.49 -29.58 -6.47 89.01 53.20 39.02 -19.60 -40.43 -44.70 98.48 64.66 -40.91

Partner state	Ctry of Origin	HS level	Description of Goods	2014	2015	2015/14 '% change
		4 digits				
		2401	Unmanufactured tobacco; tobacco refuse	59.68	42.55	-28.70
		1005	Maize(corn)	17.33	30.41	75.48
		0713	Dried leguminous vegetables, shelled	14.24	30.26	112.44
		0402	Milk and cream, concentrated or sweetened	18.25	25.69	40.73
		1207	Other oil seeds and oleaginous fruits	4.99	18.52	270.89
		1701	Cane or beet sugar and chemically pure sucrose, in solid form	24.87	17.55	-29.43
		1008	Buckwheat, millet and canary seed and other cereal	9.73	11.30	16.07
		0401	Milk and cream, not concentrated or sweetened	6.68	9.72	45.46
		0902	Теа	7.52	6.81	-9.49
		2304	Oil cake from soya bean oil	1.45	3.40	133.65
		1512	Sunflower-seed, safflower or cotton-seed oil and their fractions	1.72	2.64	54.07
		4404	Hoopwood; split poles; piles, etc; wooden sticks,	0.00	2.51	-
		5203	Cotton, carded or combed	2.64	2.10	-20.32
		4410	Particle board and similar board of wood or other ligneous materials	2.21	1.92	-12.93
		2306	Oil-cake and other solid residues, of vegetable fats	1.81	1.45	-19.78
		0714	Roots and tubers with high starch content fresh or dried	1.13	1.31	16.05
		3004	Medicaments of mixed or unmixed products, for retail sale	0.59	1.24	111.37
		1007	Grain sorghum	0.83	0.93	12.38
		2601	Iron ores and concentrates, including roasted iron	0.47	0.92	95.34
		4104	Leather of bovine or equine animals, without hair	1.52	0.90	-40.87
	Tanzania	2 digits	Ecotive of Source of Equitie animals, without hair	1.32	0.50	10.07
		10	Cereals.	81.89	46.36	-43.38
		63	Other made up textile articles; sets; worn clothing	27.95	27.12	-2.97
		48	Paper and paperboard; articles of paper pulp, of paper or of paperboard	22.42	26.09	16.37
		07	Edible vegetables and certain roots and tubers.	7.19	6.67	-7.14
		22	Beverages, spirits and vinegar.	7.74	5.13	-33.69
		01	Live animals.	0.00	5.05	264376.22
		27	Mineral fuels, mineral oils and products of their distillation	11.35	4.85	-57.25
		60	Knitted or crocheted fabrics.	3.92	4.41	12.70
		11	Products of the milling industry; malt; starches;	3.89	3.92	0.83
		70	Glass and glassware.	3.11	3.89	25.17
		25	Salt; sulphur; earths and stone; plastering material	0.15	3.79	2377.32
		73	Articles of iron or steel.	2.66	3.59	35.17
		23	Residues and waste from the food industries; preparation	3.35	3.19	-4.94
		74	Copper and articles thereof.	1.59	3.02	90.52
		52	Cotton.	4.74	2.85	-39.84
		03	Fish and crustaceans, molluscs and other aquatic invertebrates	2.60	2.67	2.59
		12	Oil seeds and oleaginous fruits; miscellaneous grains, seeds, fruits	5.06	2.42	-52.19
		09	Coffee, tea, maté and spices.	1.32	2.42	81.18
		31	Fertilisers.	0.58	1.61	178.09
		85	Electrical machinery and equipment and parts thereof	2.14	1.42	-33.80
		4 digits	Electrical machinery and equipment and parts thereof	2.17	1.72	33.00
		1005	Maize(corn)	74.89	45.20	-39.64
		4804	Uncoated kraft paper and paperboard, in rolls or sheets	20.18	23.63	17.07
		6304	Other furnishing articles, nes (excl. of 94.04)	19.74	19.08	-3.33
		0304	Other furnishing articles, fies (exci. 01 94.04)	15.74	15.00	-3.33

Partner state	Ctry of Origin	HS level	Description of Goods	2014	2015	2015/14 '% change
	Tanzania	4 digits				
		6305	Sacks and bags, used for packing goods	7.29	7.02	-3.79
		6006	Other knitted or crocheted fabrics.	3.91	4.41	12.76
		2208	Undenatured ethyl alcohol of an alcoholic strength <80%; spirits, etc	6.35	4.17	-34.33
		0102	Live bovine animals	0.00	4.06	-
		7010	Carboys, bottles, flasks ampoules, etc; stoppers	3.11	3.89	25.23
		2306	Oil-cake and other solid residues, of vegetable fats	3.13	3.03	-3.35
		7408	Copper wire	1.34	2.84	111.61
		2710	Petroleum oils and oils obtained from bituminous material	3.15	2.65	-15.82
		0703	Onions, shallots, garlic, leeksetc, fresh or chilled	2.65	2.55	-4.05
		2523	Portland cement, aluminous cement, persulphate cement	0.00	2.49	-
		0304	Fish fillets and other fish meat, fresh, chilled or frozen	1.94	2.18	12.29
		0902	Теа	1.13	2.01	77.35
		1101	Wheat or meslin flour	3.56	2.01	-43.63
		1102	Cereal flours, (excl. Wheat or meslin)	0.33	1.91	487.65
		0708	Leguminous vegetables, shelled or unshelled	0.73	1.84	150.67
		1208	Flours and meals of oil seeds or oleaginous fruits	4.28	1.83	-57.14
		7320	Springs and leaves for springs, of iron or steel	1.77	1.81	2.45
	Rwanda	2 digits				
		41	Raw hides and skins (other than fur skins) and leather	6.17	4.18	-32.22
		09	Coffee, tea, maté and spices.	1.24	2.46	98.71
		12	Oil seeds and oleaginous fruits; miscellaneous		0.65	-
		26	Ores, slag and ash.	0.50	0.33	-33.73
		88	Aircraft, spacecraft, and parts thereof.	0.02	0.15	671.78
		23	Residues and waste from the food industries; preparation		0.09	-
		08	Edible fruit and nuts; peel of citrus fruit or melons	0.00	0.06	2727.09
		63	Other made up textile articles; sets; worn clothing	0.03	0.02	-24.20
		25	Salt; sulphur; earths and stone; plastering materials	0.08	0.02	-73.16
		40	Rubber and articles thereof.	0.01	0.02	79.26
		82	Tools, implements, cutlery, spoons and forks, etc	0.00	0.01	470.03
		4 digits				
		4103	Other raw hides and skins, fresh or preserved,	3.98	2.26	-43.16
		4101	Raw hides and skins of bovine or equine animals, not tanned	2.19	1.78	-18.35
		0901	Coffee; coffee husks and skins; coffee substitutes	0.24	1.51	537.35
		0902	Tea	1.00	0.96	-4.57
		1208	Flours and meals of oil seeds or oleaginous fruits		0.65	-
		2601	Iron ores and concentrates, including roasted iron	0.50	0.33	-33.73
		8803	Parts of goods of 88.01 or 88.02	0.02	0.15	671.78
		4102	Raw skins of sheep or lambs, but not tanned	0.00	0.13	-
		2304	Oil cake from soya bean oil	0.00	0.09	-
		0802	Other nuts, fresh or dried, nes	0.00	0.06	2727.09
		6309	Worn clothing	0.03	0.02	-25.22
		2530	Mineral substances not elsewhere specified	0.01	0.02	156.72
		4011	New pneumatic tyres, of rubber	0.01	0.02	71.44
	Burundi	2 digits				
		41	Raw hides and skins (other than fur skins) and leather		1.58	-
		09	Coffee, tea, maté and spices.	0.31	0.61	98.11
		63	Other made up textile articles; sets; worn clothing	0.01	0.04	545.83
		84	Nuclear reactors, boilers, machinery and mechanical appliances		0.02	-

Partner state	Ctry of Origin	HS level	Description of Goods	2014	2015	2015/14 '% change
	Burundi	2 digits				
		69	Ceramic products.		0.02	-
		85	Electrical machinery and equipment and parts thereof	0.00	0.01	2476.18
		25	Salt; sulphur; earths and stone; plastering material		0.00	-
		4 digits				
		4101	Raw hides and skins of bovine or equine animals, not tanned	0.00	0.89	-
		4103	Other raw hides and skins, fresh or preserved,	0.00	0.60	-
		0901	Coffee; coffee husks and skins; coffee substitutes	0.00	0.41	-
		0902	Теа	0.31	0.20	-34.53
		4102	Raw skins of sheep or lambs, but not tanned	0.00	0.05	-
		4104	Leather of bovine or equine animals, without hair	0.00	0.04	
		6309	Worn clothing	0.01	0.04	545.83
		8517	Electrical apparatus for line telephony or line telegraphy	0.00	0.01	-
		6902	Refractory bricks, blocks, tiles,etc	0.00	0.01	-
		8471	Automatic data processing machines; magnetic	0.00	0.01	-
		8463	Other machine-tools for working metal, sintered metal	0.00	0.01	-
		6903	Other refractory ceramic goods	0.00	0.01	-
Rwanda	Kenya	2 digits				
	,	25	Salt; sulphur; earths and stone; plastering materials, lime and cement	12.6	15.8	25.35
		15	Animal or vegetable fats and oils and their cleavage products; prepared edible fats; animal or vegetable waxes	9.7	12.8	30.97
		72	Iron and steel	18.0	9.9	-45.18
		39	Plastics and articles thereof	10.2	9.8	-3.41
		48	Paper and paperboard; articles of paper pulp, of paper or of paperboard	7.0	8.3	18.05
		64	Footwear, gaiters and the like; parts of such articles	5.7	8.2	43.45
		85	Electrical machinery and equipment and parts thereof; sound recorders and reproducers, television image and sound recorders and reproducers, and parts and accessories of such articles	8.3	5.8	-30.51
		17	Sugars and sugar confectionery	4.3	5.3	21.21
		30	Pharmaceutical products	6.2	5.1	-17.82
		32	Tanning or dyeing extracts; tannins and their derivatives; dyes,pigments and other colouring matter; paints and varnishes; putty and other mastics; inks	3.7	5.1	37.15
		73	Articles of iron or steel	3.6	4.8	33.43
		22	Beverages, spirits and vinegar	3.7	4.7	27.35
		24	Tobacco and manufactured tobacco substitutes	5.4	3.8	-29.04
		84	Nuclear reactors, boilers, machinery and mechanical appliances; parts thereof	3.0	3.7	23.07
		38	Miscellaneous chemical products	2.0	3.4	67.54
		76	Aluminium and articles thereof	4.3	2.8	-34.57
		34	Soap, organic surface-active agents, washing preparations, lubricating preparations, artificial waxes, prepared waxes, polishing or scouring preparations, candles and similar articles, modelling pastes,	2.9	2.7	-5.31
		83	Miscellaneous articles of base metal	0.4	2.7	522.63
		63	Other made up textile articles; sets; worn clothing and worn textile articles; rags	0.7	2.5	269.64
		21	Miscellaneous edible preparations	1.5	2.5	68.19
		4 digits		_	<u> </u>	
		1511	Palm oil and its fractions, whether or not refined, but not chemically modified.	5.25	9.91	88.70
		2501	Salt (including table salt and denatured salt) and pure sodium chloride, whether or not	8.63	9.54	10.63
		6402	Other footwear with outer soles and uppers of rubber or plastics.	4.12	5.77	40.13
		4819	Cartons, boxes, cases, bags and other packing containers, of paper, paperboard, cellulose	4.50	5.24	16.40
		1704	Sugar confectionery (including white chocolate), not containing cocoa.	4.12	5.15	25.15

Partner state	Ctry of Origin	HS level	Description of Goods	2014	2015	2015/14 '% change
	Tanzania	4 digits				change
		7210	Flat-rolled products of iron or non-alloy steel, of a width of 600 mm or more, clad, plated or coated	13.18	5.09	-61.39
		2523	Portland cement, aluminous cement, slag cement, supersulphate cement, etc	2.47	4.81	94.54
		3004	Medicaments (excluding goods of heading 30.02, 30.05 or 30.06) consisting of mixed or unmixed for retail sale	5.49	4.53	-17.44
		2402	Cigars, cheroots, cigarillos and cigarettes, of tobacco or of tobacco substitutes.	5.42	3.84	-29.04
		3209	Paints and varnishes (including enamels and lacquers) based on synthetic polymers	1.54	3.03	96.55
		3923	Articles for the conveyance or packing of goods, of plastics; stoppers, lids, caps	3.08	2.72	-11.42
		3924	Tableware, kitchenware, other household articles and toilet articles, of plastics.	2.12	2.69	27.37
		8309	Stoppers, caps and lids (including crown corks, screw caps,etc	0.22	2.53	1025.26
		8544	Insulated (including enamelled or anodised) wire, cable (including co-axial cable)	2.26	2.45	8.44
		7214	Other bars and rods of iron or non-alloy steel, not further worked than forged, hot-roll	2.43	2.02	-16.80
		2207	Undenatured ethyl alcohol of an alcoholic strength by volume of 80 % vol or higher; ethyl	1.40	1.87	33.68
		7306	Other tubes, pipes and hollow profiles (for example, open seam or welded, riveted or similarly closed)	1.09	1.82	67.68
		4820	Registers, account books, note books, order books, receipt books, letter pads, memorandums	0.95	1.76	84.91
		7615	Table, kitchen or other household articles and parts thereof, of aluminium; pot scourers	1.03	1.74	69.01
		2710	Petroleum oils and oils obtained from bituminous minerals, other than crude; preparation	2.34	1.74	-25.67
	Tanzania	2 digits				
		25	Salt; sulphur; earths and stone; plastering materials, lime and cement	9.89	18.16	83.54
		03	Fish and crustaceans, molluscs and other aquatic invertebrates	11.19	8.59	-23.27
		72	Iron and steel	3.19	8.25	158.49
		07	Edible vegetables and certain roots and tubers	2.66		171.18
		1		2.66	7.21	1/1.10
		27	Mineral fuels, mineral oils and products of their distillation distillation; bituminous substances; mineral waxes	7.29	7.21 6.29	-13.75
		+		-	+	
		27	distillation;bituminous substances; mineral waxes	7.29	6.29	-13.75
		27 70	distillation;bituminous substances; mineral waxes Ceramic products Oil seeds and oleaginous fruits; miscellaneous grains,seeds and fruit; industrial	7.29 2.86	6.29 4.47	-13.75 56.12
		70 12	distillation; bituminous substances; mineral waxes Ceramic products Oil seeds and oleaginous fruits; miscellaneous grains, seeds and fruit; industrial or medicinal plants; straw and fodder	7.29 2.86 9.12	6.29 4.47 3.40	-13.75 56.12 -62.73
		27 70 12 48	distillation;bituminous substances; mineral waxes Ceramic products Oil seeds and oleaginous fruits; miscellaneous grains,seeds and fruit; industrial or medicinal plants; straw and fodder Paper and paperboard; articles of paper pulp,of paper or of paperboard	7.29 2.86 9.12 1.43	6.29 4.47 3.40 3.39	-13.75 56.12 -62.73 136.36
		27 70 12 48 31	distillation;bituminous substances; mineral waxes Ceramic products Oil seeds and oleaginous fruits; miscellaneous grains,seeds and fruit; industrial or medicinal plants; straw and fodder Paper and paperboard; articles of paper pulp,of paper or of paperboard Fertilisers	7.29 2.86 9.12 1.43 6.15	6.29 4.47 3.40 3.39 3.13	-13.75 56.12 -62.73 136.36 -49.01
		27 70 12 48 31 10	distillation;bituminous substances; mineral waxes Ceramic products Oil seeds and oleaginous fruits; miscellaneous grains,seeds and fruit; industrial or medicinal plants; straw and fodder Paper and paperboard; articles of paper pulp,of paper or of paperboard Fertilisers Cereals Other made up textile articles; sets;worn clothing and worn textile articles;	7.29 2.86 9.12 1.43 6.15 5.97	6.29 4.47 3.40 3.39 3.13 2.87	-13.75 56.12 -62.73 136.36 -49.01 -51.99
		27 70 12 48 31 10 63	distillation;bituminous substances; mineral waxes Ceramic products Oil seeds and oleaginous fruits; miscellaneous grains,seeds and fruit; industrial or medicinal plants; straw and fodder Paper and paperboard; articles of paper pulp,of paper or of paperboard Fertilisers Cereals Other made up textile articles; sets;worn clothing and worn textile articles; rags	7.29 2.86 9.12 1.43 6.15 5.97 1.73	6.29 4.47 3.40 3.39 3.13 2.87 2.08	-13.75 56.12 -62.73 136.36 -49.01 -51.99 20.25
		27 70 12 48 31 10 63	distillation;bituminous substances; mineral waxes Ceramic products Oil seeds and oleaginous fruits; miscellaneous grains,seeds and fruit; industrial or medicinal plants; straw and fodder Paper and paperboard; articles of paper pulp,of paper or of paperboard Fertilisers Cereals Other made up textile articles; sets;worn clothing and worn textile articles; rags Beverages, spirits and vinegar	7.29 2.86 9.12 1.43 6.15 5.97 1.73	6.29 4.47 3.40 3.39 3.13 2.87 2.08	-13.75 56.12 -62.73 136.36 -49.01 -51.99 20.25 -14.12
		27 70 12 48 31 10 63 22 19	distillation;bituminous substances; mineral waxes Ceramic products Oil seeds and oleaginous fruits; miscellaneous grains,seeds and fruit; industrial or medicinal plants; straw and fodder Paper and paperboard; articles of paper pulp,of paper or of paperboard Fertilisers Cereals Other made up textile articles; sets; worn clothing and worn textile articles; rags Beverages, spirits and vinegar Preparations of cereals, flour, starch or milk; pastrycooks' products	7.29 2.86 9.12 1.43 6.15 5.97 1.73 1.98 2.11	6.29 4.47 3.40 3.39 3.13 2.87 2.08 1.70 1.69	-13.75 56.12 -62.73 136.36 -49.01 -51.99 20.25 -14.12 -19.83
		27 70 12 48 31 10 63 22 19 39	distillation;bituminous substances; mineral waxes Ceramic products Oil seeds and oleaginous fruits; miscellaneous grains,seeds and fruit; industrial or medicinal plants; straw and fodder Paper and paperboard; articles of paper pulp,of paper or of paperboard Fertilisers Cereals Other made up textile articles; sets;worn clothing and worn textile articles; rags Beverages, spirits and vinegar Preparations of cereals, flour, starch or milk;pastrycooks' products Plastics and articles thereof Nuclear reactors, boilers, machinery and mechanical appliances; parts	7.29 2.86 9.12 1.43 6.15 5.97 1.73 1.98 2.11 1.66	6.29 4.47 3.40 3.39 3.13 2.87 2.08 1.70 1.69 1.52	-13.75 56.12 -62.73 136.36 -49.01 -51.99 20.25 -14.12 -19.83 -8.35
		27 70 12 48 31 10 63 22 19 39 84	distillation;bituminous substances; mineral waxes Ceramic products Oil seeds and oleaginous fruits; miscellaneous grains,seeds and fruit; industrial or medicinal plants; straw and fodder Paper and paperboard; articles of paper pulp,of paper or of paperboard Fertilisers Cereals Other made up textile articles; sets; worn clothing and worn textile articles; rags Beverages, spirits and vinegar Preparations of cereals, flour, starch or milk; pastrycooks' products Plastics and articles thereof Nuclear reactors, boilers, machinery and mechanical appliances; parts thereof Articles of iron or steel	7.29 2.86 9.12 1.43 6.15 5.97 1.73 1.98 2.11 1.66 0.45	6.29 4.47 3.40 3.39 3.13 2.87 2.08 1.70 1.69 1.52 1.39	-13.75 56.12 -62.73 136.36 -49.01 -51.99 20.25 -14.12 -19.83 -8.35 207.99 13.47
		27 70 12 48 31 10 63 22 19 39 84 73 08	distillation; bituminous substances; mineral waxes Ceramic products Oil seeds and oleaginous fruits; miscellaneous grains, seeds and fruit; industrial or medicinal plants; straw and fodder Paper and paperboard; articles of paper pulp, of paper or of paperboard Fertilisers Cereals Other made up textile articles; sets; worn clothing and worn textile articles; rags Beverages, spirits and vinegar Preparations of cereals, flour, starch or milk; pastrycooks' products Plastics and articles thereof Nuclear reactors, boilers, machinery and mechanical appliances; parts thereof Articles of iron or steel Edible fruit and nuts; peel of citrus fruit or melons	7.29 2.86 9.12 1.43 6.15 5.97 1.73 1.98 2.11 1.66 0.45 1.02 0.57	6.29 4.47 3.40 3.39 3.13 2.87 2.08 1.70 1.69 1.52 1.39 1.15 1.02	-13.75 56.12 -62.73 136.36 -49.01 -51.99 20.25 -14.12 -19.83 -8.35 207.99 13.47 78.55
		27 70 12 48 31 10 63 22 19 39 84	distillation;bituminous substances; mineral waxes Ceramic products Oil seeds and oleaginous fruits; miscellaneous grains,seeds and fruit; industrial or medicinal plants; straw and fodder Paper and paperboard; articles of paper pulp,of paper or of paperboard Fertilisers Cereals Other made up textile articles; sets; worn clothing and worn textile articles; rags Beverages, spirits and vinegar Preparations of cereals, flour, starch or milk; pastrycooks' products Plastics and articles thereof Nuclear reactors, boilers, machinery and mechanical appliances; parts thereof Articles of iron or steel	7.29 2.86 9.12 1.43 6.15 5.97 1.73 1.98 2.11 1.66 0.45	6.29 4.47 3.40 3.39 3.13 2.87 2.08 1.70 1.69 1.52 1.39	-13.75 56.12 -62.73 136.36 -49.01 -51.99 20.25 -14.12 -19.83 -8.35 207.99 13.47

Partner state	Ctry of Origin	HS level	Description of Goods	2014	2015	2015/14 '% change
	Tanzania	4 digits				
		2523	Portland cement, aluminous cement, slag cement, supersulphate cement, etc	7.79	13.95	79.18
		0305	Fish, dried, salted or in brine; smoked fish, whether or not cooked	10.91	8.43	-22.75
		7210	Flat-rolled products of iron or non-alloy steel, of a width of 600 mm or more, clad, plated or coated	0.02	6.26	26415.0
		0714	Manioc, arrowroot, salep, Jerusalem artichokes, sweet potatoes and similar roots and tub	2.07	5.33	157.05
		7010	Carboys, bottles, flasks, jars, pots, phials, ampoules and other containers, of glass,	2.85	4.47	56.80
		2712	Petroleum jelly; paraffin wax, micro-crystalline petroleum wax, slack wax, ozokerite, etc	2.92	3.38	15.80
		1202	Ground-nuts, not roasted or otherwise cooked, whether or not shelled or broken.	9.08	3.36	-62.93
		3105	Mineral or chemical fertilisers containing two or three of the fertilising elements	4.13	2.40	-41.78
		2520	Gypsum; anhydrite; plasters (consisting of calcined gypsum or calcium sulphate) whether	0.08	2.25	2661.94
		6305	Sacks and bags, of a kind used for the packing of goods.	1.67	1.92	15.10
		1006	Rice.	2.32	1.85	-20.26
		7214	Other bars and rods of iron or non-alloy steel, not further worked than forged, hot-roll	1.25	1.83	45.85
		2501	Salt (including table salt and denatured salt) and pure sodium chloride,	1.77	1.80	2.07
		1905	Bread, pastry, cakes, biscuits and other bakers' wares, whether or not containing cocoa;	2.11	1.69	-19.96
		0713	Dried leguminous vegetables, shelled, whether or not skinned or split.	0.18	1.45	726.38
		4821	Paper or paperboard labels of all kinds, whether or not printed.	0.17	1.43	763.51
		2701	Coal; briquettes, ovoids and similar solid fuels manufactured from coal.	0.00	1.31	0.00
		4804	Uncoated kraft paper and paperboard, in rolls or sheets, other than that of heading 48.0	0.46	1.03	124.91
		2711	Petroleum gases and other gaseous hydrocarbons.	2.48	1.02	-58.92
		2202	Waters, including mineral waters and aerated waters, containing added sugar or other sweetening	1.60	0.99	-38.14
	Uganda	2 digits				
		25	Salt; sulphur; earths and stone; plastering materials, lime and cement	77.02	62.40	-18.99
		15	Animal or vegetable fats and oils and their cleavage products; prepared edible fats; animal or vegetable waxes	59.62	38.30	-35.76
		10	Cereals	17.87	17.07	-4.49
		34	Soap, organic surface-active agents, washing preparations, lubricating preparations, artificial waxes, prepared waxes, polishing or scouring preparations, candles and similar articles, modelling pastes,	17.53	15.94	-9.10
		72	Iron and steel	15.04	15.11	0.43
		03	Fish and crustaceans, molluscs and other aquatic invertebrates	4.61	10.79	134.06
		39	Plastics and articles thereof	5.76	7.88	36.77
		07	Edible vegetables and certain roots and tubers	5.80	6.50	12.20
		48	Paper and paperboard; articles of paper pulp, of paper or of paperboard	6.45	6.08	-5.65
		73	Articles of iron or steel	5.93	5.73	-3.45
		22	Beverages, spirits and vinegar	6.68	5.23	-21.62
		33	Essential oils and resinoids; perfumery, cosmetic or toilet preparations	3.40	4.84	42.31
		12	Oil seeds and oleaginous fruits; miscellaneous grains, seeds and fruit; industrial or medicinal plants; straw and fodder	0.56	3.82	577.11
		32	Tanning or dyeing extracts; tannins and their derivatives; dyes, pigments and other colouring matter; paints and varnishes; putty and other mastics; inks	3.50	3.31	-5.32
		08	Edible fruit and nuts; peel of citrus fruit or melons	2.52	3.01	19.45
	+	38	Miscellaneous chemical products	0.66	2.02	207.15
	1	44	Wood and articles of wood; wood charcoal	4.16	1.96	-52.86
		11	Products of the milling industry; malt; starches; inulin; wheat gluten	1.40	1.63	16.15
	+				+	
		04	Dairy produce; birds' eggs; natural honey;edible products of animal origin,not elsewhere specified or included	1.28	1.59	24.19

Partner state	Ctry of Origin	HS level	Description of Goods	2014	2015	2015/14 '% change
	Uganda	4 digits				
		2523	Portland cement, aluminous cement, slag cement, supersulphate cement, etc	74.54	61.62	-17.33
		1516	Animal or vegetable fats and oils and their fractions, partly or wholly hydrogenated	49.22	33.16	-32.62
		3401	Soap; organic surface-active products and preparations for use as soap	14.97	13.52	-9.63
		1005	Maize (corn).	15.93	13.10	-17.75
		0305	Fish, dried, salted or in brine; smoked fish, whether or not cooked	3.81	10.10	165.03
		7214	Other bars and rods of iron or non-alloy steel, not further worked than forged, hot-roll	6.39	6.10	-4.53
		4819	Cartons, boxes, cases, bags and other packing containers, of paper, paperboard, cellulose	4.60	4.40	-4.48
		7306	Other tubes, pipes and hollow profiles (for example, open seam or welded, riveted or similarly closed)	4.63	4.06	-12.38
		7210	Flat-rolled products of iron or non-alloy steel, of a width of 600 mm or more, clad, plated or coated	3.84	3.98	3.59
		1007	Grain sorghum.	1.46	3.93	169.45
		3923	Articles for the conveyance or packing of goods, of plastics; stoppers, lids, caps, etc	2.53	3.78	49.19
		1202	Ground-nuts, not roasted or otherwise cooked, whether or not shelled or broken.	0.50	3.10	513.82
		3208	Paints and varnishes (including enamels and lacquers) based on synthetic polymers	3.23	2.99	-7.37
		3304	Beauty or make-up preparations and preparations for the care of the skin (other than medicinal)	1.84	2.95	60.29
			Manioc, arrowroot, salep, Jerusalem artichokes, sweet potatoes and similar roots and tubers	1.60	2.87	79.90
		1511	Palm oil and its fractions, whether or not refined, but not chemically modified.	8.81	2.78	-68.45
		0701	Potatoes, fresh or chilled.	1.54	2.65	71.99
		7217	Wire of iron or non-alloy steel.	2.23	2.52	13.13
		3402	Organic surface-active agents (other than soap); surface-active preparations, washing preparation	2.54	2.39	-5.74
		2208	Undenatured ethyl alcohol of an alcoholic strength by volume of less than 80 % vol; spirits	1.97	2.08	5.51
	Burundi	2 digit				
		34	Soap, organic surface-active agents, washing preparations, lubricating preparations, artificial waxes, prepared waxes, polishing or scouring preparations, candles and similar articles, modelling pastes,	1.619	3.344	106.61
		34 07	artificial waxes, prepared waxes, polishing or scouring preparations, candles and	1.619 1.058	3.344 2.557	106.61 141.74
			artificial waxes, prepared waxes, polishing or scouring preparations, candles and similar articles, modelling pastes,			
		07	artificial waxes, prepared waxes, polishing or scouring preparations, candles and similar articles, modelling pastes, Edible vegetables and certain roots and tubers	1.058	2.557	141.74
		07	artificial waxes, prepared waxes, polishing or scouring preparations, candles and similar articles, modelling pastes, Edible vegetables and certain roots and tubers Edible fruit and nuts; peel of citrus fruit or melons	1.058 0.481	2.557 0.529	141.74 9.98
		07 08 73	artificial waxes, prepared waxes, polishing or scouring preparations, candles and similar articles, modelling pastes, Edible vegetables and certain roots and tubers Edible fruit and nuts; peel of citrus fruit or melons Articles of iron or steel	1.058 0.481 0.252	2.557 0.529 0.392	141.74 9.98 55.24
		07 08 73 70	artificial waxes, prepared waxes, polishing or scouring preparations, candles and similar articles, modelling pastes, Edible vegetables and certain roots and tubers Edible fruit and nuts; peel of citrus fruit or melons Articles of iron or steel Ceramic products	1.058 0.481 0.252 0.282	2.557 0.529 0.392 0.331	141.74 9.98 55.24 17.46
		07 08 73 70 03	artificial waxes, prepared waxes, polishing or scouring preparations, candles and similar articles, modelling pastes, Edible vegetables and certain roots and tubers Edible fruit and nuts; peel of citrus fruit or melons Articles of iron or steel Ceramic products Fish and crustaceans, molluscs and other aquatic invertebrates	1.058 0.481 0.252 0.282 0.162	2.557 0.529 0.392 0.331 0.258	141.74 9.98 55.24 17.46 58.87
		07 08 73 70 03 72	artificial waxes, prepared waxes, polishing or scouring preparations, candles and similar articles, modelling pastes, Edible vegetables and certain roots and tubers Edible fruit and nuts; peel of citrus fruit or melons Articles of iron or steel Ceramic products Fish and crustaceans, molluscs and other aquatic invertebrates Iron and steel Electrical machinery and equipment and parts thereof; sound recorders and reproducers, television image and sound recorders and reproducers, andparts and	1.058 0.481 0.252 0.282 0.162 0.406	2.557 0.529 0.392 0.331 0.258 0.249	141.74 9.98 55.24 17.46 58.87 -38.75
		07 08 73 70 03 72 85	artificial waxes, prepared waxes, polishing or scouring preparations, candles and similar articles, modelling pastes, Edible vegetables and certain roots and tubers Edible fruit and nuts; peel of citrus fruit or melons Articles of iron or steel Ceramic products Fish and crustaceans, molluscs and other aquatic invertebrates Iron and steel Electrical machinery and equipment and parts thereof; sound recorders and reproducers, television image and sound recorders and reproducers, andparts and accessories of such articles	1.058 0.481 0.252 0.282 0.162 0.406 0.131	2.557 0.529 0.392 0.331 0.258 0.249 0.198	141.74 9.98 55.24 17.46 58.87 -38.75 51.51
		07 08 73 70 03 72 85	artificial waxes, prepared waxes, polishing or scouring preparations, candles and similar articles, modelling pastes, Edible vegetables and certain roots and tubers Edible fruit and nuts; peel of citrus fruit or melons Articles of iron or steel Ceramic products Fish and crustaceans, molluscs and other aquatic invertebrates Iron and steel Electrical machinery and equipment and parts thereof; sound recorders and reproducers, television image and sound recorders and reproducers, and parts and accessories of such articles Residues and waste from the food industries; prepared animal fodder	1.058 0.481 0.252 0.282 0.162 0.406 0.131	2.557 0.529 0.392 0.331 0.258 0.249 0.198	141.74 9.98 55.24 17.46 58.87 -38.75 51.51
		07 08 73 70 03 72 85	artificial waxes, prepared waxes, polishing or scouring preparations, candles and similar articles, modelling pastes, Edible vegetables and certain roots and tubers Edible fruit and nuts; peel of citrus fruit or melons Articles of iron or steel Ceramic products Fish and crustaceans, molluscs and other aquatic invertebrates Iron and steel Electrical machinery and equipment and parts thereof; sound recorders and reproducers, television image and sound recorders and reproducers, andparts and accessories of such articles Residues and waste from the food industries; prepared animal fodder Plastics and articles thereof	1.058 0.481 0.252 0.282 0.162 0.406 0.131	2.557 0.529 0.392 0.331 0.258 0.249 0.198	141.74 9.98 55.24 17.46 58.87 -38.75 51.51 52.33 -67.61
		07 08 73 70 03 72 85 23 39	artificial waxes, prepared waxes, polishing or scouring preparations, candles and similar articles, modelling pastes, Edible vegetables and certain roots and tubers Edible fruit and nuts; peel of citrus fruit or melons Articles of iron or steel Ceramic products Fish and crustaceans, molluscs and other aquatic invertebrates Iron and steel Electrical machinery and equipment and parts thereof; sound recorders and reproducers, television image and sound recorders and reproducers, andparts and accessories of such articles Residues and waste from the food industries; prepared animal fodder Plastics and articles thereof Cereals	1.058 0.481 0.252 0.282 0.162 0.406 0.131 0.086 0.326 0.212	2.557 0.529 0.392 0.331 0.258 0.249 0.198 0.131 0.106 0.083	141.74 9.98 55.24 17.46 58.87 -38.75 51.51 52.33 -67.61 -60.88
		07 08 73 70 03 72 85 23 39 10 52	artificial waxes, prepared waxes, polishing or scouring preparations, candles and similar articles, modelling pastes, Edible vegetables and certain roots and tubers Edible fruit and nuts; peel of citrus fruit or melons Articles of iron or steel Ceramic products Fish and crustaceans, molluscs and other aquatic invertebrates Iron and steel Electrical machinery and equipment and parts thereof; sound recorders and reproducers, television image and sound recorders and reproducers, andparts and accessories of such articles Residues and waste from the food industries; prepared animal fodder Plastics and articles thereof Cereals Cotton	1.058 0.481 0.252 0.282 0.162 0.406 0.131 0.086 0.326 0.212 0.093	2.557 0.529 0.392 0.331 0.258 0.249 0.198 0.131 0.106 0.083 0.067	141.74 9.98 55.24 17.46 58.87 -38.75 51.51 52.33 -67.61 -60.88 -28.51
		07 08 73 70 03 72 85 23 39 10 52 96	artificial waxes, prepared waxes, polishing or scouring preparations, candles and similar articles, modelling pastes, Edible vegetables and certain roots and tubers Edible fruit and nuts; peel of citrus fruit or melons Articles of iron or steel Ceramic products Fish and crustaceans, molluscs and other aquatic invertebrates Iron and steel Electrical machinery and equipment and parts thereof; sound recorders and reproducers, television image and sound recorders and reproducers, andparts and accessories of such articles Residues and waste from the food industries; prepared animal fodder Plastics and articles thereof Cereals Cotton Miscellaneous manufactured articles Furniture; bedding, mattresses, mattress supports, cushions and similar stuffed furnishings; lamps and lighting fittings, not elsewhere specified or included; illuminated	1.058 0.481 0.252 0.282 0.162 0.406 0.131 0.086 0.326 0.212 0.093 0.023	2.557 0.529 0.392 0.331 0.258 0.249 0.198 0.131 0.106 0.083 0.067	141.74 9.98 55.24 17.46 58.87 -38.75 51.51 52.33 -67.61 -60.88 -28.51 137.22
		07 08 73 70 03 72 85 23 39 10 52 96	artificial waxes, prepared waxes, polishing or scouring preparations, candles and similar articles, modelling pastes, Edible vegetables and certain roots and tubers Edible fruit and nuts; peel of citrus fruit or melons Articles of iron or steel Ceramic products Fish and crustaceans, molluscs and other aquatic invertebrates Iron and steel Electrical machinery and equipment and parts thereof; sound recorders and reproducers, television image and sound recorders and reproducers, andparts and accessories of such articles Residues and waste from the food industries; prepared animal fodder Plastics and articles thereof Cereals Cotton Miscellaneous manufactured articles Furniture; bedding, mattresses, mattress supports, cushions and similar stuffed furnishings; lamps and lighting fittings, not elsewhere specified or included; illuminated signs, illuminated name-plates and the like	1.058 0.481 0.252 0.282 0.162 0.406 0.131 0.086 0.326 0.212 0.093 0.023	2.557 0.529 0.392 0.331 0.258 0.249 0.198 0.131 0.106 0.083 0.067 0.055	141.74 9.98 55.24 17.46 58.87 -38.75 51.51 52.33 -67.61 -60.88 -28.51 137.22 163.52
		07 08 73 70 03 72 85 23 39 10 52 96 94	artificial waxes, prepared waxes, polishing or scouring preparations, candles and similar articles, modelling pastes, Edible vegetables and certain roots and tubers Edible fruit and nuts; peel of citrus fruit or melons Articles of iron or steel Ceramic products Fish and crustaceans, molluscs and other aquatic invertebrates Iron and steel Electrical machinery and equipment and parts thereof; sound recorders and reproducers, television image and sound recorders and reproducers, andparts and accessories of such articles Residues and waste from the food industries; prepared animal fodder Plastics and articles thereof Cereals Cotton Miscellaneous manufactured articles Furniture; bedding, mattresses, mattress supports, cushions and similar stuffed furnishings; lamps and lighting fittings, not elsewhere specified or included; illuminated signs, illuminated name-plates and the like Beverages, spirits and vinegar Animal or vegetable fats and oils and their cleavage products; prepared edible	1.058 0.481 0.252 0.282 0.162 0.406 0.131 0.086 0.326 0.212 0.093 0.023	2.557 0.529 0.392 0.331 0.258 0.249 0.198 0.131 0.106 0.083 0.067 0.055 0.048	141.74 9.98 55.24 17.46 58.87 -38.75 51.51 52.33 -67.61 -60.88 -28.51 137.22 163.52

Partner state	Ctry of Origin	HS level	Description of Goods	2014	2015	2015/14 '% change
	Burundi	2 digits				
		44	Wood and articles of wood; wood charcoal	0.003	0.027	888.43
		41	Raw hides and skins (other than fur skins) and leather	0.076	0.027	-64.48
		4 digit				
		3401	Soap; organic surface-active products and preparations for use as soap	1.618	3.294	103.58
		0714	Manioc, arrowroot, salep, Jerusalem artichokes, sweet potatoes and similar roots and tubers	0.604	1.440	138.41
		0713	Dried leguminous vegetables, shelled, whether or not skinned or split.	0.019	0.582	3022.11
		0805	Citrus fruit, fresh or dried.	0.337	0.368	9.24
		7010	Carboys, bottles, flasks, jars, pots, phials, ampoules and other containers, of glass	0.282	0.330	17.09
		7311	Containers for compressed or liquefied gas, of iron or steel.	0.242	0.250	3.28
		7204	Ferrous waste and scrap; remelting scrap ingots of iron or steel.	0.158	0.236	49.69
		0708	Leguminous vegetables, shelled or unshelled, fresh or chilled.	0.097	0.170	74.34
		0702	Tomatoes, fresh or chilled.	0.136	0.159	17.21
		8548	Waste and scrap of primary cells, primary batteries and electric accumulators	0.025	0.150	492.36
		0302	Fish, fresh or chilled, excluding fish fillets and other fish meat of heading 03.04.	0.026	0.133	409.91
		0810	Other fruit, fresh.	0.100	0.126	25.80
		0305	Fish, dried, salted or in brine; smoked fish, whether or not cooked	0.129	0.118	-8.59
		0712	Dried vegetables, whole, cut, sliced, broken or in powder, but not further prepared.	0.057	0.115	101.91
		2302	Bran, sharps and other residues, whether or not in the form of pellets	0.057	0.084	47.38
		7307	Tube or pipe fittings (for example, couplings, elbows, sleeves), of iron or steel.	0.000	0.074	0.00
		3925	Builders' ware of plastics, not elsewhere specified or included.	0.147	0.073	-50.02
		1007	Grain sorghum.	0.008	0.062	674.61
		5201	Cotton, not carded or combed.	0.000	0.059	0.00
anzania	Kenya	2 digits				
		30	Pharmaceutical products	41.27	30.61	(258.32)
		39	Plastics and articles thereof	32.57	22.20	(318.32)
		34	Soap, organic surface-active agents, washing preparations, etc	42.90	20.38	(524.87)
		85	Electrical machinery equipment parts thereof; sound recorder, etc	20.96	15.73	(249.39)
		84	Nuclear reactors, boilers, machinery & mechanical appliance; parts	51.12	15.26	(701.37)
		27	Mineral fuels, oils & product of their distillation; etc	12.50	14.55	164.25
		15	Animal/vegetable fats & oil & their cleavage products, etc	28.88	12.28	(574.83)
		25	Salt; sulphur; earth & stone; plastering material; lime & cement	27.35	10.73	(607.74)
		17	Sugars and sugar confectionery	14.08	10.62	(245.35)
		87	Vehicles other than railway/tramway roll-stock, parts & accessories	30.26	9.08	(699.78)
		28	Inorganic chemicals; compounds of precious metals, radioactive elements, etc	124.49	8.72	(929.99)
		83	Miscellaneous articles of base metal	11.38	7.20	(366.95)
		48	Paper & paperboard; art of paper pulp, paper/paperboard	10.10	7.16	(290.74)
		76	Aluminium and articles thereof	14.17	7.00	(505.89)
		02	Meat and edible meat offal	2.40	6.64	1,764.59
		73	Articles of iron and steel	14.73	5.98	(593.72)
		94	Furniture; bedding, mattress, mattress support, cushion, etc	12.56	5.64	(553.72)
		31	Fertilisers	1.92	5.40	1,820.06
		04	Dairy products; birds' eggs; natural honey; edible products nes	9.60	4.61	(519.50)
		63	Other made up textile articles; sets; worn clothing etc	4.05	4.48	105.03
	l	0.5	other made up textile articles, sets, worn doubling etc	4.05	4.40	103.03
		4 digits				

Partner state	Ctry of Origin	HS level	Description of Goods	2014	2015	2015/14 '% change
	Uganda	4 digits				
		3923	Articles for conveyance or packing of goods, of plastics	22.39	15.43	(31.09)
		2710	Petroleum oils and oils obtained from bituminous minerals, other than crude	11.01	12.66	15.06
		3401	Soap; organic surface-active products in bars, etc; paper with soap,etc	26.53	11.88	(55.21)
		1704	Sugar confectionery (incl. white chocolate), not containing cocoa	13.81	10.45	(24.35)
		8507	Electric accumulators (incl. separators thereof)	11.56	9.84	(14.90)
		2501	Salt/pure sodium chloride whether or not containing anti-caking agents; seawater	9.75	8.74	(10.32)
		3402	Non-soap surface-active agents; washing preparations in powder, liquid etc	14.50	7.26	(49.94)
		8309	Stoppers, caps and lids, capsules for bottles of base metal	9.90	6.83	(31.05)
		1517	Margarine; edible preparations of animal or vegetable fats or oils, nes	13.83	5.99	(56.67)
		8431	Parts suitable for use with the machinery of 84.25 to 84.30	20.66	5.90	(71.43)
		3105	Mineral or chemical fertilizers, nes; other fertilizers; goods =<10kg	0.67	5.31	696.48
		1511	Palm oil and its fractions whether or not refined not chemically modified	8.11	5.06	(37.56)
		8716	Trailers and semi-trailers; other vehicles, not mechanically propelled	12.39	4.91	(60.37)
		4819	Cartons, boxes, etc; box files, etc, of paper, paperboard, etc	6.00	4.62	(23.02)
		7615	Table, kitchen, household and sanitary articles of aluminium	8.62	4.40	(48.95)
		2836	Carbonates; peroxocarbonates; commercial ammonium carbonate	4.15	4.00	(3.67)
		0401	Milk and cream, not concentrated or sweetened	9.11	3.74	(58.98)
		3920	Other plates, of plastics, not reinforced, etc	4.69	3.49	(25.41)
		4011	New pneumatic tyres, of rubber	6.3335916	3.49	(51.09)
	Uganda	2 digits	New pricumatic tyres, or rubber	0.3333310	3.10	(31.03)
	Ogariua	10	Cereals	1.12	17.65	1,478.99
		24	Tobacco and manufactured tobacco substitutes	2.38	10.59	345.27
		44	Wood and articles of wood; wood charcoal	13.63	3.54	(74.05)
		30		3.54	2.44	103.61
			Pharmaceutical products			77.31
		48	Paper & paperboard; art of paper pulp, paper/paperboard	1.20	2.36	
		12	Oil seed, oleaginous fruits; miscellaneous grains, seeds, fruit etc	1.33	1.69	26.94
		72	Iron and steel	1.45	1.47	1.69
		34	Soap, organic surface-active agents, washing preparations, etc	1.99	1.06	(46.98)
		15	Animal/vegetable fats & oil & their cleavage products; etc	2.43	0.68	(72.18)
		33	Essential oils & resinoids; perfumery, cosmetic/toilet preparations	0.78	0.56	(27.24)
		96	Miscellaneous manufactured articles	0.01	0.56	4,772.28
		07	Edible vegetables and certain roots and tubers	1.05	0.53	(49.31)
		04	Dairy products; birds' eggs; natural honey; edible products nes	1.07	0.39	(63.27)
		85	Electrical machinery equipment parts thereof; sound recorder etc	2.40	0.37	(84.62)
		11	Products of the milling industry; malt; starches; insulin; wheat gluten	0.03	0.33	985.24
		22	Beverages, spirits and vinegar	1.35	0.27	(80.37)
		39	Plastics and articles thereof	0.57	0.25	(56.25)
		23	Residues & waste from the food industries; prepared animal fodder	0.06	0.23	280.40
		09	Coffee, tea, mate and spices	0.01	0.22	2,063.25
		73	Articles of iron and steel	0.24	0.20	(17.68)
		4 digits	#N/A			
		1005	Maize(corn)	0.38	17.63	4,498.74
		2401	Unmanufactured tobacco; tobacco refuse	2.38	10.59	345.26
		3004	Medicaments of mixed or unmixed products, for retail sale	3.48	2.44	(29.98)
		4821	Paper or paperboard labels of all kinds, whether or not printed	0.92	2.18	136.78
		4404	Hoopwood; split poles; piles, etc; wooden sticks, etc; chipwood	8.72	1.85	(78.73)
		4403	Wood in the rough or roughly squared	4.91	1.68	(65.70)
		7210	Rolled iron or non-alloy steel, >=600mm wide, clad, plated or coated	1.32	1.45	10.06

Partner	Ctry of	HS level	Description of Goods	2014	2015	2015/14 '%
state	Origin Uganda	2 digits				change
	Ogarida	3401	Soap; organic surface-active products in bars, etc; paper with soap,etc	1.85	0.90	(51.43)
		1211	Plants and parts of plants, of a kind used in perfumery, pharmacy,etc	0.49	0.81	65.51
		1211	Palm oil and its fractions whether or not refined not chemically modified	1.02	0.59	(42.61)
		9619	#N/A	0.00	0.56	-
		1209	Seeds, fruits and spores, of a kind used for sowing	0.00	0.46	640,841.77
		0713	Dried leguminous vegetables, shelled	0.79	0.32	(59.51)
		3305	Preparations for use on the hair	0.47	0.32	(32.95)
		1102	Cereal flours, (excl. Wheat or meslin)	0.03	0.30	988.72
		1207	Other oil seeds and oleaginous fruits	0.16	0.28	68.15
		3304	Beauty, make-up, skin-care (incl. Suntan), manicure Preparations	0.29	0.25	(13.29)
		2304	Oil cake from soya bean oil	0.05	0.23	327.55
		2201	Waters, (incl. Mineral waters and aerated waters); ice and snow	1.18	0.23	(80.93)
		0902	Tea	0.00	0.22	-
	Burundi	2 digits		0.00	O.EE	
	2 ar arrar	85	Electrical machinery equipment parts thereof; sound recorder, etc	0.00	0.41	309,387.88
		12	Oil seed, oleaginous fruits; miscellaneous grain, seed, fruit, etc	0.00	0.32	-
		27	Mineral fuels, oils & product of their distillation, etc	0.00	0.26	_
		22	Beverages, spirits and vinegar	0.00	0.13	(55.19)
		38	Miscellaneous chemical products	0.28	0.07	-
		48	Paper & paperboard; art of paper pulp, paper/paperboard	0.00	0.03	_
		94	Furniture; bedding, mattress, mattress support, cushion, etc	0.00	0.01	14,245.15
		73	Articles of iron and steel	0.00	0.01	-
		39	Plastics and articles thereof	0.00	0.01	_
		34	Soap, organic surface-active agents, washing preparations, etc	0.00	0.01	_
		87	Vehicles other than railway/tramway roll-stock, parts & accessories	0.07	0.00	(93.58)
		84	Nuclear reactors, boilers, machinery & mechanical appliance; parts	0.00	0.00	-
		83	Miscellaneous articles of base metal	0.00	0.00	_
		92	Musical instruments; parts and access of such articles	0.00	0.00	_
		70	Glass and glassware	0.00	0.00	_
		64	Footwear, gaiters and the like; parts of such articles	0.00	0.00	_
		97	Works of art, collectors' pieces and antiques	0.00	0.00	-
		61	Art of apparel & clothing access, knitted or crocheted	0.00	0.00	-
		76	Aluminium and articles thereof	0.00	0.00	_
		69	Ceramic products	0.00	0.00	_
		4 digits	Ceramic products	0.00	0.00	
		8517	Electrical apparatus for line telephony or line telegraphy	0.00	0.41	333,171.72
		1211	Plants and parts of plants, of a kind used in perfumery, pharmacy,etc	0.00	0.32	-
		2714	Bitumen and asphalt, natural; bituminous or oil shale; asphaltites	0.00	0.26	-
		2203	Beer made from malt	0.00	0.13	-
		3824	Prepared binders for foundry mould or cores	0.28	0.07	(73.81)
		4811	Paper, paperboard, etc, coated, in rolls or sheets, nes	0.00	0.03	-
		7308	Iron/steel structures and parts thereof; plates, rodsthereof	0.00	0.01	-
		3401	Soap; organic surface-active products in bars, etc; paper with soap,etc	0.00	0.01	-
		3920	Other plates, of plastics, not reinforced, etc	0.00	0.00	-
		9403	Other furniture and parts thereof	0.00	0.00	9,253.78
		8703	Motor cars and other motor vehicles for the transport of persons	0.03	0.00	(86.95)

Partner state	Ctry of Origin	HS level	Description of Goods	2014	2015	2015/14 '% change
	Burundi	4 digits				
		9404	Mattress supports; articles of bedding, sprung, stuffed, etc	0.00	0.00	-
		8304	Filing cabinets, desk equipments, of base metal	0.00	0.00	-
		8418	Refrigerators, freezers, etc; heat pumps (excl. Air conditioners)	0.00	0.00	-
		8431	Parts suitable for use with the machinery of 84.25 to 84.30	0.00	0.00	-
		9405	Lamps and lighting fittings, nes; illuminated signs, name-plates, etc	0.00	0.00	-
		7013	Glassware used for table, kitchen, toilet, office, nes	0.00	0.00	-
		9701	Paintings, drawings, pastels, collages, etc, done entirely by hand	0.00	0.00	-
		9207	Musical instruments with electrically produced or amplified sound	0.00	0.00	-
		7615	Table, kitchen, household and sanitary articles of aluminium	0.00	0.00	-
	Rwanda	2 digits				
		12	Oil seed, oleaginous fruits; miscellaneous grain, seed, fruit, etc	0.00	0.72	-
		70	Glass and glassware	0.01	0.18	1,138.08
		85	Electrical machinery, mechanical parts thereof; sound recorder, etc	0.32	0.18	(45.19)
		23	Residues & waste from the food industries; prepared animal fodder	0.00	0.08	-
		41	Raw hides and skins (other than fur skins) and leather	0.00	0.06	-
		29	Organic chemicals	0.00	0.03	-
		86	Railway/tramway locomotives, rolling-stock & parts thereof; etc	0.00	0.02	-
		84	Nuclear reactors, boilers, machinery & mechanical appliance; parts	0.07	0.01	(81.95)
		10	Cereals	0.00	0.01	-
		82	Tool, implement, cutlery, spoon & fork, of base metal, etc	0.01	0.01	(58.51)
		73	Articles of iron and steel	0.00	0.01	744.37
		39	Plastics and articles thereof	0.00	0.00	-
		48	Paper & paperboard; art of paper pulp, paper/paperboard	0.00	0.00	19,753.89
		94	Furniture; bedding, mattress, mattress support, cushion, etc	0.00	0.00	4,501.78
		63	Other made up textile articles; sets; worn clothing, etc	0.00	0.00	19,301.91
		44	Wood and articles of wood; wood charcoal	2.57	0.00	(99.97)
		49	Printed books, newspapers, pictures & other products, etc	0.00	0.00	-
		42	Articles of leather; saddlery/harness; travel goods, etc	0.00	0.00	-
		97	Works of art, collectors' pieces and antiques	0.00	0.00	-
		61	Art of apparel & clothing access, knitted or crocheted	0.00	0.00	-
		4 digits				
		1208	Flours and meals of oil seeds or oleaginous fruits (excl. Mustard)	0.00	0.70	-
		7001	Cullet and other waste of glass	0.01	0.18	1,128.54
		8502	Electric generating sets and rotary converters	0.00	0.13	-
		2304	Oil cake from soya bean oil	0.00	0.08	-
		4101	Raw hides and skins of bovine or equine animals, not tanned	0.00	0.06	-
		8517	Electrical apparatus for line telephony or line telegraphy	0.16	0.04	(74.07)
		2939	Vegetable alkaloids and their salts, ethers, esters and derivatives	0.00	0.03	-
		8609	Containers for transport of one or more modes of transport	0.00	0.02	-
		1201	Soya beans	0.00	0.02	-
		1006	Rice	0.00	0.01	-
		8443	Printing machinery; machines for uses ancillary to printing	0.01	0.01	(7.71)
		8205	Hand tools, nes; blow lamps; vices, clamps, etc; anvils, etc	0.01	0.01	(58.28)
		7323	Table, kitchen or household articles and parts thereof of iron or steel	0.00	0.01	985.37
		8538	Parts suitable for use with the apparatus of 85.35, 85.36 or 85.37	0.02	0.00	(75.78)
		8471	Automatic data processing machines; magnetic readers, nes	0.00	0.00	(21.53)

Partner state	Ctry of Origin	HS level	Description of Goods	2014	2015	2015/14 '% change
	Rwanda	2 digits				
		8525	Radio-communication/television transmission apparatus; tv cameras	0.00	0.00	(5.65)
		8409	Parts suitable for use with engines of 84.07 or 84.08	0.00	0.00	-
		3924	Tableware, kitchenware.and toilet articles, of plastics	0.00	0.00	-
		7020	Other articles of glass	0.00	0.00	-
		8542	Electronic integrated circuits and micro assemblies	0.02	0.00	(94.06)
Burundi	Kenya	2 digits				
		27	Mineral fuels, oils & product of their distillation; etc	5.31	10.00	88.43
		72	Iron and steel	4.33	4.93	13.81
		31	Fertilisers	7.92	4.55	-42.53
		39	Plastics and articles thereof	1.77	4.35	145.50
		73	Articles of iron or steel.	2.52	3.08	22.18
		48	Paper & paperboard; art of paper pulp, paper/paperboard	0.73	2.53	249.17
		83	Miscellaneous articles of base metal		1.71	
		34	Soap, organic surface-active agents, washing preparations, etc	1.46	1.43	-2.30
		17	Sugars and sugar confectionery	0.48	1.38	189.63
		30	Pharmaceutical products	1.43	1.33	-7.07
		84	Nuclear reactors, boilers, machinery & mechanical appliance; parts	0.77	1.28	67.30
		32	Tanning/dyeing extract; tannins & derivatives; pigments, etc	1.01	1.03	1.50
		15	Animal/vegetable fats & oils & their cleavage products, etc	4.34	1.02	-76.53
		85	Electrical machinery equipment parts thereof; sound recorder, etc	1.75	1.00	-42.83
		21	Miscellaneous edible preparations.	1.75	0.91	12.03
		49	Printed books, newspapers, pictures and other products of the printing industry; manuscripts, typescripts and plans	0.39	0.77	96.69
		28	Inorganic chemicals; compounds of precious metals, radioactive elements, etc	0.50	0.76	51.63
		64	Footwear, gaiters and the like; parts of such articles.	0.07	0.63	827.53
		40	Rubber and articles thereof.	0.83	0.58	-30.01
		90	Optical, photographic, cinematographic, measuring, etc instruments and apparatus		0.54	
		4 digit				
		2710	Petroleum oils and oils obtained from bituminous minerals, other than crude; preparation	5.14	9.86	91.72
		3105	Mineral or chemical fertilisers containing two or three of the fertilising elements	7.36	4.37	-40.69
		3923	Articles for the conveyance or packing of goods, of plastics; stoppers, lids, caps,etc	0.60	2.89	378.47
		7306	Other tubes, pipes and hollow profiles (for example, open seam or welded, riveted or similarly closed)	1.93	2.68	39.41
		7210	Flat-rolled products of iron or non-alloy steel, of a width of 600 mm or more, clad, plated or coated	2.23	2.41	8.17
		8309	Stoppers, caps and lids (including crown corks, screw caps and pouring stoppers),	1.71		
		1704	Sugar confectionery (including white chocolate), not containing cocoa.	0.38	1.37	257.92
		4820	Registers, account books, note books, order books, receipt books, letter pads, memorandums	0.45	1.36	198.42
		3004	Medicaments (excluding goods of heading 30.02, 30.05 or 30.06) consisting of mixed or unmixed for retail sale	1.30	1.31	1.05
		3402	Organic surface-active agents (other than soap); surface-active preparations, washing preparations	1.35	1.12	-17.04
		4819	Cartons, boxes, cases, bags and other packing containers, of paper, paperboard, cellulose	0.30	0.96	215.71
		2106	Food preparations not elsewhere specified or included.		0.78	
		7216	Angles, shapes and sections of iron or non-alloy steel.	0.65	0.77	18.97

Partner state	Ctry of Origin	HS level	Description of Goods	2014	2015	2015/14 '% change
Burundi	Kenya	4 digits				
		7208	Flat-rolled products of iron or non-alloy steel, of a width of 600 mm or more, hot-roll	0.68	0.71	3.97
		7214	Other bars and rods of iron or non-alloy steel, not further worked than forged, hot-roll	0.18	0.70	289.31
		8438	Machinery, not specified or included elsewhere in this Chapter, for the industrial preparations	0.66		-
		4011	New pneumatic tyres, of rubber.	0.67	0.53	-20.49
		9018	Instruments and appliances used in medical, surgical, dental or veterinary sciences	0.53		
		4901	Printed books, brochures, leaflets and similar printed matter, whether or not in single	0.52		
		3210	Other paints and varnishes (including enamels, lacquers and distempers); prepared water	0.48		
	Rwanda	2 digits				
		07	Edible vegetables and certain roots and tubers	1.36	1.39	1.94
		10	Cereals	0.64	0.91	40.63
		94	Furniture; bedding, mattresses, mattress supports, cushions and similar stuffed furnishings; lamps and lighting fittings, not elsewhere specified or included; illuminated signs, illuminated name-plates and the like	0.39	0.61	57.53
		33	Essential oils and resinoids; perfumery, cosmetic or toilet preparations	0.24	0.54	124.94
		22	Beverages, spirits and vinegar	0.30	0.53	79.92
		84	Nuclear reactors, boilers, machinery and mechanical appliances; parts thereof	0.77	0.47	-38.17
		25	Salt; sulphur; earths and stone; plastering materials, lime and cement	0.49	0.45	-7.89
		70	Ceramic products	0.48	0.29	-39.38
		85	Electrical machinery and equipment and parts thereof; sound recorders and reproducers, television image and sound recorders and reproducers, and parts and accessories of such articles	1.75	0.26	-84.94
		27	Mineral fuels, mineral oils and products of their distillation; bituminous substances; mineral waxes	5.31	0.25	-95.36
		87	Vehicles other than railway or tramway rolling stock, and parts and accessories thereof	0.70	0.23	-67.28
		72	Iron and steel	4.33	0.19	-95.59
		21	Miscellaneous edible preparations		0.18	-
		41	Raw hides and skins (other than fur skins) and leather		0.15	-
		64	Footwear, gaiters and the like; parts of such articles	0.07	0.13	87.16
		39	Plastics and articles thereof	1.77	0.12	-93.50
		32	Tanning or dyeing extracts; tannins and their derivatives; dyes, pigments and other colouring matter; paints and varnishes; putty and other mastics; inks	1.01	0.10	-89.92
		44	Wood and articles of wood; wood charcoal	0.42	0.07	-82.28
		34	Soap, organic surface-active agents, washing preparations, lubricating preparations, artificial waxes, prepared waxes, polishing or scouring preparations, candles and similar articles, modelling pastes,	1.46	0.07	-95.50
		4 digits				
		1005	Maize (corn).	0.11	0.91	757.86
		0701	Potatoes, fresh or chilled.	1.03	0.73	-28.73
		2203	Beer made from malt.	0.28	0.53	87.24
		0713	Dried leguminous vegetables, shelled, whether or not skinned or split.	0.48		
		9404	Mattress supports; articles of bedding and similar furnishing (for example, mattresses,	0.28	0.41	48.24
		2523	Portland cement, aluminous cement, slag cement, supersulphate cement ,etc	1.15	0.41	-64.54
		7010	Carboys, bottles, flasks, jars, pots, phials, ampoules and other containers, of glass,	0.48	0.29	-39.39

TABLE 5C: INTRA-EAC TRADE OF THE MAJOR TWENTY IMPORTS, 2015 COMPARED TO 2014 (VALUES IN US\$ MILLION)

Partner state	Ctry of Origin	HS level	Description of Goods	2014	2015	2015/14 '%change
	Rwanda	2 digits				
		3302	Mixtures of odoriferous substances and mixtures (including alcoholic solutions)	0.25		(5.65)
		3304	Beauty or make-up preparations and preparations for the care of the skin (other than medicinal)	0.12	0.19	60.94
		9405	Lamps and lighting fittings including searchlights and spotlights and parts thereof	0.08	0.17	105.38
		8704	Motor vehicles for the transport of goods.		0.17	
		8459	Machine-tools (including way-type unit head machines) for drilling, boring, milling		0.17	
		2710	Petroleum oils and oils obtained from bituminous minerals, other than crude; preparation	5.14	0.17	-96.77
		0708	Leguminous vegetables, shelled or unshelled, fresh or chilled.		0.16	
		7214	Other bars and rods of iron or non-alloy steel, not further worked than forged, hot-roll	0.18	0.16	-12.15
		4101	Raw hides and skins of bovine (including buffalo) or equine animals (fresh, or salted, d		0.15	
		8517	Electrical apparatus for line telephony or line telegraphy, including line		0.13	
		6404	Footwear with outer soles of rubber, plastics, leather or composition leather and uppers	0.12		
		8443	Printing machinery used for printing by means of the printing type, blocks, plates, etc	0.11		
		2103	Sauces and preparations thereof; mixed condiments and mixed seasonings; mustard flour	0.11		
	Tanzania	2 digits				
		25	Salt; sulphur; earths and stone; plastering materials, lime and cement	0.49	11.63	2260.63
		31	Fertilisers	7.92	7.88	-0.54
		27	Mineral fuels, mineral oils and products of their distillation; bituminous substances; mineral waxes	5.31	6.91	30.33
		10	Cereals	0.64	5.25	714.73
		70	Ceramic products	0.48	4.76	894.35
		15	Animal or vegetable fats and oils and their cleavage products; prepared edible fats; animal or vegetable waxes	4.34	3.58	-17.44
		48	Paper and paperboard; articles of paper pulp, of paper or of paperboard	0.73	2.09	188.40
		72	Iron and steel	4.33	2.03	-53.14
		03	Fish and crustaceans, molluscs and other aquatic invertebrates	1.77	1.76	-0.95
		39	Plastics and articles thereof	1.77	1.25	-29.62
		33	Essential oils and resinoids; perfumery, cosmetic or toilet preparations	0.24	0.79	225.19
		12	Oil seeds and oleaginous fruits; miscellaneous grains, seeds and fruit; industrial or medicinal plants; straw and fodder	1.42	0.68	-52.30
		63	Other made up textile articles; sets; worn clothing and worn textile articles; rags	0.06	0.65	991.74
		84	Nuclear reactors, boilers, machinery and mechanical appliances; parts thereof	0.77	0.55	-28.26
		19	Preparations of cereals, flour, starch or milk; pastrycooks' products	0.53	0.53	-0.55
		07	Edible vegetables and certain roots and tubers	1.36	0.50	-63.61
		73	Articles of iron or steel	2.52	0.35	-86.29
		85	Electrical machinery and equipment and parts thereof; sound recorders and reproducers, television image and sound recorders and reproducers, and parts and accessories of such articles	1.75	0.32	-81.97
		87	Vehicles other than railway or tramway rolling stock, and parts and accessories thereof	0.70	0.28	-59.97
		34	Soap, organic surface-active agents, washing preparations, lubricating preparations, artificial waxes, prepared waxes, polishing or scouring preparations, candles and similar articles, modelling pastes,	1.46	0.27	-81.27
		4 digits				
		2523	Portland cement, aluminous cement, slag cement, supersulphate cement , etc	1.15	8.48	636.81
		3105	Mineral or chemical fertilisers containing two or three of the fertilising elements	7.36	6.64	-9.81
		2710	Petroleum oils and oils obtained from bituminous minerals, other than crude; preparation	5.14	4.98	-3.22

TABLE 5C: INTRA-EAC TRADE OF THE MAJOR TWENTY IMPORTS, 2015 COMPARED TO 2014 (VALUES IN US\$ MILLION)

Partner state	Ctry of Origin	HS level	Description of Goods	2014	2015	2015/14 '% chang
Burundi	Kenya	4 digits				
		7208	Flat-rolled products of iron or non-alloy steel, of a width of 600 mm or more, hot-roll	0.68	0.71	3.97
		7214	Other bars and rods of iron or non-alloy steel, not further worked than forged, hot-roll	0.18	0.70	289.31
		8438	Machinery, not specified or included elsewhere in this Chapter, for the industrial preparations	0.66		-
		4011	New pneumatic tyres, of rubber.	0.67	0.53	-20.49
		9018	Instruments and appliances used in medical, surgical, dental or veterinary sciences	0.53		
		4901	Printed books, brochures, leaflets and similar printed matter, whether or not in single	0.52		
		3210	Other paints and varnishes (including enamels, lacquers and distempers); prepared water	0.48		
	Rwanda	2 digits				
		07	Edible vegetables and certain roots and tubers	1.36	1.39	1.94
		10	Cereals	0.64	0.91	40.63
		94	Furniture; bedding, mattresses, mattress supports, cushions and similar stuffed furnishings; lamps and lighting fittings, not elsewhere specified or included; illuminated signs, illuminated name-plates and the like	0.39	0.61	57.53
		33	Essential oils and resinoids; perfumery, cosmetic or toilet preparations	0.24	0.54	124.94
		22	Beverages, spirits and vinegar	0.30	0.53	79.92
		84	Nuclear reactors, boilers, machinery and mechanical appliances; parts thereof	0.77	0.47	-38.17
		25	Salt; sulphur; earths and stone; plastering materials, lime and cement	0.49	0.45	-7.89
		70	Ceramic products	0.48	0.29	-39.38
		85	Electrical machinery and equipment and parts thereof; sound recorders and reproducers, television image and sound recorders and reproducers, and parts and accessories of such articles	1.75	0.26	-84.94
		27	Mineral fuels, mineral oils and products of their distillation; bituminous substances; mineral waxes	5.31	0.25	-95.36
		87	Vehicles other than railway or tramway rolling stock, and parts and accessories thereof	0.70	0.23	-67.28
		72	Iron and steel	4.33	0.19	-95.59
		21	Miscellaneous edible preparations		0.18	-
		41	Raw hides and skins (other than fur skins) and leather		0.15	-
		64	Footwear, gaiters and the like; parts of such articles	0.07	0.13	87.16
		39	Plastics and articles thereof	1.77	0.12	-93.50
		32	Tanning or dyeing extracts; tannins and their derivatives; dyes, pigments and other colouring matter; paints and varnishes; putty and other mastics; inks	1.01	0.10	-89.92
		44	Wood and articles of wood; wood charcoal	0.42	0.07	-82.28
		34	Soap, organic surface-active agents, washing preparations, lubricating preparations, artificial waxes, prepared waxes, polishing or scouring preparations, candles and similar articles, modelling pastes,	1.46	0.07	-95.50
		4 digits				
		1005	Maize (corn).	0.11	0.91	757.86
		0701	Potatoes, fresh or chilled.	1.03	0.73	-28.73
		2203	Beer made from malt.	0.28	0.53	87.24
		0713	Dried leguminous vegetables, shelled, whether or not skinned or split.	0.48		
		9404	Mattress supports; articles of bedding and similar furnishing (for example, mattresses,	0.28	0.41	48.24
		2523	Portland cement, aluminous cement, slag cement, supersulphate cement ,etc	1.15	0.41	-64.54
		7010	Carboys, bottles, flasks, jars, pots, phials, ampoules and other containers, of glass,	0.48	0.29	-39.39

Partner state	Ctry of Origin	HS level	Description of Goods	2014	2015	2015/14 '%change
	Tanzania	2 digits				
		7010	Carboys, bottles, flasks, jars, pots, phials, ampoules and other containers, of glass,	0.48	4.76	893.27
		1006	Rice.	6.04	3.58	-40.63
		2501	Salt (including table salt and denatured salt) and pure sodium chloride	2.28	3.05	33.79
		1518	Animal or vegetable fats and oils and their fractions, boiled, oxidised, dehydrated	3.70	2.90	-21.50
		0305	Fish, dried, salted or in brine; smoked fish, whether or not cooked	1.72	1.69	-1.66
		1005	Maize (corn).	0.11	1.63	1440.77
		4821	Paper or paperboard labels of all kinds, whether or not printed.		1.53	
		2712	Petroleum jelly; paraffin wax, micro-crystalline petroleum wax, slack wax, ozokerite,	1.37	1.49	8.87
		7210	Flat-rolled products of iron or non-alloy steel, of a width of 600 mm or more, clad,plated or coated	2.23	1.28	-42.45
		3102	Mineral or chemical fertilisers, nitrogenous.	0.78	1.22	56.59
		7214	Other bars and rods of iron or non-alloy steel, not further worked than forged, hot-roll	0.18	0.68	281.67
		1202	Ground-nuts, not roasted or otherwise cooked, whether or not shelled or broken.	1.37	0.67	-51.01
		3924	Tableware, kitchenware, other household articles and toilet articles, of plastics.	0.66		
		3304	Beauty or make-up preparations and preparations for the care of the skin (other than medicinal)	0.12	0.58	400.89
		6305	Sacks and bags, of a kind used for the packing of goods.	0.68	0.55	-19.70
		1905	Bread, pastry, cakes, biscuits and other bakers' wares, whether or not containing cocoa;	0.52	0.52	-1.55
		1511	Palm oil and its fractions, whether or not refined, but not chemically modified.	0.87	0.46	-47.61
	Uganda	2 digits				
		72	Iron and steel	4.33	10.92	152.17
		48	Paper and paperboard; articles of paper pulp, of paper or of paperboard	0.73	4.90	575.51
		24	Tobacco and manufactured tobacco substitutes	1.44	4.64	222.50
		73	Articles of iron or steel	2.52	2.37	-6.07
		15	Animal or vegetable fats and oils and their cleavage products; prepared edible fats; animal or vegetable waxes	4.34	2.06	-52.60
		64	Footwear, gaiters and the like; parts of such articles	0.07	1.88	2691.60
		30	Pharmaceutical products	1.43	1.48	3.55
		33	Essential oils and resinoids; perfumery, cosmetic or toilet preparations	0.24	1.35	459.27
		39	Plastics and articles thereof	1.77	1.07	-39.78
		84	Nuclear reactors, boilers, machinery and mechanical appliances; parts thereof	0.77	1.05	36.88
		63	Other made up textile articles; sets; worn clothing and worn textile articles; rags	0.06	0.95	1476.71
		01	Live animals	0.95	0.73	-23.34
		11	Products of the milling industry; malt; starches; inulin; wheat gluten	0.25	0.68	174.04
		62	Articles of apparel and clothing accessories, not knitted or crocheted		0.67	
		32	Tanning or dyeing extracts; tannins and their derivatives; dyes, pigments and other colouring matter; paints and varnishes; putty and other mastics; inks	1.01	0.65	-35.75
		04	Dairy produce; birds' eggs; natural honey; edible products of animal origin, not elsewhere specified or included	0.15	0.54	255.21
		87	Vehicles other than railway or tramway rollingstock, and parts and accessories thereof	0.70	0.53	-23.81
		44	Wood and articles of wood; wood charcoal	0.42	0.50	19.32
		67	Prepared feathers and down and articles made of feathers or human hair	0.38		-81.27
		25	Salt; sulphur; earths and stone; plastering materials, lime and cement	0.49	0.32	-34.10
		4 digits				
		7210	Flat-rolled products of iron or non-alloy steel, of a width of 600 mm or more, clad, plated or coated	2.23	6.20	177.96

Partner state	Ctry of Origin	HS level	Description of Goods	2014	2015	2015/14 '% change
Burundi	Kenya	4 digits				
		4820	Registers, account books, note books, order books, receipt books, letter pads, memorandums	0.45	4.25	833.87
		2401	Unmanufactured tobacco; tobacco refuse.	0.18	0.70	289.31
		7306	Other tubes, pipes and hollow profiles (for example, open seam or welded, riveted or similarly closed)	1.93	1.76	-8.72
		6402	Other footwear with outer soles and uppers of rubber or plastics.		1.63	
		3004	Medicaments (excluding goods of heading 30.02, 30.05 or 30.06) consisting of mixed or unmixed for retail sale	1.30	1.47	12.64
		7214	Other bars and rods of iron or non-alloy steel, not further worked than forged, hot-roll	0.18	1.37	665.06
		1516	Animal or vegetable fats and oils and their fractions, partly or wholly hydrogenated	2.40	1.29	-46.13
		7216	Angles, shapes and sections of iron or non-alloy steel.	0.65	0.91	40.24
		7208	Flat-rolled products of iron or non-alloy steel, of a width of 600 mm or more, hot-roll	0.68	0.90	31.03
		3304	Beauty or make-up preparations and preparations for the care of the skin (other than medicinal)	0.12	0.88	658.02
		0102	Live bovine animals.	0.85	0.70	-17.30
		1102	Cereal flours other than of wheat or meslin.	0.38	0.65	74.30
		1511	Palm oil and its fractions, whether or not refined, but not chemically modified.	0.87	0.63	-28.35
		6210	Garments, made up of fabrics of heading 56.02, 56.03, 59.03, 59.06 or 59.07.	0.60		
		7215	Other bars and rods of iron or non-alloy steel.		0.60	
		3208	Paints and varnishes (including enamels and lacquers) based on synthetic polymers	0.46	0.47	3.02
		0401	Milk and cream, not concentrated or containing added sugar or other sweetening matter.	0.09	0.46	402.97
		3306	Preparations for oral or dental hygiene, including denture fixative pasteand powders;		0.45	
		2403	Other manufactured tobacco and manufactured tobacco substitutes;		0.45	

TABLE 6A: TWENTY MAJOR IMPORTS OF EAC COUNTRIES FOR 2014 (US\$ MILLION)

Country	Hs level	Description of Goods	CIF values
Uganda	2 digits		
	27	Mineral fuels, oils & product of their distillation, etc	1,444.39
	87	Vehicles other than railway/tramway roll-stock, parts & accessories	543.67
	84	Nuclear reactors, boilers, machinery & mechanical appliance; parts	490.89
	85	Electrical machinery equipment parts thereof; sound recorder, etc	374.13
	30	Pharmaceutical products	358.08
	15	Animal/vegetable fats & oils & their cleavage products, etc	268.13
	39	Plastics and articles thereof	266.97
	72	Iron and steel	251.05
	10	Cereals	246.67
	25	Salt; sulphur; earth & stone; plastering material; lime & cement	137.80
	63	Other made up textile articles; sets; worn clothing, etc	131.09
	17	Sugars and sugar confectionery	110.19
	48	Paper & paperboard; art of paper pulp, paper/paperboard	109.03
	73	Articles of iron or steel	100.00

TABLE 6A: TWENTY MAJOR IMPORTS OF EAC COUNTRIES FOR 2014 (US\$ MILLION)

Country	Hs level	Description of Goods	CIF values
Uganda	2 digits		
	90	Optical, photographic, cinema, measuring, checking, precision, etc instruments and apparatus	98.53
	38	Miscellaneous chemical products	94.45
	33	Essential oils & resinoids; perfumery, cosmetic/toilet preparations	77.78
	40	Rubber and articles thereof	76.54
	22	Beverages, spirits and vinegar	70.64
	29	Organic chemicals	50.97
	2710	Petroleum oils, etc, (excl. crude); preparations thereof, nes	1,392.00
	3004	Medicaments of mixed or unmixed products, for retail sale	297.74
	1511	Palm oil and its fractions	247.73
	8703	Motor cars and other motor vehicles for the transport of persons	220.90
	1001	Wheat and meslin	166.10
	8704	Motor vehicles for the transport of goods	134.54
	7208	Hot-rolled iron or non-alloy steel, >=600mm wide	109.95
	8517	Electrical apparatus for line telephony or line telegraphy	100.05
	2523	Portland cement, aluminous cement, persulphate cement, etc	96.46
	1701	Cane or beet sugar and chemically pure sucrose, in solid form	87.79
	3901	Polymers of ethylene, in primary forms	72.85
	1006	Rice	71.67
	6309	Worn clothing and other worn articles	70.10
	8471	Automatic data processing machines; magnetic readers., nes	66.14
	8429	Self-propelled bulldozers, angle dozers, graders, levellers, etc	64.99
	8711	Motorcycles (incl. mopeds) and cycles fitted with an auxiliary motor	58.18
	7308	Iron/steel structures and parts thereof; plates, rods thereof	53.84
	4011	New pneumatic tyres, of rubber	52.63
	3002	Human blood; animal blood; antisera, etc; vaccines, toxins, etc	51.89
	3808	Insecticides, rodenticides And similar products, for retail sale	51.85
Kenya	2 digits		
	27	Mineral fuels, mineral oils and products of their distillation	4059.00
	84	Nuclear reactors, boilers, machinery and mechanical appliances	1963.20
	87	Vehicles other than railway or tramway rolling-stock	1480.08
	88	Aircraft, spacecraft, and parts thereof.	1474.04
	85	Electrical machinery and equipment and parts thereof	1237.85
	39	Plastics and articles thereof.	764.12
	72	Iron and steel.	739.53
	10	Cereals.	720.32
	30	Pharmaceutical products.	573.27
	15	Animal or vegetable fats and oils and their cleavage products;	566.03
	73	Articles of iron or steel.	381.69
	48	Paper and paperboard; articles of paper pulp, of paper or of paperboard	352.66
	38	Miscellaneous chemical products.	317.53
	90	Optical, photographic, cinematographic, measuring, etc instruments and apparatus	234.96
	31	Fertilisers.	220.66
	40	Rubber and articles thereof.	208.49
	94	Furniture; bedding, mattresses, mattress supports, cushion, etc	199.04

TABLE 6A: TWENTY MAJOR IMPORTS OF EAC COUNTRIES FOR 2014 (US\$ MILLION)

Country	Hs level	Description of Goods	CIF values
Kenya	2 digits		
	63	Other made up textile articles; sets; worn clothing	185.64
	29	Organic chemicals.	168.08
	76	Aluminium and articles thereof.	145.73
	4 digits		
	2710	Petroleum oils and oils obtained from bituminous minerals, other than crude; preparation	3790.55
	8802	Other aircraft (eg helicopters, aeroplanes); spacecraft	1416.28
	8703	Motor cars and other motor vehicles for the transport of goods	561.18
	1511	Palm oil and its fractions whether or not refined	518.63
	3004	Medicaments of mixed or unmixed products, for retail sale	471.84
	1001	Wheat and meslin	384.78
	8704	Motor vehicles for the transport of goods	373.36
	7208	Hot-rolled iron or non-alloy steel, >=600mm wide	349.60
	8517	Electrical apparatus for line telephony or line telegraphy, including line telephone sets	323.04
	8429	Self-propelled bulldozers, angle dozers, graders, levellers, etc	297.08
	8502	Electric generating sets and rotary converters	238.16
	3901	Polymers of ethylene, in primary forms	238.08
	8701	Tractors (excl. tractors of 87.09)	176.72
	1006	Rice	174.07
	3105	Mineral or chemical fertilisers, nes; other fertilisers	165.99
	8431	Parts suitable for use with the machinery of 84.25	132.12
	3902	Polymers of propylene or of other olefins, in primary forms	131.01
	4011	New pneumatic tyres, of rubber	128.90
	2711	Petroleum gases and other gaseous hydrocarbons	126.10
	3808	Insecticides, rodenticides. and similar products	122.80
wanda	2 digits		
	85	Electrical machinery and equipment and parts thereof; sound recorders and reproducers, television image and sound recorders and reproducers, and parts and accessories of such articles	221.51
	84	Nuclear reactors, boilers, machinery and mechanical appliances; parts thereof	172.09
	30	Pharmaceutical products	94.41
	87	Vehicles other than railway or tramway rolling-stock, and parts and accessories thereof	92.76
	10	Cereals	84.78
	27	Mineral fuels, mineral oils and products of their distillation; bituminous substances; mineral waxes	74.84
	25	Salt; sulphur; earths and stone; plastering materials, lime and cement	74.77
	15	Animal or vegetable fats and oils and their cleavage products; prepared edible fats; animal or vegetable waxes	74.74
	72	Iron and steel	70.84
	73	Articles of iron or steel	68.89
	90	Optical, photographic, cinematographic, measuring, checking, precision, medical or surgical instruments and apparatus; parts and accessories thereof	56.03
	17	Sugars and sugar confectionery	50.84
	39	Plastics and articles thereof	49.20
	49	Printed books, newspapers, pictures and other products of the printing industry; manuscripts, typescripts and plans	46.78
	63	Other made up textile articles; sets; worn clothing and worn textile articles; rags	30.10
	48	Paper and paperboard; articles of paper pulp, of paper or of paperboard	28.04

TABLE 6A: TWENTY MAJOR IMPORTS OF EAC COUNTRIES FOR 2014 (US\$ MILLION)

Country	Hs level	Description of Goods	CIF values
Rwanda	2 digits		
	30	Pharmaceutical products	94.41
	87	Vehicles other than railway or tramway rolling-stock, and parts and accessories thereof	92.76
	10	Cereals	84.78
	27	Mineral fuels, mineral oils and products of their distillation; bituminous substances; mineral waxes	74.84
	25	Salt; sulphur; earths and stone; plastering materials, lime and cement	74.77
	15	Animal or vegetable fats and oils and their cleavage products; prepared edible fats; animal or vegetable waxes	74.74
	72	Iron and steel	70.84
	73	Articles of iron or steel	68.89
	90	Optical, photographic, cinematographic, measuring, checking, precision, medical or surgical instruments and apparatus; parts and accessories thereof	56.03
	17	Sugars and sugar confectionery	50.84
	39	Plastics and articles thereof	49.20
	49	Printed books, newspapers, pictures and other products of the printing industry; manuscripts, typescripts and plans	46.78
	63	Other made up textile articles; sets; worn clothing and worn textile articles; rags	30.10
	48	Paper and paperboard; articles of paper pulp, of paper or of paperboard	28.04
	31	Fertilisers	23.80
	34	Soap, organic surface-active agents, washing preparations, lubricating preparations, artificial waxes, prepared waxes, polishing or scouring preparations, candles and similar articles, modelling pastes,	22.82
	94	Furniture; bedding, mattresses, mattress supports, cushions and similar stuffed furnishings; lamps and lighting fittings, not elsewhere specified or included; illuminated signs, illuminated name-plates and the like	22.08
	38	Miscellaneous chemical products	22.07
	4 digits		
	8517	Electrical apparatus for line telephony or line telegraphy, including line telephone set	94.55
	2523	Portland cement, aluminous cement, slag cement, supersulphate cement, etc	65.26
	3004	Medicaments (excluding goods of heading 30.02, 30.05 or 30.06) consisting of mixed or unmixed for retail sale	64.25
	2710	Petroleum oils and oils obtained from bituminous minerals, other than crude; preparation	59.79
	1516	Animal or vegetable fats and oils and their fractions, partly or wholly hydrogenated,	47.96
	1001	Wheat and meslin.	46.64
	1701	Cane or beet sugar and chemically pure sucrose, in solid form.	45.56
	4901	Printed books, brochures, leaflets and similar printed matter, whether or not in single	43.72
	7210	Flat-rolled products of iron or non-alloy steel, of a width of 600 mm or more, cladplated or coated	36.60
	8703	Motor cars and other motor vehicles principally designed for the transport of persons	32.83
	9018	Instruments and appliances used in medical, surgical, dental or veterinary sciences,	32.07
	7308	Structures (excluding prefabricated buildings of heading 94.06) and parts of structures	29.73
	8471	Automatic data processing machines and units thereof; magnetic or optical readers, machines and units thereof	29.17
	3002	Human blood; animal blood prepared for therapeutic, prophylactic or diagnostic uses;	24.16
	1006	Rice.	21.57
	6309	Worn clothing and other worn articles.	20.41
			19.58

TABLE 6A: TWENTY MAJOR IMPORTS OF EAC COUNTRIES FOR 2014 (US\$ MILLION)

Country	Hs level	Description of Goods	CIF values
Kenya	2 digits		
	8544	Insulated (including enamelled or anodised) wire, cable (including co-axial cable)	18.98
	8704	Motor vehicles for the transport of goods.	17.49
	3401	Soap; organic surface-active products and preparations for use as soap	16.92
Burundi	2 digits		
	27	Mineral fuels, oils & product of their distillation,etc	337.62
	87	vehicles other than railway/tramway roll-stock, parts & accessories	80.60
	85	Electrical machinery equipment parts thereof, sound recorder, etc	49.49
	30	Pharmaceutical products	49.21
	84	Nuclear reactors, boilers, machinery & mechanicalappliance, parts	45.03
	10	Cereals	29.06
	72	Iron and steel	26.67
	25	Salt; sulphur; earth & stone; plastering material; lime & cement	22.86
	31	fertilisers	19.94
	63	Other made up textile articles; sets; worn clothing, etc	14.99
	73	Articles of iron and steel	13.06
	90	Optical, photographic, cinematography, measuring, checking, precision, etc instruments & apparatus	12.57
	11	Products of the milling industry; malt; starches; insulin; wheat gluten	12.22
	15	Animal/vegetable fats & oil & their cleavage products, etc	11.64
	39	Plastics and articles thereof	10.87
	17	Sugars and sugar confectionery	9.50
	94	Furniture; bedding, mattress, mattress support, cushion, etc	8.17
	48	Paper & paperboard; art of paper pulp, paper/paperboard	7.03
	40	Rubber and articles thereof	6.63
	33	Essential oils & resinoids; perfumery, cosmetic/toilet preparations	5.70
	4 digits		
	2710	Petroleum oils and oils obtained from bituminous minerals, other than crude; preparation:	333.82
	3004	Medicaments (excluding goods of heading 30.02, 30.05 or 30.06) consisting of mixed or unmixed for retail sale:	37.17
	8703	Motor cars and other motor vehicles principally designed for the transport of persons	28.64
	8704	Motor vehicles for the transport of goods:	27.39
	2523	Portland cement, aluminous cement, slag cement, supersulphate cement, etc:	19.65
	1001	Wheat and meslin:	19.04
	8517	Electrical apparatus for line telephony or line telegraphy, including line telephone set:	18.74
	3105	Mineral or chemical fertilisers containing two or three of the fertilising elements :	17.58
	8429	Self-propelled bulldozers, angle dozers, graders, levellers, scrapers, mechanical shovels:	14.50
	8544	Insulated (including enamelled or anodised) wire, cable (including co-axial cable)	13.36
	7210	Flat-rolled products of iron or non-alloy steel, of a width of 600 mm or more, clad, plated or coated:	11.09
	6304	Other furnishing articles, excluding those of heading 94.04.:	9.69
	1107	Malt, whether or not roasted:	9.13
	1701	Cane or beet sugar and chemically pure sucrose, in solid form:	8.95
	3002	Human blood; animal blood prepared for therapeutic, prophylactic or diagnostic uses;	7.82
	7214	Other bars and rods of iron or non-alloy steel, not further worked than forged, hot-roll:	6.24

TABLE 6A: TWENTY MAJOR IMPORTS OF EAC COUNTRIES FOR 2014 (US\$ MILLION)

Country	Hs level	Description of Goods	CIF values
Burundi	2 digits		
	1006	Rice:	6.09
	8711	Motorcycles (including mopeds) and cycles fitted with an auxiliary motor	5.70
	9018	Instruments and appliances used in medical, surgical, dental or veterinary sciences:	5.39
	4011	New pneumatic tyres, of rubber:	4.99
Tanzania	2 digits		
	27	Mineral fuels, oils & product of their distillation, etc	3,580.63
	84	Nuclear reactors, boilers, machinery & mechanical appliance; parts	1,315.22
	87	Vehicles other than railway/tramway roll-stock, parts & accessories	1,174.89
	85	Electrical machinery equipment parts thereof; sound recorder,etc	749.21
	39	Plastics and articles thereof	600.53
	30	Pharmaceutical products	483.68
	73	Articles of iron and steel	441.19
	15	Animal/vegetable fats & oils & their cleavage products, etc	429.50
	72	Iron and steel	386.31
	10	Cereals	348.39
	28	Inorganic chemicals; compounds of precious metals, radioactive elements, etc	225.23
	40	Rubber and articles thereof	205.38
	90	Optical, photographic, cinematography, measuring, checking, precision, etc instruments and apparatus	194.12
	38	Miscellaneous chemical products	169.25
	25	Salt; sulphur; earth & stone; plastering material; lime & cement	162.20
	31	Fertilisers	132.45
	76	Aluminium and articles thereof	125.88
	48	Paper & paperboard; art of paper pulp, paper/paperboard	122.25
	17	Sugars and sugar confectionery	117.90
	63	Other made up textile articles; sets; worn clothing, etc	111.74
	4 digits		
	2710	Petroleum oils and oils obtained from bituminous minerals, other than crude	3,423.88
	1511	Palm oil and its fractions whether or not refined not chemically modified	369.34
	3004	Medicaments of mixed or unmixed products, for retail sale	339.28
	8703	Motor cars and other motor vehicles for the transport of persons	328.66
	1001	Wheat and meslin	320.85
	8704	Motor vehicles for the transport of goods	235.21
	8701	Tractors (excl. tractors of 87.09)	200.83
	7208	Hot-rolled iron or non-alloy steel, >=600mm wide	190.16
	3901	Polymers of ethylene, in primary forms	166.74
	4011	New pneumatic tyres, of rubber	148.37
	8517	Electrical apparatus for line telephony or line telegraphy	145.21
	3902	Polymers of propylene or of other olefins, in primary forms	141.05
	8431	Parts suitable for use with the machinery of 84.25 to 84.30	139.82
	2523	Portland cement, aluminous cement, per sulphate cement, etc	130.09
	8544	Insulated wire, cable, etc; optical fibre cables	120.69
	2839	Silicates; commercial alkali metal silicates	118.76

TABLE 6A: TWENTY MAJOR IMPORTS OF EAC COUNTRIES FOR 2014 (US\$ MILLION)

Country	Hs level	Description of Goods	CIF values
Tanzania	4 digits		
	8711	Motorcycles (incl. mopeds) and cycles fitted with an auxiliary motor	104.44
	2711	Petroleum gases and other gaseous hydrocarbons	102.06
	7308	Iron/steel structures and parts thereof; plates, rods. thereof	101.56

TABLE 6B: TWENTY MAJOR IMPORTS OF EAC COUNTRIES FOR 2015 (US\$ MILLION)

Country	Hs level	Description of Goods	CIF values
Uganda	2 digits		
	27	Mineral fuels, oils & product of their distillation, etc	1,032.03
	87	Vehicles other than railway/tramway roll-stock, parts & accessories	530.66
	84	Nuclear reactors, boilers, machinery & mechanical appliance; parts	482.98
	85	Electrical machinery equipmentparts thereof; sound recorder, etc	423.40
	30	Pharmaceutical products	370.96
	39	Plastics and articles thereof	286.36
	72	Iron and steel	279.56
	15	Animal/vegetable fats & oils & their cleavage products, etc	210.12
	10	Cereals	178.46
	25	Salt; sulphur; earth & stone; plastering material; lime & cement	128.36
	38	Miscellaneous chemical products	120.76
	63	Other made up textile articles; sets; worn clothing, etc	111.57
	48	Paper & paperboard; art of paper pulp, paper/paperboard	107.83
	17	Sugars and sugar confectionery	102.80
	90	Optical, photographic, cinematography, measuring, checking, precision, etc instruments and apparatus	84.50
	33	Essential oils & resinoids; perfumery, cosmetic/toilet preparations	76.71
	22	Beverages, spirits and vinegar	67.82
	40	Rubber and articles thereof	66.32
	73	Articles of iron or steel	57.11
	29	Organic chemicals	55.32
	4 digits		
	2710	Petroleum oils, etc, (excl. crude); preparations thereof, nes	979.88
	3004	Medicaments of mixed or unmixed products, for retail sale	304.14
	1511	Palm oil and its fractions	194.83
	8703	Motor cars and other motor vehicles for the transport of persons	184.50
	8704	Motor vehicles for the transport of goods	160.72
	8517	Electrical apparatus for line telephony or line telegraphy	137.83
	1001	Wheat and meslin	122.95
	7208	Hot-rolled iron or non-alloy steel, >=600mm wide	122.65
	2523	Portland cement, aluminous cement, persulphate cement, etc	92.14
	1701	Cane or beet sugar and chemically pure sucrose, in solid form	81.08
	8429	Self-propelled bulldozers, angle dozers, graders, levellers, etc	77.25
	6309	Worn clothing and other worn articles	66.88
	3901	Polymers of ethylene, in primary forms	66.04

TABLE 6B: TWENTY MAJOR IMPORTS OF EAC COUNTRIES FOR 2015 (US\$ MILLION)

Country	Hs level	Description of Goods	CIF values
Uganda	2 digits		
	3808	Insecticides, rodenticides and similar products, for retail sale	61.50
	7210	Rolled iron or non-alloy steel, >=600mm wide, clad, plated or coated	55.42
	3002	Human blood; animal blood; antisera, etc; vaccines, toxins, etc	51.60
	8711	Motorcycles (incl. mopeds) and cycles fitted with an auxiliary motor	49.15
	3302	Mixtures of odoriferous substances used as raw materials in industry	48.57
	1006	Rice	48.23
	3907	Polyethers and epoxide resins; polyesters, in primary forms	45.51
Kenya	2 digits		
	27	Mineral fuels, mineral oils and products of their distillation	2497.44
	84	Nuclear reactors, boilers, machinery and mechanical appliances	1733.92
	87	Vehicles other than railway or tramway rolling-stock	1609.07
	85	Electrical machinery and equipment and parts thereof	1117.32
	88	Aircraft, spacecraft, and parts thereof.	842.79
	39	Plastics and articles thereof.	724.04
	72	Iron and steel.	706.22
	10	Cereals.	641.86
	30	Pharmaceutical products.	603.39
	73	Articles of iron or steel.	505.00
	15	Animal or vegetable fats and oils and their cleavage products;	470.07
	48	Paper and paperboard; articles of paper pulp, of paper or of paperboard	307.72
	38	Miscellaneous chemical products.	305.09
	90	Optical, photographic, cinematographic, measuring, instruments and apparatus	279.38
	31	Fertilisers.	238.94
	94	Furniture; bedding, mattresses, mattress supports, cushion, etc	205.53
	63	Other made up textile articles; sets; worn clothing	199.82
	40	Rubber and articles thereof.	199.56
	17	Sugars and sugar confectionery.	156.95
	29	Organic chemicals.	147.23
	4 digits		
	2710	Petroleum oils and oils obtained from bituminous minerals, other than crude; preparation	2282.82
	8802	Other aircraft (eg helicopters, aeroplanes); spacecraft	789.64
	8703	Motor cars and other motor vehicles for the transport of persons	548.96
	3004	Medicaments of mixed or unmixed products, for retail sale	486.50
	1511	Palm oil and its fractions whether or not refined	428.79
	8704	Motor vehicles for the transport of goods	362.67
	1001	Wheat and meslin	361.72
	8517	Electrical apparatus for line telephony or line telegraphy, including line telephone sets	315.20
	7208	Hot-rolled iron or non-alloy steel, >=600mm wide	300.48
	3901	Polymers of ethylene, in primary forms	216.21
	8701	Tractors (excl. Tractors of 87.09)	215.13
	8429	Self-propelled bulldozers, angle dozers, graders, levellers, etc	205.42
	3105	Mineral or chemical fertilizers, nes; other fertilizers	176.18
	7207	Semi-finished products of iron or non-alloy steel	139.93

TABLE 6B: TWENTY MAJOR IMPORTS OF EAC COUNTRIES FOR 2015 (US\$ MILLION)

Country	Hs level	Description of Goods	CIF values
<u> </u>	4 digits		
	7308	Iron/steel structures and parts thereof; plates, rods thereof	139.52
	1701	Cane or beet sugar and chemically pure sucrose, in solid form	137.61
	1006	Rice	135.60
	7302	Railway track construction material of iron or steel	133.18
	4011	New pneumatic tyres, of rubber	123.89
	3902	Polymers of propylene or of other olefins, in primary forms	121.80
	3907	Polyethers and epoxide resins; polyesters, in primary forms	45.51
	27	Mineral fuels, mineral oils and products of their distillation	2497.44
	84	Nuclear reactors, boilers, machinery and mechanical appliances	1733.92
Rwanda	2 digits		
	85	Electrical machinery and equipment and parts thereof; sound recorders and reproducers, television image and sound recorders and reproducers, and parts and accessories of such articles	226.73
	84	Nuclear reactors, boilers, machinery and mechanical appliances; parts thereof	207.64
	87	Vehicles other than railway or tramway rolling-stock, and parts and accessories thereof	118.57
	25	Salt; sulphur; earths and stone; plastering materials, lime and cement	103.94
	72	Iron and steel	95.19
	30	Pharmaceutical products	83.11
	10	Cereals	78.10
	73	Articles of iron or steel	72.97
	15	Animal or vegetable fats and oils and their cleavage products; prepared edible fats; animal or vegetable waxes	66.83
	17	Sugars and sugar confectionery	65.84
	63	Other made up textile articles; sets; worn clothing and worn textile articles; rags	54.84
	39	Plastics and articles thereof	53.18
	90	Optical, photographic, cinematographic, measuring, checking, precision, medical or surgical instruments and apparatus; parts and accessories thereof	45.04
	27	Mineral fuels, mineral oils and products of their distillation; bituminous substances; mineral waxes	37.93
	48	Paper and paperboard; articles of paper pulp, of paper or of paperboard	35.95
	31	Fertilisers	34.94
	38	Miscellaneous chemical products	27.79
	94	Furniture; bedding, mattresses, mattress supports, cushions and similar stuffed furnishings; lamps and lighting fittings, not elsewhere specified or included; illuminated signs, illuminated name-plates and the like	27.47
	34	Soap, organic surface-active agents, washing preparations, lubricating preparations, artificial waxes, prepared waxes, polishing or scouring preparations, candles and similar articles, modelling pastes,	26.57
	22	Beverages, spirits and vinegar	23.67
	4 digits		
	8517	Electrical apparatus for line telephony or line telegraphy, including line telephone sets	98.71
	2523	Portland cement, aluminous cement, slag cement, supersulphate cement, etc	87.19
	3004	Medicaments (excluding goods of heading 30.02, 30.05 or 30.06) consisting of mixed or unmixed for retail sale	65.64
	1701	Cane or beet sugar and chemically pure sucrose, in solid form.	59.44
	8703	Motor cars and other motor vehicles principally designed for the transport of persons	47.26

TABLE 6B: TWENTY MAJOR IMPORTS OF EAC COUNTRIES FOR 2015 (US\$ MILLION)

Country	Hs level	Description of Goods	CIF values
Rwanda	4 digits		
	7210	Flat-rolled products of iron or non-alloy steel, of a width of 600 mm or more, clad, plated or coated	42.77
	1516	Animal or vegetable fats and oils and their fractions, partly or wholly hydrogenated	36.09
	1001	Wheat and meslin.	34.95
	7308	Structures (excluding prefabricated buildings of heading 94.06) and parts of structures	32.13
	8704	Motor vehicles for the transport of goods.	30.62
	8471	Automatic data processing machines and units thereof; magnetic or optical readers, machines and units thereof	28.20
	3105	Mineral or chemical fertilisers containing two or three of the fertilising elements	27.38
	8429	Self-propelled bulldozers, angle dozers, graders, levellers, scrapers, mechanical shovels	27.20
	6309	Worn clothing and other worn articles.	27.15
	9018	Instruments and appliances used in medical, surgical, dental or veterinary sciences	24.91
	8544	Insulated (including enamelled or anodised) wire, cable (including co-axial cable)	24.35
	1511	Palm oil and its fractions, whether or not refined, but not chemically modified.	24.03
	1006	Rice.	23.09
	3401	Soap; organic surface-active products and preparations for use as soap	19.10
	0305	Fish, dried, salted or in brine; smoked fish, whether or not cooked	18.67
Tanzania	2 digits		
	30	Pharmaceutical products	33.04
	39	Plastics and articles thereof	22.46
	34	Soap, organic surface-active agents, washing preparations, etc	21.44
	10	Cereals	19.03
	85	Electrical machinery equipmentparts thereof; sound recorder, etc	16.69
	84	Nuclear reactors, boilers, machinery & mechanical appliance; parts	15.46
	27	Mineral fuels, oils & product of their distillation,etc	14.97
	15	Animal/vegetable fats & oil & their cleavage products, etc	12.96
	24	Tobacco and manufactured tobacco substitutes	11.32
	25	Salt; sulphur; earth & stone; plastering material; lime & cement	10.73
	17	Sugars and sugar confectionery	10.64
	48	Paper & paperboard; art of paper pulp, paper/paperboard	9.55
	87	Vehicles other than railway/tramway roll-stock, parts & accessories	9.21
	28	Inorganic chemicals; compounds of precious metals, radioactive elements, etc	8.74
	83	Miscellaneous articles of base metal	7.21
	76	Aluminium and articles thereof	7.00
	02	Meat and edible meat offal	6.64
	73	Articles of iron and steel	6.19
	94	Furniture; bedding, mattress, mattress support, cushion, etc	5.68
	31	Fertilisers	5.40
	4 digits		
	3004	Medicaments of mixed or unmixed products, for retail sale	32.34
	1005	Maize(corn)	18.87
	3923	Articles for conveyance or packing of goods, of plastics	15.50
	3401	Soap; organic surface-active products in bars, etc; paper with soap, etc	12.79
	7207	Semi-finished products of iron or non-alloy steel	139.93

TABLE 6B: TWENTY MAJOR IMPORTS OF EAC COUNTRIES FOR 2015 (US\$ MILLION)

Country	Hs level	Description of Goods	CIF values
Tanzania	4 digits		
	2710	Petroleum oils and oils obtained from bituminous minerals, other than crude	12.69
	2401	Unmanufactured tobacco; tobacco refuse	10.59
	1704	Sugar confectionery (incl. white chocolate), not containing cocoa	10.45
	8507	Electric accumulators (incl. separators thereof)	9.84
	2501	Salt/pure sodium chloride whether or not containing anti-caking agents; seawater	8.74
	3402	Non-soap surface-active agents; washing preparations in powder, liquid, etc	7.41
	8309	Stoppers, caps and lids, capsules for bottles of base metal	6.83
	1517	Margarine; edible preparations of animal or vegetable fats or oils, nes	5.99
	8431	Parts suitable for use with the machinery of 84.25 to 84.30	5.92
	1511	Palm oil and its fractions whether or not refined not chemically modified	5.65
	3105	Mineral or chemical fertilizers, nes; other fertilizers; goods =<10kg	5.31
	8716	Trailers and semi-trailers; other vehicles, not mechanically propelled	4.91
	4819	Cartons, boxes, etc; box files, etc, of paper, paperboard, etc	4.76
	7615	Table, kitchen, household and sanitary articles. of aluminium	4.40
	2836	Carbonates; peroxocarbonates; commercial ammonium carbonate	4.00
	7210	Rolled iron or non-alloy steel, >=600mm wide, clad, plated or coated	3.96
Burundi	2 digits		
	27	Mineral fuels, mineral oils and products of their distillation; bituminous substances; mineral waxes	181.86
	85	Electrical machinery and equipment and parts thereof; sound recorders and reproducers, television image and sound recorders and reproducers, and parts and accessories of such articles	81.38
	84	Nuclear reactors, boilers, machinery and mechanical appliances; parts thereof	74.91
	30	Pharmaceutical products	65.16
	87	Vehicles other than railway or tramway rollingstock, and parts and accessories thereof	56.32
	72	Iron and steel	27.00
	10	Cereals	19.55
	31	Fertilisers	17.37
	25	Salt; sulphur; earths and stone; plastering materials, lime and cement	16.81
	48	Paper and paperboard; articles of paper pulp, of paper or of paperboard	16.18
	90	Optical, photographic, cinematographic, measuring, checking, precision, medical or surgical instruments and apparatus; parts and accessories thereof	15.07
	39	Plastics and articles thereof	14.82
	63	Other made up textile articles; sets; worn clothing and worn textile articles; rags	14.58
	73	Articles of iron or steel	13.93
	11	Products of the milling industry; malt; starches; inulin; wheat gluten	12.54
	17	Sugars and sugar confectionery	10.46
	15	Animal or vegetable fats and oils and their cleavage products; prepared edible fats; animal or vegetable waxes	10.06
	40	Rubber and articles thereof	9.53
	21	Miscellaneous edible preparations	9.36
	62	Articles of apparel and clothing accessories, not knitted or crocheted	8.91
	4 digits		
	2710	Petroleum oils, etc, (excl. crude); preparations thereof, nes	176.56
	8517	Electrical apparatus for line telephony or line telegraphy	48.23
	3004	Medicaments of mixed or unmixed products, for retail sale	46.28
	8703	Motor cars and other motor vehicles for the transport of persons	23.37

TABLE 6B: TWENTY MAJOR IMPORTS OF EAC COUNTRIES FOR 2015 (US\$ MILLION)

Country	Hs level	Description of Goods	CIF values
Burundi	4 digits		
	8429	Self-propelled bulldozers, angle dozers, graders, levellers, etc	17.23
	3002	Human blood; animal blood; antisera, etc; vaccines, toxins, etc	16.72
	8422	Dish washing machines; machinery for cleaning or drying bottles or other containers	16.33
	3105	Mineral or chemical fertilizers, nes; other fertilizers	15.45
	8704	Motor vehicles for the transport of goods	14.05
	2523	Portland cement, aluminous cement, persulphate cement, etc	12.59
	9018	Instruments and appliances used in medical, surgical, dental or veterinary sciences	11.28
	1001	Wheat and meslin	10.31
	1107	Malt, whether or not roasted:	10.29
	7210	Flat-rolled products of iron or non-alloy steel, of a width of 600 mm or more, clad, plated or coated	10.16
	1701	Cane or beet sugar and chemically pure sucrose, in solid form	8.90
	6309	Worn clothing and other worn articles	8.36
	2106	Food preparations not elsewhere specified or included.	7.94
	4820	Registers, account books, note books, order books, receipt books, letter pads, memorandums	7.57
	4011	New pneumatic tyres, of rubber	7.35
	7214	Other bars and rods of iron or non-alloy steel, not further worked than forged, hot-roll:	6.65
	30	Pharmaceutical products	33.04
	39	Plastics and articles thereof	22.46
	34	Soap, organic surface-active agents, washing preparations, etc	21.44
	10	Cereals	19.03
	85	Electrical machinery equipmentparts thereof; sound recorder, etc	16.69
	84	Nuclear reactors, boilers, machinery & mechanical appliance; parts	15.46
	27	Mineral fuels, oils & product of their distillation,etc	14.97
			+
	15	Animal/vegetable fats & oil & their cleavage products, etc	12.96
	+		12.96 11.32
	15	Animal/vegetable fats & oil & their cleavage products, etc	
	15 24	Animal/vegetable fats & oil & their cleavage products, etc Tobacco and manufactured tobacco substitutes	11.32
	15 24 25	Animal/vegetable fats & oil & their cleavage products, etc Tobacco and manufactured tobacco substitutes Salt; sulphur; earth & stone; plastering material; lime & cement	11.32 10.73
	15 24 25 17	Animal/vegetable fats & oil & their cleavage products, etc Tobacco and manufactured tobacco substitutes Salt; sulphur; earth & stone; plastering material; lime & cement Sugars and sugar confectionery	11.32 10.73 10.64
	15 24 25 17 48	Animal/vegetable fats & oil & their cleavage products, etc Tobacco and manufactured tobacco substitutes Salt; sulphur; earth & stone; plastering material; lime & cement Sugars and sugar confectionery Paper & paperboard; art of paper pulp, paper/paperboard	11.32 10.73 10.64 9.55
	15 24 25 17 48 87	Animal/vegetable fats & oil & their cleavage products, etc Tobacco and manufactured tobacco substitutes Salt; sulphur; earth & stone; plastering material; lime & cement Sugars and sugar confectionery Paper & paperboard; art of paper pulp, paper/paperboard Vehicles other than railway/tramway roll-stock, parts & accessories	11.32 10.73 10.64 9.55 9.21

TABLE 6C: TWENTY MAJOR IMPORTS OF EAC COUNTRIES FOR 2015 COMPARED TO 2014 (IN US\$ MILLION)

Country	Hs Level	Description of Goods	2014	2015	2015/14 '% change
Uganda	2 digits				change
9	27	Mineral fuels, oils & product of their distillation; etc	1,444.39	1,032.03	(28.55)
	87	Vehicles other than railway/tramway roll-stock, parts & accessories	543.67	530.66	(2.39)
	84	Nuclear reactors, boilers, machinery & mechanical appliance; parts	490.89	482.98	(1.61)
	85	Electrical machinery equipmentparts thereof; sound recorder, etc	374.13	423.40	13.17
	30	Pharmaceutical products	358.08	370.96	3.60
	39	Plastics and articles thereof	266.97	286.36	7.26
	72	Iron and steel	251.05	279.56	11.35
	15	Animal/vegetable fats & oils & their cleavage products; etc	268.13	210.12	(21.63)
	10	Cereals	246.67	178.46	(27.65)
	25	Salt; sulphur; earth & stone; plastering material; lime & cement	137.80	128.36	(6.85)
	38	Miscellaneous chemical products	94.45	120.76	27.85
	63	Other made up textile articles; sets; worn clothing, etc	131.09	111.57	(14.89)
	48	Paper & paperboard; art of paper pulp, paper/paperboard	109.03	107.83	(1.10)
	17	Sugars and sugar confectionery	110.19	102.80	(6.71)
	90	Optical, photographic, cinematography, measuring, checking, precision, etc instruments and apparatus	98.53	84.50	(14.24)
	33	Essential oils & resinoids; perfumery, cosmetic/toilet preparations	77.78	76.71	(1.37)
	22	Beverages, spirits and vinegar	70.64	67.82	(3.99)
	40	Rubber and articles thereof	76.54	66.32	(13.35)
	73	Articles of iron or steel	100.00	57.11	(42.89)
	29	Organic chemicals	50.97	55.32	8.54
	2710	Petroleum oils, etc, (excl. crude); preparations thereof, nes	1,392.00	979.88	(29.61)
	3004	Medicaments of mixed or unmixed products, for retail sale	297.74	304.14	2.15
	1511	Palm oil and its fractions	247.73	194.83	(21.35)
	8703	Motor cars and other motor vehicles for the transport of persons	220.90	184.50	(16.48)
	8704	Motor vehicles for the transport of goods	134.54	160.72	19.46
	8517	Electrical apparatus for line telephony or line telegraphy	100.05	137.83	37.75
	1001	Wheat and meslin	166.10	122.95	(25.98)
	7208	Hot-rolled iron or non-alloy steel, >=600mm wide	109.95	122.65	11.55
	2523	Portland cement, aluminous cement, persulphate cement, etc	96.46	92.14	(4.48)
	1701	Cane or beet sugar and chemically pure sucrose, in solid form	87.79	81.08	(7.64)
	8429	Self-propelled bulldozers, angle dozers, graders, levellers, etc	64.99	77.25	18.86
	6309	Worn clothing and other worn articles	70.10	66.88	(4.60)
	3901	Polymers of ethylene, in primary forms	72.85	66.04	(9.35)
	3808	Insecticides, rodenticides and similar products, for retail sale	51.85	61.50	18.61
	7210	Rolled iron or non-alloy steel, >=600mm wide, clad, plated or coated	48.45	55.42	14.38
	3002	Human blood; animal blood; antisera, etc; vaccines, toxins, etc	51.89	51.60	(0.56)
	8711	Motorcycles (incl. mopeds) and cycles fitted with an auxiliary motor	58.18	49.15	(15.52)
	3302	Mixtures of odoriferous substances used as raw materials in industry	46.80	48.57	3.79
	1006	Rice	71.67	48.23	(32.70)
	3907	Polyethers and epoxide resins; polyesters, in primary forms	43.74	45.51	4.06

TABLE 6C: TWENTY MAJOR IMPORTS OF EAC COUNTRIES FOR 2015 COMPARED TO 2014 (IN US\$ MILLION)

Country	Hs Level	Description of Goods	2014	2015	2015/14 '% change
Kenya	2 digits				
	27	Mineral fuels, mineral oils and products of their distillation	4059.00	2497.44	-38.47
	84	Nuclear reactors, boilers, machinery and mechanical appliances	1963.20	1733.92	-11.68
	87	Vehicles other than railway or tramway rolling-stock	1480.08	1609.07	8.72
	85	Electrical machinery and equipment and parts thereof	1237.85	1117.32	-9.74
	88	Aircraft, spacecraft, and parts thereof.	1474.04	842.79	-42.82
	39	Plastics and articles thereof.	764.12	724.04	-5.25
	72	Iron and steel.	739.53	706.22	-4.50
	10	Cereals.	720.32	641.86	-10.89
	30	Pharmaceutical products.	573.27	603.39	5.25
	73	Articles of iron or steel.	381.69	505.00	32.31
	15	Animal or vegetable fats and oils and their cleavage products;	566.03	470.07	-16.95
	48	Paper and paperboard; articles of paper pulp, of paper or of paperboard	352.66	307.72	-12.74
	38	Miscellaneous chemical products.	317.53	305.09	-3.92
	90	Optical, photographic, cinematographic, measuring, etc instruments and apparatus	234.96	279.38	18.91
	33	Essential oils & resinoids; perfumery, cosmetic/toilet preparations	77.78	76.71	(1.37)
	22	Beverages, spirits and vinegar	70.64	67.82	(3.99)
	31	Fertilizers.	220.66	238.94	8.29
	94	Furniture; bedding, mattresses, mattress supports, cushion, etc	199.04	205.53	3.26
	63	Other made up textile articles; sets; worn clothing	185.64	199.82	7.64
	40	Rubber and articles thereof.	208.49	199.56	-4.28
	17	Sugars and sugar confectionery.	136.32	156.95	15.13
	29	Organic chemicals.	168.08	147.23	-12.41
	4 digits				
	2710	Petroleum oils and oils obtained from bituminous minerals, other than crude; preparation	3790.55	2282.82	-39.78
	8802	Other aircraft (eg helicopters, aeroplanes); spacecraft	1416.28	789.64	-44.25
	8703	Motor cars and other motor vehicles for the transport of persons	561.18	548.96	-2.18
	3004	Medicaments of mixed or unmixed products, for retail sale	471.84	486.50	3.11
	1511	Palm oil and its fractions whether or not refined	518.63	428.79	-17.32
	8704	Motor vehicles for the transport of goods	373.36	362.67	-2.86
	1001	Wheat and meslin	384.78	361.72	-5.99
	8517	Electrical apparatus for line telephony or line telegraphy	323.04	315.20	-2.43
	7208	Hot-rolled iron or non-alloy steel, >=600mm	349.60	300.48	-14.05
	3901	Polymers of ethylene, in primary forms	238.08	216.21	-9.18
	8701	Tractors (excl. Tractors of 87.09)	176.72	215.13	21.74
	8429	Self-propelled bulldozers, angle dozers, graders, levellers, etc	297.08	205.42	-30.86
	3105	Mineral or chemical fertilizers, nes; other fertilisers	165.99	176.18	6.13
	7207	Semi-finished products ofiron or non-alloy steel	119.21	139.93	17.39
	7308	Iron/steel structures and parts thereof; plates, rods thereof	113.03	139.52	23.43
	1701	Cane or beet sugar and chemically pure sucrose,	118.33	137.61	16.29
	1006	Rice	174.07	135.60	-22.10
	7302	Railway track construction material of iron or steel	5.08	133.18	2520.35

TABLE 6C: TWENTY MAJOR IMPORTS OF EAC COUNTRIES FOR 2015 COMPARED TO 2014 (IN US\$ MILLION)

Country	Hs Level	Description of Goods	2014	2015	2015/14 '% change
Kenya	4 digits				
	4011	New pneumatic tyres, of rubber	128.90	123.89	-3.88
	3902	Polymers of propylene or of other olefins, in primary forms	131.01	121.80	-7.03
Rwanda	2 digits				
	85	Electrical machinery and equipment and parts thereof; sound recorders and reproducers, television image and sound recorders and reproducers, and parts and accessories of such articles	232.37	226.73	-2.43
	84	Nuclear reactors, boilers, machinery and mechanical appliances; parts thereof	178.92	207.64	16.05
	87	Vehicles other than railway or tramway rollingstock, and parts and accessories thereof	101.93	118.57	16.33
	25	Salt; sulphur; earths and stone; plastering materials, lime and cement	102.04	103.94	1.87
	72	Iron and steel	83.70	95.19	13.73
	30	Pharmaceutical products	97.82	83.11	-15.04
	10	Cereals	104.89	78.10	-25.55
	73	Articles of iron or steel	75.29	72.97	-3.08
	15	Animal or vegetable fats and oils and their cleavage products prepared edible fats; animal or vegetable waxes	81.46	66.83	-17.96
	17	Sugars and sugar confectionery	61.42	65.84	7.20
	63	Other made up textile articles; sets; worn clothing and worn textile articles; rags	34.29	54.84	59.93
	39	Plastics and articles thereof	117.70	53.18	-54.81
	90	Optical, photographic, cinematographic, measuring, checking, precision, medical or surgical instruments and apparatus; parts and accessories thereof	58.36	45.04	-22.83
	27	Mineral fuels, mineral oils and products of their distillation; bituminous substances; mineral waxes	85.03	37.93	-55.39
	48	Paper and paperboard; articles of paper pulp, of paper or of paperboard	31.64	35.95	13.61
	31	Fertilisers	26.03	34.94	34.21
	38	Miscellaneous chemical products	23.98	27.79	15.91
	94	Furniture; bedding, mattresses, mattress supports, cushions and similar stuffed furnishings; lamps and lighting fittings, not elsewhere specified or included; illuminated signs, illuminated name-plates and the like	23.61	27.47	16.37
	34	Soap, organic surface-active agents, washing preparations, lubricating preparations, artificial waxes, prepared waxes, polishing or scouring preparations, candles and similar articles, modelling pastes,	25.88	26.57	2.66
	22	Beverages, spirits and vinegar	19.89	23.67	19.02
	4 digits				
	8517	Electrical apparatus for line telephony or line telegraphy, including line telephone set	98.38	98.71	0.34
	2523	Portland cement, aluminous cement, slag cement, supersulphate cement, etc	86.11	87.19	1.25
	3004	Medicaments (excluding goods of heading 30.02, 30.05 or 30.06) consisting of mixed or unmixed for retail sale	66.95	65.64	-1.95
	1701	Cane or beet sugar and chemically pure sucrose, in solid form.	55.55	59.44	7.00
	8703	Motor cars and other motor vehicles principally designed for the transport of persons	34.60	47.26	36.58
	7210	Flat-rolled products of iron or non-alloy steel, of a width of 600 mm or more, clad, plated or coated	42.95	42.77	-0.42
	1516	Animal or vegetable fats and oils and their fractions, partly or wholly hydrogenated	51.35	36.09	-29.71

TABLE 6C: TWENTY MAJOR IMPORTS OF EAC COUNTRIES FOR 2015 COMPARED TO 2014 (IN US\$ MILLION)

Country	Hs Level	Description of Goods	2014	2015	2015/14 '% change
Rwanda	4 digits				
	1001	Wheat and meslin.	53.75	34.95	-34.98
	7308	Structures (excluding prefabricated buildings of heading 94.06) and parts of structures	31.79	32.13	1.06
	8704	Motor vehicles for the transport of goods.	19.09	30.62	60.40
	8471	Automatic data processing machines and units thereof; magnetic or optical readers, machines and units thereof	30.26	28.20	-6.80
	3105	Mineral or chemical fertilisers containing two or three of the fertilising elements	18.38	27.38	48.93
	8429	Self-propelled bulldozers, angle dozers, graders, levellers, scrapers, mechanical shovels	12.55	27.20	116.76
	6309	Worn clothing and other worn articles.	23.53	27.15	15.35
	9018	Instruments and appliances used in medical, surgical, dental or veterinary sciences	33.59	24.91	-25.84
	8544	Insulated (including enamelled or anodised) wire, cable (including co-axial cable) and o	20.15	24.35	20.85
	1511	Palm oil and its fractions, whether or not refined, but not chemically modified.	22.29	24.03	7.81
	1006	Rice.	24.19	23.09	-4.57
	3401	Soap; organic surface-active products and preparations for use as soap	19.09	19.10	0.07
	0305	Fish, dried, salted or in brine; smoked fish, whether or not cooked	14.86	18.67	25.63
Tanzania	2 digits				
	30	Pharmaceutical products	44.80	33.04	-26.24
	39	Plastics and articles thereof	33.17	22.46	-32.29
	34	Soap, organic surface-active agents, washing preparations, etc	44.89	21.44	-52.23
	10	Cereals	2.66	19.03	614.93
	85	Electrical machinery equipmentparts thereof; sound recorder, etc	23.68	16.69	-29.52
	84	Nuclear reactors, boilers, machinery & mechanical appliance; parts	55.40	15.46	-72.09
	27	Mineral fuels, oils & product of their distillation, etc	12.99	14.97	15.24
	15	Animal/vegetable fats & oil & their cleavage products;,etc	31.31	12.96	-58.62
	24	Tobacco and manufactured tobacco substitutes	3.07	11.32	268.51
	25	Salt; sulphur; earth & stone; plastering material; lime & cement	27.36	10.73	-60.78
	17	Sugars and sugar confectionery	14.08	10.64	-24.44
	48	Paper & paperboard; art of paper pulp, paper/paperboard	11.30	9.55	-15.42
	87	Vehicles other than railway/tramway roll-stock, parts & accessories	34.26	9.21	-73.11
	28	Inorganic chemicals; compounds of precious metals, radioactive elements, etc	124.58	8.74	-92.98
	83	Miscellaneous articles of base metal	11.44	7.21	-36.99
	76	Aluminium and articles thereof	14.18	7.00	-50.62
	02	Meat and edible meat offal	10.40	6.64	-36.20
	73	Articles of iron and steel	14.97	6.19	-58.63
	94	Furniture; bedding, mattress, mattress support, cushion, etc	12.71	5.68	-55.34
	31	Fertilisers	1.92	5.40	182.01
	4 1:				
	4 digits				

TABLE 6C: TWENTY MAJOR IMPORTS OF EAC COUNTRIES FOR 2015 COMPARED TO 2014 (IN US\$ MILLION)

Country	He Lovel	Description of Goods	2014	2015	2015/14
Country	Hs Level	Description of Goods	2014	2015	2015/14 '% change
Tanzania	4 digits				
	1005	Maize(corn)	1.81	18.87	944.82
	3923	Articles for conveyance or packing of goods, of plastics	22.39	15.50	-30.78
	3401	Soap; organic surface-active products in bars, etc; paper with soap, etc	28.38	12.79	-54.95
	2710	Petroleum oils and oils obtained from bituminous minerals, other than crude	11.07	12.69	14.68
	2401	Unmanufactured tobacco; tobacco refuse		10.59	345.25
	1704	Sugar confectionery (incl. white chocolate), not containing cocoa	13.81	10.45	-24.35
	8507	Electric accumulators (incl. separators thereof)	11.63	9.84	-15.40
	2501	Salt/pure sodium chloride whether or not containing anti-caking agents; seawater	9.75	8.74	-10.32
	3402	Non-soap surface-active agents; washing preparations in powder, liquid etc	14.64	7.41	-49.36
	8309	Stoppers, caps and lids, capsules for bottles of base metal	9.91	6.83	-31.07
	1517	Margarine; edible preparations of animal or vegetable fats or oils, nes	13.84	5.99	-56.68
	8431	Parts suitable for use with the machinery of 84.25 to 84.30	21.04	5.92	-71.86
	1511	Palm oil and its fractions whether or not refined not chemically modified	9.13	5.65	-38.12
	3105	Mineral or chemical fertilizers, nes; other fertilizers; goods =<10kg	0.67	5.31	696.48
	8716	Trailers and semi-trailers; other vehicles, not mechanically propelled	12.47	4.91	-60.61
	4819	Cartons, boxes, etc; box files, etc, of paper, paperboard, etc	6.21	4.76	-23.41
	7615	Table, kitchen, household and sanitary articles of aluminium	8.62	4.40	-48.94
	2836	Carbonates; peroxocarbonates; commercial ammonium carbonate	4.23	4.00	-5.35
	7210	Rolled iron or non-alloy steel, >=600mm wide, clad, plated or coated	6.44	3.96	-38.51
Burundi	2 digits				
Burundi	2 digits 27	Mineral fuels, oils & product of their distillation, etc	337.62	181.86	-46.14
Burundi		Mineral fuels, oils & product of their distillation, etc Vehicles other than railway/tramway roll-stock, parts & accessories	337.62 80.60	181.86 56.32	-46.14 -30.12
Burundi	27				
Burundi	27 87	Vehicles other than railway/tramway roll-stock, parts & accessories	80.60	56.32	-30.12
Burundi	27 87 85	Vehicles other than railway/tramway roll-stock, parts & accessories Electrical machinery equipmentparts thereof, sound recorder ,etc	80.60 49.49	56.32 81.38	-30.12 64.44
Burundi	27 87 85 30	Vehicles other than railway/tramway roll-stock, parts & accessories Electrical machinery equipmentparts thereof, sound recorder ,etc Pharmaceutical products	80.60 49.49 49.21	56.32 81.38 65.16	-30.12 64.44 32.43
Burundi	27 87 85 30 84	Vehicles other than railway/tramway roll-stock, parts & accessories Electrical machinery equipmentparts thereof, sound recorder ,etc Pharmaceutical products Nuclear reactors, boilers, machinery & mechanical appliance, parts	80.60 49.49 49.21 45.03	56.32 81.38 65.16 74.91	-30.12 64.44 32.43 66.36
Burundi	27 87 85 30 84 10	Vehicles other than railway/tramway roll-stock, parts & accessories Electrical machinery equipmentparts thereof, sound recorder ,etc Pharmaceutical products Nuclear reactors, boilers, machinery & mechanical appliance, parts Cereals	80.60 49.49 49.21 45.03 29.06	56.32 81.38 65.16 74.91 19.55	-30.12 64.44 32.43 66.36 -32.72
Burundi	27 87 85 30 84 10 72	Vehicles other than railway/tramway roll-stock, parts & accessories Electrical machinery equipmentparts thereof, sound recorder ,etc Pharmaceutical products Nuclear reactors, boilers, machinery & mechanical appliance, parts Cereals Iron and steel	80.60 49.49 49.21 45.03 29.06 26.67	56.32 81.38 65.16 74.91 19.55 27.00	-30.12 64.44 32.43 66.36 -32.72 1.21
Burundi	27 87 85 30 84 10 72 25	Vehicles other than railway/tramway roll-stock, parts & accessories Electrical machinery equipmentparts thereof, sound recorder ,etc Pharmaceutical products Nuclear reactors, boilers, machinery & mechanical appliance, parts Cereals Iron and steel Salt; sulphur; earth & stone; plastering material; lime & cement	80.60 49.49 49.21 45.03 29.06 26.67 22.86	56.32 81.38 65.16 74.91 19.55 27.00 16.81	-30.12 64.44 32.43 66.36 -32.72 1.21 -26.48
Burundi	27 87 85 30 84 10 72 25 31	Vehicles other than railway/tramway roll-stock, parts & accessories Electrical machinery equipmentparts thereof, sound recorder ,etc Pharmaceutical products Nuclear reactors, boilers, machinery & mechanical appliance, parts Cereals Iron and steel Salt; sulphur; earth & stone; plastering material; lime & cement Fertilisers	80.60 49.49 49.21 45.03 29.06 26.67 22.86 19.94	56.32 81.38 65.16 74.91 19.55 27.00 16.81 17.37	-30.12 64.44 32.43 66.36 -32.72 1.21 -26.48 -12.89
Burundi	27 87 85 30 84 10 72 25 31 63	Vehicles other than railway/tramway roll-stock, parts & accessories Electrical machinery equipmentparts thereof, sound recorder ,etc Pharmaceutical products Nuclear reactors, boilers, machinery & mechanical appliance, parts Cereals Iron and steel Salt; sulphur; earth & stone; plastering material; lime & cement Fertilisers Other made up textile articles; sets; worn clothing etc	80.60 49.49 49.21 45.03 29.06 26.67 22.86 19.94 14.99	56.32 81.38 65.16 74.91 19.55 27.00 16.81 17.37 14.58	-30.12 64.44 32.43 66.36 -32.72 1.21 -26.48 -12.89 -2.75
Burundi	27 87 85 30 84 10 72 25 31 63 73	Vehicles other than railway/tramway roll-stock, parts & accessories Electrical machinery equipmentparts thereof, sound recorder ,etc Pharmaceutical products Nuclear reactors, boilers, machinery & mechanical appliance, parts Cereals Iron and steel Salt; sulphur; earth & stone; plastering material; lime & cement Fertilisers Other made up textile articles; sets; worn clothing etc Articles of iron and steel Optical, photographic, cinematography, measuring, checking, precision, etc	80.60 49.49 49.21 45.03 29.06 26.67 22.86 19.94 14.99 13.06	56.32 81.38 65.16 74.91 19.55 27.00 16.81 17.37 14.58 13.93	-30.12 64.44 32.43 66.36 -32.72 1.21 -26.48 -12.89 -2.75 6.63
Burundi	27 87 85 30 84 10 72 25 31 63 73	Vehicles other than railway/tramway roll-stock, parts & accessories Electrical machinery equipmentparts thereof, sound recorder ,etc Pharmaceutical products Nuclear reactors, boilers, machinery & mechanical appliance, parts Cereals Iron and steel Salt; sulphur; earth & stone; plastering material; lime & cement Fertilisers Other made up textile articles; sets; worn clothing etc Articles of iron and steel Optical, photographic, cinematography, measuring, checking, precision, etc instruments and apparatus	80.60 49.49 49.21 45.03 29.06 26.67 22.86 19.94 14.99 13.06 12.57	56.32 81.38 65.16 74.91 19.55 27.00 16.81 17.37 14.58 13.93	-30.12 64.44 32.43 66.36 -32.72 1.21 -26.48 -12.89 -2.75 6.63 19.92
Burundi	27 87 85 30 84 10 72 25 31 63 73 90	Vehicles other than railway/tramway roll-stock, parts & accessories Electrical machinery equipmentparts thereof, sound recorder ,etc Pharmaceutical products Nuclear reactors, boilers, machinery & mechanical appliance, parts Cereals Iron and steel Salt; sulphur; earth & stone; plastering material; lime & cement Fertilisers Other made up textile articles; sets; worn clothing etc Articles of iron and steel Optical, photographic, cinematography, measuring, checking, precision, etc instruments and apparatus Products of the milling industry; malt; starches; insulin; wheat gluten	80.60 49.49 49.21 45.03 29.06 26.67 22.86 19.94 14.99 13.06 12.57	56.32 81.38 65.16 74.91 19.55 27.00 16.81 17.37 14.58 13.93 15.07	-30.12 64.44 32.43 66.36 -32.72 1.21 -26.48 -12.89 -2.75 6.63 19.92
Burundi	27 87 85 30 84 10 72 25 31 63 73 90	Vehicles other than railway/tramway roll-stock, parts & accessories Electrical machinery equipmentparts thereof, sound recorder ,etc Pharmaceutical products Nuclear reactors, boilers, machinery & mechanical appliance, parts Cereals Iron and steel Salt; sulphur; earth & stone; plastering material; lime & cement Fertilisers Other made up textile articles; sets; worn clothing etc Articles of iron and steel Optical, photographic, cinematography, measuring, checking, precision, etc instruments and apparatus Products of the milling industry; malt; starches; insulin; wheat gluten Animal/vegetable fats & oil & their cleavage products, etc	80.60 49.49 49.21 45.03 29.06 26.67 22.86 19.94 14.99 13.06 12.57	56.32 81.38 65.16 74.91 19.55 27.00 16.81 17.37 14.58 13.93 15.07	-30.12 64.44 32.43 66.36 -32.72 1.21 -26.48 -12.89 -2.75 6.63 19.92 2.62 -13.57
Burundi	27 87 85 30 84 10 72 25 31 63 73 90 11 15	Vehicles other than railway/tramway roll-stock, parts & accessories Electrical machinery equipmentparts thereof, sound recorder ,etc Pharmaceutical products Nuclear reactors, boilers, machinery & mechanical appliance, parts Cereals Iron and steel Salt; sulphur; earth & stone; plastering material; lime & cement Fertilisers Other made up textile articles; sets; worn clothing etc Articles of iron and steel Optical, photographic, cinematography, measuring, checking, precision, etc instruments and apparatus Products of the milling industry; malt; starches; insulin; wheat gluten Animal/vegetable fats & oil & their cleavage products, etc Plastics and articles thereof	80.60 49.49 49.21 45.03 29.06 26.67 22.86 19.94 14.99 13.06 12.57 12.22 11.64 10.87	56.32 81.38 65.16 74.91 19.55 27.00 16.81 17.37 14.58 13.93 15.07 12.54 10.06 14.82	-30.12 64.44 32.43 66.36 -32.72 1.21 -26.48 -12.89 -2.75 6.63 19.92 2.62 -13.57 36.37
Burundi	27 87 85 30 84 10 72 25 31 63 73 90 11 15 39	Vehicles other than railway/tramway roll-stock, parts & accessories Electrical machinery equipmentparts thereof, sound recorder ,etc Pharmaceutical products Nuclear reactors, boilers, machinery & mechanical appliance, parts Cereals Iron and steel Salt; sulphur; earth & stone; plastering material; lime & cement Fertilisers Other made up textile articles; sets; worn clothing etc Articles of iron and steel Optical, photographic, cinematography, measuring, checking, precision, etc instruments and apparatus Products of the milling industry; malt; starches; insulin; wheat gluten Animal/vegetable fats & oil & their cleavage products, etc Plastics and articles thereof Sugars and sugar confectionery	80.60 49.49 49.21 45.03 29.06 26.67 22.86 19.94 14.99 13.06 12.57 12.22 11.64 10.87 9.50	56.32 81.38 65.16 74.91 19.55 27.00 16.81 17.37 14.58 13.93 15.07 12.54 10.06 14.82	-30.12 64.44 32.43 66.36 -32.72 1.21 -26.48 -12.89 -2.75 6.63 19.92 2.62 -13.57 36.37 10.14
Burundi	27 87 85 30 84 10 72 25 31 63 73 90 11 15 39 17	Vehicles other than railway/tramway roll-stock, parts & accessories Electrical machinery equipmentparts thereof, sound recorder ,etc Pharmaceutical products Nuclear reactors, boilers, machinery & mechanical appliance, parts Cereals Iron and steel Salt; sulphur; earth & stone; plastering material; lime & cement Fertilisers Other made up textile articles; sets; worn clothing etc Articles of iron and steel Optical, photographic, cinematography, measuring, checking, precision, etc instruments and apparatus Products of the milling industry; malt; starches; insulin; wheat gluten Animal/vegetable fats & oil & their cleavage products, etc Plastics and articles thereof Sugars and sugar confectionery Furniture; bedding, mattress, mattress support, cushion, etc	80.60 49.49 49.21 45.03 29.06 26.67 22.86 19.94 14.99 13.06 12.57 12.22 11.64 10.87 9.50 8.17	56.32 81.38 65.16 74.91 19.55 27.00 16.81 17.37 14.58 13.93 15.07 12.54 10.06 14.82 10.46	-30.12 64.44 32.43 66.36 -32.72 1.21 -26.48 -12.89 -2.75 6.63 19.92 2.62 -13.57 36.37 10.14 -100.00

TABLE 6C: TWENTY MAJOR IMPORTS OF EAC COUNTRIES FOR 2015 COMPARED TO 2014 (IN US\$ MILLION)

Country	Hs Level	Description of Goods	2014	2015	2015/14 '% change
Burundi	4 digits				#DIV/0!
	2710	Petroleum oils and oils obtained from bituminous minerals, other than crude; preparation:	333.82	176.56	-47.11
	3004	Medicaments (excluding goods of heading 30.02, 30.05 or 30.06) consisting of mixed or unmixed for retail sale:	37.17	46.28	24.50
	8703	Motor cars and other motor vehicles principally designed for the transport of persons	28.64	23.37	-18.40
	8704	Motor vehicles for the transport of goods:	27.39	14.05	-48.69
	2523	Portland cement, aluminous cement, slag cement, supersulphate cement, etc:	19.65	12.59	-35.95
	1001	Wheat and meslin:	19.04	10.31	-45.88
	8517	Electrical apparatus for line telephony or line telegraphy, including line telephone set:	18.74	48.23	157.43
	3105	Mineral or chemical fertilisers containing two or three of the fertilising elements	17.58	15.45	-12.08
	8429	Self-propelled bulldozers, angle dozers, graders, levellers, scrapers, mechanical shovels:	14.50	17.23	18.83
	8544	Insulated (including enamelled or anodised) wire, cable (including co-axial cable) and o:	13.36		-100.00
	7210	Flat-rolled products of iron or non-alloy steel, of a width of 600 mm or more, clad, plated or coated:	11.09	10.16	-8.43
	6304	Other furnishing articles, excluding those of heading 94.04.:	9.69		-100.00



TABLE 7A: INTRA-EAC DOMESTIC EXPORTS OF MAJOR TWENTY PRODUCTS, 2014 (US\$, MILLION)

Partner State	Country of Destination	Hs Level	Description of Goods	2014
Uganda	Burundi	2 digits		
		72	Iron and steel	9.13
		48	Paper & paperboard; art of paper pulp, paper/paperboard	4.05
		39	Plastics and articles thereof	3.26
		73	Articles of iron or steel	2.69
		15	Animal/vegetable fats & oils & their cleavage products; etc	2.66
		24	Tobacco and manufactured tobacco substitutes	2.20
		25	Salt; sulphur; earth & stone; plastering material; lime & cement	1.37
		01	Live animals	1.37
		30	Pharmaceutical products	1.13
		33	Essential oils & resinoids; perfumery, cosmetic/toilet preparations	1.10
		32	Tanning/dyeing extract; tannins & derivatives; pigments ,etc	0.78
		11	Products of the milling industry; malt; starches; inulin; wheat gluten	0.69
		63	Other made up textile articles; sets; worn clothing, etc	0.68
		94	Furniture; bedding, mattress, mattress support, cushion, etc	0.41
		20	Preparations of vegetable, fruit, nuts or other parts of plants	0.40
		44	Wood and articles of wood; wood charcoal	0.35
		64	Footwear, gaiters and the like; parts of such articles	0.34
		04	Dairy products; birds' eggs; natural honey; edible products nes	0.28
		10	Cereals	0.28
		22	Beverages, spirits and vinegar	0.25
		4 digits		
		7210	Rolled iron or non-alloy steel, >=600mm wide, clad, plated or coated	5.50
		4820	Registers, account books, etc; albums for samples, of paper, paperboard	3.62
		3923	Articles for the of goods, of plastics; stoppers, etc, of plastics	2.74
		7214	Iron/steel bars and rods, forged, etc (incl. twisted), uncoiled	2.55
		1516	Animal or vegetable fats and oils and fractions, hydrogenated, etc	2.40
		7306	Other tubes, pipes and hollow profiles of iron or steel, welded, nes	2.13
		2403	Other manufactured tobacco and substitutes; homogenized tobacco, etc	1.78
		2523	Portland cement, aluminous cement, persulphate cement, etc	1.31
		0102	Live bovine animals	1.16
		3004	Medicaments of mixed or unmixed products, for retail sale	0.90
		3304	Beauty, make-up, skin-care (incl. suntan), manicure Preparations	0.83
		3208	Paints and varnishes based on polymers in a non-aqueous medium	0.66
		7208	Hot-rolled iron or non-alloy steel, >=600mm wide	0.61
		6305	Sacks and bags, used for packing goods	0.57
		1102	Cereal flours, (excl. wheat or meslin)	0.52
		2401	Unmanufactured tobacco; tobacco refuse	0.41
		2009	Fruit juices (incl. grape) and vegetable juices, unfermented	0.40
		4819	Cartons, boxes, etc; box files, etc, of paper, paperboard, etc	0.37
		3917	Tubes, pipes and hoses, and fittings thereof, of plastics	0.35

TABLE 7A: INTRA-EAC DOMESTIC EXPORTS OF MAJOR TWENTY PRODUCTS, 2014 (US\$, MILLION)

Partner State	Country of Destination	Hs Level	Description of Goods	2014
Uganda	Burundi	4 digits		
		0401	Milk and cream, not concentrated or sweetened	0.28
	Kenya	2 digits		
		09	Coffee, tea, mate and spices	84.74
		24	Tobacco and manufactured tobacco substitutes	47.41
		27	Mineral fuels, oils & product of their distillation; etc	28.82
		10	Cereals	18.64
		04	Dairy products; birds' eggs; natural honey; edible products nes	13.57
		23	Residues & waste from the food industries; prepared animal fodder	6.28
		72	Iron and steel	5.93
		48	Paper & paperboard; art of paper pulp, paper/paperboard	5.42
		07	Edible vegetables and certain roots and tubers	4.35
		33	Essential oils & resinoids; perfumery, cosmetic/toilet preparations	2.82
		12	Oil seed, oleaginous fruits; miscellaneous grain, seed, fruit etc	2.70
		52	Cotton	2.49
		44	Wood and articles of wood; wood charcoal	2.01
		41	Raw hides and skins (other than furskins) and leather	1.36
		15	Animal/vegetable fats & oils & their cleavage products; etc	1.28
		84	Nuclear reactors, boilers, machinery & mechanical appliance; parts	1.21
		22	Beverages, spirits and vinegar	1.14
		87	Vehicles other than railway/tramway roll-stock, parts & accessories	1.01
		39	Plastics and articles thereof	0.94
		11	Products of the milling industry; malt; starches; inulin; wheat gluten	0.90
		4 digits		
		0902	Теа	82.77
		2401	Unmanufactured tobacco; tobacco refuse	47.34
		2716	Electrical energy	28.81
		1005	Maize(corn)	15.33
		0402	Milk and cream, concentrated or sweetened	10.05
		0713	Dried leguminous vegetables, shelled	4.27
		4819	Cartons, boxes, etc; box files, etc, of paper, paperboard, etc	4.01
		2302	Brans, sharps and other residues, derived from working of cereals, etc	3.83
		7214	Iron/steel bars and rods, forged, etc (incl. twisted), uncoiled	3.65
		0401	Milk and cream, not concentrated or sweetened	3.40
		1008	Buckwheat, millet and canary seed and other cereals, nes	3.21
		3304	Beauty, make-up, skin-care (incl. suntan), manicure preparations	2.77
		1207	Other oil seeds and oleaginous fruits	2.27
		2306	Oil-cake and other solid residues, of vegetable fats	2.01
		0901	Coffee; coffee husks and skins; coffee substitutes containing coffee	1.97
		7215	Other bars and rods of iron or non-alloy steel	1.62
		4410	Particle board and similar board of wood or other ligneous materials	1.62
		5203	Cotton, carded or combed	1.37
		4104	Leather of bovine or equine animals, without hair	1.20
		5201	Cotton, not carded or combed	1.09

Partner State	Country of Destination	Hs Level	Description of Goods	2014
	Rwanda	2 digits		
		25	Salt; sulphur; earth & stone; plastering material; lime & cement	59.70
		15	Animal/vegetable fats & oils & their cleavage products; etc	56.58
		34	Soap, organic surface-active agents, washing preparations, etc	16.16
		72	Iron and steel	12.70
		17	Sugars and sugar confectionery	10.00
		22	Beverages, spirits and vinegar	5.97
		10	Cereals	5.89
		73	Articles of iron or steel	5.87
		48	Paper & paperboard; art of paper pulp, paper/paperboard	5.18
		39	Plastics and articles thereof	4.76
		44	Wood and articles of wood; wood charcoal	4.22
		32	Tanning/dyeing extract; tannins & derivatives; pigments etc	3.34
		33	Essential oils & resinoids; perfumery, cosmetic/toilet preparations	3.17
		30	Pharmaceutical products	1.96
		84	Nuclear reactors, boilers, machinery & mechanicalappliance; parts	1.82
		03	Fish & crustacean, mollusc & other aquatic invertebrate	1.73
		76	Aluminium and articles thereof	1.52
		11	Products of the milling industry; malt; starches; inulin; wheat gluten	1.44
		19	Preparations of cereal, flour, starch/milk; pastry cooks' products	0.94
		90	Optical, photographic, cinematography, measuring, checking, precision, etc instruments and apparatus	0.87
		4 digits		
		2523	Portland cement, aluminous cement, persulphate cement, etc	58.46
		1516	Animal or vegetable fats and oils and fractions, hydrogenated, etc	45.11
		3401	Soap; organic surface-active products in bars, etc; paper with soap,etc	13.34
		1701	Cane or beet sugar and chemically pure sucrose, in solid form	9.77
		1511	Palm oil and its fractions	9.28
		7214	Iron/steel bars and rods, forged, etc (incl. twisted), uncoiled	6.09
		7306	Other tubes, pipes and hollow profiles of iron or steel, welded, nes	4.27
		1005	Maize(corn)	4.23
		4819	Cartons, boxes, etc; box files, etc, of paper, paperboard, etc	4.19
		4403	Wood in the rough or roughly squared	3.73
		3208	Paints and varnishes based on polymers in a non-aqueous medium	3.17
		3402	Non-soap surface-active agents; washing preparations, nes	2.80
		2208	Undenatured ethyl alcohol of an alcoholic strength <80%; spirits, etc	2.79
		7210	Rolled iron or non-alloy steel, >=600mm wide, clad, plated or coated	2.71
		3304	Beauty, make-up, skin-care (incl. suntan), manicure preparations	2.58
		3923	Articles for the of goods, of plastics; stoppers, etc, of plastics	1.80
		3917	Tubes, pipes and hoses, and fittings thereof, of plastics	1.69
		1512	Sunflower-seed, safflower or cotton-seed oil and their fractions	1.62
		7217	Wire of iron or non-alloy steel	1.42
		2202	Waters (incl. mineral and aerated), with added sugar (incl. sweetened)	1.33

Partner State	Country of Destination	Hs Level	Description of Goods	2014
	Tanzania	2 digits		
		72	Iron and steel	12.48
		44	Wood and articles of wood; wood charcoal	9.18
		27	Mineral fuels, oils & product of their distillation; etc	4.98
		24	Tobacco and manufactured tobacco substitutes	3.43
		30	Pharmaceutical products	3.06
		22	Beverages, spirits and vinegar	2.49
		33	Essential oils & resinoids; perfumery, cosmetic/toilet preparations	1.52
		34	Soap, organic surface-active agents, washing preparations, etc	1.44
		15	Animal/vegetable fats & oils & their cleavage products; etc	0.71
		73	Articles of iron or steel	0.66
		48	Paper & paperboard; art of paper pulp, paper/paperboard	0.64
		04	Dairy products; birds' eggs; natural honey; edible products nes	0.61
		85	Electrical machinery equipment parts thereof; sound recorder, etc	0.32
		39	Plastics and articles thereof	0.29
		12	Oil seed, oleaginous fruits; miscellaneous grain, seed, fruit, etc	0.23
		84	Nuclear reactors, boilers, machinery & mechanical appliance; parts	0.15
		10	Cereals	0.06
		23	Residues & waste from the food industries; prepare animal fodder	0.05
		28	Inorganic chemicals; compounds of precious metals, radioactive elements, etc	0.05
		90	Optical, photographic, cinematography, measuring, checking, precision, medical or surgical instruments and apparatus; parts and accessories thereof	0.04
		4 digts		
		7210	Rolled iron or non-alloy steel, >=600mm wide, clad, plated or coated	12.13
		4403	Wood in the rough or roughly squared	9.11
		2716	Electrical energy	4.91
		2401	Unmanufactured tobacco; tobacco refuse	3.28
		3004	Medicaments of mixed or unmixed products, for retail sale	2.85
		3004 2201	Medicaments of mixed or unmixed products, for retail sale Waters, (incl. mineral waters and aerated waters); ice and snow	2.85
				1
		2201	Waters, (incl. mineral waters and aerated waters); ice and snow	2.22
		2201 3304	Waters, (incl. mineral waters and aerated waters); ice and snow Beauty, make-up, skin-care (incl. suntan), manicure. preparations	2.22 1.52
		2201 3304 3401 4821 0402	Waters, (incl. mineral waters and aerated waters); ice and snow Beauty, make-up, skin-care (incl. suntan), manicure. preparations Soap; organic surface-active products in bars, etc; paper with soap,etc Paper or paperboard labels of all kinds, whether or not printed Milk and cream, concentrated or sweetened	2.22 1.52 1.37 0.59 0.40
		2201 3304 3401 4821 0402 7317	Waters, (incl. mineral waters and aerated waters); ice and snow Beauty, make-up, skin-care (incl. suntan), manicure. preparations Soap; organic surface-active products in bars, etc; paper with soap,etc Paper or paperboard labels of all kinds, whether or not printed Milk and cream, concentrated or sweetened Nails, tacks, drawing pins, corrugated nails. of iron or steel	2.22 1.52 1.37 0.59 0.40 0.39
		2201 3304 3401 4821 0402 7317 3917	Waters, (incl. mineral waters and aerated waters); ice and snow Beauty, make-up, skin-care (incl. suntan), manicure. preparations Soap; organic surface-active products in bars, etc; paper with soap,etc Paper or paperboard labels of all kinds, whether or not printed Milk and cream, concentrated or sweetened Nails, tacks, drawing pins, corrugated nails. of iron or steel Tubes, pipes and hoses, and fittings thereof, of plastics	2.22 1.52 1.37 0.59 0.40 0.39 0.26
		2201 3304 3401 4821 0402 7317 3917 1511	Waters, (incl. mineral waters and aerated waters); ice and snow Beauty, make-up, skin-care (incl. suntan), manicure. preparations Soap; organic surface-active products in bars, etc; paper with soap,etc Paper or paperboard labels of all kinds, whether or not printed Milk and cream, concentrated or sweetened Nails, tacks, drawing pins, corrugated nails. of iron or steel Tubes, pipes and hoses, and fittings thereof, of plastics Palm oil and its fractions	2.22 1.52 1.37 0.59 0.40 0.39 0.26
		2201 3304 3401 4821 0402 7317 3917 1511 7208	Waters, (incl. mineral waters and aerated waters); ice and snow Beauty, make-up, skin-care (incl. suntan), manicure. preparations Soap; organic surface-active products in bars, etc; paper with soap,etc Paper or paperboard labels of all kinds, whether or not printed Milk and cream, concentrated or sweetened Nails, tacks, drawing pins, corrugated nails. of iron or steel Tubes, pipes and hoses, and fittings thereof, of plastics Palm oil and its fractions Hot-rolled iron or non-alloy steel, >=600mm wide	2.22 1.52 1.37 0.59 0.40 0.39 0.26 0.26
		2201 3304 3401 4821 0402 7317 3917 1511 7208 2202	Waters, (incl. mineral waters and aerated waters); ice and snow Beauty, make-up, skin-care (incl. suntan), manicure. preparations Soap; organic surface-active products in bars, etc; paper with soap,etc Paper or paperboard labels of all kinds, whether or not printed Milk and cream, concentrated or sweetened Nails, tacks, drawing pins, corrugated nails. of iron or steel Tubes, pipes and hoses, and fittings thereof, of plastics Palm oil and its fractions Hot-rolled iron or non-alloy steel, >=600mm wide Waters (incl. mineral and aerated), with added sugar (incl. sweetened)	2.22 1.52 1.37 0.59 0.40 0.39 0.26 0.26 0.25
		2201 3304 3401 4821 0402 7317 3917 1511 7208 2202 8504	Waters, (incl. mineral waters and aerated waters); ice and snow Beauty, make-up, skin-care (incl. suntan), manicure. preparations Soap; organic surface-active products in bars, etc; paper with soap,etc Paper or paperboard labels of all kinds, whether or not printed Milk and cream, concentrated or sweetened Nails, tacks, drawing pins, corrugated nails. of iron or steel Tubes, pipes and hoses, and fittings thereof, of plastics Palm oil and its fractions Hot-rolled iron or non-alloy steel, >=600mm wide Waters (incl. mineral and aerated), with added sugar (incl. sweetened) Electrical transformers, static converters and inductors	2.22 1.52 1.37 0.59 0.40 0.39 0.26 0.26 0.25 0.25
		2201 3304 3401 4821 0402 7317 3917 1511 7208 2202 8504 1516	Waters, (incl. mineral waters and aerated waters); ice and snow Beauty, make-up, skin-care (incl. suntan), manicure. preparations Soap; organic surface-active products in bars, etc; paper with soap,etc Paper or paperboard labels of all kinds, whether or not printed Milk and cream, concentrated or sweetened Nails, tacks, drawing pins, corrugated nails. of iron or steel Tubes, pipes and hoses, and fittings thereof, of plastics Palm oil and its fractions Hot-rolled iron or non-alloy steel, >=600mm wide Waters (incl. mineral and aerated), with added sugar (incl. sweetened) Electrical transformers, static converters and inductors Animal or vegetable fats and oils and fractions, hydrogenated, etc	2.22 1.52 1.37 0.59 0.40 0.39 0.26 0.26 0.25 0.25 0.23
		2201 3304 3401 4821 0402 7317 3917 1511 7208 2202 8504 1516 1211	Waters, (incl. mineral waters and aerated waters); ice and snow Beauty, make-up, skin-care (incl. suntan), manicure. preparations Soap; organic surface-active products in bars, etc; paper with soap,etc Paper or paperboard labels of all kinds, whether or not printed Milk and cream, concentrated or sweetened Nails, tacks, drawing pins, corrugated nails. of iron or steel Tubes, pipes and hoses, and fittings thereof, of plastics Palm oil and its fractions Hot-rolled iron or non-alloy steel, >=600mm wide Waters (incl. mineral and aerated), with added sugar (incl. sweetened) Electrical transformers, static converters and inductors Animal or vegetable fats and oils and fractions, hydrogenated, etc Plants and parts of plants, of a kind used in perfumery, pharmacyetc	2.22 1.52 1.37 0.59 0.40 0.39 0.26 0.25 0.25 0.25 0.23 0.22
		2201 3304 3401 4821 0402 7317 3917 1511 7208 2202 8504 1516 1211 3003	Waters, (incl. mineral waters and aerated waters); ice and snow Beauty, make-up, skin-care (incl. suntan), manicure. preparations Soap; organic surface-active products in bars, etc; paper with soap,etc Paper or paperboard labels of all kinds, whether or not printed Milk and cream, concentrated or sweetened Nails, tacks, drawing pins, corrugated nails. of iron or steel Tubes, pipes and hoses, and fittings thereof, of plastics Palm oil and its fractions Hot-rolled iron or non-alloy steel, >=600mm wide Waters (incl. mineral and aerated), with added sugar (incl. sweetened) Electrical transformers, static converters and inductors Animal or vegetable fats and oils and fractions, hydrogenated, etc Plants and parts of plants, of a kind used in perfumery, pharmacyetc Medicaments with >=2 constituents mixed together, not for retail sale	2.22 1.52 1.37 0.59 0.40 0.39 0.26 0.25 0.25 0.23 0.22 0.22
		2201 3304 3401 4821 0402 7317 3917 1511 7208 2202 8504 1516 1211	Waters, (incl. mineral waters and aerated waters); ice and snow Beauty, make-up, skin-care (incl. suntan), manicure. preparations Soap; organic surface-active products in bars, etc; paper with soap,etc Paper or paperboard labels of all kinds, whether or not printed Milk and cream, concentrated or sweetened Nails, tacks, drawing pins, corrugated nails. of iron or steel Tubes, pipes and hoses, and fittings thereof, of plastics Palm oil and its fractions Hot-rolled iron or non-alloy steel, >=600mm wide Waters (incl. mineral and aerated), with added sugar (incl. sweetened) Electrical transformers, static converters and inductors Animal or vegetable fats and oils and fractions, hydrogenated, etc Plants and parts of plants, of a kind used in perfumery, pharmacyetc	2.22 1.52 1.37 0.59 0.40 0.39 0.26 0.25 0.25 0.25 0.23 0.22

Partner State	Country of Destination	Hs Level	Description of Goods	2014
Kenya	Uganda	2 digits		
		25	Salt; sulphur; earths and stone; plastering materials	86.57
		72	Iron and steel.	51.03
		39	Plastics and articles thereof.	49.73
		22	Beverages, spirits and vinegar.	33.47
		27	Mineral fuels, mineral oils and products of their distillation	22.36
		34	Soap, organic surface-active agents, washing predations	21.41
		30	Pharmaceutical products.	19.68
		17	Sugars and sugar confectionery.	18.26
		48	Paper and paperboard; articles of paper pulp, of paper or of paperboard	17.90
		87	Vehicles other than railway or tramway rolling-stock	17.24
		15	Animal or vegetable fats and oils and their cleavage products;	15.21
		73	Articles of iron or steel.	12.93
		21	Miscellaneous edible preparations.	11.83
		28	Inorganic chemicals; organic or inorganic compounds	11.80
		85	Electrical machinery and equipment and parts thereof	10.67
		64	Footwear, gaiters and the like; parts of such articles	10.42
		76	Aluminium and articles thereof.	9.33
		84	Nuclear reactors, boilers, machinery and mechanical appliances	8.34
		24	Tobacco and manufactured tobacco substitutes.	8.11
		83	Miscellaneous articles of base metal.	7.38
		4 digits		
		2523	Portland cement, aluminous cement, persulphate cement	49.99
		7210	Rolled iron or non-alloy steel, >=600mm wide, clad, plated, coated	33.17
		2501	Salt/pure sodium chloride whether or not containing anti-caking agents, seawater-	28.83
		3923	Articles for conveyance or packing of goods, of plastic	23.34
		2710	Petroleum oils and oils obtained from bituminous minerals, other than crude; preparation	19.36
		1704	Sugar confectionery (incl. White chocolate),	17.84
			Sugar connections (men trines choosings)	
		3004	Medicaments of mixed or unmixed products, for retail sale	15.91
				15.91 14.68
		3004	Medicaments of mixed or unmixed products, for retail sale	1
		3004 2203	Medicaments of mixed or unmixed products, for retail sale Beer made from malt	14.68
		3004 2203 7209	Medicaments of mixed or unmixed products, for retail sale Beer made from malt Cold-rolled iron or non-alloy steel, >=600mm wide	14.68 13.39
		3004 2203 7209 3402	Medicaments of mixed or unmixed products, for retail sale Beer made from malt Cold-rolled iron or non-alloy steel, >=600mm wide Non-soap surface-active agents; washing preparation	14.68 13.39 12.10
		3004 2203 7209 3402 2207	Medicaments of mixed or unmixed products, for retail sale Beer made from malt Cold-rolled iron or non-alloy steel, >=600mm wide Non-soap surface-active agents; washing preparation Ethyl alcohol, undenatured of >=80% alcohol, denatured	14.68 13.39 12.10 9.65
		3004 2203 7209 3402 2207 8716	Medicaments of mixed or unmixed products, for retail sale Beer made from malt Cold-rolled iron or non-alloy steel, >=600mm wide Non-soap surface-active agents; washing preparation Ethyl alcohol, undenatured of >=80% alcohol, denatured Trailers and semi-trailers; other vehicles not mechanically propelled	14.68 13.39 12.10 9.65 8.47
		3004 2203 7209 3402 2207 8716 1517	Medicaments of mixed or unmixed products, for retail sale Beer made from malt Cold-rolled iron or non-alloy steel, >=600mm wide Non-soap surface-active agents; washing preparation Ethyl alcohol, undenatured of >=80% alcohol, denatured Trailers and semi-trailers; other vehicles not mechanically propelled Margarine; edible preparations of animal or vegetable fats or oils, nes	14.68 13.39 12.10 9.65 8.47 8.27
		3004 2203 7209 3402 2207 8716 1517 2402	Medicaments of mixed or unmixed products, for retail sale Beer made from malt Cold-rolled iron or non-alloy steel, >=600mm wide Non-soap surface-active agents; washing preparation Ethyl alcohol, undenatured of >=80% alcohol, denatured Trailers and semi-trailers; other vehicles not mechanically propelled Margarine; edible preparations of animal or vegetable fats or oils, nes Cigars, cigarillos, cigarettes, etc, of tobacco or of tobacco substitutes	14.68 13.39 12.10 9.65 8.47 8.27 8.11
		3004 2203 7209 3402 2207 8716 1517 2402 4819	Medicaments of mixed or unmixed products, for retail sale Beer made from malt Cold-rolled iron or non-alloy steel, >=600mm wide Non-soap surface-active agents; washing preparation Ethyl alcohol, undenatured of >=80% alcohol, denatured Trailers and semi-trailers; other vehicles not mechanically propelled Margarine; edible preparations of animal or vegetable fats or oils, nes Cigars, cigarillos, cigarettes, etc, of tobacco or of tobacco substitutes Cartons, boxes, etc; box files, etc, of paper, paperboard, cellulose	14.68 13.39 12.10 9.65 8.47 8.27 8.11 7.64
		3004 2203 7209 3402 2207 8716 1517 2402 4819 8309	Medicaments of mixed or unmixed products, for retail sale Beer made from malt Cold-rolled iron or non-alloy steel, >=600mm wide Non-soap surface-active agents; washing preparation Ethyl alcohol, undenatured of >=80% alcohol, denatured Trailers and semi-trailers; other vehicles not mechanically propelled Margarine; edible preparations of animal or vegetable fats or oils, nes Cigars, cigarillos, cigarettes, etc, of tobacco or of tobacco substitutes Cartons, boxes, etc; box files, etc, of paper, paperboard, cellulose Stoppers, caps and lids, capsules for bottles	14.68 13.39 12.10 9.65 8.47 8.27 8.11 7.64 6.98
		3004 2203 7209 3402 2207 8716 1517 2402 4819 8309 6402	Medicaments of mixed or unmixed products, for retail sale Beer made from malt Cold-rolled iron or non-alloy steel, >=600mm wide Non-soap surface-active agents; washing preparation Ethyl alcohol, undenatured of >=80% alcohol, denatured Trailers and semi-trailers; other vehicles not mechanically propelled Margarine; edible preparations of animal or vegetable fats or oils, nes Cigars, cigarillos, cigarettes, etc, of tobacco or of tobacco substitutes Cartons, boxes, etc; box files, etc, of paper, paperboard, cellulose Stoppers, caps and lids, capsules for bottles Other footwear with outer soles and uppers of rubber or plastics	14.68 13.39 12.10 9.65 8.47 8.27 8.11 7.64 6.98 6.72

Partner State	Country of Destination	Hs Level	Description of Goods	2014
	Tanzania	2 digits		
		15	Animal or vegetable fats and oils and their cleavage products;	31.14
		25	Salt; sulphur; earths and stone; plastering materials	30.12
		34	Soap, organic surface-active agents, washing preparations, etc	29.29
		30	Pharmaceutical products.	24.90
		39	Plastics and articles thereof.	24.35
		17	Sugars and sugar confectionery.	23.04
		76	Aluminium and articles thereof.	22.53
		85	Electrical machinery and equipment and parts thereof	17.66
		72	Iron and steel.	16.75
		87	Vehicles other than railway or tramway rolling-stock	12.64
		73	Articles of iron or steel.	10.71
		48	Paper and paperboard; articles of paper pulp, of paper or of paperboard	10.09
		28	Inorganic chemicals; organic or inorganic compounds	9.79
		64	Footwear, gaiters and the like; parts of such articles	8.96
		49	Printed books, newspapers, pictures and other products	8.85
		83	Miscellaneous articles of base metal.	8.83
		84	Nuclear reactors, boilers, machinery and mechanical appliances	7.73
		04	Dairy produce; birds' eggs; natural honey; edible products	6.80
		94	Furniture; bedding, mattresses, mattress supports, cushion, etc	6.48
		63	Other made up textile articles; sets; worn clothing	6.41
		4 digits		
		3004	Medicaments of mixed or unmixed products, for retail sale	24.20
		1704	Sugar confectionery (incl. White chocolate)	22.55
		2523	Portland cement, aluminous cement, persulphate cement	21.62
		3401	Soap; organic surface-active products in bars, etc	18.51
		7615	Table, kitchen, household and sanitary articles	18.48
		3923	Articles for conveyance or packing of goods, of plastic	18.09
		1511	Palm oil and its fractions whether or not refined	15.59
		8507	Electric accumulators (incl. separators thereof)	13.56
		7210	Rolled iron or non-alloy steel, >=600mm wide	13.29
		1516	Animal or vegetable fats and oils and fractions	8.61
		3402	Non-soap surface-active agents; washing preparations	8.45
		2501	Salt/pure sodium chloride whether or not containing anti-caking agents, seawater	8.26
		8716	Trailers and semi-trailers; other vehicles not mechanically propelled	8.16
		8309	Stoppers, caps and lids, capsules for bottles	7.65
		1517	Margarine; edible preparations of animal or vegetable fats or oils, nes	6.10
		6402	Other footwear with outer soles and uppers of rubber or plastics	5.88
		4819	Cartons, boxes, etc; box files, etc, of paper, paperboard, cellulose	5.31
		0401	Milk and cream, not concentrated or sweetened	5.07
		2836	Carbonates; peroxocarbonates; commercial ammonium	4.72
		4911	Other printed matter, including printed pictures	4.49

Partner State	Country of Destination	Hs Level	Description of Goods	2014
State	Rwanda	2 digits		
		72	Iron and steel.	14.00
		39	Plastics and articles thereof.	11.53
		85	Electrical machinery and equipment and parts thereof	8.10
		15	Animal or vegetable fats and oils and their cleavage products;	7.29
		30	Pharmaceutical products.	6.98
		48	Paper and paperboard; articles of paper pulp, of paper or of paperboard	6.92
		64	Footwear, gaiters and the like; parts of such articles	6.74
		25	Salt; sulphur; earths and stone; plastering material	6.12
		76	Aluminium and articles thereof.	5.47
		17	Sugars and sugar confectionery.	4.60
		24	Tobacco and manufactured tobacco substitutes.	4.25
		22	Beverages, spirits and vinegar.	3.75
		32	Tanning or dyeing extracts; tannins and their derivatives	3.49
		73	Articles of iron or steel.	3.10
		10	Cereals.	3.09
		34	Soap, organic surface-active agents, washing preparations, etc	2.99
		49	Printed books, newspapers, pictures and other products	2.81
		84	Nuclear reactors, boilers, machinery and mechanical appliances	2.21
		27	Mineral fuels, mineral oils and products of their distillation	2.12
		67	Prepared feathers and down and articles made of feathers	1.61
		4 digits		
		7210	Rolled iron or non-alloy steel, >=600mm wide, clad, plated or coated	9.00
		3004	Medicaments of mixed or unmixed products, for retail sale	6.08
		6402	Other footwear with outer soles and uppers of rubber or plastics	4.49
		1704	Sugar confectionery (incl. white chocolate), not containing cocoa	4.32
		1511	Palm oil and its fractions whether or not refined	4.32
		4819	Cartons, boxes, etc; box files, etc, of paper, paper or of paperboard	4.31
		2402	Cigars, cigarillos, cigarettes, etc, of tobacco or of tobacco substitutes	4.25
		2501	Salt/pure sodium chloride whether or not containing anti-caking agents, saltwater	3.96
		3923	Articles for conveyance or packing of goods, of plastics	3.80
		8528	Television receivers (incl. video monitors and video monitors and video projectors)	3.16
		3924	Tableware, kitchenware and toilet articles, of plastics	2.76
		1005	Maize(corn)	2.54
		7615	Table, kitchen, household and sanitary articles	2.30
		7605	Aluminium wire	2.09
		8544	Insulated wire, cable, etc; optical fibre cables	2.03
		4901	Printed books, brochures, leaflets and similar printed matter	2.02
		7214	Iron/steel bars and rods, forged, etc (incl. twisted), uncoiled	1.83
		2710	Petroleum oils and oils obtained from bituminous minerals, other than crude; preparation	1.81
				1.81

TABLE 7A: INTRA-EAC DOMESTIC EXPORTS OF MAJOR TWENTY PRODUCTS, 2014 (US\$, MILLION)

Partner State	Country of Destination	Hs Level	Description of Goods	2014
	Burundi	2 digits		
		39	Plastics and articles thereof.	12.11
		73	Articles of iron or steel.	9.58
		72	Iron and steel.	7.74
		31	Fertilisers.	6.30
		17	Sugars and sugar confectionery.	3.68
		34	Soap, organic surface-active agents, washing preparations	2.73
		32	Tanning or dyeing extracts; tannins and their derivatives	2.65
		30	Pharmaceutical products.	2.37
		27	Mineral fuels, mineral oils and products of their distillation	2.28
		48	Paper and paperboard; articles of paper pulp, of paper or of paperboard	2.23
		64	Footwear, gaiters and the like; parts of such articles	1.75
		85	Electrical machinery and equipment and parts thereof	1.74
		49	Printed books, newspapers, pictures and other products	1.36
		94	Furniture; bedding, mattresses, mattress supports, cushion, etc	1.24
		33	Essential oils and resinoids; perfumery, cosmetic	1.15
		76	Aluminium and articles thereof.	1.12
		96	Miscellaneous manufactured articles.	1.11
		40	Rubber and articles thereof.	0.89
		28	Inorganic chemicals; organic or inorganic compounds	0.79
		15	Animal or vegetable fats and oils and their cleavage products;	0.65
		4 digits		
			Articles for conveyance or packing of goods, of plastics	0.10
		3923	Articles for conveyance or packing or goods, or plastics	9.13
		3923 3105	Mineral or chemical fertilizers, nes; other fertilizers	6.04
		3105	Mineral or chemical fertilizers, nes; other fertilizers	6.04
		3105 7306	Mineral or chemical fertilizers, nes; other fertilizers Other tubes, pipes and hollow profiles of iron or iron or steel, welded, nes	6.04 5.31
		3105 7306 7210	Mineral or chemical fertilizers, nes; other fertilizers Other tubes, pipes and hollow profiles of iron or iron or steel, welded, nes Rolled iron or non-alloy steel, >=600mm wide Sugar confectionery (incl. white chocolate), not containing cocoa	6.04 5.31 4.99
		3105 7306 7210 1704	Mineral or chemical fertilizers, nes; other fertilizers Other tubes, pipes and hollow profiles of iron or iron or steel, welded, nes Rolled iron or non-alloy steel, >=600mm wide	6.04 5.31 4.99 3.62
		3105 7306 7210 1704 7308	Mineral or chemical fertilizers, nes; other fertilizers Other tubes, pipes and hollow profiles of iron or iron or steel, welded, nes Rolled iron or non-alloy steel, >=600mm wide Sugar confectionery (incl. white chocolate), not containing cocoa Iron/steel structures and parts thereof; plates, rods thereof	6.04 5.31 4.99 3.62 3.57
		3105 7306 7210 1704 7308 3402	Mineral or chemical fertilizers, nes; other fertilizers Other tubes, pipes and hollow profiles of iron or iron or steel, welded, nes Rolled iron or non-alloy steel, >=600mm wide Sugar confectionery (incl. white chocolate), not containing cocoa Iron/steel structures and parts thereof; plates, rods thereof Non-soap surface-active agents; washing preparations	6.04 5.31 4.99 3.62 3.57 2.19
		3105 7306 7210 1704 7308 3402 3209	Mineral or chemical fertilizers, nes; other fertilizers Other tubes, pipes and hollow profiles of iron or iron or steel, welded, nes Rolled iron or non-alloy steel, >=600mm wide Sugar confectionery (incl. white chocolate), not containing cocoa Iron/steel structures and parts thereof; plates, rods thereof Non-soap surface-active agents; washing preparations Paints and varnishes, in an aqueous medium Petroleum oils and oils obtained from bituminous minerals, other than crude;	6.04 5.31 4.99 3.62 3.57 2.19 1.87
		3105 7306 7210 1704 7308 3402 3209 2710	Mineral or chemical fertilizers, nes; other fertilizers Other tubes, pipes and hollow profiles of iron or iron or steel, welded, nes Rolled iron or non-alloy steel, >=600mm wide Sugar confectionery (incl. white chocolate), not containing cocoa Iron/steel structures and parts thereof; plates, rods thereof Non-soap surface-active agents; washing preparations Paints and varnishes, in an aqueous medium Petroleum oils and oils obtained from bituminous minerals, other than crude; preparation	6.04 5.31 4.99 3.62 3.57 2.19 1.87
		3105 7306 7210 1704 7308 3402 3209 2710	Mineral or chemical fertilizers, nes; other fertilizers Other tubes, pipes and hollow profiles of iron or iron or steel, welded, nes Rolled iron or non-alloy steel, >=600mm wide Sugar confectionery (incl. white chocolate), not containing cocoa Iron/steel structures and parts thereof; plates, rods thereof Non-soap surface-active agents; washing preparations Paints and varnishes, in an aqueous medium Petroleum oils and oils obtained from bituminous minerals, other than crude; preparation Registers, account books, etc; albums for samples, of paper, paperboard	6.04 5.31 4.99 3.62 3.57 2.19 1.87 1.84
		3105 7306 7210 1704 7308 3402 3209 2710 4820 3004	Mineral or chemical fertilizers, nes; other fertilizers Other tubes, pipes and hollow profiles of iron or iron or steel, welded, nes Rolled iron or non-alloy steel, >=600mm wide Sugar confectionery (incl. white chocolate), not containing cocoa Iron/steel structures and parts thereof; plates, rods thereof Non-soap surface-active agents; washing preparations Paints and varnishes, in an aqueous medium Petroleum oils and oils obtained from bituminous minerals, other than crude; preparation Registers, account books, etc; albums for samples, of paper, paperboard Medicaments of mixed or unmixed products, for retail sale	6.04 5.31 4.99 3.62 3.57 2.19 1.87 1.84 1.71
		3105 7306 7210 1704 7308 3402 3209 2710 4820 3004 6402	Mineral or chemical fertilizers, nes; other fertilizers Other tubes, pipes and hollow profiles of iron or iron or steel, welded, nes Rolled iron or non-alloy steel, >=600mm wide Sugar confectionery (incl. white chocolate), not containing cocoa Iron/steel structures and parts thereof; plates, rods thereof Non-soap surface-active agents; washing preparations Paints and varnishes, in an aqueous medium Petroleum oils and oils obtained from bituminous minerals, other than crude; preparation Registers, account books, etc; albums for samples, of paper, paperboard Medicaments of mixed or unmixed products, for retail sale Other footwear with outer soles and uppers of rubber or plastics	6.04 5.31 4.99 3.62 3.57 2.19 1.87 1.84 1.84 1.71 1.63
		3105 7306 7210 1704 7308 3402 3209 2710 4820 3004 6402 7208	Mineral or chemical fertilizers, nes; other fertilizers Other tubes, pipes and hollow profiles of iron or iron or steel, welded, nes Rolled iron or non-alloy steel, >=600mm wide Sugar confectionery (incl. white chocolate), not containing cocoa Iron/steel structures and parts thereof; plates, rods thereof Non-soap surface-active agents; washing preparations Paints and varnishes, in an aqueous medium Petroleum oils and oils obtained from bituminous minerals, other than crude; preparation Registers, account books, etc; albums for samples, of paper, paperboard Medicaments of mixed or unmixed products, for retail sale Other footwear with outer soles and uppers of rubber or plastics Hot-rolled iron or non-alloy steel, >=600mm wide	6.04 5.31 4.99 3.62 3.57 2.19 1.87 1.84 1.84 1.71 1.63 1.26
		3105 7306 7210 1704 7308 3402 3209 2710 4820 3004 6402 7208 9403	Mineral or chemical fertilizers, nes; other fertilizers Other tubes, pipes and hollow profiles of iron or iron or steel, welded, nes Rolled iron or non-alloy steel, >=600mm wide Sugar confectionery (incl. white chocolate), not containing cocoa Iron/steel structures and parts thereof; plates, rods thereof Non-soap surface-active agents; washing preparations Paints and varnishes, in an aqueous medium Petroleum oils and oils obtained from bituminous minerals, other than crude; preparation Registers, account books, etc; albums for samples, of paper, paperboard Medicaments of mixed or unmixed products, for retail sale Other footwear with outer soles and uppers of rubber or plastics Hot-rolled iron or non-alloy steel, >=600mm wide Other furniture and parts thereof	6.04 5.31 4.99 3.62 3.57 2.19 1.87 1.84 1.71 1.63 1.26 1.21
		3105 7306 7210 1704 7308 3402 3209 2710 4820 3004 6402 7208 9403 4901	Mineral or chemical fertilizers, nes; other fertilizers Other tubes, pipes and hollow profiles of iron or iron or steel, welded, nes Rolled iron or non-alloy steel, >=600mm wide Sugar confectionery (incl. white chocolate), not containing cocoa Iron/steel structures and parts thereof; plates, rods thereof Non-soap surface-active agents; washing preparations Paints and varnishes, in an aqueous medium Petroleum oils and oils obtained from bituminous minerals, other than crude; preparation Registers, account books, etc; albums for samples, of paper, paperboard Medicaments of mixed or unmixed products, for retail sale Other footwear with outer soles and uppers of rubber or plastics Hot-rolled iron or non-alloy steel, >=600mm wide Other furniture and parts thereof Printed books, brochures, leaflets and similar printed matter Ball-point, felt tippedpens and pencils and art	6.04 5.31 4.99 3.62 3.57 2.19 1.87 1.84 1.71 1.63 1.26 1.21 1.19
		3105 7306 7210 1704 7308 3402 3209 2710 4820 3004 6402 7208 9403 4901 9608	Mineral or chemical fertilizers, nes; other fertilizers Other tubes, pipes and hollow profiles of iron or iron or steel, welded, nes Rolled iron or non-alloy steel, >=600mm wide Sugar confectionery (incl. white chocolate), not containing cocoa Iron/steel structures and parts thereof; plates, rods thereof Non-soap surface-active agents; washing preparations Paints and varnishes, in an aqueous medium Petroleum oils and oils obtained from bituminous minerals, other than crude; preparation Registers, account books, etc; albums for samples, of paper, paperboard Medicaments of mixed or unmixed products, for retail sale Other footwear with outer soles and uppers of rubber or plastics Hot-rolled iron or non-alloy steel, >=600mm wide Other furniture and parts thereof Printed books, brochures, leaflets and similar printed matter Ball-point, felt tippedpens and pencils and art Insulated wire, cable, etc; optical fibre cables	6.04 5.31 4.99 3.62 3.57 2.19 1.87 1.84 1.71 1.63 1.26 1.21 1.19 1.10
		3105 7306 7210 1704 7308 3402 3209 2710 4820 3004 6402 7208 9403 4901 9608 8544	Mineral or chemical fertilizers, nes; other fertilizers Other tubes, pipes and hollow profiles of iron or iron or steel, welded, nes Rolled iron or non-alloy steel, >=600mm wide Sugar confectionery (incl. white chocolate), not containing cocoa Iron/steel structures and parts thereof; plates, rods thereof Non-soap surface-active agents; washing preparations Paints and varnishes, in an aqueous medium Petroleum oils and oils obtained from bituminous minerals, other than crude; preparation Registers, account books, etc; albums for samples, of paper, paperboard Medicaments of mixed or unmixed products, for retail sale Other footwear with outer soles and uppers of rubber or plastics Hot-rolled iron or non-alloy steel, >=600mm wide Other furniture and parts thereof Printed books, brochures, leaflets and similar printed matter Ball-point, felt tippedpens and pencils and art	6.04 5.31 4.99 3.62 3.57 2.19 1.87 1.84 1.71 1.63 1.26 1.21 1.19 1.10 0.86

TABLE 7A: INTRA-EAC DOMESTIC EXPORTS OF MAJOR TWENTY PRODUCTS, 2014 (US\$, MILLION)

Partner State	Country of Destination	Hs Level	Description of Goods	2014
Rwanda	Kenya	2 digits		
		09	Coffee, tea, mate and spices	52.66
		26	Ores, slag and ash	2.71
		41	Raw hides and skins (other than furskins) and leather	1.93
		23	Residues and waste from the food industries; prepared animal fodder	0.77
		84	Nuclear reactors, boilers, machinery and mechanical appliances; parts thereof	0.19
		85	Electrical machinery and equipment and parts thereof; sound recorders and reproducers, television image and sound recorders and reproducers, and parts and accessories of such articles	0.17
		48	Paper and paperboard; articles of paper pulp of paper or of paperboard	0.17
		63	Other made up textile articles; sets; worn clothing and worn textile articles; rags	0.16
		62	Articles of apparel and clothing accessories, not knitted or crocheted	0.14
		20	Preparations of vegetables, fruit, nuts or other parts of plants	0.07
		71	Natural or cultured pearls, precious or semi-precious stones, precious metals, metals clad with precious metal, and articles thereof; imitation jewellery; coin	0.06
		43	Furskins and artificial fur; manufactures thereof	0.06
		61	Articles of apparel and clothing accessories, knitted or crocheted	0.05
		72	Iron and steel	0.05
		25	Salt; sulphur; earths and stone; plastering materials, lime and cement	0.04
		88	Aircraft, spacecraft, and parts thereof	0.03
		27	Mineral fuels, mineral oils and products of their distillation; bituminous substances; mineral waxes	0.03
		96	Miscellaneous manufactured articles	0.02
		11	Products of the milling industry; malt; starches; inulin; wheat gluten	0.02
		42	Articles of leather; saddlery and harness; travel goods, handbags and similar containers; articles of animal gut (other than silk-worm gut)	0.01
		4 digits		
		0902	Tea, whether or not flavoured.	46.66
		0901	Coffee, whether or not roasted or decaffeinated; coffee husks and skins; coffee substitute	6.00
		2615	Niobium, tantalum, vanadium or zirconium ores and concentrates.	2.71
		4103	Other raw hides and skins (fresh, or salted, dried, limed, pickled or otherwise preserved)	0.88
		2302	Bran, sharps and other residues, whether or not in the form of pellets	0.77
		4101	Raw hides and skins of bovine (including buffalo) or equine animals (fresh, or salted)	0.67
		4102	Raw skins of sheep or lambs (fresh, or salted, dried, limed, pickled or otherwise preserved)	0.38
		4819	Cartons, boxes, cases, bags and other packing containers, of paper, paperboard, cellulose	0.17
		8430	Other moving, grading, levelling, scraping, excavating, tamping, compacting, extracting	0.12
		8517	Electrical apparatus for line telephony or line telegraphy, including line telephone set	0.09
		6309	Worn clothing and other worn articles.	0.08
		2008	Fruit, nuts and other edible parts of plants, otherwise prepared or preserved	0.07
		6310	Used or new rags, scrap twine, cordage, rope and cables and worn out articles of twine, etc	0.07
		4303	Articles of apparel, clothing accessories and other articles of furskin.	0.06
		6205	Men's or boys' shirts.	0.05

TABLE 7A: INTRA-EAC DOMESTIC EXPORTS OF MAJOR TWENTY PRODUCTS, 2014 (US\$, MILLION)

Partner State	Country of Destination	Hs Level	Description of Goods	2014
Rwanda	Kenya	4 digits		
		6204	Women's or girls' suits, ensembles, jackets, blazers, dresses, skirts, divided skirts, etc	0.05
		7218	Stainless steel in ingots or other primary forms; semi-finished products of stainless steel	0.05
		8523	Prepared unrecorded media for sound recording or similar recording of other phenomena	0.04
		7116	Articles of natural or cultured pearls, precious or semi-precious stones (natural, synthetic, etc)	0.03
		8803	Parts of goods of heading 88.01 or 88.02.	0.03
	Tanzania	2 digits		
		26	Ores, slag and ash	121.23
		09	Coffee, tea, mate and spices	10.47
		85	Electrical machinery and equipment and parts thereof; sound recorders and reproducers, television image and sound recorders and reproducers, and parts and accessories of such articles	3.41
		23	Residues and waste from the food industries; prepared animal fodder	1.18
		74	Copper and articles thereof	0.77
		44	Wood and articles of wood; wood charcoal	0.62
		24	Tobacco and manufactured tobacco substitutes	0.51
		72	Iron and steel	0.44
		78	Lead and articles thereof	0.41
		41	Raw hides and skins (other than furskins) and leather	0.39
		84	Nuclear reactors, boilers, machinery and mechanical appliances; parts thereof	0.31
		63	Other made up textile articles; sets; worn clothing and worn textile articles; rags	0.17
		11	Products of the milling industry; malt; starches; inulin; wheat gluten	0.15
		96	Miscellaneous manufactured articles	0.08
		18	Cocoa and cocoa preparations	0.06
		29	Organic chemicals	0.05
		69	Ceramic products	0.03
		30	Pharmaceutical products	0.03
		07	Edible vegetables and certain roots and tubers	0.03
		39	Plastics and articles thereof	0.02
		4 digits		
		2615	Niobium, tantalum, vanadium or zirconium ores and concentrates.	56.79
		2609	Tin ores and concentrates.	48.30
		2611	Tungsten ores and concentrates.	16.13
		0901	Coffee, whether or not roasted or decaffeinated; coffee husks and skins; coffee substitutes	10.47
		8517	Electrical apparatus for line telephony or line telegraphy, including line telephone sets	3.34
		2302	Bran, sharps and other residues, whether or not in the form of pellets	1.18
		7405	Master alloys of copper.	0.51
		2401	Unmanufactured tobacco; tobacco refuse.	0.51
		4409	Wood (including strips and friezes for parquet flooring, not assembled) continuously	0.45
		7801	Unwrought lead.	0.41
		4101	Raw hides and skins of bovine (including buffalo) or equine animals (fresh, or salted)	0.37

TABLE 7A: INTRA-EAC DOMESTIC EXPORTS OF MAJOR TWENTY PRODUCTS, 2014 (US\$, MILLION)

Partner State	Country of Destination	Hs Level	Description of Goods	2014
	Tanzania	4 digits		
		7206	Iron and non-alloy steel in ingots or other primary forms (excluding iron of heading 72.	0.36
		7404	Copper waste and scrap.	0.26
		8472	Other office machines (for example, hectograph or stencil duplicating machines	0.20
		4403	Wood in the rough, whether or not stripped of bark or sapwood, or roughly squared.	0.18
		6305	Sacks and bags, of a kind used for the packing of goods.	0.11
		1103	Cereal groats, meal and pellets.	0.10
		8471	Automatic data processing machines and units thereof; magnetic or optical readers, machines and units thereof	0.09
		9605	Travel sets for personal toilet, sewing or shoe or clothes cleaning.	0.08
		1806	Chocolate and other food preparations containing cocoa.	0.06
	Uganda	2 digits		
		09	Coffee, tea, mate and spices	25.91
		41	Raw hides and skins (other than furskins) and leather	8.96
		26	Ores, slag and ash	6.06
		07	Edible vegetables and certain roots and tubers	1.31
		85	Electrical machinery and equipment and parts thereof; sound recorders and reproducers, television image and sound recorders and reproducers, and parts and accessories of such articles	0.86
		52	Cotton	0.85
		84	Nuclear reactors, boilers, machinery and mechanical appliances; parts thereof	0.85
		33	Essential oils and resinoids; perfumery, cosmetic or toilet preparations	0.72
		88	Aircraft, spacecraft, and parts thereof	0.72
		63	Other made up textile articles; sets; worn clothing and worn textile articles; rags	0.57
		72	Iron and steel	0.51
		87	Vehicles other than railway or tramway rolling-stock, and parts and accessories thereof	0.45
		81	Other base metals; cermets; articles thereof	0.44
		11	Products of the milling industry; malt; starches; inulin; wheat gluten	0.43
		22	Beverages, spirits and vinegar	0.31
		23	Residues and waste from the food industries; prepared animal fodder	0.28
		39	Plastics and articles thereof	0.20
		73	Articles of iron or steel	0.19
		69	Ceramic products	0.16
		04	Dairy produce; birds' eggs; natural honey; edible products of animal origin, not elsewhere specified or included	0.13
		4 digits		
		0901	Coffee, whether or not roasted or decaffeinated; coffee husks and skins; coffee substitutes	14.87
		0902	Tea, whether or not flavoured.	11.04
		4101	Raw hides and skins of bovine (including buffalo) or equine animals (fresh, or salted)	4.52
		4103	Other raw hides and skins (fresh, or salted, dried, limed, pickled or otherwise preserved)	3.67
		2609	Tin ores and concentrates.	3.29
		2615	Niobium, tantalum, vanadium or zirconium ores and concentrates.	1.67
		4102	Raw skins of sheep or lambs (fresh, or salted, dried, limed, pickled or otherwise preserved)	0.78

TABLE 7A: INTRA-EAC DOMESTIC EXPORTS OF MAJOR TWENTY PRODUCTS, 2014 (US\$, MILLION)

Partner State	Country of Destination	Hs Level	Description of Goods	2014
	Uganda	4 digits		
		8517	Electrical apparatus for line telephony or line telegraphy, including line telephone setd	0.77
		8803	Parts of goods of heading 88.01 or 88.02.	0.72
		5208	Woven fabrics of cotton, containing 85 % or more by weight of cotton	0.62
		2614	Titanium ores and concentrates.	0.61
		0713	Dried leguminous vegetables, shelled, whether or not skinned or split.	0.58
		0712	Dried vegetables, whole, cut, sliced, broken or in powder, but not further prepared.	0.55
		3304	Beauty or make-up preparations and preparations for the care of the skin (other than medicinal)	0.53
		8101	Tungsten (wolfram) and articles thereof, including waste and scrap.	0.44
		6309	Worn clothing and other worn articles.	0.44
		7204	Ferrous waste and scrap; remelting scrap ingots of iron or steel.	0.39
		1101	Wheat or meslin flour.	0.39
		2203	Beer made from malt.	0.29
		2302	Bran, sharps and other residues, whether or not in the form of pellets	0.28
	Burundi	2 digits		
		69	Ceramic products	2.72
		84	Nuclear reactors, boilers, machinery and mechanical appliances; parts thereof	1.30
		39	Plastics and articles thereof	1.05
		25	Salt; sulphur; earths and stone; plastering materials, lime and cement	0.95
		94	Furniture; bedding, mattresses, mattress supports, cushions and similar stuffed furnishings; lamps and lighting fittings, not elsewhere specified or included; illuminated signs, illuminated name-plates and the like	0.95
		85	Electrical machinery and equipment and parts thereof; sound recorders and reproducers, television image and sound recorders and reproducers, and parts and accessories of such articles	0.89
		70	Ceramic products	0.61
		07	Edible vegetables and certain roots and tubers	0.61
		22	Beverages, spirits and vinegar	0.55
		21	Miscellaneous edible preparations	0.41
		72	Iron and steel	0.36
		33	Essential oils and resinoids; perfumery, cosmetic or toilet preparations	0.33
		27	Mineral fuels, mineral oils and products of their distillation; bituminous substances; mineral waxes	0.15
		01	Live animals	0.15
		20	Preparations of vegetables, fruit, nuts or other parts of plants	0.11
		04	Dairy produce; birds' eggs; natural honey; edible products of animal origin, not elsewhere specified or included	0.11
		10	Cereals	0.10
		17	Sugars and sugar confectionery	0.07
		34	Soap, organic surface-active agents, washing preparations, lubricating preparations, artificial waxes, prepared waxes, polishing or scouring preparations, candles and similar articles,modelling pastes,	0.07
		48	Paper and paperboard; articles of paper pulp, of paper or of paperboard	0.06
		4 digits		
		6901	Bricks, blocks, tiles and other ceramic goods of siliceous fossil meals	2.68
		2523	Portland cement, aluminous cement, slag cement, supersulphate cement, etc	0.86

Partner State	Country of Destination	Hs Level	Description of Goods	2014
	Burundi	4 digits		
		9404	Mattress supports; articles of bedding and similar furnishing (for example, mattresses,	0.85
		8517	Electrical apparatus for line telephony or line telegraphy, including line telephone set	0.73
		8429	Self-propelled bulldozers, angle dozers, graders, levellers, scrapers, mechanical shovels	0.70
		7010	Carboys, bottles, flasks, jars, pots, phials, ampoules and other containers, of glass	0.61
		3923	Articles for the conveyance or packing of goods, of plastics; stoppers, lids, caps	0.59
		2203	Beer made from malt.	0.50
		0701	Potatoes, fresh or chilled.	0.38
		2106	Food preparations not elsewhere specified or included.	0.31
		3901	Polymers of ethylene, in primary forms.	0.23
		8479	Machines and mechanical appliances having individual functions, not specified or included	0.21
		0713	Dried leguminous vegetables, shelled, whether or not skinned or split.	0.19
		7214	Other bars and rods of iron or non-alloy steel, not further worked than forged, hot-roll	0.18
		3305	Preparations for use on the hair.	0.17
		3304	Beauty or make-up preparations and preparations for the care of the skin (other than medicinal)	0.15
		8474	Machinery for sorting, screening, separating, washing, crushing, grinding, mixing	0.14
		0102	Live bovine animals.	0.14
		3926	Other articles of plastics and articles of other materials of headings 39.01 to 39.14.	0.13
		2009	Fruit juices (including grape) and vegetable juices, unfermented and not containing	0.11
Burundi	Kenya	2 digits		
		09	Coffee, tea, mate and spices	11.942
		85	Electrical machinery equipment parts thereof, sound recorder etc	0.430
		72	Iron and steel	0.110
		73	Articles of iron and steel	0.062
		39	Plastics and articles thereof	0.047
		23	Residues & waste from the food industries; prepared animal fodder	0.042
		27	Mineral fuels, oils & product of their distillation; etc	0.027
		70	Glass and glassware	0.026
		87	Vehicles other than railway/tramway, rolling-stock, parts & accessories	0.024
		24	Tobacco and manufactured tobacco substitutes	0.012
		84	Nuclear reactors, boilers, machinery & mechanical appliance, parts	0.010
		44	Wood and articles of wood; wood charcoal	0.000
		49	Printed books, newspapers, pictures & other product, etc	0.000
		76	Aluminium and articles thereof	0.000
		42	Articles of leather; saddlery/harness; travel goods, etc	0.000
		4 digits		
		0902	Tea, whether or not flavoured:	11.94
		8519	Turntables (record-decks), record-players, cassette-players and other sound reproducing:	0.42
		7204	Ferrous waste and scrap; remelting scrap ingots of iron or steel:	0.11
		7311	:	0.06
		3917	Tubes, pipes and hoses, and fittings thereof (for example, joints, elbows, flanges), of:	0.04
		2302	Bran, sharps and other residues, whether or not in the form of pellets	0.04

TABLE 7A: INTRA-EAC DOMESTIC EXPORTS OF MAJOR TWENTY PRODUCTS, 2014 (US\$, MILLION)

Partner State	Country of Destination	Hs Level	Description of Goods	2014
Burundi	Kenya	4 digits		
		2710	Petroleum oils and oils obtained from bituminous minerals, other than crude; preparation:	0.03
		7001	Cullet and other waste and scrap of glass; glass in the mass.:	0.03
		8704	Motor vehicles for the transport of goods:	0.02
		2401	Unmanufactured tobacco; tobacco refuse:	0.01
		8443	Printing machinery used for printing by means of the printing type, blocks, plates, etc:	0.01
		8548	:	0.00
		3915	Waste, parings and scrap, of plastics:	0.00
		8708	Parts and accessories of the motor vehicles of headings 87.01 to 87.05.:	0.00
		8438	Machinery, not specified or included elsewhere in this chapter, for the industrial preparations:	0.00
		8506	Primary cells and primary batteries:	0.00
		4409	Wood (including strips and friezes for parquet flooring, not assembled)	0.00
		4911	Other printed matter, including printed pictures and photographs:	0.00
		7613	:	0.00
		4202	Trunks, suit-cases, vanity-cases, executive-cases, brief-cases, school satchels	0.00
	Tanzania	2 digits		
		22	Beverages, spirits and vinegar	0.462
		72	Iron and steel	0.435
		70	Glass and glassware	0.401
		24	Tobacco and manufactured tobacco substitutes	0.316
		34	Soap, organic surface-active agents, washing preparations, etc	0.281
		39	Plastics and articles thereof	0.270
		38	Miscellaneous chemical products	0.180
		87	Vehicles other than railway/tramway roll-stock, parts & accessories	0.129
		09	Coffee, tea, mate and spices	0.111
		08	Edible fruit and nuts; peel of citrus fruit or melons	0.062
		85	Electrical machinery equipment parts thereof, sound recorder etc	0.021
		55	Man-made staple fibres	0.019
		48	Paper & paperboard; art of paper pulp, paper/paperboard	0.007
		84	Nuclear reactors, boilers, machinery & mechanical appliance, parts	0.006
		44	Wood and articles of wood; wood charcoal	0.005
		73	Articles of iron and steel	0.003
		63	Other made up textile articles; sets; worn clothing etc	0.003
		40	Rubber and articles thereof	0.003
		12	Oil seed, oleaginous fruits; miscellaneous grain, seed, fruit etc	0.002
		01	Live animals	0.002
		4 digits		
		2203	Beer made from malt:	0.46
		7010	Carboys, bottles, flasks, jars, pots, phials, ampoules and other containers, of glass,	0.38
		2402	Cigars, cheroots, cigarillos and cigarettes, of tobacco or of tobacco substitutes:	0.32
		3401	Soap; organic surface-active products and preparations for use as soap, in the form of b:	0.28

Partner State	Country of Destination	Hs Level	Description of Goods	2014
		3923	Articles for the conveyance or packing of goods, of plastics; stoppers, lids, caps:	0.27
		7204	Ferrous waste and scrap; remelting scrap ingots of iron or steel:	0.26
		3824	:	0.18
		7219	Flat-rolled products of stainless steel, of a width of 600 mm or more:	0.17
		8703	Motor cars and other motor vehicles principally designed for the transport of persons	0.13
		0902	Tea, whether or not flavoured:	0.11
		0804	Dates, figs, pineapples, avocados, guavas, mangoes and mangosteens, fresh or dried:	0.03
		0803	Bananas, including plantains, fresh or dried:	0.03
		7001	Cullet and other waste and scrap of glass; glass in the mass.:	0.02
		5502	:	0.02
		8548	:	0.02
		4813	Cigarette paper, whether or not cut to size or in the form of booklets or tubes.:	0.01
		0801	Coconuts, brazil nuts and cashew nuts, fresh or dried, whether or not shelled or peeled.:	0.00
		4413	Densified wood, in blocks, plates, strips or profile shapes.:	0.00
		7308	Structures (excluding prefabricated buildings of heading 94.06) and parts of structures:	0.00
		0901	Coffee, whether or not roasted or decaffeinated; coffee husks and skins; coffee substitute:	0.00
	Uganda	2 digits		
		09	Coffee, tea, mate and spices	1.555
		72	Iron and steel	0.824
		84	Nuclear reactors, boilers, machinery & mechanical appliance, parts	0.287
		81	Other base metals, cermets, articles thereof	0.131
		39	Plastics and articles thereof	0.054
		87	Vehicles other than railway/tramway roll-stock, parts & accessories	0.049
		41	Raw hides and skins (other than furskins) and leather	0.025
		73	Articles of iron and steel	0.013
		34	Soap, organic surface-active agents, washing preparations, etc	0.012
		33	Essential oils & resinoids; perfumery, cosmetic/toilet preparations	0.008
		08	Edible fruit and nuts; peel of citrus fruit or melons	0.006
		63	Other made up textile articles; sets; worn clothing etc	0.004
		76	Aluminium and articles thereof	0.004
		90	Optical, photographic, cinematography, measuring, checking, precision, medical or surgical instruments and apparatus; parts and accessories thereof	0.003
		85	Electrical machinery equipment parts thereof, sound recorder etc	0.003
		96	Miscellaneous manufactured articles	0.002
		48	Paper & paperboard; art of paper pulp, paper/paperboard	0.001
		07	Edible vegetables and certain roots and tubers	0.001
		82	Tool, implement, cutlery, spoon & fork, of base metal etc	0.001
		49	Printed books, newspapers, pictures & other product etc	0.000
		4 digits		
		0901	Coffee, whether or not roasted or decaffeinated; coffee husks and skins; coffee substitutes containing coffee:	1.56
		7204	Ferrous waste and scrap; remelting scrap ingots of iron or steel:	0.82
		, 204	1 - 0.1 - 0.0 - 0.1 - 0.1 - 0.1 - 0.1 - 0.1 - 0.1 - 0.1 - 0.1 - 0.1 - 0.1 - 0.1 - 0.1 - 0.1 - 0.1 - 0.1 - 0.1 - 0.1 - 0.1 - 0.1 - 0.1 - 0.1 - 0.1 - 0.1 - 0.1 - 0.1 - 0.1 - 0.1 - 0.1 - 0.1 - 0.1 - 0.1 - 0.1 - 0.1 - 0.1 - 0.1 - 0.1 - 0.1 - 0.1 - 0.1 - 0.1 - 0.1 - 0.1 - 0.1 - 0.1 - 0.1 - 0.1 - 0.1 - 0.1 - 0.1 - 0.1 - 0.1 - 0.1 - 0.1 - 0.1 - 0.1 - 0.1 - 0.1 - 0.1 - 0.1 - 0.1 - 0.1 - 0.1 - 0.1 - 0.1 - 0.1 - 0.1 - 0.1 - 0.1 - 0.1 - 0.1 - 0.1 - 0.1 - 0.1 - 0.1 - 0.1 - 0.1 - 0.1 - 0.1 - 0.1 - 0.1 - 0.1 - 0.1 - 0.1 - 0.1 - 0.1 - 0.1 - 0.1 - 0.1 - 0.1 - 0.1 - 0.1 - 0.1 - 0.1 - 0.1 - 0.1 - 0.1 - 0.1 - 0.1 - 0.1 - 0.1 - 0.1 - 0.1 - 0.1 - 0.1 - 0.1 - 0.1 - 0.1 - 0.1 - 0.1 - 0.1 - 0.1 - 0.1 - 0.1 - 0.1 - 0.1 - 0.1 - 0.1 - 0.1 - 0.1 - 0.1 - 0.1 - 0.1 - 0.1 - 0.1 - 0.1 - 0.1 - 0.1 - 0.1 - 0.1 - 0.1 - 0.1 - 0.1 - 0.1 - 0.1 - 0.1 - 0.1 - 0.1 - 0.1 - 0.1 - 0.1 - 0.1 - 0.1 - 0.1 - 0.1 - 0.1 - 0.1 - 0.1 - 0.1 - 0.1 - 0.1 - 0.1 - 0.1 - 0.1 - 0.1 - 0.1 - 0.1 - 0.1 - 0.1 - 0.1 - 0.1 - 0.1 - 0.1 - 0.1 - 0.1 - 0.1 - 0.1 - 0.1 - 0.1 - 0.1 - 0.1 - 0.1 - 0.1 - 0.1 - 0.1 - 0.1 - 0.1 - 0.1 - 0.1 - 0.1 - 0.1 - 0.1 - 0.1 - 0.1 - 0.1 - 0.1 - 0.1 - 0.1 - 0.1 - 0.1 - 0.1 - 0.1 - 0.1 - 0.1 - 0.1 - 0.1 - 0.1 - 0.1 - 0.1 - 0.1 - 0.1 - 0.1 - 0.1 - 0.1 - 0.1 - 0.1 - 0.1 - 0.1 - 0.1 - 0.1 - 0.1 - 0.1 - 0.1 - 0.1 - 0.1 - 0.1 - 0.1 - 0.1 - 0.1 - 0.1 - 0.1 - 0.1 - 0.1 - 0.1 - 0.1 - 0.1 - 0.1 - 0.1 - 0.1 - 0.1 - 0.1 - 0.1 - 0.1 - 0.1 - 0.1 - 0.1 - 0.1 - 0.1 - 0.1 - 0.1 - 0.1 - 0.1 - 0.1 - 0.1 - 0.1 - 0.1 - 0.1 - 0.1 - 0.1 - 0.1 - 0.1 - 0.1 - 0.1 - 0.1 - 0.1 - 0.1 - 0.1 - 0.1 - 0.1 - 0.1 - 0.1 - 0.1 - 0.1 - 0.1 - 0.1 - 0.1 - 0.1 - 0.1 - 0.1 - 0.1 - 0.1 - 0.1 - 0.1 - 0.1 - 0.1 - 0.1 - 0.1 - 0.1 - 0.1 - 0.1 - 0.1 - 0.1 - 0.1 - 0.1 - 0.1 - 0.1 - 0.1 - 0.1 - 0.1 - 0.1 - 0.1 - 0.1 - 0.1 - 0.1 - 0.1 - 0.1 - 0.1 - 0.1 - 0.1 - 0.1 - 0.1 - 0.1 - 0.1 - 0.1 - 0.1 - 0.1 - 0.1 - 0.1 - 0.1 - 0.1 - 0.1 - 0.1 - 0.1 - 0.1 - 0.1 - 0.1 - 0.1 - 0.1 - 0.1 - 0.1 - 0.1 - 0.1 - 0.1 - 0.1 - 0.1 - 0.1 - 0.1 - 0.1 - 0.1 - 0.1 - 0.1 - 0.1 - 0.1 - 0.1 - 0.1 - 0.1 - 0.1 - 0.1 - 0.1 - 0.	1 0.02

TABLE 7A: INTRA-EAC DOMESTIC EXPORTS OF MAJOR TWENTY PRODUCTS, 2014 (US\$, MILLION)

Partner State	Country of Destination	Hs Level	Description of Goods	2014
	Uganda	4 digits		
		7204	Ferrous waste and scrap; remelting scrap ingots of iron or steel:	0.82
		8112	Beryllium, chromium, germanium, vanadium, gallium, hafnium, indium, niobium (columbium):	0.13
		8429	Self-propelled bulldozers, angle dozers, graders, levellers, scrapers, mechanical shovels:	0.10
		8462	Machine-tools (including presses) for working metal by forging, hammering or die-stamping:	0.08
		8422	Dish washing machines; machinery for cleaning or drying bottles or other containers:	0.04
		8704	Motor vehicles for the transport of goods.:	0.04
		3901	Polymers of ethylene, in primary forms.:	0.03
		4101	Raw hides and skins of bovine (including buffalo) or equine animals (fresh, or salted):	0.03
		8438	Machinery, not specified or included elsewhere in this chapter, for the industrial preparations:	0.02
		8441	Other machinery for making up paper pulp, paper or paperboard, including cutting machine:	0.02
		3917	Tubes, pipes and hoses, and fittings thereof (for example, joints, elbows, flanges), of:	0.02
		3401	Soap; organic surface-active products and preparations for use as soap, in the form of b:	0.01
		8421	Centrifuges, including centrifugal dryers; filtering or purifying machinery and apparatus:	0.01
		8703	Motor cars and other motor vehicles principally designed for the transport of persons	0.01
		3923	Articles for the conveyance or packing of goods, of plastics; stoppers, lids, caps	0.01
		7306	Other tubes, pipes and hollow profiles (for example, open seam or welded, riveted or similarly closed):	0.01
		3306	Preparations for oral or dental hygiene, including denture fixative pastes and powders:	0.01
		7216	Angles, shapes and sections of iron or non-alloy steel:	0.01
		8443	Printing machinery used for printing by means of the printing type, blocks, plates, etc:	0.01
	Rwanda	2 digits		
		34	Soap, organic surface-active agents, washing preparations, etc	2.245
		09	Coffee, tea, mate and spices	0.658
		87	Vehicles other than railway/tramway roll-stock, parts & accessories	0.431
		72	Iron and steel	0.299
		73	Articles of iron and steel	0.183
		10	Cereals	0.178
		39	Plastics and articles thereof	0.162
		33	Essential oils & resinoids; perfumery, cosmetic/toilet preparations	0.129
		70	Glass and glassware	0.095
		08	Edible fruit and nuts; peel of citrus fruit or melons	0.078
		41	Raw hides and skins (other than furskins) and leather	0.078
		52	Cotton	0.067
		84	Nuclear reactors, boilers, machinery & mechanical appliance, parts	0.065
		85	Electrical machinery equipment parts thereof, sound recorder, etc	0.064
		24	Miscellaneous edible preparations	0.062
		21		
		40	Rubber and articles thereof	0.050
			Rubber and articles thereof Beverages, spirits and vinegar	0.050
		40		
		40 22	Beverages, spirits and vinegar	0.049

Partner State	Country of Destination	Hs Level	Description of Goods	2014
	Rwanda	4 digits		
		3401	Soap; organic surface-active products and preparations for use as soap, in the form of b:	2.24
		0901	Coffee, whether or not roasted or decaffeinated; coffee husks and skins; coffee substitutes containing coffee:	0.66
		8703	Motor cars and other motor vehicles principally designed for the transport of persons :	0.39
		7311	:	0.18
		1001	Wheat and meslin.:	0.18
		7214	Other bars and rods of iron or non-alloy steel, not further worked than forged, hot-roll:	0.18
		3925	Builders' ware of plastics, not elsewhere specified or included:	0.15
		7010	Carboys, bottles, flasks, jars, pots, phials, ampoules and other containers, of glass:	0.10
		4101	Raw hides and skins of bovine (including buffalo) or equine animals (fresh, or salted):	0.08
		3302	Mixtures of odoriferous substances and mixtures (including alcoholic solutions)	0.07
		0810	Other fruit, fresh.:	0.07
		5203	Cotton, carded or combed.:	0.07
		7204	Ferrous waste and scrap; remelting scrap ingots of iron or steel:	0.07
		2106	Food preparations not elsewhere specified or included:	0.06
		7219	Flat-rolled products of stainless steel, of a width of 600 mm or more:	0.06
		3305	Preparations for use on the hair:	0.05
		4009	Tubes, pipes and hoses, of vulcanised rubber other than hard rubber, with or without the:	0.05
		8428	Other lifting, handling, loading or unloading machinery (for example, lifts, escalators):	0.05
		2203	Beer made from malt:	0.04
		1704	Sugar confectionery (including white chocolate), not containing cocoa:	0.04
Tanzania	Kenya	2 digits		
		28	Inorganic chemicals; compounds of precious metals, radioactive elements, etc	124.49
		84	Nuclear reactors, boilers, machinery & mechanical appliance; parts	51.12
		34	Soap, organic surface-active agents, washing preparations, etc	42.90
		30	Pharmaceutical products	41.27
		39	Plastics and articles thereof	32.57
		88	Aircraft, spacecraft, and parts of	31.93
		87	Vehicles other than railw/tramway roll-stock, parts & accessories	30.26
		15	Animal/vegetable fats & oil & their cleavage products, etc	28.88
		25	Salt; sulphur; earth & stone; plastering material; lime & cement	27.35
		85	Electrical machinery equipment parts thereof; sound recorder, etc	20.96
		73	Articles of iron and steel	14.73
		76	Aluminium and articles thereof	14.17
		17	Sugars and sugar confectionery	14.08
		49	Printed books, newspapers, pictures & other product, etc	13.32
		94	Furniture; bedding, mattress, mattress support, cushion, etc	12.56
		27	Mineral fuels, oils & product of their distillation, etc	12.50
		83	Miscellaneous articles of base metal	11.38
		-		
		02	Meat and edible meat offal	10.40
			Meat and edible meat offal Paper & paperboard; art of paper pulp, paper/paperboard	10.40 10.10

TABLE 7A: INTRA-EAC DOMESTIC EXPORTS OF MAJOR TWENTY PRODUCTS, 2014 (US\$, MILLION)

Partner State	Country of Destination	Hs Level	Description of Goods	2014
		4 digits		
		2839	Silicates; commercial alkali metal silicates	114.43
		3004	Medicaments of mixed or unmixed products, for retail sale	37.99
		8802	Other aircraft (eg helicopters, aeroplanes); spacecraft, etc	30.48
		3401	Soap; organic surface-active products in bars, etc; paper with soap,etc	26.53
		3923	Articles for conveyance or packing of goods, of plastics	22.39
		8431	Parts suitable for use with the machinery of 84.25 to 84.30	20.66
		2523	Portland cement, aluminous cement, persulphate cement, etc	17.04
		3402	Non-soap surface-active agents; washing preparations in powder, liquid, etc	14.5
		1517	Margarine; edible preparations of animal or vegetable fats or oils, nes	13.83
		1704	Sugar confectionery (incl. white chocolate), not containing cocoa	13.81
		8716	Trailers and semi-trailers; other vehicles, not mechanically propelled	12.39
		8507	Electric accumulators (incl. separators thereof)	11.56
		2710	Petroleum oils and oils obtained from bituminous minerals, other than crude	11.01
		8309	Stoppers, caps and lids, capsules for bottles of base metal	9.9
		2501	Salt/pure sodium chloride whether or not containing anti-caking agents; seawater	9.75
		0401	Milk and cream, not concentrated or sweetened	9.11
		8479	Machines and mechanical appliances, having individual functions, nes	8.76
		7615	Table, kitchen, household and sanitary articles. of aluminium	8.62
		0.406		0.44
		9406	Prefabricated buildings	8.44
		1511	Palm oil and its fractions whether or not refined not chemically modified	8.44
	Uganda			
	Uganda	1511		
	Uganda	1511 2 digits	Palm oil and its fractions whether or not refined not chemically modified	8.11
	Uganda	1511 2 digits 44	Palm oil and its fractions whether or not refined not chemically modified Wood and articles of wood; wood charcoal	8.11
	Uganda	1511 2 digits 44 84	Palm oil and its fractions whether or not refined not chemically modified Wood and articles of wood; wood charcoal Nuclear reactors, boilers, machinery & mechanical appliance; parts	8.11 13.63 4.21
	Uganda	1511 2 digits 44 84 87	Palm oil and its fractions whether or not refined not chemically modified Wood and articles of wood; wood charcoal Nuclear reactors, boilers, machinery & mechanical appliance; parts Vehicles other than railway/tramway roll-stock, parts & accessories	8.11 13.63 4.21 3.79
	Uganda	1511 2 digits 44 84 87 30	Palm oil and its fractions whether or not refined not chemically modified Wood and articles of wood; wood charcoal Nuclear reactors, boilers, machinery & mechanical appliance; parts Vehicles other than railway/tramway roll-stock, parts & accessories Pharmaceutical products	8.11 13.63 4.21 3.79 3.54
	Uganda	1511 2 digits 44 84 87 30 15	Palm oil and its fractions whether or not refined not chemically modified Wood and articles of wood; wood charcoal Nuclear reactors, boilers, machinery & mechanical appliance; parts Vehicles other than railway/tramway roll-stock, parts & accessories Pharmaceutical products Animal/vegetable fats & oil & their cleavage products;,etc	8.11 13.63 4.21 3.79 3.54 2.43
	Uganda	1511 2 digits 44 84 87 30 15	Palm oil and its fractions whether or not refined not chemically modified Wood and articles of wood; wood charcoal Nuclear reactors, boilers, machinery & mechanical appliance; parts Vehicles other than railway/tramway roll-stock, parts & accessories Pharmaceutical products Animal/vegetable fats & oil & their cleavage products;,etc Electrical machinery equipment parts thereof; sound recorder, etc	8.11 13.63 4.21 3.79 3.54 2.43 2.4
	Uganda	1511 2 digits 44 84 87 30 15 85 24	Palm oil and its fractions whether or not refined not chemically modified Wood and articles of wood; wood charcoal Nuclear reactors, boilers, machinery & mechanical appliance; parts Vehicles other than railway/tramway roll-stock, parts & accessories Pharmaceutical products Animal/vegetable fats & oil & their cleavage products;,etc Electrical machinery equipment parts thereof; sound recorder , etc Tobacco and manufactured tobacco substitutes	8.11 13.63 4.21 3.79 3.54 2.43 2.4 2.38
	Uganda	1511 2 digits 44 84 87 30 15 85 24	Palm oil and its fractions whether or not refined not chemically modified Wood and articles of wood; wood charcoal Nuclear reactors, boilers, machinery & mechanical appliance; parts Vehicles other than railway/tramway roll-stock, parts & accessories Pharmaceutical products Animal/vegetable fats & oil & their cleavage products;,etc Electrical machinery equipment parts thereof; sound recorder, etc Tobacco and manufactured tobacco substitutes Soap, organic surface-active agents, washing preparations, etc Optical, photograhic, cinematography, measuring, checking, precision, etc	8.11 13.63 4.21 3.79 3.54 2.43 2.4 2.38 1.99
	Uganda	1511 2 digits 44 84 87 30 15 85 24 34 90	Palm oil and its fractions whether or not refined not chemically modified Wood and articles of wood; wood charcoal Nuclear reactors, boilers, machinery & mechanical appliance; parts Vehicles other than railway/tramway roll-stock, parts & accessories Pharmaceutical products Animal/vegetable fats & oil & their cleavage products;,etc Electrical machinery equipment parts thereof; sound recorder , etc Tobacco and manufactured tobacco substitutes Soap, organic surface-active agents, washing preparations, etc Optical, photograhic, cinematography, measuring, checking, precision, etc instruments and apparatus; parts and accessories thereof	8.11 13.63 4.21 3.79 3.54 2.43 2.4 2.38 1.99 1.83
	Uganda	1511 2 digits 44 84 87 30 15 85 24 34 90	Palm oil and its fractions whether or not refined not chemically modified Wood and articles of wood; wood charcoal Nuclear reactors, boilers, machinery & mechanical appliance; parts Vehicles other than railway/tramway roll-stock, parts & accessories Pharmaceutical products Animal/vegetable fats & oil & their cleavage products;,etc Electrical machinery equipment parts thereof; sound recorder, etc Tobacco and manufactured tobacco substitutes Soap, organic surface-active agents, washing preparations, etc Optical, photograhic, cinematography, measuring, checking, precision, etc instruments and apparatus; parts and accessories thereof Iron and steel	8.11 13.63 4.21 3.79 3.54 2.43 2.4 2.38 1.99 1.83
	Uganda	1511 2 digits 44 84 87 30 15 85 24 34 90 72	Palm oil and its fractions whether or not refined not chemically modified Wood and articles of wood; wood charcoal Nuclear reactors, boilers, machinery & mechanical appliance; parts Vehicles other than railway/tramway roll-stock, parts & accessories Pharmaceutical products Animal/vegetable fats & oil & their cleavage products;,etc Electrical machinery equipment parts thereof; sound recorder , etc Tobacco and manufactured tobacco substitutes Soap, organic surface-active agents, washing preparations, etc Optical, photograhic, cinematography, measuring, checking, precision, etc instruments and apparatus; parts and accessories thereof Iron and steel Beverages, spirits and vinegar	8.11 13.63 4.21 3.79 3.54 2.43 2.4 2.38 1.99 1.83 1.45 1.35
	Uganda	1511 2 digits 44 84 87 30 15 85 24 34 90 72 22 12	Palm oil and its fractions whether or not refined not chemically modified Wood and articles of wood; wood charcoal Nuclear reactors, boilers, machinery & mechanical appliance; parts Vehicles other than railway/tramway roll-stock, parts & accessories Pharmaceutical products Animal/vegetable fats & oil & their cleavage products;,etc Electrical machinery equipment parts thereof; sound recorder, etc Tobacco and manufactured tobacco substitutes Soap, organic surface-active agents, washing preparations, etc Optical, photograhic, cinematography, measuring, checking, precision, etc instruments and apparatus; parts and accessories thereof Iron and steel Beverages, spirits and vinegar Oil seed, oleaginous fruits; miscellaneous grain, seed, fruit, etc	8.11 13.63 4.21 3.79 3.54 2.43 2.4 2.38 1.99 1.83 1.45 1.35 1.33
	Uganda	1511 2 digits 44 84 87 30 15 85 24 34 90 72 22 12 48	Palm oil and its fractions whether or not refined not chemically modified Wood and articles of wood; wood charcoal Nuclear reactors, boilers, machinery & mechanical appliance; parts Vehicles other than railway/tramway roll-stock, parts & accessories Pharmaceutical products Animal/vegetable fats & oil & their cleavage products;,etc Electrical machinery equipment parts thereof; sound recorder , etc Tobacco and manufactured tobacco substitutes Soap, organic surface-active agents, washing preparations, etc Optical, photograhic, cinematography, measuring, checking, precision, etc instruments and apparatus; parts and accessories thereof Iron and steel Beverages, spirits and vinegar Oil seed, oleaginous fruits; miscellaneous grain, seed, fruit, etc Paper & paperboard; art of paper pulp, paper/paperboard	8.11 13.63 4.21 3.79 3.54 2.43 2.4 2.38 1.99 1.83 1.45 1.35 1.33 1.2
	Uganda	1511 2 digits 44 84 87 30 15 85 24 34 90 72 22 12 48 10	Palm oil and its fractions whether or not refined not chemically modified Wood and articles of wood; wood charcoal Nuclear reactors, boilers, machinery & mechanical appliance; parts Vehicles other than railway/tramway roll-stock, parts & accessories Pharmaceutical products Animal/vegetable fats & oil & their cleavage products;,etc Electrical machinery equipment parts thereof; sound recorder, etc Tobacco and manufactured tobacco substitutes Soap, organic surface-active agents, washing preparations, etc Optical, photograhic, cinematography, measuring, checking, precision, etc instruments and apparatus; parts and accessories thereof Iron and steel Beverages, spirits and vinegar Oil seed, oleaginous fruits; miscellaneous grain, seed, fruit, etc Paper & paperboard; art of paper pulp, paper/paperboard Cereals Dairy products; birds' eggs; natural honey; edible products nes	8.11 13.63 4.21 3.79 3.54 2.43 2.4 2.38 1.99 1.83 1.45 1.35 1.33 1.2 1.12
	Uganda	1511 2 digits 44 84 87 30 15 85 24 34 90 72 22 12 48 10 04	Palm oil and its fractions whether or not refined not chemically modified Wood and articles of wood; wood charcoal Nuclear reactors, boilers, machinery & mechanical appliance; parts Vehicles other than railway/tramway roll-stock, parts & accessories Pharmaceutical products Animal/vegetable fats & oil & their cleavage products;,etc Electrical machinery equipment parts thereof; sound recorder, etc Tobacco and manufactured tobacco substitutes Soap, organic surface-active agents, washing preparations, etc Optical, photograhic, cinematography, measuring, checking, precision, etc instruments and apparatus; parts and accessories thereof Iron and steel Beverages, spirits and vinegar Oil seed, oleaginous fruits; miscellaneous grain, seed, fruit, etc Paper & paperboard; art of paper pulp, paper/paperboard Cereals	8.11 13.63 4.21 3.79 3.54 2.43 2.4 2.38 1.99 1.83 1.45 1.35 1.31 1.2 1.12 1.07
	Uganda	1511 2 digits 44 84 87 30 15 85 24 34 90 72 22 12 48 10 04 07	Palm oil and its fractions whether or not refined not chemically modified Wood and articles of wood; wood charcoal Nuclear reactors, boilers, machinery & mechanical appliance; parts Vehicles other than railway/tramway roll-stock, parts & accessories Pharmaceutical products Animal/vegetable fats & oil & their cleavage products;,etc Electrical machinery equipment parts thereof; sound recorder , etc Tobacco and manufactured tobacco substitutes Soap, organic surface-active agents, washing preparations, etc Optical, photograhic, cinematography, measuring, checking, precision, etc instruments and apparatus; parts and accessories thereof Iron and steel Beverages, spirits and vinegar Oil seed, oleaginous fruits; miscellaneous grain, seed, fruit, etc Paper & paperboard; art of paper pulp, paper/paperboard Cereals Dairy products; birds' eggs; natural honey; edible products nes Edible vegetables and certain roots and tubers	8.11 13.63 4.21 3.79 3.54 2.43 2.4 2.38 1.99 1.83 1.45 1.35 1.31 1.2 1.12 1.07 1.05
	Uganda	1511 2 digits 44 84 87 30 15 85 24 34 90 72 22 12 48 10 04 07 33	Palm oil and its fractions whether or not refined not chemically modified Wood and articles of wood; wood charcoal Nuclear reactors, boilers, machinery & mechanical appliance; parts Vehicles other than railway/tramway roll-stock, parts & accessories Pharmaceutical products Animal/vegetable fats & oil & their cleavage products;,etc Electrical machinery equipment parts thereof; sound recorder, etc Tobacco and manufactured tobacco substitutes Soap, organic surface-active agents, washing preparations, etc Optical, photograhic, cinematography, measuring, checking, precision, etc instruments and apparatus; parts and accessories thereof Iron and steel Beverages, spirits and vinegar Oil seed, oleaginous fruits; miscellaneous grain, seed, fruit, etc Paper & paperboard; art of paper pulp, paper/paperboard Cereals Dairy products; birds' eggs; natural honey; edible products nes Edible vegetables and certain roots and tubers Essential oils & resinoids; perfumery, cosmetic/toilet preparations	8.11 13.63 4.21 3.79 3.54 2.43 2.4 2.38 1.99 1.83 1.45 1.35 1.35 1.2 1.12 1.07 1.05 0.78

Partner State	Country of Destination	Hs Level	Description of Goods	2014
	Uganda	4 digits		
		4404	Hoopwood; split poles; piles, etc; wooden sticks, etc; chipwood	8.72
		4403	Wood in the rough or roughly squared	4.91
		3004	Medicaments of mixed or unmixed products, for retail sale	3.48
		2401	Unmanufactured tobacco; tobacco refuse	2.38
		8704	Motor vehicles for the transport of goods	2.22
		3401	Soap; organic surface-active products in bars, etc; paper with soap,etc	1.85
		8429	Self-propelled bulldozers, angle dozers, graders, levellers, etc	1.35
		8703	Motor cars and other motor vehicles for the transport of persons	1.33
		7210	Rolled iron or non-alloy steel, >=600mm wide, clad, plated or coated	1.32
		8459	Machine-tools for drilling, boring, milling by removing metal	1.26
		2201	Waters, (incl. mineral waters and aerated waters); ice and snow	1.18
		9015	Surveying, hydrographic, oceanographic. instruments/appliances, nes	1.15
		1511	Palm oil and its fractions whether or not refined not chemically modified	1.02
		8517	Electrical apparatus for line telephony or line telegraphy	0.92
		4821	Paper or paperboard labels of all kinds, whether or not printed	0.92
		1515	Other fixed vegetable fats and oils (incl. Jojoba oil) and fractions	0.83
		0713	Dried leguminous vegetables, shelled	0.79
		1008	Buckwheat, millet and canary seed and other cereals, nes	0.73
		1201	Soya beans	0.67
	Burundi	2 digits		
		38	Miscellaneous chemical products	0.28
		22	Beverages, spirits and vinegar	0.17
		87	Vehicles other than railway/tramway roll-stock, parts & accessories	0.07
		39	Plastics and articles thereof	0.03
		72	Iron and steel	0.02
		09	Coffee, tea, mate and spices	0.00
		10	Cereals	0.00
		25	Salt; sulphur; earth & stone; plastering material; lime & cement	0.00
		30	Pharmaceutical products	0.00
		49	Printed books, newspapers, pictures & other product etc	0.00
		62	Art of apparel & clothing access, not knitted/crocheted	0.00
		83	Miscellaneous articles of base metal	0.00
		85	Electrical machinery equipment parts thereof; sound recorder, etc	0.00
		94	Furniture; bedding, mattress, mattress support, cushion, etc	0.00
		4 digits		
		3824	Prepared binders for foundry mould or cores	0.28
		2203	Beer made from malt	0.17
		8703	Motor cars and other motor vehicles for the transport of persons	0.03
		3915	Waste, parings and scrap, of plastics	0.03
		8704	Motor vehicles for the transport of goods	0.02
		7224	Other alloy steel in primary forms; semi-products thereof	0.02
		8711	Motorcycles (incl. Mopeds) and cycles fitted with an auxiliary motor	0.01
		8707	Bodies (incl. Cabs) for the motorvehicles of 87.01 to 87.05	0.01

TABLE 7A: INTRA-EAC DOMESTIC EXPORTS OF MAJOR TWENTY PRODUCTS, 2014 (US\$, MILLION)

Partner State	Country of Destination	Hs Level	Description of Goods	2014
	Burundi	4 digits		
		8708	Parts and accessories of the motor vehicles of 87.01 to 87.05	0.00
		8305	Fittings for loose-leaf binders or files, letter clips of base metal	0.00
		8517	Electrical apparatus for line telephony or line telegraphy	0.00
		0901	Coffee; coffee husks and skins; coffee substitutes containing coffee	0.00
		9403	Other furniture and parts thereof	0.00
		6203	Men's or boys' suits, ensembles, jackets, blazers, trousers, etc	0.00
	Rwanda	2 digits		
		44	Wood and articles of wood; wood charcoal	2.57
		85	Electrical machinery equipment parts thereof; sound recorder, etc	0.32
		1704	Sugar confectionery (incl. white chocolate), not containing cocoa	13.81
		87	Vehicles other /than railway/tramway roll-stock, parts & accessories	0.16
		84	Nuclear reactors, boilers, machinery & mechanical appliance; parts	0.07
		90	Optical, photographic, cinematography, measuring, checking, precision, medical or surgical instruments and apparatus; parts and accessories thereof	0.03
		70	Glass and glassware	0.01
		82	Tool, implement, cutlery, spoon & fork, of base metal, etc	0.01
		22	Beverages, spirits and vinegar	0.01
		28	Inorganic chemicals; compounds of precious metals, radioactive elements, etc	0.01
		25	Salt; sulphur; earth & stone; plastering material; lime & cement	0.00
		96	Miscellaneous manufactured articles	0.00
		71	Natural/cultured pearls, prec stones & metals, coin, etc	0.00
		40	Rubber and articles thereof	0.00
		72	Iron and steel	0.00
		42	Articles of leather; saddlery/harness; travel goods, etc	0.00
		73	Articles of iron and steel	0.00
		68	Art of stone, plaster, cement, asbestos, mica/sim material	0.00
		39	Plastics and articles thereof	0.00
		62	Art of apparel & clothing access, not knitted/crocheted	0.00
		61	Art of apparel & clothing access, knitted or crocheted	0.00
		4 digits		
		4404	Hoopwood; split poles; piles, etc; wooden sticks, etc; chipwood	2.03
		4403	Wood in the rough or roughly squared	0.54
		8517	Electrical apparatus for line telephony or line telegraphy	0.16
		8704	Motor vehicles for the transport of goods	0.09
		8521	Video recording or reproducing apparatus	0.04
		8703	Motor cars and other motor vehicles for the transport of persons	0.03
		9022	Apparatus based on x-rays or on alpha, beta or gamma radiation, etc	0.03
		8430	Earth moving Machinery, nes; pile-drivers/extractors; snow-ploughs	0.02
		8716	Trailers and semi-trailers; other vehicles, not mechanically propelled	0.02
		8542	Electronic integrated circuits and micro assemblies	0.02
		8528	Television receivers (incl. video monitors and video projectors)	0.02
		8518	Microphones; loudspeakers; headphones; electric amplifiers	0.02
		8538	Parts suitable for use with the apparatus of 85.35, 85.36 or 85.37	0.02

Partner State	Country of Destination	Hs Level	Description of Goods	2014
Rwanda	2 digits			
		8435	Presses, crushers, etc, for making wine, cider, fruit juices, etc	0.01
		7001	Cullet and other waste of glass	0.01
		8205	Hand tools, nes; blow lamps; vices, clamps, etc; anvils, etc	0.01
		8536	Electrical apparatus for switching electrical circuits, =<1000v	0.01
		2203	Beer made from malt	0.01
		8507	Electric accumulators (incl. separators thereof)	0.01
		8701	Tractors (excl. Tractors of 87.09)	0.01

Partner State	Country of Destination	Hs Level	Description of Goods	2014
Uganda	Burundi	2 digits		
		72	Iron and steel	11.01
		24	Tobacco and manufactured tobacco substitutes	7.60
		48	Paper & paperboard; art of paper pulp, paper/paperboard	3.84
		73	Articles of iron or steel	3.10
		39	Plastics and articles thereof	2.97
		15	Animal/vegetable fats & oils & their cleavage products, etc	2.04
		30	Pharmaceutical products	1.19
		94	Furniture; bedding, mattress, mattress support, cushion, etc	1.01
		11	Products of the milling industry; malt; starches; inulin; wheat gluten	0.75
		33	Essential oils & resinoids; perfumery, cosmetic/toilet preparations	0.68
		01	Live animals	0.66
		63	Other made up textile articles; sets; worn clothing, etc	0.60
		32	Tanning/dyeing extract; tannins & derivatives; pigments, etc	0.60
		44	Wood and articles of wood; wood charcoal	0.48
		22	Beverages, spirits and vinegar	0.42
		64	Footwear, gaiters and the like; parts of such articles	0.42
		07	Edible vegetables and certain roots and tubers	0.41
		10	Cereals	0.37
		67	Prepared feathers & down; arti flower; articles human hair	0.36
		76	Aluminium and articles thereof	0.33
		4 digits		
		7210	Rolled iron or non-alloy steel, >=600mm wide, clad, plated or coated	7.59
		2403	Other manufactured tobacco and substitutes; homogenized tobacco, etc	5.29
		4820	Registers, account books, etc; albums for samples, of paper, paperboard	3.43
		3923	Articles for the of goods, of plastics; stoppers, etc, of plastics	2.35
		2401	Unmanufactured tobacco; tobacco refuse	2.30
		7306	Other tubes, pipes and hollow profiles of iron or steel, welded, nes	2.18
		7214	Iron/steel bars and rods, forged, etc (incl. twisted), uncoiled	1.42
		1516	Animal or vegetable fats and oils and fractions, hydrogenated, etc	1.25
		3003	Medicaments with >=2 constituents mixed together, not for retail sale	0.76

TABLE 7B: INTRA-EAC DOMESTIC EXPORTS OF MAJOR TWENTY PRODUCTS, 2015 (US\$, MILLION)

Partner State	Country of Destination	Hs Level	Description of Goods	2014
Jganda	Burundi	2 digits		
		1102	Cereal flours, (excl. wheat or meslin)	0.73
		1511	Palm oil and its fractions	0.69
		3304	Beauty, make-up, skin-care (incl. suntan), manicure preparations	0.68
		0102	Live bovine animals	0.64
		9404	Mattress supports; articles of bedding, sprung, stuffed, etc	0.59
		3208	Paints and varnishes based on polymers in a non-aqueous medium	0.54
		7206	Iron and non-alloy steel in ingots or other primary forms, nes	0.54
		94	Furniture; bedding, mattress, mattress support, cushion, etc	1.01
		11	Products of the milling industry; malt; starches; inulin; wheat gluten	0.75
		33	Essential oils & resinoids; perfumery, cosmetic/toilet preparations Domestic Exports of Major Twenty Products, 2015 (US\$, million)	0.68
		7208	Hot-rolled iron or non-alloy steel, >=600mm wide	0.53
		6305	Sacks and bags, used for packing goods	0.48
		9406	Prefabricated buildings	0.42
		4819	Cartons, boxes, etc; box files, etc, of paper, paperboard, etc	0.39
	Kenya	2 digits		
		09	Coffee, tea, mate and spices	69.69
		10	Cereals	61.55
		07	Edible vegetables and certain roots and tubers	47.77
		24	Tobacco and manufactured tobacco substitutes	44.69
		04	Dairy products; birds' eggs; natural honey; edible products nes	30.50
		23	Residues & waste from the food industries; prepared animal fodder	13.23
		12	Oil seed, oleaginous fruits; miscellaneous grain, seed, fruit, etc	12.34
		27	Mineral fuels, oils & product of their distillation, etc	11.06
		48	Paper & paperboard; art of paper pulp, paper/paperboard	10.94
		17	Sugars and sugar confectionery	10.59
		44	Wood and articles of wood; wood charcoal	6.10
		87	Vehicles other than railway/tramway roll-stock, parts & accessories	4.10
		72	Iron and steel	3.55
		33	Essential oils & resinoids; perfumery, cosmetic/toilet preparations	3.52
		15	Animal/vegetable fats & oils & their cleavage products,etc	2.33
		52	Cotton	2.29
		11	Products of the milling industry; malt; starches; inulin; wheat gluten	2.08
		84	Nuclear reactors, boilers, machinery & mechanical appliance; parts	1.87
		85	Electrical machinery equipment parts thereof; sound recorder etc	1.60
		30	Pharmaceutical products	1.46
		4 digits		
		0902	Теа	82.77
		0713	Dried leguminous vegetables, shelled	47.34
		1005	Maize(corn)	28.81
		2401	Unmanufactured tobacco; tobacco refuse	15.33
		0402	Milk and cream, concentrated or sweetened	10.05
		1008	Buckwheat, millet and canary seed and other cereals, nes	4.27
		2716	Electrical energy	4.01

Partner State	Country of Destination	Hs Level	Description of Goods	2014
	Kenya	4 digits		
		1701	Cane or beet sugar and chemically pure sucrose, in solid form	3.83
		4813	Cigarette paper	3.65
		0401	Milk and cream, not concentrated or sweetened	3.40
		2302	Brans, sharps and other residues, derived from working of cereals', etc	3.21
		1202	Ground-nuts, not roasted or otherwise cooked	2.77
		1207	Other oil seeds and oleaginous fruits	2.27
		2306	Oil-cake and other solid residues, of vegetable fats	2.01
		3304	Beauty, make-up, skin-care (incl. Suntan), manicure Preparations	1.97
		2304	Oil-cake and other solid residues, of soya-bean	1.62
		4404	Hoopwood; split poles; piles, etc; wooden sticks, etc; chipwood	1.62
		5203	Cotton, carded or combed	1.37
		1512	Sunflower-seed, safflower or cotton-seed oil and their fractions	1.20
		7216	Angles, shapes and sections of iron or non-alloy steel	1.09
	Rwanda	2 digits		
		25	Salt; sulphur; earth & stone; plastering material; lime & cement	48.42
		15	Animal/vegetable fats & oils & their cleavage products; etc	38.93
		34	Soap, organic surface-active agents, washing preparations, etc	15.59
		10	Cereals	14.61
		72	Iron and steel	14.08
		17	Sugars and sugar confectionery	7.50
		39	Plastics and articles thereof	7.09
		48	Paper & paperboard; art of paper pulp, paper/paperboard	5.68
		73	Articles of iron or steel	5.38
		22	Beverages, spirits and vinegar	5.23
		44	Wood and articles of wood; wood charcoal	4.48
		33	Essential oils & resinoids; perfumery, cosmetic/toilet preparations	4.35
		03	Fish & crustacean, mollusc & other aquatic invertebrate	4.12
		12	Oil seed, oleaginous fruits; miscellaneous grain, seed, fruit etc	3.97
		84	Nuclear reactors, boilers, machinery & mechanical appliance; parts	3.22
		07	Edible vegetables and certain roots and tubers	3.09
		32	Tanning/dyeing extract; tannins & derivatives; pigments, etc	2.95
		76	Aluminium and articles thereof	2.10
		11	Products of the milling industry; malt; starches; inulin; wheat gluten	1.83
		85	Electrical machinery equipment parts thereof; sound recorder, etc	1.75
		4 digits		
		2523	Portland cement, aluminous cement, persulphate cement, etc	48.28
		1516	Animal or vegetable fats and oils and fractions, hydrogenated, etc	32.19
		3401	Soap; organic surface-active products in bars, etc; paper with soap,etc	12.41
		1005	Maize(corn)	10.35
		1701	Cane or beet sugar and chemically pure sucrose, in solid form	7.28
		7214	Iron/steel bars and rods, forged, etc (incl. twisted), uncoiled	5.78
		4819	Cartons, boxes, etc; box files, etc, of paper, paperboard, etc	4.27
		7306	Other tubes, pipes and hollow profiles of iron or steel, welded, nes	3.76
		7210	Rolled iron or non-alloy steel, >=600mm wide, clad, plated or coated	3.70
		1511	Palm oil and its fractions	3.61

TABLE 7B: INTRA-EAC DOMESTIC EXPORTS OF MAJOR TWENTY PRODUCTS, 2015 (US\$, MILLION)

Partner State	Country of Destination	Hs Level	Description of Goods	2014
	Rwanda	4 digits		
		1511	Palm oil and its fractions	3.61
		1202	Ground-nuts, not roasted or otherwise cooked	3.38
		4403	Wood in the rough or roughly squared	3.24
		3402	Non-soap surface-active agents; washing preparations, nes	3.18
		3923	Articles for the of goods, of plastics; stoppers, etc, of plastics	3.18
		1007	Grain sorghum	2.93
		0304	Fish fillets and other fish meat, fresh, chilled or frozen	2.69
		3208	Paints and varnishes based on polymers in a non-aqueous medium	2.69
		3304	Beauty, make-up, skin-care (incl. suntan), manicure preparations	2.57
		7217	Wire of iron or non-alloy steel	2.34
		2208	Undenatured ethyl alcohol of an alcoholic strength <80%; spirits, etc	2.20
	Tanzania	2 digits		
		72	Iron and steel	16.87
		24	Tobacco and manufactured tobacco substitutes	10.08
		27	Mineral fuels, oils & product of their distillation, etc	5.74
		44	Wood and articles of wood; wood charcoal	3.17
		48	Paper & paperboard; art of paper pulp, paper/paperboard	1.89
		22	Beverages, spirits and vinegar	1.64
		30	Pharmaceutical products	1.63
		34	Soap, organic surface-active agents, washing preparations, etc	1.41
		73	Articles of iron or steel	1.37
		12	Oil seed, oleaginous fruits; miscellaneous grain, seed, fruit, etc	1.34
		33	Essential oils & resinoids; perfumery, cosmetic/toilet preparations	1.06
		10	Cereals	0.88
		04	Dairy products; birds' eggs; natural honey; edible products nes	0.56
		96	Miscellaneous manufactured articles	0.52
		85	Electrical machinery equipment parts thereof; sound recorder , etc	0.31
		15	Animal/vegetable fats & oils & their cleavage products, etc	0.27
		39	Plastics and articles thereof	0.12
		11	Products of the milling industry; malt; starches; inulin; wheat gluten	0.08
		07	Edible vegetables and certain roots and tubers	0.07
		23	Residues & waste from the food industries; prepared animal fodder	0.06
		4 digits		
		7210	Rolled iron or non-alloy steel, >=600mm wide, clad, plated or coated	16.22
		2401	Unmanufactured tobacco; tobacco refuse	9.80
		2716	Electrical energy	5.58
		4403	Wood in the rough or roughly squared	3.16
		4821	Paper or paperboard labels of all kinds, whether or not printed	1.78
		3004	Medicaments of mixed or unmixed products, for retail sale	1.63
		2201	Waters, (incl. mineral waters and aerated waters); ice and snow	1.46
		3401	Soap; organic surface-active products in bars, etc; paper with soap,etc	1.34
		3304	Beauty, make-up, skin-care (incl. suntan), manicure. preparations	0.90
		1005	Maize(corn)	0.88
		7317	Nails, tacks, drawing pins, corrugated nails Of iron or steel	0.74

Partner State	Country of Destination	Hs Level	Description of Goods	2014
	Kenya	4 digits		
		9619	Sanitary towels (pads) and tampons, napkins and napkin liners for babies and similara	0.52
		1207	Other oil seeds and oleaginous fruits	0.47
		1211	Plants and parts of plants, of a kind used in perfumery, pharmacyetc	0.43
		7306	Other tubes, pipes and hollow profiles of iron or steel, welded, nes	0.38
		7208	Hot-rolled iron or non-alloy steel, >=600mm wide	0.36
		1209	Seeds, fruits and spores, of a kind used for sowing	0.34
		7206		0.29
		2403	Other manufactured tobacco and substitutes; homogenized tobacco, etc	0.28
		0401	Milk and cream, not concentrated or sweetened	0.27
Kenya	Uganda	2 digits		
		25	Salt; sulphur; earths and stone; plastering material	92.54
		72	Iron and steel.	54.85
		22	Beverages, spirits and vinegar.	47.48
		39	Plastics and articles thereof.	46.14
		27	Mineral fuels, mineral oils and products of their distillation	40.43
		30	Pharmaceutical products.	32.59
		87	Vehicles other than railway or tramway rolling-stock	22.18
		34	Soap, organic surface-active agents, washing preparations	21.97
		17	Sugars and sugar confectionery.	18.28
		48	Paper and paperboard; articles of paper pulp, of paper or of paperboard	16.49
		28	Inorganic chemicals; organic or inorganic compound	16.22
		21	Miscellaneous edible preparations.	15.77
		73	Articles of iron or steel.	13.88
		15	Animal or vegetable fats and oils and their cleavage products;	12.56
		49	Printed books, newspapers, pictures and other products	10.64
		31	Fertilisers.	10.35
		38	Miscellaneous chemical products.	10.30
		64	Footwear, gaiters and the like; parts of such articles	9.38
		24	Tobacco and manufactured tobacco substitutes.	9.06
		32	Tanning or dyeing extracts; tannins and their derivatives; dyes, pigments and other colouring matter; paints and varnishes; putty and other mastics; inks	8.05
		4 digits		
		2523	Portland cement, aluminous cement, persulphate cement	56.66
		2710	Petroleum oils and oils obtained from bituminous minerals, other than crude; preparation	38.78
		7210	Rolled iron or non-alloy steel, >=600mm wide, clad	37.78
		2501	Salt/pure sodium chloride whether or not containing anti-caking agents, seawater	30.49
		3004	Medicaments of mixed or unmixed products, for retail sale	29.88
		3923	Articles for conveyance or packing of goods, of plastics	25.08
		2203	Beer made from malt	17.68
		1704	Sugar confectionery (incl. white chocolate), not containing cocoa	17.55
		2207	Ethyl alcohol, undenatured of >=80% alcohol, denatured	15.38
		3402	Non-soap surface-active agents; washing preparations	11.10
		8716	Trailers and semi-trailers; other vehicles, not ma not mechanically propelled	9.59
		1517	Margarine; edible preparations of animal or vegetable fats or oils, nes	9.16

TABLE 7B: INTRA-EAC DOMESTIC EXPORTS OF MAJOR TWENTY PRODUCTS, 2015 (US\$, MILLION)

artner State	Country of Destination	Hs Level	Description of Goods	2014
Kenya	Uganda	4 digits		
		2402	Cigars, cigarillos, cigarettes, etc, of tobacco or of tobacco substitutes	9.06
		2202	Waters (incl. mineral and aerated), with added sugar	9.01
		8702	Public-transport type passenger motor vehicles	8.52
		3105	Mineral or chemical fertilizers, nes; other fertiliser	8.31
		2103	Sauces and sauce preparations; mixed condiments	8.13
		3401	Soap; organic surface-active products in bars, etc	8.08
		3808	Insecticides, rodenticides and similar products	8.01
		7204	Ferrous waste and scrap; remelting scrap ingots of	7.34
	Tanzania	2 digits		
		30	Pharmaceutical products.	23.69
		39	Plastics and articles thereof.	19.46
		34	Soap, organic surface-active agents, washing preparations	16.65
		84	Nuclear reactors, boilers, machinery and mechanical appliances	16.45
		17	Sugars and sugar confectionery.	15.48
		85	Electrical machinery and equipment and parts thereof	15.05
		25	Salt; sulphur; earths and stone; plastering material	14.04
		87	Vehicles other than railway or tramway rolling-stock	13.23
		76	Aluminium and articles thereof.	11.51
		15	Animal or vegetable fats and oils and their cleavage products;	9.51
		28	Inorganic chemicals; organic or inorganic compound	8.55
		73	Articles of iron or steel.	7.78
		48	Paper and paperboard; articles of paper pulp, of paper or of paperboard	7.44
		83	Miscellaneous articles of base metal.	7.06
		63	Other made up textile articles; sets; worn clothing	5.67
		64	Footwear, gaiters and the like; parts of such articles	5.24
		32	Tanning or dyeing extracts; tannins and their derivatives	5.19
		02	Meat and edible meat offal.	5.17
		94	Furniture; bedding, mattresses, mattress supports, cushion, etc	5.03
		27	Mineral fuels, mineral oils and products of their distillation	4.69
		4 digits		20.00
		3004	Medicaments of mixed or unmixed products, for retail sale	23.20
		1704	Sugar confectionery (incl. white chocolate), not containing cocoa	15.15
		3923	Articles for conveyance or packing of goods, of plastics	13.46
		3401	Soap; organic surface-active products in bars, etc	10.18
		7615 8507	Table, kitchen, household and sanitary articles Electric accumulators (incl. separators thereof)	9.26
			Salt/pure sodium chloride whether or not containing anti-caking agents, seawater	
		2501 4821	Paper or paperboard labels of all kinds, whether or not printed	8.90 1.78
		3004	Medicaments of mixed or unmixed products, for retail sale	1.78
		2201	Waters, (incl. mineral waters and aerated waters); ice and snow	1.46
		3401	Soap; organic surface-active products in bars, etc; paper with soap,etc	1.46
		3304	Beauty, make-up, skin-care (incl. suntan), manicure. preparations	0.90
		1005	Maize(corn)	0.90
	I	TOOD	IVIAIZE(COTT)	U.68

TABLE 7B: INTRA-EAC DOMESTIC EXPORTS OF MAJOR TWENTY PRODUCTS, 2015 (US\$, MILLION)

Partner State	Country of Destination	Hs Level	Description of Goods	2014
	Tanzania	4 digits		
		8309	Stoppers, caps and lids, capsules for bottles	6.59
		3402	Non-soap surface-active agents; washing preparations	5.49
		4819	Cartons, boxes, etc; box files, etc, of paper, paperboard, cellulose	5.16
		2523	Portland cement, aluminous cement, persulphate cement	5.00
		1517	Margarine; edible preparations of animal or vegetable fats or oils, nes	4.91
		1511	Palm oil and its fractions whether or not refined	4.06
		2710	Petroleum oils and oils obtained from bituminous minerals, other than crude; preparation	3.96
		8455	Metal-rolling mills and rolls thereof	3.96
		3209	Paints and varnishes, in an aqueous medium	3.95
		8716	Trailers and semi-trailers; other vehicles not mechanically propelled	3.83
		2836	Carbonates; peroxocarbonates; commercial ammonium	3.60
		8430	Earth moving Machinery, nes; pile-drivers/extrac	3.48
		8431	Parts suitable for use with the machinery of 84.25	3.43
	Rwanda	2 digits		
		30	Pharmaceutical products.	14.78
		15	Animal or vegetable fats and oils and their cleavage products;	12.04
		25	Salt; sulphur; earths and stone; plastering material	11.93
		39	Plastics and articles thereof.	11.41
		72	Iron and steel.	9.02
		64	Footwear, gaiters and the like; parts of such articles	8.79
		48	Paper and paperboard; articles of paper pulp, of paper or of paperboard	8.60
		17	Sugars and sugar confectionery.	5.77
		22	Beverages, spirits and vinegar.	5.35
		73	Articles of iron or steel.	5.20
		85	Electrical machinery and equipment and parts there	4.97
		32	Tanning or dyeing extracts; tannins and their derivatives; dyes, pigments and other colouring matter; paints and varnishes; putty and other mastics; inks	4.60
		76	Aluminium and articles thereof.	3.11
		34	Soap, organic surface-active agents, washing preparations	3.10
		27	Mineral fuels, mineral oils and products of their distillation	3.10
		24	Tobacco and manufactured tobacco substitutes.	3.03
		83	Miscellaneous articles of base metal.	2.80
		31	Fertilisers.	2.58
		63	Other made up textile articles; sets; worn clothing	2.45
		84	Nuclear reactors, boilers, machinery and mechanical appliances	2.33
		4 digits		
		3004	Medicaments of mixed or unmixed products, for retail sale	14.13
		1511	Palm oil and its fractions whether or not refined	10.04
		2501	Salt/pure sodium chloride whether or not containing anti-caking agents, etc	6.55
		6402	Other footwear with outer soles and uppers of rubber	6.50
		1704	Sugar confectionery (incl. white chocolate)	5.65
		4819	Cartons, boxes, etc; box files, etc, of paper, paperboard, cellulose	5.23
		2523	Portland cement, aluminous cement, persulphate cement	4.68
		7210	Rolled iron or non-alloy steel, >=600mm wide, clad	4.39

 TABLE 7B:
 INTRA-EAC DOMESTIC EXPORTS OF MAJOR TWENTY PRODUCTS, 2015 (US\$, MILLION)

Uganda			
•	4 digits		
	3923	Articles for conveyance or packing of goods, of plastics	2.97
	3924	Tableware, kitchenware and toilet articles, of plastics	2.77
	2710	Petroleum oils and oils obtained from bituminous minerals, other than crude; preparation	2.67
	8309	Stoppers, caps and lids, capsules for bottles	2.62
	3209		2.37
	2207		2.17
			2.17
			2.14
			2.04
			1.92
		Table, kitchen, household and sanitary articles	1.91
Burundi			
			12.18
			5.57
			3.66
			2.75
			2.67
			1.91
			1.83
	_		1.53
			1.50
			1.40
			1.38
			1.29
			1.28
			1.06
			0.74
			0.72
			0.72
			0.66
			0.58
		Printed books, newspapers, pictures and other products	0.56
	_	Articles for conveyance or nacking of goods of plastics	10.10
			3.42
			3.42
			2.67
			1.91
			1.83
			1.59
			1.46
			1.28
			1.07
	9608	Ball-point, felt tippedpens and pencils and art	1.03
	Burundi	8309 3209 2207 4820 3917 3105 7214 7615	8309 Stoppers, caps and lids, capsules for bottles 3209 Paints and varnishes, in an aqueous medium 2207 Ethyl alcohol, undenatured of >=80% alcohol, denatured 4820 Registers, account books, etc; albums for samples, of paper, paperboard 3917 Tubes, pipes and hoses, and fittings thereof 3105 Mineral or chemical fertilizers, nes; other fertilisers 7214 Iron/steel bars and rods, forged, etc (incl. twisted), uncolled 7615 Table, kitchen, household and sanitary articles 8urundi 2 digits 39 Plastics and articles thereof. 712 Iron and steel. 73 Articles of iron or steel. 48 Paper and paperboard; articles of paper pulp, of paper or of paperboard 17 Sugars and sugar confectionery. 34 Soap, organic surface-active agents, washing preparations 83 Miscellaneous articles of base metal. 64 Footwear, gaiters and the like; parts of such articles 84 Nuclear reactors, boilers, machinery and mechanical appliances 15 Animal or vegetable fats and oils and their cleavage products; 32 Tanning or dyeing extracts; tannins and their derivatives 30 Pharmaceutical products. 24 Tobacco and manufactured troles. 27 Mineral fuels, mineral oils and products of their distillation 28 Inorganic chemicals; organic or inorganic compound 33 Essential oils and resinoids; perfumery, cosmetic 4 digits 4 digits 4 ages Articles for conveyance or packing of goods, of plastics 7700 Other tubes, pipes and hollow profiles of iron 7210 Rolled iron or non-alloy steel, >=600mm wide, clad 1704 Sugar confectionery (incl. White chocolate), not containing cocoa 8820 Registers, account books, etc; albums for samples, of paper, paperboard 3402 Other footwear with outer soles and uppers of rubber 2402 Cigars, cigarillos, cigarettes, etc, of tobacco or of tobacco substitutes

TABLE 7B: INTRA-EAC DOMESTIC EXPORTS OF MAJOR TWENTY PRODUCTS, 2015 (US\$, MILLION)

Partner State	Country of Destination	Hs Level	Description of Goods	2014
	Tanzania	4 digits		
		3209	Paints and varnishes, in an aqueous medium	0.92
		8438	Machinery, nes, for the industrial preparation of	0.90
		7208	Hot-rolled iron or non-alloy steel, >=600mm wide	0.86
		3004	Medicaments of mixed or unmixed products, for retail sale	0.82
		7214	Iron/steel bars and rods, forged, etc (incl. twisted), uncoiled	0.73
		4819	Cartons, boxes, etc; box files, etc, of paper, paperboard, cellulose	0.66
		3924	Tableware, kitchenware and toilet articles, of plastics	0.55
		3917	Tubes, pipes and hoses, and fittings thereof	0.54
		2839	Silicates; commercial alkali metal silicates	0.51
Rwanda	Kenya	2 digits		
		09	Coffee, tea, mate and spices	69.24
		23	Residues and waste from the food industries; prepared animal fodder	3.64
		41	Raw hides and skins (other than furskins) and leather	3.55
		07	Edible vegetables and certain roots and tubers	1.93
		88	Aircraft, spacecraft, and parts thereof	0.44
		12	Oil seeds and oleaginous fruits; miscellaneous grains, seeds and fruit; industrial or medicinal plants; straw and fodder	0.25
		85	Electrical machinery and equipment and parts thereof; sound recorders and reproducers, television image and sound recorders and reproducers, and parts and accessories of such articles	0.16
		26	Ores, slag and ash	0.14
		84	Nuclear reactors, boilers, machinery and mechanical appliances; parts thereof	0.14
		73	Articles of iron or steel	0.12
		87	Vehicles other than railway or tramway rollingstock, and parts and accessories thereof	0.11
		44	Wood and articles of wood; wood charcoal	0.09
		39	Plastics and articles thereof	0.06
		90	Optical, photographic, cinematographic, measuring, checking, precision, medical or surgical instruments and apparatus; parts and accessories thereof	0.05
		63	Other made up textile articles; sets; worn clothing and worn textile articles; rags	0.04
		61	Articles of apparel and clothing accessories, knitted or crocheted	0.04
		25	Salt; sulphur; earths and stone; plastering materials, lime and cement	0.04
		20	Preparations of vegetables, fruit, nuts or other parts of plants	0.04
		08	Edible fruit and nuts; peel of citrus fruit or melons	0.03
		96	Miscellaneous manufactured articles	0.03
		4 digits		
		0902	Tea, whether or not flavoured.	67.51
		2304	Oil-cake and other solid residues, whether or not ground or in the form of pellets, etc	2.09
		0713	Dried leguminous vegetables, shelled, whether or not skinned or split.	1.88
		0901	Coffee, whether or not roasted or decaffeinated; coffee husks and skins; coffee substitutes containing coffee	1.73
		4101	Raw hides and skins of bovine (including buffalo) or equine animals (fresh, or salted)	1.62
		2302	Bran, sharps and other residues, whether or not in the form of pellets	1.55
		4102	Raw skins of sheep or lambs (fresh, or salted, dried, limed, pickled or otherwise preserved)	1.03
		4103	Other raw hides and skins (fresh, or salted, dried, limed, pickled or otherwise preserved)	0.91
		8803	Parts of goods of heading 88.01 or 88.02.	0.44

 TABLE 7B:
 INTRA-EAC DOMESTIC EXPORTS OF MAJOR TWENTY PRODUCTS, 2015 (US\$, MILLION)

Partner State	Country of Destination	Hs Level	Description of Goods	2014
Rwanda	Kenya	4 digits		
		1208	Flours and meals of oil seeds or oleaginous fruits, other than those of mustard.	0.23
		2601	Iron ores and concentrates, including roasted iron pyrites.	0.14
		8704	Motor vehicles for the transport of goods.	0.10
		7308	Structures (excluding prefabricated buildings of heading 94.06) and parts of structures	0.10
		4415	Packing cases, boxes, crates, drums and similar packings, of wood; cable-drums of wood;	0.09
		8538	Parts suitable for use solely or principally with the apparatus of heading 85.35, 85.36	0.06
		3923	Articles for the conveyance or packing of goods, of plastics; stoppers, lids, caps	0.05
		0708	Leguminous vegetables, shelled or unshelled, fresh or chilled.	0.05
		6309	Worn clothing and other worn articles.	
		6105	Men's or boys' shirts, knitted or crocheted.	0.04
			, .	0.04
		8480	Moulding boxes for metal foundry; mould bases; moulding patterns; moulds for metal	0.04
	Tanzania	2 digits 85	Electrical machinery and equipment and parts thereof; sound recorders and reproducers, television image and sound recorders and reproducers, and parts and	0.76
		12	accessories of such articles Oil seeds and oleaginous fruits; miscellaneous grains, seeds and fruit; industrial or	0.44
			medicinal plants; straw and fodder	
		84	Nuclear reactors, boilers, machinery and mechanical appliances; parts thereof	0.32
		10	Cereals	0.19
		70	Ceramic products	0.15
		44	Wood and articles of wood; wood charcoal	0.07
		96	Miscellaneous manufactured articles	0.02
		63	Other made up textile articles; sets; worn clothing and worn textile articles; rags	0.02
		48	Paper and paperboard; articles of paper pulp, of paper or of paperboard	0.01
		07	Edible vegetables and certain roots and tubers	0.01
		73	Articles of iron or steel	0.01
		94	Furniture; bedding, mattresses, mattress supports, cushions and similar stuffed furnishings; lamps and lighting fittings, not elsewhere specified or included; illuminated signs, illuminated name-plates and the like	0.00
		87	Vehicles other than railway or tramway rollingstock, and parts and accessories thereof	0.00
		39	Plastics and articles thereof	0.00
		62	Articles of apparel and clothing accessories, not knitted or crocheted	0.00
		22	Beverages, spirits and vinegar	0.00
		01	Live animals	0.00
		72	Iron and steel	0.00
		64	Footwear, gaiters and the like; parts of such articles	0.00
		49	Printed books, newspapers, pictures and other products of the printing industry; manuscripts, typescripts and plans	0.00
		4 digits		
		8517	Electrical apparatus for line telephony or line telegraphy, including line telephone set	0.74
		1208	Flours and meals of oil seeds or oleaginous fruits, other than those of mustard.	0.43
		8414	Air or vacuum pumps, air or other gas compressors and fans; ventilating or recycling hoods with a fan	0.24
		1005	Maize (corn).	0.19
		7020	Other articles of glass.	0.10

Partner State	Country of Destination	Hs Level	Description of Goods	2014
	Tanzania	4 digits		
		4409	Wood (including strips and friezes for parquet flooring, not assembled)	0.07
		7001	Cullet and other waste and scrap of glass; glass in the mass.	0.05
		8430	Other moving, grading, levelling, scraping, excavating, tamping, compacting, extracting	0.03
		9605	Travel sets for personal toilet, sewing or shoe or clothes cleaning.	0.02
		8471	Automatic data processing machines and units thereof; magnetic or optical readers, machines and units thereof	0.02
		6309	Worn clothing and other worn articles.	0.02
		8525	Transmission apparatus for radio-telephony, radio-telegraphy, radio-broadcasting or telegraphy	0.01
		8459	Machine-tools (including way-type unit head machines) for drilling, boring, milling, etc	0.01
		4817	Envelopes, letter cards, plain postcards and correspondence cards, of paper or paperboard	0.01
		1201	Soya beans, whether or not broken.	0.01
		8431	Parts suitable for use solely or principally with the machinery of headings 84.25 to 84.	0.01
		0701	Potatoes, fresh or chilled.	0.01
		7323	Table, kitchen or other household articles and parts thereof, of iron or steel; iron or	0.00
		8443	Printing machinery used for printing by means of the printing type, blocks, plates, etc	0.00
		9403	Other furniture and parts thereof.	0.00
	Uganda	2 digits		
		41	Raw hides and skins (other than furskins) and leather	3.35
		07	Edible vegetables and certain roots and tubers	2.36
		09	Coffee, tea, mate and spices	0.82
		33	Essential oils and resinoids; perfumery, cosmetic or toilet preparations	0.63
		52	Cotton	0.27
		72	Iron and steel	0.27
		84	Nuclear reactors, boilers, machinery and mechanical appliances; parts thereof	0.23
		26	Ores, slag and ash	0.15
		87	Vehicles other than railway or tramway rollingstock, and parts and accessories thereof	0.14
		90	Optical, photographic, cinematographic, measuring, checking, precision, medical or surgical instruments and apparatus; parts and accessories thereof	0.14
		39	Plastics and articles thereof	0.14
		85	Electrical machinery and equipment and parts thereof; sound recorders and reproducers, television image and sound recorders and reproducers, and parts and accessories of such articles	0.12
		23	Residues and waste from the food industries; prepared animal fodder	0.08
		73	Articles of iron or steel	0.06
		63	Other made up textile articles; sets; worn clothing and worn textile articles; rags	0.06
		25	Salt; sulphur; earths and stone; plastering materials, lime and cement	0.05
		20	Preparations of vegetables, fruit, nuts or other parts of plants	0.04
		69	Ceramic products	0.04
		22	Beverages, spirits and vinegar	0.04
		04	Dairy produce; birds' eggs; natural honey; edible products of animal origin, not elsewhere specified or included	0.02
		4 digits		
		4101	Raw hides and skins of bovine (including buffalo) or equine animals (fresh, or salted)	2.40
		0708	Leguminous vegetables, shelled or unshelled, fresh or chilled.	2.02

 TABLE 7B:
 INTRA-EAC DOMESTIC EXPORTS OF MAJOR TWENTY PRODUCTS, 2015 (US\$, MILLION)

Partner Country of State Destination		Hs Level	Description of Goods	2014
	Uganda	4 digits		
		3304	Beauty or make-up preparations and preparations for the care of the skin (other than medicinal)	0.51
		0713	Dried leguminous vegetables, shelled, whether or not skinned or split.	0.28
		7204	Ferrous waste and scrap; remelting scrap ingots of iron or steel.	0.27
		5208	Woven fabrics of cotton, containing 85 % or more by weight of cotton	0.21
		4102	Raw skins of sheep or lambs (fresh, or salted, dried, limed, pickled or otherwise preserved	0.15
		2611	Tungsten ores and concentrates.	0.15
		8705	Special purpose motor vehicles, other than those principally designed for the transport of persons	0.10
		8429	8429 Self-propelled bulldozers, angle dozers, graders, levellers, scrapers, mechanical shovels	
		3306	Preparations for oral or dental hygiene, including denture fixative pastes and powders;	0.09
		9018	Instruments and appliances used in medical, surgical, dental or veterinary sciences	0.09
		8541	Diodes, transistors and similar semiconductor devices; photosensitive semiconductor	0.08
		3915	Waste, parings and scrap, of plastics.	0.08
		7308	Structures (excluding prefabricated buildings of heading 94.06) and parts of structures	0.06
		5202	Cotton waste (including yarn waste and garneted stock).	0.06
		6309	Worn clothing and other worn articles.	0.06
		3926	Other articles of plastics and articles of other materials of headings 39.01 to 39.14.	0.05
	Burundi	2 digits		
		07	Edible vegetables and certain roots and tubers	1.41
		85	Electrical machinery and equipment and parts thereof; sound recorders and reproducers, television image and sound recorders and reproducers, and parts and accessories of such articles	0.72
		84	Nuclear reactors, boilers, machinery and mechanical appliances; parts thereof	0.57
		22	Beverages, spirits and vinegar	0.54
		10	Cereals	0.50
		94	Furniture; bedding, mattresses, mattress supports, cushions and similar stuffed furnishings; lamps and lighting fittings, not elsewhere specified or included; illuminated signs, illuminated name-plates and the like	0.49
		87	Vehicles other than railway or tramway rollingstock, and parts and accessories thereof	0.38
		72	Iron and steel	0.32
		70	Ceramic products	0.31
		21	Miscellaneous edible preparations	0.28
		39	Plastics and articles thereof	0.13
		33	Essential oils and resinoids; perfumery, cosmetic or toilet preparations	0.12
		44	Wood and articles of wood; wood charcoal	0.10
		27	Mineral fuels, mineral oils and products of their distillation; bituminous substances; mineral waxes	0.08
		73	Articles of iron or steel	0.08
		41	Raw hides and skins (other than furskins) and leather	0.06
		38	Miscellaneous chemical products	0.05
		1		0.05
		25	Salt; sulphur; earths and stone; plastering materials, lime and cement	0.03
		25 69	Ceramic products	0.04

TABLE 7B: INTRA-EAC DOMESTIC EXPORTS OF MAJOR TWENTY PRODUCTS, 2015 (US\$, MILLION)

Partner Country of State Destination		Hs Level	Description of Goods	2014
	Burundi	4 digits		
		0701	Potatoes, fresh or chilled.	0.73
		0713	Dried leguminous vegetables, shelled, whether or not skinned or split.	0.63
		2203	Beer made from malt.	0.54
		1005	Maize (corn).	0.50
		9404	Mattress supports; articles of bedding and similar furnishing (for example, mattresses,	0.42
		8529	Parts suitable for use solely or principally with the apparatus of headings 85.25 to 85.	0.41
		8701	Tractors (other than tractors of heading 87.09).	0.34
		7010	Carboys, bottles, flasks, jars, pots, phials, ampoules and other containers, of glass	0.31
		2106	Food preparations not elsewhere specified or included.	0.24
		7214	Other bars and rods of iron or non-alloy steel, not further worked than forged, hot-roll	0.18
		8535	Electrical apparatus for switching or protecting electrical circuits	0.17
		8429	Self-propelled bulldozers, angle dozers, graders, levellers, scrapers, mechanical shovels	0.16
		7228	Other bars and rods of other alloy steel; angles, shapes and sections, of other alloy steel	0.08
		2711	Petroleum gases and other gaseous hydrocarbons.	0.08
		8413	Pumps for liquids, whether or not fitted with a measuring device; liquid elevators.	0.08
		4415	Packing cases, boxes, crates, drums and similar packings, of wood; cable-drums of wood;	0.08
		9403	Other furniture and parts thereof.	0.06
		3304	Beauty or make-up preparations and preparations for the care of the skin (other than medicinal)	0.06
		8525	Transmission apparatus for radio-telephony, radio-telegraphy, radio-broadcasting or	0.06
			telegraphy	
		4101		0.06
anzania	Kenya		telegraphy Raw hides and skins of bovine (including buffalo) or equine animals (fresh, or salted)	
- anzania	Kenya	4101 2 digits 85		
anzania	Kenya	2 digits	Raw hides and skins of bovine (including buffalo) or equine animals (fresh, or salted)	0.06
- anzania	Kenya	2 digits 85	Raw hides and skins of bovine (including buffalo) or equine animals (fresh, or salted) Electrical machinery equipment parts thereof; sound recorder, etc Wadding, felt & nonwoven; yarns; twine, cordage, etc	0.06
- anzania	Kenya	2 digits 85 56	Raw hides and skins of bovine (including buffalo) or equine animals (fresh, or salted) Electrical machinery equipment parts thereof; sound recorder, etc Wadding, felt & nonwoven; yarns; twine, cordage, etc Coffee, tea, mate and spices	0.06 413.83 198.53
ānzania	Kenya	2 digits 85 56 09	Raw hides and skins of bovine (including buffalo) or equine animals (fresh, or salted) Electrical machinery equipment parts thereof; sound recorder, etc Wadding, felt & nonwoven; yarns; twine, cordage, etc Coffee, tea, mate and spices Edible vegetables and certain roots and tubers	0.06 413.83 198.53 49.10
anzania	Kenya	2 digits 85 56 09 07	Raw hides and skins of bovine (including buffalo) or equine animals (fresh, or salted) Electrical machinery equipment parts thereof; sound recorder, etc Wadding, felt & nonwoven; yarns; twine, cordage, etc Coffee, tea, mate and spices Edible vegetables and certain roots and tubers Paper & paperboard; art of paper pulp, paper/paperboard	0.06 413.83 198.53 49.10 38.15
- anzania	Kenya	2 digits 85 56 09 07 48 44	Raw hides and skins of bovine (including buffalo) or equine animals (fresh, or salted) Electrical machinery equipment parts thereof; sound recorder, etc Wadding, felt & nonwoven; yarns; twine, cordage, etc Coffee, tea, mate and spices Edible vegetables and certain roots and tubers Paper & paperboard; art of paper pulp, paper/paperboard Wood and articles of wood; wood charcoal	0.06 413.83 198.53 49.10 38.15 30.48 27.39
anzania	Kenya	2 digits 85 56 09 07 48	Raw hides and skins of bovine (including buffalo) or equine animals (fresh, or salted) Electrical machinery equipment parts thereof; sound recorder, etc Wadding, felt & nonwoven; yarns; twine, cordage, etc Coffee, tea, mate and spices Edible vegetables and certain roots and tubers Paper & paperboard; art of paper pulp, paper/paperboard Wood and articles of wood; wood charcoal Edible fruit and nuts; peel of citrus fruit or melons	0.06 413.83 198.53 49.10 38.15 30.48
- anzania	Kenya	2 digits 85 56 09 07 48 44 08 23	Raw hides and skins of bovine (including buffalo) or equine animals (fresh, or salted) Electrical machinery equipment parts thereof; sound recorder, etc Wadding, felt & nonwoven; yarns; twine, cordage, etc Coffee, tea, mate and spices Edible vegetables and certain roots and tubers Paper & paperboard; art of paper pulp, paper/paperboard Wood and articles of wood; wood charcoal Edible fruit and nuts; peel of citrus fruit or melons Residues & waste from the food industries; prepared animal fodder	0.06 413.83 198.53 49.10 38.15 30.48 27.39 26.16 25.87
anzania	Kenya	2 digits 85 56 09 07 48 44 08 23 63	Raw hides and skins of bovine (including buffalo) or equine animals (fresh, or salted) Electrical machinery equipment parts thereof; sound recorder, etc Wadding, felt & nonwoven; yarns; twine, cordage, etc Coffee, tea, mate and spices Edible vegetables and certain roots and tubers Paper & paperboard; art of paper pulp, paper/paperboard Wood and articles of wood; wood charcoal Edible fruit and nuts; peel of citrus fruit or melons Residues & waste from the food industries; prepared animal fodder Other made up textile articles; sets; worn clothing, etc	0.06 413.83 198.53 49.10 38.15 30.48 27.39 26.16 25.87 22.96
anzania	Kenya	2 digits 85 56 09 07 48 44 08 23 63 53	Raw hides and skins of bovine (including buffalo) or equine animals (fresh, or salted) Electrical machinery equipment parts thereof; sound recorder, etc Wadding, felt & nonwoven; yarns; twine, cordage, etc Coffee, tea, mate and spices Edible vegetables and certain roots and tubers Paper & paperboard; art of paper pulp, paper/paperboard Wood and articles of wood; wood charcoal Edible fruit and nuts; peel of citrus fruit or melons Residues & waste from the food industries; prepared animal fodder Other made up textile articles; sets; worn clothing, etc Other vegetable textile fibres; paper yarn & woven fabrics	0.06 413.83 198.53 49.10 38.15 30.48 27.39 26.16 25.87 22.96 18.85
anzania	Kenya	2 digits 85 56 09 07 48 44 08 23 63 53 27	Raw hides and skins of bovine (including buffalo) or equine animals (fresh, or salted) Electrical machinery equipment parts thereof; sound recorder, etc Wadding, felt & nonwoven; yarns; twine, cordage, etc Coffee, tea, mate and spices Edible vegetables and certain roots and tubers Paper & paperboard; art of paper pulp, paper/paperboard Wood and articles of wood; wood charcoal Edible fruit and nuts; peel of citrus fruit or melons Residues & waste from the food industries; prepared animal fodder Other made up textile articles; sets; worn clothing, etc Other vegetable textile fibres; paper yarn & woven fabrics Mineral fuels, oils & product of their distillation; etc	0.06 413.83 198.53 49.10 38.15 30.48 27.39 26.16 25.87 22.96 18.85 10.75
anzania	Kenya	2 digits 85 56 09 07 48 44 08 23 63 53 27	Raw hides and skins of bovine (including buffalo) or equine animals (fresh, or salted) Electrical machinery equipment parts thereof; sound recorder, etc Wadding, felt & nonwoven; yarns; twine, cordage, etc Coffee, tea, mate and spices Edible vegetables and certain roots and tubers Paper & paperboard; art of paper pulp, paper/paperboard Wood and articles of wood; wood charcoal Edible fruit and nuts; peel of citrus fruit or melons Residues & waste from the food industries; prepared animal fodder Other made up textile articles; sets; worn clothing, etc Other vegetable textile fibres; paper yarn & woven fabrics Mineral fuels, oils & product of their distillation; etc Cereals	0.06 413.83 198.53 49.10 38.15 30.48 27.39 26.16 25.87 22.96 18.85 10.75 8.32
anzania	Kenya	2 digits 85 56 09 07 48 44 08 23 63 53 27 10 01	Raw hides and skins of bovine (including buffalo) or equine animals (fresh, or salted) Electrical machinery equipment parts thereof; sound recorder, etc Wadding, felt & nonwoven; yarns; twine, cordage, etc Coffee, tea, mate and spices Edible vegetables and certain roots and tubers Paper & paperboard; art of paper pulp, paper/paperboard Wood and articles of wood; wood charcoal Edible fruit and nuts; peel of citrus fruit or melons Residues & waste from the food industries; prepared animal fodder Other made up textile articles; sets; worn clothing, etc Other vegetable textile fibres; paper yarn & woven fabrics Mineral fuels, oils & product of their distillation; etc Cereals Live animals	0.06 413.83 198.53 49.10 38.15 30.48 27.39 26.16 25.87 22.96 18.85 10.75 8.32 8.20
anzania	Kenya	2 digits 85 56 09 07 48 44 08 23 63 53 27 10 01 25	Raw hides and skins of bovine (including buffalo) or equine animals (fresh, or salted) Electrical machinery equipment parts thereof; sound recorder, etc Wadding, felt & nonwoven; yarns; twine, cordage, etc Coffee, tea, mate and spices Edible vegetables and certain roots and tubers Paper & paperboard; art of paper pulp, paper/paperboard Wood and articles of wood; wood charcoal Edible fruit and nuts; peel of citrus fruit or melons Residues & waste from the food industries; prepared animal fodder Other made up textile articles; sets; worn clothing, etc Other vegetable textile fibres; paper yarn & woven fabrics Mineral fuels, oils & product of their distillation; etc Cereals Live animals Salt; sulphur; earth & stone; plastering material; lime & cement	0.06 413.83 198.53 49.10 38.15 30.48 27.39 26.16 25.87 22.96 18.85 10.75 8.32 8.20 5.57
ānzania	Kenya	2 digits 85 56 09 07 48 44 08 23 63 53 27 10 01 25 70	Raw hides and skins of bovine (including buffalo) or equine animals (fresh, or salted) Electrical machinery equipment parts thereof; sound recorder, etc Wadding, felt & nonwoven; yarns; twine, cordage, etc Coffee, tea, mate and spices Edible vegetables and certain roots and tubers Paper & paperboard; art of paper pulp, paper/paperboard Wood and articles of wood; wood charcoal Edible fruit and nuts; peel of citrus fruit or melons Residues & waste from the food industries; prepared animal fodder Other made up textile articles; sets; worn clothing, etc Other vegetable textile fibres; paper yarn & woven fabrics Mineral fuels, oils & product of their distillation; etc Cereals Live animals Salt; sulphur; earth & stone; plastering material; lime & cement Glass and glassware	0.06 413.83 198.53 49.10 38.15 30.48 27.39 26.16 25.87 22.96 18.85 10.75 8.32 8.20 5.57 5.17
anzania	Kenya	2 digits 85 56 09 07 48 44 08 23 63 53 27 10 01 25 70 39	Raw hides and skins of bovine (including buffalo) or equine animals (fresh, or salted) Electrical machinery equipment parts thereof; sound recorder, etc Wadding, felt & nonwoven; yarns; twine, cordage, etc Coffee, tea, mate and spices Edible vegetables and certain roots and tubers Paper & paperboard; art of paper pulp, paper/paperboard Wood and articles of wood; wood charcoal Edible fruit and nuts; peel of citrus fruit or melons Residues & waste from the food industries; prepared animal fodder Other made up textile articles; sets; worn clothing, etc Other vegetable textile fibres; paper yarn & woven fabrics Mineral fuels, oils & product of their distillation; etc Cereals Live animals Salt; sulphur; earth & stone; plastering material; lime & cement Glass and glassware Plastics and articles thereof	0.06 413.83 198.53 49.10 38.15 30.48 27.39 26.16 25.87 22.96 18.85 10.75 8.32 8.20 5.57 5.17 4.69
anzania	Kenya	2 digits 85 56 09 07 48 44 08 23 63 53 27 10 01 25 70 39	Raw hides and skins of bovine (including buffalo) or equine animals (fresh, or salted) Electrical machinery equipment parts thereof; sound recorder, etc Wadding, felt & nonwoven; yarns; twine, cordage, etc Coffee, tea, mate and spices Edible vegetables and certain roots and tubers Paper & paperboard; art of paper pulp, paper/paperboard Wood and articles of wood; wood charcoal Edible fruit and nuts; peel of citrus fruit or melons Residues & waste from the food industries; prepared animal fodder Other made up textile articles; sets; worn clothing, etc Other vegetable textile fibres; paper yarn & woven fabrics Mineral fuels, oils & product of their distillation; etc Cereals Live animals Salt; sulphur; earth & stone; plastering material; lime & cement Glass and glassware Plastics and articles thereof Beverages, spirits and vinegar	0.06 413.83 198.53 49.10 38.15 30.48 27.39 26.16 25.87 22.96 18.85 10.75 8.32 8.20 5.57 5.17 4.69 4.18
Tanzania	Kenya	2 digits 85 56 09 07 48 44 08 23 63 53 27 10 01 25 70 39	Raw hides and skins of bovine (including buffalo) or equine animals (fresh, or salted) Electrical machinery equipment parts thereof; sound recorder, etc Wadding, felt & nonwoven; yarns; twine, cordage, etc Coffee, tea, mate and spices Edible vegetables and certain roots and tubers Paper & paperboard; art of paper pulp, paper/paperboard Wood and articles of wood; wood charcoal Edible fruit and nuts; peel of citrus fruit or melons Residues & waste from the food industries; prepared animal fodder Other made up textile articles; sets; worn clothing, etc Other vegetable textile fibres; paper yarn & woven fabrics Mineral fuels, oils & product of their distillation; etc Cereals Live animals Salt; sulphur; earth & stone; plastering material; lime & cement Glass and glassware Plastics and articles thereof	0.06 413.83 198.53 49.10 38.15 30.48 27.39 26.16 25.87 22.96 18.85 10.75 8.32 8.20 5.57 5.17 4.69

TABLE 7B: INTRA-EAC DOMESTIC EXPORTS OF MAJOR TWENTY PRODUCTS, 2015 (US\$, MILLION)

Partner State	Country of Destination	Hs Level	Description of Goods	2014
anzania	Kenya	4 digits		
		8528	Television receivers (incl. Video monitors and video projectors)	411.88
		5607	Twine, cordage, rope and cables	195.94
		0710	Vegetables, frozen	32.06
		4804	Uncoated kraft paper and paperboard, in rolls or sheets (excl. 48.02+03)	27.67
		4407	Wood sawn or chipped lengthwise, sliced or peeled, >6mm thick	26.69
		0805	Citrus fruit, fresh or dried	26.01
		0910	Ginger, saffron, turmeric (curcuma)curry and other spices	24.33
		0902	Теа	23.97
		5303	Jute, etc (excl. Flax), not spun; tow and waste of these fibres	18.85
		2302	Brans, sharps and other residues, derived from working of cereals, etc	18.66
		6304	Other furnishing articles, nes (excl. Of 94.04)	15.17
		1005	Maize(corn)	8.20
		0102	Live bovine animals	8.07
		6305	Sacks and bags, used for packing goods	7.37
		2306	Oil-cake and other solid residues, of vegetable fats	7.18
		2712	Petroleum jelly; paraffin wax and other mineral waxes, etc	5.11
		7010	Carboys, bottles, flasks ampoules, etc; stoppers, lids, of glass	5.11
		2710	Petroleum oils and oils obtained from bituminous minerals, other than crude	4.17
		1905	Bread, pastry, cakes, etc; communion wafers, rice paper, etc	4.06
		7407	Copper bars, rods and profiles	3.88
	Uganda	2 digits		
		27	Mineral fuels, oils & product of their distillation; etc	10.32
		38	Miscellaneous chemical products	7.71
		07	Edible vegetables and certain roots and tubers	7.03
		70	Glass and glassware	4.89
		34	Soap, organic surface-active agents, washing preparations, etc	3.16
		48	Paper & paperboard; art of paper pulp, paper/paperboard	2.94
		63	Other made up textile articles; sets; worn clothing, etc	2.65
		56	Wadding, felt & nonwoven; yarns; twine, cordage, etc	2.29
		39	Plastics and articles thereof	1.97
		84	Nuclear reactors, boilers, machinery & mechanical appliance; parts	1.92
		22	Beverages, spirits and vinegar	1.88
		10	Cereals	1.73
		85	Electrical machinery equipment parts thereof; sound recorder, etc	1.65
		85 72	Electrical machinery equipment parts thereof; sound recorder, etc Iron and steel	1.65 1.05
		72	Iron and steel	1.05
		72 32	Iron and steel Tanning/dyeing extract; tannins & derivatives; pigments etc Residues & waste from the food industries; prepared animal fodder	1.05 0.89
		72 32 23 08	Iron and steel Tanning/dyeing extract; tannins & derivatives; pigments etc Residues & waste from the food industries; prepared animal fodder Edible fruit and nuts; peel of citrus fruit or melons	1.05 0.89 0.84
		72 32 23 08 25	Iron and steel Tanning/dyeing extract; tannins & derivatives; pigments etc Residues & waste from the food industries; prepared animal fodder Edible fruit and nuts; peel of citrus fruit or melons Salt; sulphur; earth & stone; plastering material; lime & cement	1.05 0.89 0.84 0.74 0.64
		72 32 23 08 25 33	Iron and steel Tanning/dyeing extract; tannins & derivatives; pigments etc Residues & waste from the food industries; prepared animal fodder Edible fruit and nuts; peel of citrus fruit or melons Salt; sulphur; earth & stone; plastering material; lime & cement Essential oils & resinoids; perfumery, cosmetic/toilet preparations	1.05 0.89 0.84 0.74 0.64 0.59
		72 32 23 08 25 33 03	Iron and steel Tanning/dyeing extract; tannins & derivatives; pigments etc Residues & waste from the food industries; prepared animal fodder Edible fruit and nuts; peel of citrus fruit or melons Salt; sulphur; earth & stone; plastering material; lime & cement	1.05 0.89 0.84 0.74 0.64
		72 32 23 08 25 33	Iron and steel Tanning/dyeing extract; tannins & derivatives; pigments etc Residues & waste from the food industries; prepared animal fodder Edible fruit and nuts; peel of citrus fruit or melons Salt; sulphur; earth & stone; plastering material; lime & cement Essential oils & resinoids; perfumery, cosmetic/toilet preparations	1.05 0.89 0.84 0.74 0.64 0.59

Partner State	Country of Destination	Hs Level	Description of Goods	2014
	Uganda	4 digits		
		0713	Dried leguminous vegetables, shelled	6.96
		7010	Carboys, bottles, flasks ampoules, etc; stoppers, lids, of glass	4.89
		3402	Non-soap surface-active agents; washing preparations in powder, liquid etc	3.16
		6305	Sacks and bags, used for packing goods	2.57
		4819	Cartons, boxes, etc; box files, etc, of paper, paperboard, etc	2.50
		5607	Twine, cordage, rope and cables	2.29
		2712	Petroleum jelly; paraffin wax and other mineral waxes, etc	2.01
		3920	Other plates, of plastics, not reinforced, etc	1.70
		2207	Ethyl alcohol, undenatured of >=80% alcohol, denatured spirits	1.39
		3215	Printing ink, writing or drawing ink and other inks	0.89
		7210	Rolled iron or non-alloy steel, >=600mm wide, clad, plated or coated	0.85
		2306	Oil-cake and other solid residues, of vegetable fats	0.82
		1006	Rice	0.81
		1003	Barley	0.74
		0805	Citrus fruit, fresh or dried	0.73
		8504	Electrical transformers, static converters and inductors	0.62
		8429	Self-propelled bulldozers, angle dozers, graders, levellers, etc	0.59
		6402	Other footwear with outer soles and uppers of rubber or plastics	0.58
	Burundi	2 digits		
		25	Salt; sulphur; earth & stone; plastering material; lime & cement	11.01
		31	Fertilisers	5.25
		70	Glass and glassware	4.94
		15	Animal/vegetable fats & oil & their cleavage products;,etc	3.93
		12	Oil seed, oleaginous fruits; miscellaneous grain, seed, fruit, etc	3.79
		27	Mineral fuels, oils & product of their distillation; etc	2.59
		48	Paper & paperboard; art of paper pulp, paper/paperboard	2.25
		72	Iron and steel	2.20
		39	Plastics and articles thereof	2.10
		84	Nuclear reactors, boilers, machinery & mechanical appliance; parts	1.65
		10	Cereals	1.09
		33	Essential oils & resinoids; perfumery, cosmetic/toilet preparations	0.88
		63	Other made up textile articles; sets; worn clothing, etc	0.81
		19	Preparations of cereal, flour, starch/milk; pastry cooks' products	0.56
		73	Articles of iron and steel	0.48
		44	Wood and articles of wood; wood charcoal	0.42
		34	Soap, organic surface-active agents, washing preparations, etc	0.30
		87	Vehicles other than railway/tranmway rolling-stock, parts & accessories	0.28
		90	Optical, photographic, cinematography, measuring, checking, precision, medical or surgical instruments and apparatus; parts and accessories thereof	0.20
		22	Beverages, spirits and vinegar	0.16
		4 digits		
		2523	Portland cement, aluminous cement, persulphate cement, etc	8.21
		7010	Carboys, bottles, flasks Ampoules, etc; stoppers, lids, of glass	4.94
		1211	Plants and parts of plants, of a kind used in perfumery, pharmacyetc	3.75
		1518	Inedible mixtures of animal or vegetable fats of nes specified	3.23

TABLE 7B: INTRA-EAC DOMESTIC EXPORTS OF MAJOR TWENTY PRODUCTS, 2015 (US\$, MILLION)

Partner Country of State Destination		Hs Level	Description of Goods		
	Burundi	4 digits			
		7613	Aluminium containers for compressed or liquefied gas.	0.03	
		8703	Motor cars and other motor vehicles principally designed for the transport of persons	0.02	
		1704 Sugar confectionery (including white chocolate), not containing cocoa.			
		6902	Refractory bricks, blocks, tiles and similar refractory ceramic constructional goods	0.01	
		3915	Waste, parings and scrap, of plastics.	0.01	
		7010	Carboys, bottles, flasks, jars, pots, phials, ampoules and other containers, of glass	0.01	
		8473	Parts and accessories (other than covers, carrying cases and the like) suitable for use	0.01	
		3923	Articles for the conveyance or packing of goods, of plastics; stoppers, lids, caps	0.01	
		8440	Book-binding machinery, including book-sewing machines.	0.01	
		2504	Natural graphite.	0.00	
		6309	Worn clothing and other worn articles.	0.00	
		7323	Table, kitchen or other household articles and parts thereof, of iron or steel; iron or	0.00	
		8548	Waste and scrap of primary cells, primary batteries and electric accumulators	0.00	
	Rwanda	2 digits			
		34	Soap, organic surface-active agents, washing preparations, lubricating preparations, artificial waxes, prepared waxes, polishing or scouring preparations, candles and similar articles, modelling pastes,	2.97	
		73	Articles of iron or steel	0.33	
		21	Miscellaneous edible preparations	0.25	
		33	Essential oils and resinoids; perfumery, cosmetic or toilet preparations	0.23	
		85	Electrical machinery and equipment and parts thereof; sound recorders and reproducers, television image and sound recorders and reproducers, and parts and accessories of such articles	0.17	
		87	Vehicles other than railway or tramway rollingstock, and parts and accessories thereof	0.16	
		72	Iron and steel	0.12	
		84	Nuclear reactors, boilers, machinery and mechanical appliances; parts thereof	0.10	
		39	Plastics and articles thereof	0.09	
		22	Beverages, spirits and vinegar	0.08	
		81	Other base metals; cermets; articles thereof	0.06	
		08	Edible fruit and nuts; peel of citrus fruit or melons	0.06	
		07	Edible vegetables and certain roots and tubers	0.05	
		96	Miscellaneous manufactured articles	0.04	
		41	Raw hides and skins (other than furskins) and leather	0.03	
		28	Inorganic chemicals; organic or inorganic compounds of precious metals, of rareearth metals, of radioactive elements or of isotopes	0.03	
		52	Cotton	0.03	
		70	Ceramic products	0.02	
		76	Aluminium and articles thereof	0.02	
		27	Mineral fuels, mineral oils and products of their distillation; bituminous substances; mineral waxes	0.01	
		4 digits			
		3401	Soap; organic surface-active products and preparations for use as soap, in the form of b	2.88	
		2106	Food preparations not elsewhere specified or included.	0.25	
		7311	Containers for compressed or liquefied gas, of iron or steel.	0.21	
		3302	Mixtures of odoriferous substances and mixtures (including alcoholic solutions)	0.16	
		8548	Waste and scrap of primary cells, primary batteries and electric accumulators	0.15	

Partner State	Country of Destination	Hs Level	Description of Goods	2014	
	Rwanda	4 digits			
		8703	Motor cars and other motor vehicles principally designed for the transport of persons	0.15	
		7204	Ferrous waste and scrap; remelting scrap ingots of iron or steel.	0.11	
		3402	Organic surface-active agents (other than soap); surface-active preparations, washing pr		
	8471 Automatic data processing machines and units thereof; magnetic or optical readers, machines and units thereof				
		7307	Tube or pipe fittings (for example, couplings, elbows, sleeves), of iron or steel.	0.07	
		3925	Builders' ware of plastics, not elsewhere specified or included.	0.07	
		3303	Perfumes and toilet waters.	0.06	
		8112	Beryllium, chromium, germanium, vanadium, gallium, hafnium, indium, niobium (columbium)	0.06	
		7308	Structures (excluding prefabricated buildings of heading 94.06) and parts of structures	0.05	
		0805	Citrus fruit, fresh or dried.	0.05	
		9605	Travel sets for personal toilet, sewing or shoe or clothes cleaning.	0.04	
		0713	Dried leguminous vegetables, shelled, whether or not skinned or split.	0.03	
		2203	Beer made from malt.	0.03	
		4101	Raw hides and skins of bovine (including buffalo) or equine animals (fresh, or salted)	0.03	
		2204	Wine of fresh grapes, including fortified wines; grape must other than that of heading 2	0.03	
	Tanzania	2 digits	7	0.00	
		34	Soap, organic surface-active agents, washing preparations, lubricating preparations, artificial waxes, prepared waxes, polishing or scouring preparations, candles and similar articles, modelling pastes,	0.65	
		85	Electrical machinery and equipment and parts thereof; sound recorders and reproducers, television image and sound recorders and reproducers, and parts and accessories of such articles	0.37	
		70	Ceramic products	0.21	
		44	Wood and articles of wood; wood charcoal	0.18	
		22	Beverages, spirits and vinegar	0.15	
		96	Miscellaneous manufactured articles	0.14	
		39	Plastics and articles thereof	0.11	
		84	Nuclear reactors, boilers, machinery and mechanical appliances; parts thereof	0.07	
		08	Edible fruit and nuts; peel of citrus fruit or melons	0.06	
		38	Miscellaneous chemical products	0.04	
		48	Paper and paperboard; articles of paper pulp, of paper or of paperboard	0.03	
		12	Oil seeds and oleaginous fruits; miscellaneous grains, seeds and fruit; industrial or medicinal plants; straw and fodder	0.03	
		09	Coffee, tea, mate and spices	0.02	
		87	Vehicles other than railway or tramway rollingstock,and parts and accessories thereof	0.02	
		72	Iron and steel	0.01	
		30	Pharmaceutical products	0.01	
		82	Tools, implements, cutlery, spoons and forks, of base metal; parts thereof of base metal	0.01	
		73	Articles of iron or steel	0.00	
		10	Cereals	0.00	
		01	Live animals	0.00	
		4 digits		5.55	
		3401	Soan organic surface active products and propagations for use as soon in the form of h	0.65	
		1 34UL	Soap; organic surface-active products and preparations for use as soap, in the form of b	0.05	
		8517	Electrical apparatus for line telephony or line telegraphy, including line telephone set	0.33	

 TABLE 7B:
 INTRA-EAC DOMESTIC EXPORTS OF MAJOR TWENTY PRODUCTS, 2015 (US\$, MILLION)

Partner State	Country of Destination	Hs Level	Description of Goods	2014
	Tanzania	4 digits		
		2203	Beer made from malt.	0.15
		7010	Carboys, bottles, flasks, jars, pots, phials, ampoules and other containers, of glass	0.14
		9605	Travel sets for personal toilet, sewing or shoe or clothes cleaning.	0.13
		3923	Articles for the conveyance or packing of goods, of plastics; stoppers, lids, caps	0.09
		7001	Cullet and other waste and scrap of glass; glass in the mass.	0.07
		3824	Prepared binders for foundry moulds or cores; chemical products and preparations of the	0.04
		8474	Machinery for sorting, screening, separating, washing, crushing, grinding, mixing	0.04
		0804	Dates, figs, pineapples, avocados, guavas, mangoes and mangosteens, fresh or dried.	0.03
		8504	Electrical transformers, static converters (for example, rectifiers) and inductors.	0.03
		4811	Paper, paperboard, cellulose wadding and webs of cellulose fibres, coated, impregnated,	0.03
		0803	Bananas, including plantains, fresh or dried.	0.02
		1207	Other oil seeds and oleaginous fruits, whether or not broken.	0.02
		8431	Parts suitable for use solely or principally with the machinery of headings 84.25 to 84.	0.02
		8428	Other lifting, handling, loading or unloading machinery (for example, lifts, escalators)	0.02
		0901	Coffee, whether or not roasted or decaffeinated; coffee husks and skins; coffee substitutes containing coffee	0.01
		8703	Motor cars and other motor vehicles principally designed for the transport of persons	0.01
		3004	Medicaments (excluding goods of heading 30.02, 30.05 or 30.06) consisting of mixed or un	0.01
	Uganda	2 digits		
		9	Coffee, tea, mate and spices	1.62
		41	Raw hides and skins (other than furskins) and leather	0.98
		72	Iron and steel	0.85
		84	Nuclear reactors, boilers, machinery and mechanical appliances; parts thereof	0.13
		81	Other base metals; cermets; articles thereof	0.06
		87	Vehicles other than railway or tramway rollingstock, and parts and accessories thereof	0.05
		85	Electrical machinery and equipment and parts thereof; sound recorders and reproducers, television image and sound recorders and reproducers, and parts and accessories of such articles	0.05
		32	Tanning or dyeing extracts; tannins and their derivatives; dyes, pigments and other colouring matter; paints and varnishes; putty and other mastics; inks	0.04
		90	Optical, photographic, cinematographic, measuring, checking, precision, medical or surgical instruments and apparatus; parts and accessories thereof	0.02
		39	Plastics and articles thereof	0.02
		08	Edible fruit and nuts; peel of citrus fruit or melons	0.01
		96	Miscellaneous manufactured articles	0.01
		73	Articles of iron or steel	0.01
		44	Wood and articles of wood; wood charcoal	0.01
		25	Salt; sulphur; earths and stone; plastering materials, lime and cement	0.00
_	1	12	Oil seeds and oleaginous fruits; miscellaneous grains, seeds and fruit; industrial or medicinal	0.00
			plants; straw and fodder	
		23	Residues and waste from the food industries; prepared animal fodder	0.00
				0.00
		23	Residues and waste from the food industries; prepared animal fodder	

TABLE 7B: INTRA-EAC DOMESTIC EXPORTS OF MAJOR TWENTY PRODUCTS, 2015 (US\$, MILLION)

Partner State	Country of Destination	Hs Level	Description of Goods	2014
	Uganda	4 digits		
		0901	Coffee, whether or not roasted or decaffeinated; coffee husks and skins; coffee substitutes containing coffee	1.62
		4101	Raw hides and skins of bovine (including buffalo) or equine animals (fresh, or salted, d	0.70
		7204	Ferrous waste and scrap; remelting scrap ingots of iron or steel.	0.67
		7214	Other bars and rods of iron or non-alloy steel, not further worked than forged, hot-roll	0.19
		4103	Other raw hides and skins (fresh, or salted, dried, limed, pickled or otherwise preserved)	0.15
		4102	Raw skins of sheep or lambs (fresh, or salted, dried, limed, pickled or otherwise preserved)	0.12
		8112	Beryllium, chromium, germanium, vanadium, gallium, hafnium, indium, niobium (columbium)	0.06
		8536	Electrical apparatus for switching or protecting electrical circuits	0.04
		8704	Motor vehicles for the transport of goods.	0.04
		3204	Synthetic organic colouring matter, whether or not chemically defined;	0.04
		8428	Other lifting, handling, loading or unloading machinery (for example, lifts, escalators)	0.03
		8437	Machines for cleaning, sorting or grading seed, grain or dried leguminous vegetables; ma	0.03
		8479	Machines and mechanical appliances having individual functions, not specified or included	0.03
		8486		0.02
		9026	Instruments and apparatus for measuring or checking the flow, level, pressure or other v	0.02
		8422	Dish washing machines; machinery for cleaning or drying bottles or other containers	0.01
		0810	Other fruit, fresh.	0.01
		7307	Tube or pipe fittings (for example, couplings, elbows, sleeves), of iron or steel.	0.01
		3923	Articles for the conveyance or packing of goods, of plastics; stoppers, lids, caps	0.01
		3915	Waste, parings and scrap, of plastics.	0.01

TABLE 7C: INTRA-EAC DOMESTIC EXPORTS OF THE MAJOR TWENTY PRODUCTS, 2015 COMPARED TO 2014 (US\$, MILLION)

Partner State	Country of Destination	Hs Level	Description of Goods	2014	2015	2015/14 '% change
Uganda	Burundi	2 digits				
		72	Iron and steel	9.13	11.01	20.56
		24	Tobacco and manufactured tobacco substitutes	2.20	7.60	245.86
		48	Paper & paperboard; art of paper pulp, paper/paperboard	4.05	3.84	(5.11)
		73	Articles of iron or steel	2.69	3.10	15.14
		39	Plastics and articles thereof	3.26	2.97	(9.02)
		15	Animal/vegetable fats & oils & their cleavage products, etc	2.66	2.04	(23.27)
		30	Pharmaceutical products	1.13	1.19	5.27
		94	Furniture; bedding, mattress, mattress support, cushion, etc	0.41	1.01	144.57
		11	Products of the milling industry; malt; starches; inulin; wheat gluten	0.69	0.75	9.18
		33	Essential oils & resinoids; perfumery, cosmetic/toilet preparations	1.10	0.68	(38.79)
		01	Live animals	1.37	0.66	(52.04)
		63	Other made up textile articles; sets; worn clothing, etc	0.68	0.60	(11.45)
		32	Tanning/dyeing extract; tannins & derivatives; pigments, etc	0.78	0.60	(23.36)
		44	Wood and articles of wood; wood charcoal	0.35	0.48	38.32
		22	Beverages, spirits and vinegar	0.25	0.42	68.91

 TABLE 7C:
 INTRA-EAC DOMESTIC EXPORTS OF THE MAJOR TWENTY PRODUCTS, 2015 COMPARED TO 2014
 (US\$, MILLION)

Partner State	Country of Destination	Hs Level	Description of Goods	2014	2015	2015/14 '% change
Uganda	Burundi	64	Footwear, gaiters and the like; parts of such articles	0.34	0.42	23.91
		07	Edible vegetables and certain roots and tubers	0.20	0.41	102.81
		10	Cereals	0.28	0.37	33.99
		67	Prepared feathers & down; arti flower; articles human hair	0.01	0.36	2,415.0
		76	Aluminium and articles thereof	0.02	0.33	1,965.5
		4 digits				
		7210	Rolled iron or non-alloy steel, >=600mm wide, clad, plated or coated	5.50	7.59	37.99
		2403	Other manufactured tobacco and substitutes; homogenized tobacco, etc	1.78	5.29	197.03
		4820	Registers, account books, etc; albums for samples, of paper, paperboard	3.62	3.43	(5.36)
		3923	Articles for the of goods, of plastics; stoppers, etc, of plastics	2.74	2.35	(14.17)
		2401	Unmanufactured tobacco; tobacco refuse	0.41	2.30	455.76
		7306	Other tubes, pipes and hollow profiles of iron or steel, welded, nes	2.13	2.18	2.05
		7214	Iron/steel bars and rods, forged, etc (incl. twisted), uncoiled	2.55	1.42	(44.29)
		1516	Animal or vegetable fats and oils and fractions, hydrogenated, etc	2.40	1.25	(47.79)
		3003	Medicaments with >=2 constituents mixed together, not for retail sale	0.10	0.76	635.87
		1102	Cereal flours, (excl. Wheat or meslin)	0.52	0.73	40.48
		1511	Palm oil and its fractions	0.16	0.69	343.97
		3304	Beauty, make-up, skin-care (incl. Suntan), manicure Preparations	0.83	0.68	(18.65)
		0102	Live bovine animals	1.16	0.64	(44.94)
		9404	Mattress supports; articles of bedding, sprung, stuffed, etc	0.23	0.59	156.49
		3208	Paints and varnishes based on polymers in a non-aqueous medium	0.66	0.54	(18.94)
		7206	Iron and non-alloy steel in ingots or other primary forms, nes	0.02	0.54	2,130.8
		7208	Hot-rolled iron or non-alloy steel, >=600mm wide	0.61	0.53	(13.43)
		6305	Sacks and bags, used for packing goods	0.57	0.48	(14.39)
		9406	Prefabricated buildings	0.17	0.42	147.44
		4819	Cartons, boxes, etc; box files, etc, of paper, paperboard, etc	0.37	0.39	6.31
	Kenya	2 digits				
		09	Coffee, tea, mate and spices	84.74	69.69	(17.76)
		10	Cereals	18.64	61.55	230.25
		07	Edible vegetables and certain roots and tubers	4.35	47.77	998.27
		24	Tobacco and manufactured tobacco substitutes	47.41	44.69	(5.74)
		04	Dairy products; birds' eggs; natural honey; edible products nes	13.57	30.50	124.70
		23	Residues & waste from the food industries; prepared animal fodder	6.28	13.23	110.72
		12	Oil seed, oleaginous fruits; miscellaneous grain, seed, fruit ,etc	2.70	12.34	357.26
		27	Mineral fuels, oils & product of their distillation, etc	28.82	11.06	(61.64)
		48	Paper & paperboard; art of paper pulp, paper/paperboard	5.42	10.94	101.75
		17	Sugars and sugar confectionery	0.49	10.59	2,052.6
		44	Wood and articles of wood; wood charcoal	2.01	6.10	203.79

TABLE 7C: INTRA-EAC DOMESTIC EXPORTS OF THE MAJOR TWENTY PRODUCTS, 2015 COMPARED TO 2014 (US\$, MILLION)

Country of	Hs	Description of Goods	2014	2015	2015/14
					'% change
Kenya					
					305.03
					(40.11)
					24.55
					81.10
					(7.97)
			0.90	2.08	130.38
			1.21	1.87	54.44
	85		0.10	1.60	1,457.70
	30	Pharmaceutical products	0.38	1.46	285.71
	4 digits				
	0902	Теа	83.73	82.77	(1.15)
	0713	Dried leguminous vegetables, shelled	63.18	47.34	(25.07)
	1005	Maize(corn)	11.92	28.81	141.78
	2401	Unmanufactured tobacco; tobacco refuse	10.68	15.33	43.58
	0402	Milk and cream, concentrated or sweetened	10.52	10.05	(4.43)
	1008	Buckwheat, millet and canary seed and other cereals, nes	8.75	4.27	(51.20)
	2716	Electrical energy	1.33	4.01	201.44
	1701	Cane or beet sugar and chemically pure sucrose, in solid form	8.88	3.83	(56.89)
	4813	Cigarette paper	5.25	3.65	(30.39)
	0401	Milk and cream, not concentrated or sweetened	8.91	3.40	(61.88)
	2302	Brans, sharps and other residues, derived from working of cereals', etc	0.38	3.21	753.69
	1202	Ground-nuts, not roasted or otherwise cooked	1.33	2.77	108.04
	1207	Other oil seeds and oleaginous fruits	3.86	2.27	(41.15)
	2306	Oil-cake and other solid residues, of vegetable fats	1.41	2.01	42.52
	3304	Beauty, make-up, skin-care (incl. suntan), manicure Preparations	1.61	1.97	22.60
	2304	Oil-cake and other solid residues, of soya-bean	0.31	1.62	429.89
	4404	Hoopwood; split poles; piles, etc; wooden sticks, etc; chipwood	2.45	1.62	(33.92)
	5203	Cotton, carded or combed	1.48	1.37	(7.42)
	1512	Sunflower-seed, safflower or cotton-seed oil and their fractions	2.96	1.20	(59.41)
	7216	Angles, shapes and sections of iron or non-alloy steel	0.07	1.09	1,398.51
Rwanda					
	25	Salt; sulphur; earth & stone; plastering material; lime & cement	59.70	48.42	(18.90)
	15	Animal/vegetable fats & oils & their cleavage products, etc	56.58	38.93	(31.19)
	34		16.16	15.59	(3.52)
		Cereals	+	14.61	147.95
		Iron and steel			10.83
					(25.01)
	39	Plastics and articles thereof	4.76	7.09	49.04
	1 3 3				+
	18	Paner & nanerhoard: art of naner nuln naner/nanerhoard	5 1Ω	5 68	960
	48	Paper & paperboard; art of paper pulp, paper/paperboard Articles of iron or steel	5.18	5.68	9.60
	48 73 22	Paper & paperboard; art of paper pulp, paper/paperboard Articles of iron or steel Beverages, spirits and vinegar	5.18 5.87 5.97	5.68 5.38 5.23	9.60 (8.42)
	Destination Kenya	Country of Destination Hs Level Kenya 2 digits 87 72 33 15 52 11 84 85 30 4 digits 0902 0713 1005 2401 0402 1008 2716 1701 4813 0401 2302 1207 2306 3304 2304 4404 5203 1512 7216 Rwanda Rwanda 25 15 15	Country of Destination Level Description of Goods Kenya 2 digits 87 Vehicles other than railway/tramway roll-stock, parts & accessories 72 Iron and steel 33 Essential oils & resinoids; perfumery, cosmetic/toilet preparations 15 Animal/vegetable fats & oils & their cleavage products, etc 52 Cotton 11 Products of the milling industry; malt; starches; inulin; wheat gluten 84 Nuclear reactors, boilers, machinery & mechanical appliance; parts 85 Electrical machinery equipment parts thereof; sound recorder, etc 9002 Tea 0713 Dried leguminous vegetables, shelled 1005 Maize(corn) 2401 Unmanufactured tobacco; tobacco refuse 0402 Milk and cream, concentrated or sweetened 1008 Buckwheat, millet and canary seed and other cereals, nes 2716 Electrical energy 1701 Cane or beet sugar and chemically pure sucrose, in solid form 4813 Cigarette paper 0401 Milk and cream, not concentrated or sweetened 2302 Brans, sharps and other residu	Country of Destination Description of Goods 2014 Kenya 2 digits Control 87 Vehicles other than railway/tramway roll-stock, parts & accessories 1.01 72 Iron and steel 5.93 33 Essential oils & resinoids; perfumery, cosmetic/toilet preparations 2.82 15 Animal/vegetable fats & oils & their cleavage products, etc 1.28 52 Cotton 2.49 11 Products of the milling industry; malt; starches; inulin; wheat gluten 0.90 84 Nuclear reactors, boilers, machinery & mechanical appliance; part 1.21 85 Electrical machinery equipment parts thereof; sound recorder, etc 0.10 30 Pharmaceutical products 0.38 4 digits 0.902 Tea 0713 Dried leguminous vegetables, shelled 63.18 1005 Maize(corn) 11.92 2401 Unmanufactured tobacco; tobacco refuse 10.68 0402 Milk and cream, concentrated or sweetened 10.52 1008 Buckwheat, millet and canary seed and other creals, nes 8.75 27	Country of Destination Hs Level Description of Goods 2015 Kenya 2 digits Country Country 87 Vehicles other than railway/tramway roll-stock, parts & accessories 1.01 4.10 72 Iron and steel 5.93 3.55 15 Animal/vegetable fats & oils & their cleavage products, etc 1.28 2.33 52 Cotton 2.49 2.29 11 Products of the milling industry; malt; starches; inulin; wheat gluten 0.90 2.08 84 Nuclear reactors, boilers, machinery & mechanical appliance; parts 1.21 1.87 85 Electrical machinery equipment parts thereof; sound recorder, etc 0.10 1.60 902 Tea 83.73 82.77 0713 Dried leguminous vegetables, shelled 63.18 47.34 1005 Maize(corn) 11.92 28.81 1005 Maize(corn) 11.92 28.81 1005 Maize(corn) 11.92 28.81 1006 Buckwheat, millet and canary seed and other cereals, nes 8.75

 TABLE 7C:
 INTRA-EAC DOMESTIC EXPORTS OF THE MAJOR TWENTY PRODUCTS, 2015 COMPARED TO 2014
 (US\$, MILLION)

Partner State	Country of Destination	Hs Level	Description of Goods	2014	2015	2015/14 '% change
	Rwanda					
		33	Essential oils & resinoids; perfumery, cosmetic/toilet preparations	3.17	4.35	36.96
		03	Fish & crustacean, mollusc & other aquatic invertebrate	1.73	4.12	138.13
		12	Oil seed, oleaginous fruits; miscellaneous grain, seed, fruit, etc	0.26	3.97	1,434.48
		84	Nuclear reactors, boilers, machinery & mechanical appliance; parts	1.82	3.22	76.92
		07	Edible vegetables and certain roots and tubers	0.35	3.09	777.79
		32	Tanning/dyeing extract; tannins & derivatives; pigments, etc	3.34	2.95	(11.46)
		2403	Other manufactured tobacco and substitutes; homogenized tobacco, etc	1.78	5.29	197.03
		76	Aluminium and articles thereof	1.52	2.10	38.00
		11	Products of the milling industry; malt; starches; inulin; wheat gluten	1.44	1.83	26.55
		85	Electrical machinery equipment parts thereof; sound recorder, etc	0.58	1.75	202.09
		2523	Portland cement, aluminous cement, persulphate cement, etc	58.46	48.28	(17.41)
		1516	Animal or vegetable fats and oils and fractions, hydrogenated, etc	45.11	32.19	(28.64)
		3401	Soap; organic surface-active products in bars, etc; paper with soap,etc	13.34	12.41	(6.98)
		1005	Maize(corn)	4.23	10.35	144.41
		1701	Cane or beet sugar and chemically pure sucrose, in solid form	9.77	7.28	(25.47)
		7214	Iron/steel bars and rods, forged, etc (incl. twisted), uncoiled	6.09	5.78	(5.14)
		4819	Cartons, boxes, etc; box files, etc, of paper, paperboard, etc	4.19	4.27	2.03
		7306	Other tubes, pipes and hollow profiles of iron or steel, welded, nes	4.27	3.76	(11.82)
		7210	Rolled iron or non-alloy steel, >=600mm wide, clad, plated or coated	2.71	3.70	36.37
		1511	Palm oil and its fractions	9.28	3.61	(61.06)
		1202	Ground-nuts, not roasted or otherwise cooked	0.00	3.38	87,233.9
		4403	Wood in the rough or roughly squared	3.73	3.24	(13.24)
		3402	Non-soap surface-active agents; washing preparations, nes	2.80	3.18	13.32
		3923	Articles for the of goods, of plastics; stoppers, etc, of plastics	1.80	3.18	76.15
		1007	Grain sorghum	0.50	2.93	481.60
		0304	Fish fillets and other fish meat, fresh, chilled or frozen	1.13	2.69	138.02
		3208	Paints and varnishes based on polymers in a non-aqueous medium	3.17	2.69	(15.12)
		3304	Beauty, make-up, skin-care (incl. suntan), manicure preparations	2.58	2.57	(0.22)
		7217	Wire of iron or non-alloy steel	1.42	2.34	64.70
		2208	Undenatured ethyl alcohol of an alcoholic strength <80%; spirits, etc	2.79	2.20	(21.03)
	Tanzania					
		72	Iron and steel	12.48	16.87	35.15
		24	Tobacco and manufactured tobacco substitutes	3.43	10.08	193.79
		27	Mineral fuels, oils & product of their distillation; etc	4.98	5.74	15.45
		44	Wood and articles of wood; wood charcoal	9.18	3.17	(65.49)
		48	Paper & paperboard; art of paper pulp, paper/paperboard	0.64	1.89	194.47
		22	Beverages, spirits and vinegar	2.49	1.64	(34.24)
		30	Pharmaceutical products	3.06	1.63	(46.69)
		34	Soap, organic surface-active agents, washing preparations, etc	1.44	1.41	(2.18)
		73	Articles of iron or steel	0.66	1.37	106.94
		12	Oil seed, oleaginous fruits; miscellaneous grain, seed, fruit etc	0.23	1.34	478.55

 TABLE 7C:
 INTRA-EAC DOMESTIC EXPORTS OF THE MAJOR TWENTY PRODUCTS, 2015 COMPARED TO 2014
 (US\$, MILLION)

Partner State	Country of Destination	Hs Level	Description of Goods	2014	2015	2015/14 '% change
	Kenya	2 digits				
		33	Essential oils & resinoids; perfumery, cosmetic/toilet preparations	1.52	1.06	(30.47)
		10	Cereals	0.06	0.88	1,483.20
		04	Dairy products; birds' eggs; natural honey; edible products nes	0.61	0.56	(7.64)
		96	Miscellaneous manufactured articles	0.00	0.52	2,369,067.73
		85	Electrical machinery equipment parts thereof; sound recorder, etc	0.32	0.31	(0.86)
		15	Animal/vegetable fats & oils & their cleavage products,etc	0.71	0.27	(61.26)
		39	Plastics and articles thereof	0.29	0.12	(58.96)
		11	Products of the milling industry; malt; starches; inulin; wheat gluten		0.08	#DIV/0!
		07	Edible vegetables and certain roots and tubers	0.03	0.07	149.43
		23	Residues & waste from the food industries; prepared animal fodder	0.05	0.06	19.40
		7210	Rolled iron or non-alloy steel, >=600mm wide, clad, plated or coated	12.13	16.22	33.69
		2401	Unmanufactured tobacco; tobacco refuse	3.28	9.80	199.07
		2716	Electrical energy	4.91	5.58	13.65
		4403	Wood in the rough or roughly squared	9.11	3.16	(65.26)
		4821	Paper or paperboard labels of all kinds, whether or not printed	0.59	1.78	202.11
		3004	Medicaments of mixed or unmixed products, for retail sale	2.85	1.63	(42.78)
		2201	Waters, (incl. mineral waters and aerated waters); ice and snow	2.22	1.46	(34.25)
		3401	Soap; organic surface-active products in bars, etc; paper with soap,etc	1.37	1.34	(2.00)
		3304	Beauty, make-up, skin-care (incl. suntan), manicure preparations	1.52	0.90	(40.98)
		1005	Maize(corn)	0.06	0.88	1,483.20
		7317	Nails, tacks, drawing pins, corrugated nails of iron or steel	0.39	0.74	89.07
		9619	Sanitary towels (pads) and tampons, napkins and napkin liners for babies and similar a		0.52	#DIV/0!
		1207	Other oil seeds and oleaginous fruits	0.01	0.47	3,039.52
		1211	Plants and parts of plants, of a kind used in perfumery, pharmacy etc	0.22	0.43	98.83
		7306	Other tubes, pipes and hollow profiles of iron or steel, welded, nes	0.08	0.38	366.83
		7208	Hot-rolled iron or non-alloy steel, >=600mm wide	0.25	0.36	41.58
		1209	Seeds, fruits and spores, of a kind used for sowing		0.34	#DIV/0!
		7206			0.29	
		2403	Other manufactured tobacco and substitutes; homogenized tobacco, etc	0.01	0.28	2,443.65
		0401	Milk and cream, not concentrated or sweetened	0.19	0.27	39.28
Kenya	Uganda	2 digits				
		25	Salt; sulphur; earths and stone; plastering material	86.57	92.54	6.90
		72	Iron and steel.	51.03	54.85	7.48
		22	Beverages, spirits and vinegar.	33.47	47.48	41.86
		39	Plastics and articles thereof.	49.73	46.14	-7.21
		27	Mineral fuels, mineral oils and products of their distillation	22.36	40.43	80.82
		30	Pharmaceutical products.	19.68	32.59	65.60
		87	Vehicles other than railway or tramway rolling-stock	17.24	22.18	28.63
		34	Soap, organic surface-active agents, washing preparations	21.41	21.97	2.59

 TABLE 7C:
 INTRA-EAC DOMESTIC EXPORTS OF THE MAJOR TWENTY PRODUCTS, 2015 COMPARED TO 2014
 (US\$, MILLION)

Partner State	Country of Destination	Hs Level	Description of Goods	2014	2015	2015/14 '% change
Kenya	Uganda	2 digits				
		17	Sugars and sugar confectionery.	18.26	18.28	0.12
		48	Paper and paperboard; articles of paper pulp, of paper or of paperboard	17.90	16.49	-7.86
		28	Inorganic chemicals; organic or inorganic compound	11.80	16.22	37.37
		21	Miscellaneous edible preparations.	11.83	15.77	33.32
		73	Articles of iron or steel.	12.93	13.88	7.39
		15	Animal or vegetable fats and oils and their cleavage products;	15.21	12.56	-17.40
		49	Printed books, newspapers, pictures and other products	7.00	10.64	52.08
		31	Fertilisers.	5.58	10.35	85.48
		38	Miscellaneous chemical products.	5.40	10.30	90.84
		64	Footwear, gaiters and the like; parts of such articles	10.42	9.38	-9.91
		24	Tobacco and manufactured tobacco substitutes.	8.11	9.06	11.73
		32	Tanning or dyeing extracts; tannins and their derivatives	7.09	8.05	13.66
		4 digits				
		2523	Portland cement, aluminous cement, persulphate cement	49.99	56.66	13.34
		2710	Petroleum oils and oils obtained from bituminous minerals, other than crude; preparation	19.36	38.78	100.26
		7210	Rolled iron or non-alloy steel, >=600mm wide, clad	33.17	37.78	13.90
		2501	Salt/pure sodium chloride whether or not containing anti-caking agents, seawater	28.83	30.49	5.77
		3004	Medicaments of mixed or unmixed products, for retail sale	15.91	29.88	87.85
		3923	Articles for conveyance or packing of goods, of plastics	23.34	25.08	7.43
		2203	Beer made from malt	14.68	17.68	20.40
		1704	Sugar confectionery (incl. white chocolate), not c	17.84	17.55	-1.58
		2207	Ethyl alcohol, undenatured of >=80% alcohol	9.65	15.38	59.25
		3402	Non-soap surface-active agents; washing preparations	12.10	11.10	-8.20
		8716	Trailers and semi-trailers; other vehicles not mechanically propelled	8.47	9.59	13.26
		1517	Margarine; edible preparations of animal or vegetable fats or oils, nes	8.27	9.16	10.73
		2402	Cigars, cigarillos, cigarettes, etc, of tobacco or of tobacco substitutes	8.11	9.06	11.72
		2202	Waters (incl. mineral and aerated), with added sugar	4.27	9.01	110.80
		8702	Public-transport type passenger motor vehicles	4.70	8.52	81.27
		3105	Mineral or chemical fertilizers, nes; other fertilizers	3.73	8.31	122.92
		2103	Sauces and sauce preparations; mixed condiments and mixed seasoning	5.87	8.13	38.67
		3401	Soap; organic surface-active products in bars, etc	6.19	8.08	30.45
		3808	Insecticides, rodenticides and similar products	3.75	8.01	113.53
		7204	Ferrous waste and scrap; remelting scrap ingots of steel	0.55	7.34	1223.63
	Tanzania	2 digits				
		30	Pharmaceutical products.	24.90	23.69	-4.85
		39	Plastics and articles thereof.	24.35	19.46	-20.09
		34	Soap, organic surface-active agents, washing preparations	29.29	16.65	-43.17
		84	Nuclear reactors, boilers, machinery and mechanical appliances	7.73	16.45	112.94
		17	Sugars and sugar confectionery.	23.04	15.48	-32.82

TABLE 7C: INTRA-EAC DOMESTIC EXPORTS OF THE MAJOR TWENTY PRODUCTS, 2015 COMPARED TO 2014 (US\$, MILLION)

Partner State	Country of Destination	Hs Level	Description of Goods	2014	2015	2015/14 '% change
	Tanzania	2 digits				
		85	Electrical machinery and equipment and parts thereof	17.66	15.05	-14.77
		25	Salt; sulphur; earths and stone; plastering materials	30.12	14.04	-53.37
		87	Vehicles other than railway or tramway rolling-stock	12.64	13.23	4.63
		76	Aluminium and articles thereof.	22.53	11.51	-48.89
		15	Animal or vegetable fats and oils and their cleavage products;	31.14	9.51	-69.46
		28	Inorganic chemicals; organic or inorganic compounds	9.79	8.55	-12.68
		73	Articles of iron or steel.	10.71	7.78	-27.34
		48	Paper and paperboard; articles of paper pulp, of paper or of paperboard	10.09	7.44	-26.25
		83	Miscellaneous articles of base metal.	8.83	7.06	-20.09
		63	Other made up textile articles; sets; worn clothing	6.41	5.67	-11.55
		64	Footwear, gaiters and the like; parts of such articles	8.96	5.24	-41.50
		32	Tanning or dyeing extracts; tannins and their derivatives	4.46	5.19	16.51
		02	Meat and edible meat offal.	5.97	5.17	-13.47
		94	Furniture; bedding, mattresses, mattress supports, cushion, etc	6.48	5.03	-22.47
		27	Mineral fuels, mineral oils and products of their distillation	1.60	4.69	192.66
		4 digits				
		3004	Medicaments of mixed or unmixed products, for retail sale	24.20	23.20	-4.12
		1704	Sugar confectionery (incl. white chocolate), not containing cocoa	22.55	15.15	-32.83
		3923	Articles for conveyance or packing of goods, of plastics	18.09	13.46	-25.60
		3401	Soap; organic surface-active products in bars, etc	18.51	10.18	-45.03
		7615	Table, kitchen, household and sanitary articles	18.48	9.26	-49.91
		8507	Electric accumulators (incl. separators thereof)	13.56	9.24	-31.87
		2501	Salt/pure sodium chloride whether or not containing anti-caking agents, seawater	8.26	8.90	7.75
		8309	Stoppers, caps and lids, capsules for bottles O	7.65	6.59	-13.81
		3402	Non-soap surface-active agents; washing preparations	8.45	5.49	-35.03
		4819	Cartons, boxes, etc; box files, etc, of paper, paperboard	5.31	5.16	-2.90
		2523	Portland cement, aluminous cement, persulphate cement	21.62	5.00	-76.88
		1517	Margarine; edible preparations of animal or vegetable fats or oils, nes	6.10	4.91	-19.52
		1511	Palm oil and its fractions whether or not refined	15.59	4.06	-73.95
		2710	Petroleum oils and oils obtained from bituminous minerals, other than crude; preparation	0.58	3.96	586.77
		8455	Metal-rolling mills and rolls thereof	0.01	3.96	46976.17
		3209	Paints and varnishes, in an aqueous medium	3.17	3.95	24.72
		8716	Trailers and semi-trailers; other vehicles not mechanically propelled	8.16	3.83	-53.08
		2836	Carbonates; peroxocarbonates; commercial ammonium	4.72	3.60	-23.89
		8430	Earth moving Machinery, nes; pile-drivers/extrac	2.50	3.48	38.95
		8431	Parts suitable for use with the machinery of 84.25	0.09	3.43	3772.26

TABLE 7C: INTRA-EAC DOMESTIC EXPORTS OF THE MAJOR TWENTY PRODUCTS, 2015 COMPARED TO 2014 (US\$, MILLION)

Partner State	Country of Destination	Hs Level	Description of Goods	2014	2015	2015/14 '% change
	Rwanda	2 digits				
		30	Pharmaceutical products.	6.98	14.78	111.75
		15	Animal or vegetable fats and oils and their cleavage products;	7.29	12.04	65.19
		25	Salt; sulphur; earths and stone; plastering materials	6.12	11.93	94.87
		39	Plastics and articles thereof.	11.53	11.41	-1.03
		72	Iron and steel.	14.00	9.02	-35.62
		64	Footwear, gaiters and the like; parts of such articles	6.74	8.79	30.50
		48	Paper and paperboard; articles of paper pulp, of paper or of paperboard	6.92	8.60	24.33
		17	Sugars and sugar confectionery.	4.60	5.77	25.48
		22	Beverages, spirits and vinegar.	3.75	5.35	42.72
		73	Articles of iron or steel.	3.10	5.20	67.96
		85	Electrical machinery and equipment and parts there	8.10	4.97	-38.62
		32	Tanning or dyeing extracts; tannins and their derivatives	3.49	4.60	31.57
		76	Aluminium and articles thereof.	5.47	3.11	-43.08
		34	Soap, organic surface-active agents, washing preparations	2.99	3.10	3.62
		27	Mineral fuels, mineral oils and products of their distillation	2.12	3.10	45.82
		24	Tobacco and manufactured tobacco substitutes.	4.25	3.03	-28.76
		83	Miscellaneous articles of base metal.	0.58	2.80	384.57
		31	Fertilisers.	0.93	2.58	179.05
		63		0.93	2.45	395.62
			Other made up textile articles; sets; worn clothing			
		84	Nuclear reactors, boilers, machinery and mechanical appliances	2.21	2.33	5.26
		4 digits		6.00	4.4.2	400.07
		3004	Medicaments of mixed or unmixed products, for retail sale	6.08	14.13	132.37
		1511	Palm oil and its fractions whether or not refined	4.32	10.04	132.41
		2501	Salt/pure sodium chloride whether or not containing anti-caking agents, seawater	3.96	6.55	65.51
		6402	Other footwear with outer soles and uppers of rubber or plastics	4.49	6.50	44.62
		1704	Sugar confectionery (incl. White chocolate), not containing cocoa	4.32	5.65	30.71
		4819	Cartons, boxes, etc; box files, etc, of paper, paperboard	4.31	5.23	21.46
		2523	Portland cement, aluminous cement, persulphate cement	1.65	4.68	183.18
		7210	Rolled iron or non-alloy steel, >=600mm wide	9.00	4.39	-51.21
		2402	Cigars, cigarillos, cigarettes, etc, of tobacco or of tobacco substitutes	4.25	3.03	-28.76
		3923	Articles for conveyance or packing of goods, of plastics	3.80	2.97	-21.89
		3924	Tableware, kitchenware and toilet articles, of plastics	2.76	2.77	0.30
		2710	Petroleum oils and oils obtained from bituminous minerals, other than crude; preparation	1.81	2.67	47.42
		8309	Stoppers, caps and lids, capsules for bottles	0.32	2.62	715.70
		3209	Paints and varnishes, in an aqueous medium	1.73	2.37	36.91
		2207	Ethyl alcohol, undenatured of >=80% alcohol, denatured	1.44	2.17	50.95
		l				1
		4820	Registers, account books, etc; albums for samples, of paper, paperboard	1.13	2.17	91.41
				1.13	2.17	91.41
		4820	paperboard			

TABLE 7C: INTRA-EAC DOMESTIC EXPORTS OF THE MAJOR TWENTY PRODUCTS, 2015 COMPARED TO 2014 (US\$, MILLION)

Partner State	Country of Destination	Hs Level	Description of Goods	2014	2015	2015/1 '% change
	Rwanda	4 digits				0.10.19
		7615	Table, kitchen, household and sanitary articles	2.30	1.91	-17.20
	Burundi	2 digits	lable, Richell, Household and Sumary articles	2.30	1.51	-
	Baranar	39	Plastics and articles thereof.	12.11	12.18	0.53
		72	Iron and steel.	7.74	5.57	-28.05
		73	Articles of iron or steel.	9.58	3.66	-61.84
		48	Paper and paperboard; articles of paper pulp, of paper or of paperboard	2.23	2.75	23.40
		17	Sugars and sugar confectionery.	3.68	2.67	-27.41
		34	Soap, organic surface-active agents, washing preparations	2.73	1.91	-29.94
		83	Miscellaneous articles of base metal.	0.26	1.83	602.0
		64	Footwear, gaiters and the like; parts of such articles	1.75	1.53	-12.39
		84	Nuclear reactors, boilers, machinery and mechanical appliances	0.29	1.50	413.6
		15	Animal or vegetable fats and oils and their cleavage products;	0.65	1.40	114.6
		32	Tanning or dyeing extracts; tannins and their derivatives	2.65	1.38	-47.89
		30	Pharmaceutical products.	2.37	1.29	-45.5
		24	Tobacco and manufactured tobacco substitutes.	0.60	1.28	114.4
		96	Miscellaneous manufactured articles.	1.11	1.06	-4.41
		27	Mineral fuels, mineral oils and products of their distillation	2.28	0.74	-67.42
		28	Inorganic chemicals; organic or inorganic compound	0.79	0.72	-7.76
		33	Essential oils and resinoids; perfumery, cosmetic	1.15	0.72	-37.2
		76	Aluminium and articles thereof.	1.12	0.66	-40.7
		85	Electrical machinery and equipment and parts there	1.74	0.64	-63.1
		49	Printed books, newspapers, pictures and other products	1.36	0.58	-57.3
		4 digits				
		3923	Articles for conveyance or packing of goods, of plastics	9.13	10.10	10.61
		7306	Other tubes, pipes and hollow profiles of iron or similarly closed	5.31	3.42	-35.7
		7210	Rolled iron or non-alloy steel, >=600mm wide	4.99	3.32	-33.43
		1704	Sugar confectionery (incl. white chocolate), not containing cocoa	3.62	2.67	-26.3
		4820	Registers, account books, etc; albums for samples, of paper, paperboard	1.84	1.91	3.76
		8309	Stoppers, caps and lids, capsules for bottles	0.21	1.83	752.6
		3402	Non-soap surface-active agents; washing preparations	2.19	1.59	-27.7
		6402	Other footwear with outer soles and uppers of rubber or plastics	1.63	1.46	-10.56
		2402	Cigars, cigarillos, cigarettes, etc, of tobacco or of tobacco substitutes	0.60	1.28	114.4
		1511	Palm oil and its fractions whether or not refined	0.49	1.07	119.4
		9608	Ball-point, felt tippedpens and pencils and art	1.10	1.03	-6.31
		3209	Paints and varnishes, in an aqueous medium	1.87	0.92	-51.08
		8438	Machinery, nes, for the industrial preparation of	0.07	0.90	1213.
		7208	Hot-rolled iron or non-alloy steel, >=600mm wide	1.26	0.86	-31.68
		3004	Medicaments of mixed or unmixed products, for retail sale	1.71	0.82	-52.13
		7214	Iron/steel bars and rods, forged, etc (incl. twisted), uncoiled	0.15	0.73	382.9
		4819	Cartons, boxes, etc; box files, etc, of paper, paperboard	0.15	0.66	331.2

TABLE 7C: INTRA-EAC DOMESTIC EXPORTS OF THE MAJOR TWENTY PRODUCTS, 2015 COMPARED TO 2014 (US\$, MILLION)

Partner State	Country of Destination	Hs Level	Description of Goods	2014	2015	2015/14 '% change
		2839	Silicates; commercial alkali metal silicates	0.52	0.51	-1.56
Rwanda	Kenya	2 digits				
		09	Coffee, tea, mate and spices	58.28	69.24	18.81
		23	Residues and waste from the food industries; prepared animal fodder	1.01	3.64	260.91
		41	Raw hides and skins (other than furskins) and leather	5.89	3.55	-39.61
		07	Edible vegetables and certain roots and tubers	0.00	1.93	0.00
		88	Aircraft, spacecraft, and parts thereof	0.03	0.44	1300.33
		12	Oil seeds and oleaginous fruits; miscellaneous grains, seeds and fruit; industrial or medicinal plants; straw and fodder	0.00	0.25	0.00
		85	Electrical machinery and equipment and parts thereof; sound recorders and reproducers, television image and sound recorders and reproducers, and parts and accessories of such articles	0.07	0.16	133.81
		26	Ores, slag and ash	0.49	0.14	-70.19
		84	Nuclear reactors, boilers, machinery and mechanical appliances; parts thereof	0.43	0.14	-68.23
		73	Articles of iron or steel	0.00	0.12	12385.02
		87	Vehicles other than railway or tramway rollingstock, and parts and accessories thereof	0.20	0.11	-42.06
		44	Wood and articles of wood; wood charcoal	0.00	0.09	5710.33
		39	Plastics and articles thereof	0.01	0.06	887.34
		90	Optical, photographic, cinematographic, measuring, checking, precision, medical or surgical instruments and apparatus; parts and accessories thereof	0.01	0.05	670.43
		63	Other made up textile articles; sets; worn clothing and worn textile articles; rags	0.06	0.04	-22.89
		61	Articles of apparel and clothing accessories, knitted or crocheted	0.05	0.04	-18.99
		25	Salt; sulphur; earths and stone; plastering materials, lime and cement	0.07	0.04	-39.01
		20	Preparations of vegetables, fruit, nuts or other parts of plants	0.00	0.04	0.00
		08	Edible fruit and nuts; peel of citrus fruit or melons	0.01	0.03	274.92
		96	Miscellaneous manufactured articles	0.02	0.03	31.46
		4 digits				
		0902	Tea, whether or not flavoured.	57.70	67.51	17.00
		2304	Oil-cake and other solid residues, whether or not ground or in the form of pellets, etc	0.00	2.09	0.00
		0713	Dried leguminous vegetables, shelled, whether or not skinned or split.	0.00	1.88	0.00
		0901	Coffee, whether or not roasted or decaffeinated; coffee husks and skins; coffee substitutes containing coffee	0.58	1.73	199.33
		4101	Raw hides and skins of bovine (including buffalo) or equine animals (fresh, or salted, d	2.66	1.62	-38.88
		2302	Bran, sharps and other residues, whether or not in the form of pellets	1.01	1.55	54.35
		4102	Raw skins of sheep or lambs (fresh, or salted, dried, limed, pickled or otherwise preserved)	0.62	1.03	64.37
		4103	Other raw hides and skins (fresh, or salted, dried, limed, pickled or otherwise preserved)	2.60	0.91	-65.24
		8803	Parts of goods of heading 88.01 or 88.02.	0.03	0.44	1300.33

TABLE 7C: INTRA-EAC DOMESTIC EXPORTS OF THE MAJOR TWENTY PRODUCTS, 2015 COMPARED TO 2014 (US\$, MILLION)

Partner State	Country of Destination	Hs Level	Description of Goods	2014	2015	2015/14 '% change
Rwanda	Kenya	4 digits				
		1208	Flours and meals of oil seeds or oleaginous fruits, other than those of mustard.	0.00	0.23	0.00
		2601	Iron ores and concentrates, including roasted iron pyrites.	0.49	0.14	-70.19
		8704	Motor vehicles for the transport of goods.	0.00	0.10	0.00
		7308	Structures (excluding prefabricated buildings of heading 94.06) and parts of structures	0.00	0.10	27895.78
		4415	Packing cases, boxes, crates, drums and similar packings, of wood; cable-drums of wood;	0.00	0.09	5710.33
		8538	Parts suitable for use solely or principally with the apparatus of heading 85.35, 85.36	0.00	0.06	0.00
		3923	Articles for the conveyance or packing of goods, of plastics; stoppers, lids, caps	0.01	0.05	835.09
		0708	Leguminous vegetables, shelled or unshelled, fresh or chilled.	0.00	0.05	0.00
		6309	Worn clothing and other worn articles.	0.06	0.04	-26.64
		6105	Men's or boys' shirts, knitted or crocheted.	0.00	0.04	0.00
		8480	Moulding boxes for metal foundry; mould bases; moulding patterns; moulds for metal	0.00	0.04	0.00
	Tanzania	2 digits				
		85	Electrical machinery and equipment and parts thereof; sound recorders and reproducers, television image and sound recorders and reproducers, and parts and accessories of such articles	4.83	0.76	-84.29
		12	Oil seeds and oleaginous fruits; miscellaneous grains, seeds and fruit; industrial or medicinal plants; straw and fodder	0.00	0.44	0.00
		84	Nuclear reactors, boilers, machinery and mechanical appliances; parts thereof	0.01	0.32	3526.23
		10	Cereals	0.00	0.19	0.00
		70	Ceramic products	0.01	0.15	1013.63
		44	Wood and articles of wood; wood charcoal	0.62	0.07	-88.18
		96	Miscellaneous manufactured articles	0.08	0.02	-75.02
		63	Other made up textile articles; sets; worn clothing and worn textile articles; rags	0.01	0.02	4.11
		48	Paper and paperboard; articles of paper pulp of paper or of paperboard	0.00	0.01	0.00
		07	Edible vegetables and certain roots and tubers	0.01	0.01	0.85
		73	Articles of iron or steel	0.00	0.01	0.00
		94	Furniture; bedding, mattresses, mattress supports, cushions and similar stuffed furnishings; lamps and lighting fittings, not elsewhere specified or included; illuminated signs, illuminated name-plates and the like	0.00	0.00	246.22
		87	Vehicles other than railway or tramway rollingstock, and parts and accessories thereof	0.02	0.00	-82.13
		39	Plastics and articles thereof	0.00	0.00	-4.11
		62	Articles of apparel and clothing accessories, not knitted or crocheted	0.00	0.00	0.00
		22	Beverages, spirits and vinegar	0.01	0.00	-69.22
		01	Live animals	0.01	0.00	-80.08
		72	Iron and steel	0.03	0.00	-96.04
		64	Footwear, gaiters and the like; parts of such articles	0.00	0.00	0.00

TABLE 7C: INTRA-EAC DOMESTIC EXPORTS OF THE MAJOR TWENTY PRODUCTS, 2015 COMPARED TO 2014 (US\$, MILLION)

Partner State	Country of Destination	Hs Level	Description of Goods	2014	2015	2015/14 '% change
	Tanzania	4 digits				
		8517	Electrical apparatus for line telephony or line telegraphy, including line telephone set	4.79	0.74	-84.53
		1208	Flours and meals of oil seeds or oleaginous fruits, other than those of mustard.	0.00	0.43	0.00
		8414	Air or vacuum pumps, air or other gas compressors and fans; ventilating or recycling hoods with a fan	0.00	0.24	0.00
		1005	Maize (corn).	0.00	0.19	0.00
		7020	Other articles of glass.	0.01	0.10	684.88
		4409	Wood (including strips and friezes for parquet flooring, not assembled)	0.45	0.07	-83.57
		7001	Cullet and other waste and scrap of glass; glass in the mass.	0.00	0.05	0.00
		8430	Other moving, grading, levelling, scraping, excavating, tamping, compacting, extracting	0.00	0.03	0.00
		9605	Travel sets for personal toilet, sewing or shoe or clothes cleaning.	0.08	0.02	-74.27
		8471	Automatic data processing machines and units thereof; magnetic or optical readers, machines and units thereof	0.00	0.02	0.00
		6309	Worn clothing and other worn articles.	0.01	0.02	2.42
		8525	Transmission apparatus for radio-telephony, radio-telegraphy, radio-broadcasting or telegraphy	0.00	0.01	0.00
		8459	Machine-tools (including way-type unit head machines) for drilling, boring, milling, etc	0.00	0.01	0.00
		4817	Envelopes, letter cards, plain postcards and correspondence cards, of paper or paperboard	0.00	0.01	0.00
		1201	Soya beans, whether or not broken.	0.00	0.01	0.00
		8431	Parts suitable for use solely or principally with the machinery of headings 84.25 to 84.	0.00	0.01	409.85
		0701	Potatoes, fresh or chilled.	0.01	0.01	-7.54
		7323	Table, kitchen or other household articles and parts thereof, of iron or steel; iron or	0.00	0.00	0.00
		8443	Printing machinery used for printing by means of the printing type, blocks, plates, etc	0.00	0.00	0.00
		9403	Other furniture and parts thereof.	0.00	0.00	243.51
	Uganda	2 digits				
		41	Raw hides and skins (other than furskins) and leather	3.47	3.35	-3.39
		07	Edible vegetables and certain roots and tubers	1.20	2.36	96.65
		09	Coffee, tea, mate and spices	1.71	0.82	-51.90
		33	Essential oils and resinoids; perfumery, cosmetic or toilet preparations	0.71	0.63	-11.89
		52	Cotton	0.85	0.27	-68.25
		72	Iron and steel	0.44	0.27	-39.94
		84	Nuclear reactors, boilers, machinery and mechanical appliances; parts thereof	0.24	0.23	-3.74
		26	Ores, slag and ash	0.04	0.15	271.44
		87	Vehicles other than railway or tramway rollingstock, and parts and accessories thereof	0.05	0.14	214.99
		90	Optical, photographic, cinematographic, measuring, checking, precision, medical or surgical instruments and apparatus; parts and accessories thereof	0.05	0.14	171.25

TABLE 7C: INTRA-EAC DOMESTIC EXPORTS OF THE MAJOR TWENTY PRODUCTS, 2015 COMPARED TO 2014 (US\$, MILLION)

Partner State	Country of Destination	Hs Level	Description of Goods	2014	2015	2015/14 '% change
	Uganda	2 digits				
		39	Plastics and articles thereof	0.10	0.14	35.73
		85	Electrical machinery and equipment and parts thereof; sound recorders and reproducers, television image and sound recorders and reproducers, and parts and accessories of such articles	0.08	0.12	47.05
		23	Residues and waste from the food industries; prepared animal fodder	0.04	0.08	134.99
		73	Articles of iron or steel	0.18	0.06	-64.83
		63	Other made up textile articles; sets; worn clothing and worn textile articles; rags	0.08	0.06	-22.39
		25	Salt; sulphur; earths and stone; plastering materials, lime and cement	0.00	0.05	0.00
		20	Preparations of vegetables, fruit, nuts or other parts of plants	0.00	0.04	0.00
		69	Ceramic products	0.12	0.04	-70.47
		22	Beverages, spirits and vinegar	0.31	0.04	-88.28
		04	Dairy produce; birds' eggs; natural honey; edible products of animal origin, not elsewhere specified or included	0.04	0.02	-37.17
		4 digits				
		4101	Raw hides and skins of bovine (including buffalo) or equine animals (fresh, or salted)	1.59	2.40	50.43
		0708	Leguminous vegetables, shelled or unshelled, fresh or chilled.	0.09	2.02	2139.50
		0901	Coffee, whether or not roasted or decaffeinated; coffee husks and skins; coffee substitutes containing coffee	1.71	0.82	-51.99
		4103	Other raw hides and skins (fresh, or salted, dried, limed, pickled or otherwise preserved)	1.34	0.80	-40.34
		3304	Beauty or make-up preparations and preparations for the care of the skin (other than medicinal)	0.53	0.51	-3.96
		0713	Dried leguminous vegetables, shelled, whether or not skinned or split.	0.48	0.28	-42.02
		7204	Ferrous waste and scrap; remelting scrap ingots of iron or steel.	0.44	0.27	-39.22
		5208	Woven fabrics of cotton, containing 85 % or more by weight of cotton	0.62	0.21	-65.72
		4102	Raw skins of sheep or lambs (fresh, or salted, dried, limed, pickled or otherwise preserved)	0.54	0.15	-71.16
		2611	Tungsten ores and concentrates.	0.04	0.15	271.44
		8705	Special purpose motor vehicles, other than those principally designed for the transport	0.00	0.10	0.00
		8429	Self-propelled bulldozers, angle dozers, graders, levellers, scrapers, mechanical shovels	0.03	0.10	291.24
		3306	Preparations for oral or dental hygiene, including denture fixative pastes and powders;	0.17	0.09	-44.43
		9018	Instruments and appliances used in medical, surgical, dental or veterinary sciences	0.05	0.09	71.41
		8541	Diodes, transistors and similar semiconductor devices; photosensitive semiconductor	0.02	0.08	387.81
		3915	Waste, parings and scrap, of plastics.	0.01	0.08	912.28
		7308	Structures (excluding prefabricated buildings of heading 94.06) and parts of structures	0.02	0.06	163.41
		5202	Cotton waste (including yarn waste and garneted stock).	0.00	0.06	0.00
		6309	Worn clothing and other worn articles.	0.04	0.06	58.28

TABLE 7C: INTRA-EAC DOMESTIC EXPORTS OF THE MAJOR TWENTY PRODUCTS, 2015 COMPARED TO 2014 (US\$, MILLION)

Partner State	Country of Destination	Hs Level	Description of Goods	2014	2015	2015/14 '% change
	Uganda	4 digits				
		3926	Other articles of plastics and articles of other materials of headings 39.01 to 39.14.	0.08	0.05	-32.61
	Burundi	2 digits				
		07	Edible vegetables and certain roots and tubers	0.61	1.41	131.51
		85	Electrical machinery and equipment and parts thereof; sound recorders and reproducers, television image and sound recorders and reproducers, and parts and accessories of such articles	0.24	0.72	203.30
		84	Nuclear reactors, boilers, machinery and mechanical appliances; parts thereof	1.40	0.57	-59.02
		22	Beverages, spirits and vinegar	0.55	0.54	-1.12
		10	Cereals	0.10	0.50	388.78
		94	Furniture; bedding, mattresses, mattress supports, cushions and similar stuffed furnishings; lamps and lighting fittings, not elsewhere specified or included; illuminated signs, illuminated name-plates and the like	0.95	0.49	-48.63
		87	Vehicles other than railway or tramway rollingstock, and parts and accessories thereof	0.03	0.38	1378.82
		72	Iron and steel	0.33	0.32	-3.62
		70	Ceramic products	0.55	0.31	-42.47
		21	Miscellaneous edible preparations	0.41	0.28	-31.63
		39	Plastics and articles thereof	1.07	0.13	-87.59
		33	Essential oils and resinoids; perfumery, cosmetic or toilet preparations	0.33	0.12	-62.39
		44	Wood and articles of wood; wood charcoal	0.02	0.10	362.69
		27	Mineral fuels, mineral oils and products of their distillation; bituminous substances; mineral waxes	0.22	0.08	-62.10
		73	Articles of iron or steel	0.05	0.08	74.75
		41	Raw hides and skins (other than furskins) and leather	0.00	0.06	0.00
		38	Miscellaneous chemical products	0.02	0.05	234.30
		25	Salt; sulphur; earths and stone; plastering materials, lime and cement	0.95	0.05	-95.26
		69	Ceramic products	2.73	0.04	-98.43
		20	Preparations of vegetables, fruit, nuts or other parts of plants	0.11	0.04	-62.92
		4 digits				
		0701	Potatoes, fresh or chilled.	0.38	0.73	92.79
		0713	Dried leguminous vegetables, shelled, whether or not skinned or split.	0.19	0.63	228.79
		2203	Beer made from malt.	0.50	0.54	6.95
		1005	Maize (corn).	0.10	0.50	418.83
		9404	Mattress supports; articles of bedding and similar furnishing (for example, mattresses,	0.85	0.42	-50.72
		8529	Parts suitable for use solely or principally with the apparatus of headings 85.25 to 85.	0.01	0.41	3551.23
		8701	Tractors (other than tractors of heading 87.09).	0.00	0.34	0.00
		7010	Carboys, bottles, flasks, jars, pots, phials, ampoules and other containers, of glass,	0.55	0.31	-42.62
		2106	Food preparations not elsewhere specified or included.	0.31	0.24	-21.37
		7214	Other bars and rods of iron or non-alloy steel, not further worked than forged, hot-roll	0.18	0.18	-0.48
		8535	Electrical apparatus for switching or protecting electrical circuits	0.01	0.17	2161.65

TABLE 7C: INTRA-EAC DOMESTIC EXPORTS OF THE MAJOR TWENTY PRODUCTS, 2015 COMPARED TO 2014 (US\$, MILLION)

Partner State	Country of Destination	Hs Level	Description of Goods	2014	2015	2015/14 '% change
	Burundi	4 digits				
		8429	Self-propelled bulldozers, angle dozers, graders, levellers, scrapers, mechanical shovels	0.70	0.16	-76.63
		7228	Other bars and rods of other alloy steel; angles, shapes and sections, of other alloy steel	0.01	0.08	807.10
		2711	Petroleum gases and other gaseous hydrocarbons.	0.19	0.08	-55.90
		8413	Pumps for liquids, whether or not fitted with a measuring device; liquid elevators.	0.00	0.08	16634.64
		4415	Packing cases, boxes, crates, drums and similar packings, of wood; cable-drums of wood;	0.00	0.08	0.00
		9403	Other furniture and parts thereof.	0.07	0.06	-12.89
		3304	Beauty or make-up preparations and preparations for the care of the skin (other than medicinal)	0.15	0.06	-58.53
		8525	Transmission apparatus for radio-telephony, radio-telegraphy, radio-broadcasting or telegraphy	0.00	0.06	17628.47
		4101	Raw hides and skins of bovine (including buffalo) or equine animals (fresh, or salted)	0.00	0.06	0.00
Tanzania	Kenya	2 digits				
		85	Electrical machinery equipment parts thereof; sound recorder etc	0.85	413.83	48,453.00
		56	Wadding, felt & nonwoven; yarns; twine, cordage, etc	62.65	198.53	216.89
		09	Coffee, tea, mate and spices	23.31	49.10	110.61
		07	Edible vegetables and certain roots and tubers	62.03	38.15	-38.49
		48	Paper & paperboard; art of paper pulp, paper/paperboard	27.50	30.48	10.86
		44	Wood and articles of wood; wood charcoal	0.92	27.39	2,871.72
		08	Edible fruit and nuts; peel of citrus fruit or melons	1.09	26.16	2,308.95
		23	Residues & waste from the food industries; prepared animal fodder	33.51	25.87	-22.79
		63	Other made up textile articles; sets; worn clothing etc	33.18	22.96	-30.81
		53	Other vegetable textile fibres; paper yarn & woven fabrics of paper yarn	2.08	18.85	806.43
		27	Mineral fuels, oils & product of their distillation,etc	9.99	10.75	7.57
		10	Cereals	103.79	8.32	-91.98
		01	Live animals	0.08	8.20	10,146.71
		25	Salt; sulphur; earth & stone; plastering material; lime & cement	2.22	5.57	150.99
		70	Glass and glassware	2.84	5.17	82.27
		39	Plastics and articles thereof	4.01	4.69	16.84
		22	Beverages, spirits and vinegar	6.22	4.18	-32.78
		19	Preparations of cereal, flour, starch/milk; pastry cooks' products	0.00	4.06	175,344.65
		74	Copper and articles thereof	1.52	3.95	159.14
		03	Fish & crustacean, mollusc & other aquatic invertebrate	2.69	3.09	14.74
		4 digits	2 2 2 2 2 2 2 2 2 2 2 2 2 2 2 2 2 2 2	=.00	55	, .
		8528	Television receivers (incl. video monitors and video projectors)	0.10	411.88	394,494.20
		5607	Twine, cordage, rope and cables	62.62	195.94	212.90
		0710	Vegetables, frozen	53.13	32.06	-39.66
		4804	Uncoated kraft paper and paperboard, in rolls or sheets (excl. 48.02+03)	20.20	27.67	36.96
		4407	Wood sawn or chipped lengthwise, sliced or peeled, >6mm thick	0.08	26.69	32,827.03
		0805	Citrus fruit, fresh or dried	0.49	26.01	5,185.44

TABLE 7C: INTRA-EAC DOMESTIC EXPORTS OF THE MAJOR TWENTY PRODUCTS, 2015 COMPARED TO 2014 (US\$, MILLION)

Partner State	Country of Destination	Hs Level	Description of Goods	2014	2015	2015/14 '% change
	Uganda	4 digits				
		3926	Other articles of plastics and articles of other materials of headings 39.01 to 39.14.	0.08	0.05	-32.61
	Burundi	2 digits				
		07	Edible vegetables and certain roots and tubers	0.61	1.41	131.51
		85	Electrical machinery and equipment and parts thereof; sound recorders and reproducers, television image and sound recorders and reproducers, and parts and accessories of such articles	0.24	0.72	203.30
		84	Nuclear reactors, boilers, machinery and mechanical appliances; parts thereof	1.40	0.57	-59.02
		22	Beverages, spirits and vinegar	0.55	0.54	-1.12
		10	Cereals	0.10	0.50	388.78
		94	Furniture; bedding, mattresses, mattress supports, cushions and similar stuffed furnishings; lamps and lighting fittings, not elsewhere specified or included; illuminated signs, illuminated name-plates and the like	0.95	0.49	-48.63
		87	Vehicles other than railway or tramway rollingstock, and parts and accessories thereof	0.03	0.38	1378.82
		72	Iron and steel	0.33	0.32	-3.62
		70	Ceramic products	0.55	0.31	-42.47
		21	Miscellaneous edible preparations	0.41	0.28	-31.63
		39	Plastics and articles thereof	1.07	0.13	-87.59
		33	Essential oils and resinoids; perfumery, cosmetic or toilet preparations	0.33	0.12	-62.39
		44	Wood and articles of wood; wood charcoal	0.02	0.10	362.69
		27	Mineral fuels, mineral oils and products of their distillation; bituminous substances; mineral waxes	0.22	0.08	-62.10
		73	Articles of iron or steel	0.05	0.08	74.75
		41	Raw hides and skins (other than furskins) and leather	0.00	0.06	0.00
		38	Miscellaneous chemical products	0.02	0.05	234.30
		25	Salt; sulphur; earths and stone; plastering materials, lime and cement	0.95	0.05	-95.26
		69	Ceramic products	2.73	0.04	-98.43
		20	Preparations of vegetables, fruit, nuts or other parts of plants	0.11	0.04	-62.92
		4 digits				
		0701	Potatoes, fresh or chilled.	0.38	0.73	92.79
		0713	Dried leguminous vegetables, shelled, whether or not skinned or split.	0.19	0.63	228.79
		2203	Beer made from malt.	0.50	0.54	6.95
		1005	Maize (corn).	0.10	0.50	418.83
		9404	Mattress supports; articles of bedding and similar furnishing (for example, mattresses,	0.85	0.42	-50.72
		8529	Parts suitable for use solely or principally with the apparatus of headings 85.25 to 85.	0.01	0.41	3551.23
		8701	Tractors (other than tractors of heading 87.09).	0.00	0.34	0.00
		7010	Carboys, bottles, flasks, jars, pots, phials, ampoules and other containers, of glass,	0.55	0.31	-42.62
		2106	Food preparations not elsewhere specified or included.	0.31	0.24	-21.37
		7214	Other bars and rods of iron or non-alloy steel, not further worked than forged, hot-roll	0.18	0.18	-0.48
		8535	Electrical apparatus for switching or protecting electrical circuits	0.01	0.17	2161.65

TABLE 7C: INTRA-EAC DOMESTIC EXPORTS OF THE MAJOR TWENTY PRODUCTS, 2015 COMPARED TO 2014 (US\$, MILLION)

Partner	Country of	Hs	Description of Goods	2014	2015	2015/14 '%
State	Destination	Level				change
	Burundi	4 digits				
		8429	Self-propelled bulldozers, angle dozers, graders, levellers, scrapers, mechanical shovels	0.70	0.16	-76.63
		7228	Other bars and rods of other alloy steel; angles, shapes and sections, of other alloy steel	0.01	0.08	807.10
		2711	Petroleum gases and other gaseous hydrocarbons.	0.19	0.08	-55.90
		8413	Pumps for liquids, whether or not fitted with a measuring device; liquid elevators.	0.00	0.08	16634.64
		4415	Packing cases, boxes, crates, drums and similar packings, of wood; cable-drums of wood;	0.00	0.08	0.00
		9403	Other furniture and parts thereof.	0.07	0.06	-12.89
		3304	Beauty or make-up preparations and preparations for the care of the skin (other than medicinal)	0.15	0.06	-58.53
		8525	Transmission apparatus for radio-telephony, radio-telegraphy, radio-broadcasting or telegraphy	0.00	0.06	17628.47
		4101	Raw hides and skins of bovine (including buffalo) or equine animals (fresh, or salted)	0.00	0.06	0.00
Tanzania	Kenya	2 digits				
		85	Electrical machinery equipment parts thereof; sound recorder etc	0.85	413.83	48,453.00
		56	Wadding, felt & nonwoven; yarns; twine, cordage, etc	62.65	198.53	216.89
		09	Coffee, tea, mate and spices	23.31	49.10	110.61
		07	Edible vegetables and certain roots and tubers	62.03	38.15	-38.49
		48	Paper & paperboard; art of paper pulp, paper/paperboard	27.50	30.48	10.86
		44	Wood and articles of wood; wood charcoal	0.92	27.39	2,871.72
		08	Edible fruit and nuts; peel of citrus fruit or melons	1.09	26.16	2,308.95
		23	Residues & waste from the food industries; prepared animal fodder	33.51	25.87	-22.79
		63	Other made up textile articles; sets; worn clothing etc	33.18	22.96	-30.81
		53	Other vegetable textile fibres; paper yarn & woven fabrics of paper yarn	2.08	18.85	806.43
		27	Mineral fuels, oils & product of their distillation,etc	9.99	10.75	7.57
		10	Cereals	103.79	8.32	-91.98
		01	Live animals	0.08	8.20	10,146.71
		25	Salt; sulphur; earth & stone; plastering material; lime & cement	2.22	5.57	150.99
		70	Glass and glassware	2.84	5.17	82.27
		39	Plastics and articles thereof	4.01	4.69	16.84
		22	Beverages, spirits and vinegar	6.22	4.18	-32.78
		19	Preparations of cereal, flour, starch/milk; pastry cooks' products	0.00	4.06	175,344.65
		74	Copper and articles thereof	1.52	3.95	159.14
		03	Fish & crustacean, mollusc & other aquatic invertebrate	2.69	3.09	14.74
		4 digits	,			
		8528	Television receivers (incl. video monitors and video projectors)	0.10	411.88	394,494.20
		5607	Twine, cordage, rope and cables	62.62	195.94	212.90
		0710	Vegetables, frozen	53.13	32.06	-39.66
		4804	Uncoated kraft paper and paperboard, in rolls or sheets (excl. 48.02+03)	20.20	27.67	36.96
		4407	Wood sawn or chipped lengthwise, sliced or peeled, >6mm thick	0.08	26.69	32,827.03
		0805	Citrus fruit, fresh or dried	0.49	26.01	5,185.44

TABLE 7C: INTRA-EAC DOMESTIC EXPORTS OF THE MAJOR TWENTY PRODUCTS, 2015 COMPARED TO 2014 (US\$, MILLION)

Partner State	Country of Destination	Hs Level	Description of Goods	2014	2015	2015/14 '% change
Tanzania	Kenya	4 digits				
		0910	Ginger, saffron, turmeric (curcuma)curry and other spices	0.02	24.33	147,925.77
		0902	Теа	22.53	23.97	6.39
		5303	Jute, etc (excl. flax), not spun; tow and waste of these fibres	2.08	18.85	807.14
		2302	Brans, sharps and other residues, derived from working of cereals, etc	8.61	18.66	116.62
		6304	Other furnishing articles, nes (excl. of 94.04)	19.61	15.17	-22.67
		1005	Maize(corn)	94.54	8.20	-91.32
		0102	Live bovine animals	0.08	8.07	9,984.77
		6305	Sacks and bags, used for packing goods	12.74	7.37	-42.15
		2306	Oil-cake and other solid residues, of vegetable fats	24.62	7.18	-70.83
		2712	Petroleum jelly; paraffin wax And other mineral waxes, etc	5.63	5.11	-9.19
		7010	Carboys, bottles, flasks Ampoules, etc; stoppers, lids, of glass	2.78	5.11	83.56
		2710	Petroleum oils and oils obtained from bituminous minerals, other than crude	2.64	4.17	58.15
		1905	Bread, pastry, cakes, etc; communion wafers, rice paper, etc	0.00	4.06	175,344.65
		7407	Copper bars, rods and profiles	0.00	3.88	#DIV/0!
	Uganda	2 digits				
		27	Mineral fuels, oils & product of their distillation, etc	7.07	10.32	45.92
		38	Miscellaneous chemical products	0.06	7.71	11,883.72
		07	Edible vegetables and certain roots and tubers	0.47	7.03	1,409.08
		70	Glass and glassware	4.28	4.89	14.17
		34	Soap, organic surface-active agents, washing preparations, etc	0.09	3.16	3,436.92
		48	Paper & paperboard; art of paper pulp, paper/paperboard	3.79	2.94	-22.36
		63	Other made up textile articles; sets; worn clothing, etc	10.35	2.65	-74.41
		56	Wadding, felt & nonwoven; yarns; twine, cordage, etc	1.10	2.29	108.28
		39	Plastics and articles thereof	1.83	1.97	7.45
		84	Nuclear reactors, boilers, machinery & mechanical appliance; parts	3.96	1.92	-51.38
		22	Beverages, spirits and vinegar	3.32	1.88	-43.40
		10	Cereals	11.16	1.73	-84.47
		85	Electrical machinery mechanical parts thereof; sound recorder, etc	8.49	1.65	-80.58
		72	Iron and steel	1.31	1.05	-19.77
		32	Tanning/dyeing extract; tannins & derivatives; pigments, etc	0.17	0.89	423.28
		23	Residues & waste from the food industries; prepared animal fodder	0.57	0.84	47.67
		08	Edible fruit and nuts; peel of citrus fruit or melons	0.00	0.74	#DIV/0!
		25	Salt; sulphur; earth & stone; plastering material; lime & cement	0.16	0.64	297.42
		33	Essential oils & resinoids; perfumery, cosmetic/toilet preparations	0.60	0.59	-1.99
		03	Fish & crustacean, mollusc & other aquatic invertebrate	0.19	0.58	206.80
		4 digits				
		2710	Petroleum oils and oils obtained from bituminous minerals, other than crude	4.52	7.80	72.33
		3814	Organic composite solvents and thinners	0.01	7.58	78,885.71
		0713	Dried leguminous vegetables, shelled	0.27	6.96	2,489.90
		7010	Carboys, bottles, flasks Ampoules, etc; stoppers, lids, of glass	4.28	4.89	14.13
		3402	Non-soap surface-active agents; washing preparations in powder, liquid, etc	0.02	3.16	13,231.71

TABLE 7C: INTRA-EAC DOMESTIC EXPORTS OF THE MAJOR TWENTY PRODUCTS, 2015 COMPARED TO 2014 (US\$, MILLION)

Partner State	Country of Destination	Hs Level	Description of Goods	2014	2015	2015/1 ² '% chang
	Uganda	4 digits				
		6305	Sacks and bags, used for packing goods	2.14	2.57	20.49
		4819	Cartons, boxes, etc; box files, etc, of paper, paperboard, etc	3.53	2.50	-29.20
		5607	Twine, cordage, rope and cables	1.07	2.29	114.21
		2712	Petroleum jelly; paraffin wax and other mineral waxes, etc	2.10	2.01	-3.95
		3920	Other plates, of plastics, not reinforced, etc	1.03	1.70	65.06
		2207	Ethyl alcohol, undenatured of >=80% alcohol, denatured spirits	2.96	1.39	-53.07
		3215	Printing ink, writing or drawing ink and other inks	0.12	0.89	614.30
		7210	Rolled iron or non-alloy steel, >=600mm wide, clad, plated or coated	1.17	0.85	-27.83
		2306	Oil-cake and other solid residues, of vegetable fats	0.54	0.82	52.04
		1006	Rice	9.55	0.81	-91.52
		1003	Barley	0.00	0.74	#DIV/0!
		0805	Citrus fruit, fresh or dried	0.00	0.73	#DIV/0!
		8504	Electrical transformers, static converters and inductors	0.69	0.62	-9.74
		8429	Self-propelled bulldozers, angle dozers, graders, levellers, etc	1.97	0.59	-70.02
		6402	Other footwear with outer soles and uppers of rubber or plastics	0.35	0.58	67.25
	Burundi	2 digits				
		25	Salt; sulphur; earth & stone; plastering material; lime & cement	16.77	11.01	-34.34
		31	Fertilisers	0.32	5.25	1,566.0
		70	Glass and glassware	0.00	4.94	#DIV/0
		15	Animal/vegetable fats & oil & their cleavage products, etc	4.43	3.93	-11.39
		12	Oil seed, oleaginous fruits; miscellaneous grain, seed, fruit, etc	0.45	3.79	746.90
		27	Mineral fuels, oils & product of their distillation,etc	2.71	2.59	-4.25
		48	Paper & paperboard; art of paper pulp, paper/paperboard	0.58	2.25	287.01
		72	Iron and steel	2.16	2.20	1.97
		39	Plastics and articles thereof	3.53	2.10	-40.44
		84	Nuclear reactors, boilers, machinery & mechanical appliance; parts	1.08	1.65	52.85
		-				
		10	Cereals	1.65	1.09	-34.12
		33	Essential oils & resinoids; perfumery, cosmetic/toilet preparations	0.83	0.88	6.27
		63	Other made up textile articles; sets; worn clothing, etc	4.29	0.81	-81.06
		19	Preparations of cereal, flour, starch/milk; pastry cooks' products	1.07	0.56	-48.32
		73	Articles of iron and steel	0.31	0.48	53.18
		44	Wood and articles of wood; wood charcoal	0.05	0.42	666.34
		34	Soap, organic surface-active agents, washing preparations, etc	0.21	0.30	45.69
		87	Vehicles other than railway/tramway roll-stock, parts & accessories	0.37	0.28	-24.18
		90	Optical, photographic, cinematography, measuring, checking, precision, medical or surgical instruments and apparatus; parts and accessories thereof	0.01	0.20	1,476.1
		22	Beverages, spirits and vinegar	0.27	0.16	-41.43
		4 digits				
		2523	Portland cement, aluminous cement, persulphate cement, etc	14.21	8.21	-42.24
		7010	Carboys, bottles, flasks Ampoules, etc; stoppers, lids, of glass	0.00	4.94	-
		1211	Plants and parts of plants, of a kind used in perfumery, pharmacy	0.00	3.75	-

TABLE 7C: INTRA-EAC DOMESTIC EXPORTS OF THE MAJOR TWENTY PRODUCTS, 2015 COMPARED TO 2014 (US\$, MILLION)

Partner State	Country of Destination	Hs Level	Description of Goods	2014	2015	2015/14 '% change
	Burundi	4 digits				
		1518	Inedible mixtures of animal or vegetable fats of nes specified	4.35	3.23	-25.74
		2501	Salt/pure sodium chloride whether or not containing anti-caking agents; seawater	2.54	2.70	6.66
		3105	Mineral or chemical fertilizers, nes; other fertilizers; goods =<10kg	0.00	2.66	-
		3102	Mineral or chemical fertilizers, nitrogenous	0.29	2.59	794.82
		4821	Paper or paperboard labels of all kinds, whether or not printed	0.23	1.70	656.09
		2712	Petroleum jelly; paraffin wax and other mineral waxes, etc	1.79	1.44	-19.40
		7210	Rolled iron or non-alloy steel, >=600mm wide, clad, plated or coated	1.34	1.27	-5.16
		3923	Articles for conveyance or packing of goods, of plastics	2.99	1.13	-62.12
		1005	Maize(corn)	1.57	1.03	-34.25
		2710	Petroleum oils and oils obtained from bituminous minerals, other than crude	0.82	0.98	18.84
		6305	Sacks and bags, used for packing goods	0.78	0.77	-1.82
		8432	Machinery for soil preparation/cultivation; lawn/sports-ground rollers	0.00	0.62	-
		3304	Beauty, make-up, skin-care (incl. suntan), manicure preparations	0.56	0.59	5.70
		1905	Bread, pastry, cakes, etc; communion wafers, rice paper, etc	1.07	0.55	-48.95
		3924	Tableware, kitchenware and toilet articles, of plastics	0.33	0.54	61.48
		1516	Animal or vegetable fats and oils and fractions, hydrogenated, etc	0.00	0.49	26,515.6
		4820	Registers, account books, etc; albums for samples, of paper, paperboard	0.10	0.46	379.02
	Rwanda	2 digits				
		85	Electrical machinery equipment parts thereof; sound recorder, etc	0.51	18.98	3,636.23
		70	Glass and glassware	2.06	6.52	216.12
		31	Fertilisers	0.22	4.52	1,971.99
		27	Mineral fuels, oils & product of their distillation,etc	4.48	3.95	-12.00
		72	Iron and steel	2.82	3.67	29.95
		48	Paper & paperboard; art of paper pulp, paper/paperboard	1.09	1.51	39.08
		19	Preparations of cereal, flour, starch/milk; pastry cooks' products	1.85	1.21	-34.71
		22	Beverages, spirits and vinegar	1.38	1.16	-15.83
		63	Other made up textile articles; sets; worn clothing etc	1.38	1.01	-26.55
		33	Essential oils & resinoids; perfumery, cosmetic/toilet preparations	0.58	0.87	48.41
		11	Products of the milling industry; malt; starches; insulin; wheat gluten	0.91	0.73	-19.47
		39	Plastics and articles thereof	2.75	0.63	-76.96
		34	Soap, organic surface-active agents, washing preparations, etc	0.42	0.63	50.62
		73	Articles of iron and steel	0.34	0.62	83.42
		32	Tanning/dyeing extract; tannins & derivatives; pigments etc	0.60	0.45	-24.84
		84	Nuclear reactors, boilers, machinery & mechanical appliance; parts	1.58	0.38	-76.11
		87	Vehicles other than railway/tramway roll-stock, parts & accessories	0.00	0.35	7,063.47
		25	Salt; sulphur; earth & stone; plastering material; lime & cement	5.21	0.27	-94.88
		15	Animal/vegetable fats & oil & their cleavage products; etc	1.58	0.15	-90.65
	I	03	Fish & crustacean, mollusc & other aquatic invertebrate	0.31	0.11	-63.51

TABLE 7C: INTRA-EAC DOMESTIC EXPORTS OF THE MAJOR TWENTY PRODUCTS, 2015 COMPARED TO 2014 (US\$, MILLION)

Partner State	Country of Destination	Hs Level	Description of Goods	2014	2015	2015/14 '% change
	Rwanda	4 digits				
		8536	Electrical apparatus for switching electrical circuits, =<1000v	0.01	18.45	145,411.80
		7010	Carboys, bottles, flasks Ampoules, etc; stoppers, lids, of glass	2.03	6.49	219.49
		3102	Mineral or chemical fertilizers, nitrogenous	0.00	3.80	-
		2712	Petroleum jelly; paraffin wax and other mineral waxes, etc	3.48	2.94	-15.43
		1905	Bread, pastry, cakes, etc; communion wafers, rice paper, etc	1.85	1.21	-34.70
		7209	Cold-rolled iron or non-alloy steel, >=600mm wide	0.00	1.17	-
		7213	Iron/steel bars and rods, hot-rolled, in irregularly wound coils	2.02	0.98	-51.53
		6305	Sacks and bags, used for packing goods	1.32	0.80	-39.25
		4821	Paper or paperboard labels of all kinds, whether or not printed	0.16	0.80	392.97
		7214	Iron/steel bars and rods, forged, etc (incl. twisted), uncoiled	0.47	0.79	68.53
		1108	Starches and inulin	0.62	0.73	17.57
		3105	Mineral or chemical fertilizers, nes; other fertilizers; goods =<10kg	0.11	0.72	530.20
		7210	Rolled iron or non-alloy steel, >=600mm wide, clad, plated or coated	0.00	0.67	-
		2202	Waters (incl. mineral and aerated), with added sugar(incl. Sweetened)	1.27	0.53	-58.35
		3306	Preparations for oral or dental hygiene (incl. denture fixative)	0.29	0.53	80.96
		4804	Uncoated kraft paper and paperboard, in rolls or sheets (excl. 48.02+03)	0.34	0.46	34.41
		3209	Paints and varnishes, in an aqueous medium	0.60	0.44	-26.15
		3924	Tableware, kitchenware and toilet articles, of plastics	2.24	0.41	-81.76
		2701	Coal; briquettes, ovoids and similar solid fuels manufactured from coal	0.00	0.41	-
		7306	Other tubes, pipes and hollow profiles of iron or steel, welded, nes	0.16	0.41	155.83
	Kenya	2 digits				
		09	Coffee, tea, mate and spices	11.94	13.00	8.88
		41	Raw hides and skins (other than furskins) and leather	0.08	1.62	1977.07
		72	Iron and steel	0.11	0.11	-1.86
		96	Miscellaneous manufactured articles	0.00	0.03	1501.63
		76	Aluminium and articles thereof	0.00	0.03	31627.68
		87	Vehicles other than railway or tramway rollingstock, and parts and accessories thereof	0.02	0.02	0.78
		39	Plastics and articles thereof	0.05	0.02	-66.50
		17	Sugars and sugar confectionery	0.04	0.01	-67.13
		84	Nuclear reactors, boilers, machinery and mechanical appliances; parts thereof	0.01	0.01	38.81
		69	Ceramic products		0.01	_
		70	Ceramic products	0.03	0.01	-69.24
		85	Electrical machinery and equipment and parts thereof; sound recorders and reproducers, television image and sound recorders and reproducers, and parts and accessories of such articles	0.43	0.00	-99.67
		25	Salt; sulphur; earths and stone; plastering materials, lime and cement		0.00	-
		63	Other made up textile articles; sets; worn clothing and worn textile articles; rags	0.00	0.00	-55.22
			textile di ticles, rugs		l .	

TABLE 7C: INTRA-EAC DOMESTIC EXPORTS OF THE MAJOR TWENTY PRODUCTS, 2015 COMPARED TO 2014 (USS. MILLION)

Partner State	Country of Destination	Hs Level	Description of Goods	2014	2015	2015/14 '% change
	Kenya	2 digits				
		94	Furniture; bedding, mattresses, mattress supports, cushions and similar stuffed furnishings; lamps and lighting fittings, not elsewhere specified or included; illuminated signs, illuminated name-plates and the like	0.00	-	
		48	Paper and paperboard; articles of paper pulp of paper or of paperboard	0.01	0.00	-96.32
		4 digits				-
		0902	Tea, whether or not flavoured.	11.94	12.51	4.75
		4101	Raw hides and skins of bovine (including buffalo) or equine animals (fresh, or salted)	0.08	0.88	1040.47
		4103	Other raw hides and skins (fresh, or salted, dried, limed, pickled or otherwise preserved)		0.70	-
		0901	Coffee, whether or not roasted or decaffeinated; coffee husks and skins; coffee substitutes containing coffee	0.66	0.49	-24.86
		7204	Ferrous waste and scrap; remelting scrap ingots of iron or steel.	0.11	0.11	-1.86
		4106	Tanned or crust hides and skins of other animals, without wool or hair on		0.04	-
		9605	Travel sets for personal toilet, sewing or shoe or clothes cleaning.		0.03	-
		7613	Aluminium containers for compressed or liquefied gas.	0.00	0.03	31627.6
		8703	Motor cars and other motor vehicles principally designed for the transport of persons	0.39	0.02	-93.65
		1704	Sugar confectionery (including white chocolate), not containing cocoa.	0.04	0.01	-65.75
		6902	Refractory bricks, blocks, tiles and similar refractory ceramic constructional goods		0.01	-
		3915	Waste, parings and scrap, of plastics.	0.00	0.01	176.74
		7010	Carboys, bottles, flasks, jars, pots, phials, ampoules and other containers, of glass	0.10	0.01	-91.64
		8473	Parts and accessories (other than covers, carrying cases and the like) suitable for use		0.01	-
		3923	Articles for the conveyance or packing of goods, of plastics; stoppers, lids, caps	0.27	0.01	-97.38
		8440	Book-binding machinery, including book-sewing machines.		0.01	-
		2504	Natural graphite.		0.00	-
		6309	Worn clothing and other worn articles.		0.00	-
		7323	Table, kitchen or other household articles and parts thereof, of iron or steel; iron or		0.00	-
		8548	Waste and scrap of primary cells, primary batteries and electric accumulators	0.00	0.00	-75.10
	Rwanda	2 digits				
		34	Soap, organic surface-active agents, washing preparations, lubricating preparations, artificial waxes, prepared waxes, polishing or scouring preparations, candles and similar articles, modelling pastes,	2.25	2.97	32.30
		73	Articles of iron or steel	0.06	0.33	434.13
		21	Miscellaneous edible preparations	0.06	0.25	308.31
		33	Essential oils and resinoids; perfumery, cosmetic or toilet preparations	0.13	0.23	78.60
		85	Electrical machinery and equipment and parts thereof; sound recorders and reproducers, television image and sound recorders and reproducers, and parts and accessories of such articles	0.43	0.17	-60.14

 TABLE 7C:
 INTRA-EAC DOMESTIC EXPORTS OF THE MAJOR TWENTY PRODUCTS, 2015 COMPARED TO 2014
 (US\$, MILLION)

Partner State	Country of Destination	Hs Level	Description of Goods	2014	2015	2015/14 '% change
	Rwanda	2 digits				
		87	Vehicles other than railway or tramway rollingstock, and parts and accessories thereof	0.02	0.16	572.04
		72	Iron and steel	0.11	0.12	11.55
		84	Nuclear reactors, boilers, machinery and mechanical appliances; parts thereof	0.01	0.10	881.12
		39	Plastics and articles thereof	0.05	0.09	91.05
		22	Beverages, spirits and vinegar	0.05	0.08	65.78
		81	Other base metals; cermets; articles thereof	0.03	0.06	66.24
		08	Edible fruit and nuts; peel of citrus fruit or melons	0.08	0.06	-28.07
		07	Edible vegetables and certain roots and tubers	0.00	0.05	4330.88
		96	Miscellaneous manufactured articles	0.00	0.04	2156.69
		41	Raw hides and skins (other than furskins) and leather	0.08	0.03	-57.89
		28	Inorganic chemicals; organic or inorganic compounds of precious metals, of rare-earth metals, of radioactive elements or of isotopes	0.04	0.03	-26.16
		52	Cotton	0.07	0.03	-56.38
		70	Ceramic products	0.03	0.02	-27.94
		76	Aluminium and articles thereof	0.00	0.02	21357.16
		27	Mineral fuels, mineral oils and products of their distillation; bituminous substances; mineral waxes	0.03	0.01	-65.96
		4 digits		0.00		
		3401	Soap; organic surface-active products and preparations for use as soap, in the form of b	2.24	2.88	28.62
		2106	Food preparations not elsewhere specified or included.	0.06	0.25	308.31
		7311	Containers for compressed or liquefied gas, of iron or steel.	0.06	0.21	230.53
		3302	Mixtures of odoriferous substances and mixtures (including alcoholic solutions)	0.07	0.16	113.82
		8548	Waste and scrap of primary cells, primary batteries and electric accumulators	0.00	0.15	3031.89
		8703	Motor cars and other motor vehicles principally designed for the transport of persons	0.39	0.15	-61.88
		7204	Ferrous waste and scrap; remelting scrap ingots of iron or steel.	0.11	0.11	1.07
		3402	Organic surface-active agents (other than soap);		0.09	-
		8471	Automatic data processing machines and units thereof;		0.07	-
		7307	Tube or pipe fittings (for example, couplings, elbows, sleeves)		0.07	-
		3925	Builders' ware of plastics, not elsewhere specified or included.	0.15	0.07	-50.01
		3303	Perfumes and toilet waters.		0.06	-
		8112	Beryllium, chromium, germanium, vanadium, gallium, hafnium, indium, niobium (columbium)	0.13	0.06	-55.20
		7308	Structures (excluding prefabricated buildings of heading 94.06) and parts of structures	0.00	0.05	1460.36
		0805	Citrus fruit, fresh or dried.		0.05	-
		9605	Travel sets for personal toilet, sewing or shoe or clothes cleaning.		0.04	-
		0713	Dried leguminous vegetables, shelled, whether or not skinned or split.		0.03	-
		2203	Beer made from malt.	0.04	0.03	-23.35

TABLE 7D: MAJOR DOMESTIC EXPORTS OF EAC COUNTRIES 2014 (US\$ MILLION)

Partner State	HS level	Description of Goods	FOB Values
Uganda	2 digits		
	09	Coffee, tea, mate and spices	498.03
	03	Fish & crustacean, mollusc & other aquatic invertebrate	134.49
	72	Iron and steel	89.87
	25	Salt; sulphur; earth & stone; plastering material; lime & cement	89.85
	41	Raw hides and skins (other than furskins) and leather	73.76
	15	Animal/vegetable fats & oils & their cleavage products; etc	73.43
	24	Tobacco and manufactured tobacco substitutes	63.99
	12	Oil seed, oleaginous fruits; miscellaneous grain, seed, fruit etc	61.30
	18	Cocoa and cocoa preparations	59.43
	06	Live tree & other plant; bulb, root; cut flowers etc	57.61
	11	Products of the milling industry; malt; starches; inulin; wheat gluten	47.39
	27	Mineral fuels, oils & product of their distillation; etc	35.70
	34	Soap, organic surface-active agents, washing preparations, etc	35.65
	10	Cereals	35.26
	07	Edible vegetables and certain roots and tubers	34.48
	22	Beverages, spirits and vinegar	30.35
	04	Dairy products; birds' eggs; natural honey; edible products nes	28.89
	73	Articles of iron or steel	28.35
	17	Sugars and sugar confectionery	25.35
	52	Cotton	21.96
	4 digits		
	0901	Coffee; coffee husks and skins; coffee substitutes containing coffee	410.02
	0304	Fish fillets and other fish meat, fresh, chilled or frozen	97.65
	2523	Portland cement, aluminous cement, persulphate cement, etc	86.31
	0902	Tea	84.49
	2401	Unmanufactured tobacco; tobacco refuse	60.45
	1801	Cocoa beans, whole or broken, raw or roasted	59.43
	0602	Other live plants, cuttings and slips, mushroom spawn	56.36
	1207	Other oil seeds and oleaginous fruits	56.31
	1516	Animal or vegetable fats and oils and fractions, hydrogenated, etc	50.31
	7210	Rolled iron or non-alloy steel, >=600mm wide, clad, plated or coated	47.15
	4104	Leather of bovine or equine animals, without hair on	42.52
	0305	Fish, salted, dried; smoked fish; fish meal fit for human consumption	36.42
	2716	Electrical energy	34.18
	7214	Iron/steel bars and rods, forged, etc (incl. twisted), uncoiled	31.08
	3401	Soap; organic surface-active products in bars, etc; paper with soap,etc	30.76
	4106	Goat or kid skin leather, without hair on	29.97
	1005	Maize(corn)	28.56
	1101	Wheat or meslin flour	28.28
	1701	Cane or beet sugar and chemically pure sucrose, in solid form	24.77
	0713	Dried leguminous vegetables, shelled	19.58
vanda	2 digits		
	26	Ores, slag and ash	201.88
	09	Coffee, tea, mate and spices	118.44
	11	Products of the milling industry; malt; starches; inulin; wheat gluten	27.29

TABLE 7D: MAJOR DOMESTIC EXPORTS OF EAC COUNTRIES 2014 (US\$ MILLION)

Partner State	HS level	Description of Goods	FOB Values
Rwanda	2 digits		
	41	Raw hides and skins (other than furskins) and leather	14.11
	72	Iron and steel	11.83
	71	Natural or cultured pearls, precious or semi-precious stones, precious metals, metals clad with precious metal, and articles thereof; imitation jewellery; coin	7.89
	01	Live animals	7.51
	85	Electrical machinery and equipment and parts thereof; sound recorders and reproducers, television image and sound recorders and reproducers, and parts and accessories of such articles	6.81
	25	Salt; sulphur; earths and stone; plastering materials, lime and cement	5.39
	88	Aircraft, spacecraft, and parts thereof	4.36
	84	Nuclear reactors, boilers, machinery and mechanical appliances; parts thereof	3.65
	90	Optical, photographic, cinematographic, measuring, checking, precision, medical or surgical instruments and apparatus; parts and accessories thereof	3.65
	07	Edible vegetables and certain roots and tubers	3.18
	23	Residues and waste from the food industries; prepared animal fodder	3.03
	69	Ceramic products	2.98
	94	Furniture; bedding, mattresses, mattress supports, cushions and similar stuffed furnishings; lamps and lighting fittings, not elsewhere specified or included; illuminated signs, illuminated name-plates and the like	2.83
	22	Beverages, spirits and vinegar	2.17
	39	Plastics and articles thereof	2.07
	12	Oil seeds and oleaginous fruits; miscellaneous grains, seeds and fruit; industrial or medicinal plants; straw and fodder	2.01
	81	Other base metals; cermets; articles thereof	1.99
	4 digits		
	2615	Niobium, tantalum, vanadium or zirconium ores and concentrates.	103.13
	2609	Tin ores and concentrates.	71.56
	0901	Coffee, whether or not roasted or decaffeinated; coffee husks and skins; coffee substitutes containing coffee	60.72
	0902	Tea, whether or not flavoured.	57.71
	2611	Tungsten ores and concentrates.	25.74
	1101	Wheat or meslin flour.	16.40
	7210	Flat-rolled products of iron or non-alloy steel, of a width of 600 mm or more, clad, plated or coated	9.67
	4101	Raw hides and skins of bovine (including buffalo) or equine animals (fresh, or salted)	8.04
	7108	Gold (including gold plated with platinum) unwrought or in semi-manufactured forms, or	7.60
	1102	Cereal flours other than of wheat or meslin.	7.28
	1102		1
	0102	Live bovine animals.	7.27
	+		
	0102	Live bovine animals.	7.27
	0102 8517	Live bovine animals. Electrical apparatus for line telephony or line telegraphy, including line telephone set Other raw hides and skins (fresh, or salted, dried, limed, pickled or otherwise	7.27 5.57
	0102 8517 4103	Live bovine animals. Electrical apparatus for line telephony or line telegraphy, including line telephone set Other raw hides and skins (fresh, or salted, dried, limed, pickled or otherwise preserved	7.27 5.57 4.91
	0102 8517 4103 8803	Live bovine animals. Electrical apparatus for line telephony or line telegraphy, including line telephone set Other raw hides and skins (fresh, or salted, dried, limed, pickled or otherwise preserved Parts of goods of heading 88.01 or 88.02.	7.27 5.57 4.91 4.36
	0102 8517 4103 8803 2523	Live bovine animals. Electrical apparatus for line telephony or line telegraphy, including line telephone set Other raw hides and skins (fresh, or salted, dried, limed, pickled or otherwise preserved Parts of goods of heading 88.01 or 88.02. Portland cement, aluminous cement, slag cement, supersulphate cement, etc	7.27 5.57 4.91 4.36 4.23
	0102 8517 4103 8803 2523 9018	Live bovine animals. Electrical apparatus for line telephony or line telegraphy, including line telephone set Other raw hides and skins (fresh, or salted, dried, limed, pickled or otherwise preserved Parts of goods of heading 88.01 or 88.02. Portland cement, aluminous cement, slag cement, supersulphate cement, etc Instruments and appliances used in medical, surgical, dental or veterinary sciences	7.27 5.57 4.91 4.36 4.23 3.26

TABLE 7D: MAJOR DOMESTIC EXPORTS OF EAC COUNTRIES 2014 (US\$ MILLION)

Partner State	HS level	Description of Goods	FOB Values
Rwanda	4 digits		
	9404	Mattress supports; articles of bedding and similar furnishing (for example, mattresses,	2.68
Burundi	2 digits		
	09	Coffee, tea, mate and spices	65.2
	71	Natural/cultured pearls, prec stones & metals, coin, etc	24.5
	30	Pharmaceutical products	11.3
	90	Optical, photographic, cinematographic, measuring, checking, precision, etc instruments and apparatus; parts and accessories thereof	10.7
	34	Soap, organic surface-active agents, washing preparations, etc	7.7
	39	Plastics and articles thereof	5.9
	22	Beverages, spirits and vinegar	5.7
	11	Products of the milling industry; malt; starches; insulin; wheat gluten	4.7
	70	Glass and glassware	3.7
	24	Tobacco and manufactured tobacco substitutes	3.3
	41	Raw hides and skins (other than furskins) and leather	3.2
	72	Iron and steel	2.9
	26	Ores, slag and ash	2.2
	87	Vehicles other than railway/tramway roll-stock, parts & accessories	1.3
	85	Electrical machinery equipment parts thereof, sound recorder, etc	0.7
	23	Residues & waste from the food industries; prepared animal fodder	0.7
	84	Nuclear reactors, boilers, machinery & mechanical appliance, parts	0.7
	73	Articles of iron and steel	0.5
	03	Fish & crustacean, mollusc & other aquatic invertebrate	0.3
	40	Rubber and articles thereof	0.3
	4 digits		
	2710	Petroleum oils and oils obtained from bituminous minerals, other than crude; preparation:	333.8
	0901	Coffee, whether or not roasted or decaffeinated; coffee husks and skins; coffee substitutes containing coffee:	51.7
	3004	Medicaments (excluding goods of heading 30.02, 30.05 or 30.06)	37.2
	8703	Motor cars and other motor vehicles principally designed for the transport of persons	28.6
	8704	Motor vehicles for the transport of goods:	27.4
	7108	Gold (including gold plated with platinum) unwrought or in semi-manufactured forms,	24.5
	2523	Portland cement, aluminous cement, slag cement, supersulphate cement, etc:	19.7
	1001	Wheat and meslin.:	19.0
	8517	Electrical apparatus for line telephony or line telegraphy, including line telephone set:	18.7
	3105	Mineral or chemical fertilisers containing two or three of the fertilising elements	17.6
	8429	Self-propelled bulldozers, angle dozers, graders, levellers, scrapers, mechanical shovels:	14.5
	0902	Tea, whether or not flavoured:	13.5
	8544	Insulated (including enamelled or anodised) wire, cable (including co-axial cable) and	13.4
	3006	Pharmaceutical goods specified in note 4 to this chapter:	11.3
	7210	Flat-rolled products of iron or non-alloy steel, of a width of 600 mm or more, clad, plated or coated:	11.1
	9018	Instruments and appliances used in medical, surgical, dental or veterinary sciences:	10.5
	1		
	6304	Other furnishing articles, excluding those of heading 94.04.:	9.7
	6304 1107	Other furnishing articles, excluding those of heading 94.04.: Malt, whether or not roasted:	9.7

TABLE 7D: MAJOR DOMESTIC EXPORTS OF EAC COUNTRIES 2014 (US\$ MILLION)

Partner State	HS level	Description of Goods	FOB Values
Rwanda	2 digits		
	3002	Human blood; animal blood prepared for therapeutic, prophylactic or diagnostic uses;:	7.8
Tanzania	2 digits		
	28	Inorganic chemicals; compounds of precious metals, radioactive elements, etc	124.58
	84	Nuclear reactors, boilers, machinery & mechanical appliance; parts	55.40
	34	Soap, organic surface-active agents, washing preparations, etc	44.89
	39	Plastics and articles thereof	5.9
	22	Beverages, spirits and vinegar	5.7
	11	Products of the milling industry; malt; starches; insulin; wheat gluten	4.7
	70	Glass and glassware	3.7
	24	Tobacco and manufactured tobacco substitutes	3.3
	41	Raw hides and skins (other than furskins) and leather	3.2
	72	Iron and steel	2.9
	26	Ores, slag and ash	2.2
	87	Vehicles other than railway/tramway roll-stock, parts & accessories	1.3
	85	Electrical machinery equipment parts thereof, sound recorder, etc	0.7
	23	Residues & waste from the food industries; prepared animal fodder	0.7
	84	Nuclear reactors, boilers, machinery & mechanical appliance, parts	0.7
	73	Articles of iron and steel	0.5
	03	Fish & crustacean, mollusc & other aquatic invertebrate	0.3
	40	Rubber and articles thereof	0.3
	4 digits		
	2710	Petroleum oils and oils obtained from bituminous minerals, other than crude; preparation:	333.8
	0901	Coffee, whether or not roasted or decaffeinated; coffee husks and skins; coffee substitutes containing coffee:	51.7
	3004		51.7 37.2
		substitutes containing coffee: Medicaments (excluding goods of heading 30.02, 30.05 or 30.06)	
	3004	substitutes containing coffee:	37.2
	3004 8703	substitutes containing coffee: Medicaments (excluding goods of heading 30.02, 30.05 or 30.06) Motor cars and other motor vehicles principally designed for the transport of persons	37.2 28.6
	3004 8703 8704	substitutes containing coffee: Medicaments (excluding goods of heading 30.02, 30.05 or 30.06) Motor cars and other motor vehicles principally designed for the transport of persons Motor vehicles for the transport of goods:	37.2 28.6 27.4
	3004 8703 8704 7108	substitutes containing coffee: Medicaments (excluding goods of heading 30.02, 30.05 or 30.06) Motor cars and other motor vehicles principally designed for the transport of persons Motor vehicles for the transport of goods: Gold (including gold plated with platinum) unwrought or in semi-manufactured forms,	37.2 28.6 27.4 24.5
	3004 8703 8704 7108 2523	substitutes containing coffee: Medicaments (excluding goods of heading 30.02, 30.05 or 30.06) Motor cars and other motor vehicles principally designed for the transport of persons Motor vehicles for the transport of goods: Gold (including gold plated with platinum) unwrought or in semi-manufactured forms, Portland cement, aluminous cement, slag cement, supersulphate cement, etc:	37.2 28.6 27.4 24.5 19.7
	3004 8703 8704 7108 2523 1001	substitutes containing coffee: Medicaments (excluding goods of heading 30.02, 30.05 or 30.06) Motor cars and other motor vehicles principally designed for the transport of persons Motor vehicles for the transport of goods: Gold (including gold plated with platinum) unwrought or in semi-manufactured forms, Portland cement, aluminous cement, slag cement, supersulphate cement, etc: Wheat and meslin.:	37.2 28.6 27.4 24.5 19.7
	3004 8703 8704 7108 2523 1001 8517	substitutes containing coffee: Medicaments (excluding goods of heading 30.02, 30.05 or 30.06) Motor cars and other motor vehicles principally designed for the transport of persons Motor vehicles for the transport of goods: Gold (including gold plated with platinum) unwrought or in semi-manufactured forms, Portland cement, aluminous cement, slag cement, supersulphate cement, etc: Wheat and meslin.: Electrical apparatus for line telephony or line telegraphy, including line telephone set:	37.2 28.6 27.4 24.5 19.7 19.0 18.7
	3004 8703 8704 7108 2523 1001 8517 3105	substitutes containing coffee: Medicaments (excluding goods of heading 30.02, 30.05 or 30.06) Motor cars and other motor vehicles principally designed for the transport of persons Motor vehicles for the transport of goods: Gold (including gold plated with platinum) unwrought or in semi-manufactured forms, Portland cement, aluminous cement, slag cement, supersulphate cement, etc: Wheat and meslin.: Electrical apparatus for line telephony or line telegraphy, including line telephone set: Mineral or chemical fertilisers containing two or three of the fertilising elements	37.2 28.6 27.4 24.5 19.7 19.0 18.7 17.6
	3004 8703 8704 7108 2523 1001 8517 3105 8429	substitutes containing coffee: Medicaments (excluding goods of heading 30.02, 30.05 or 30.06) Motor cars and other motor vehicles principally designed for the transport of persons Motor vehicles for the transport of goods: Gold (including gold plated with platinum) unwrought or in semi-manufactured forms, Portland cement, aluminous cement, slag cement, supersulphate cement, etc: Wheat and meslin.: Electrical apparatus for line telephony or line telegraphy, including line telephone set: Mineral or chemical fertilisers containing two or three of the fertilising elements Self-propelled bulldozers, angle dozers, graders, levellers, scrapers, mechanical shovels:	37.2 28.6 27.4 24.5 19.7 19.0 18.7 17.6
	3004 8703 8704 7108 2523 1001 8517 3105 8429 0902	substitutes containing coffee: Medicaments (excluding goods of heading 30.02, 30.05 or 30.06) Motor cars and other motor vehicles principally designed for the transport of persons Motor vehicles for the transport of goods: Gold (including gold plated with platinum) unwrought or in semi-manufactured forms, Portland cement, aluminous cement, slag cement, supersulphate cement, etc: Wheat and meslin.: Electrical apparatus for line telephony or line telegraphy, including line telephone set: Mineral or chemical fertilisers containing two or three of the fertilising elements Self-propelled bulldozers, angle dozers, graders, levellers, scrapers, mechanical shovels: Tea, whether or not flavoured:	37.2 28.6 27.4 24.5 19.7 19.0 18.7 17.6 14.5
	3004 8703 8704 7108 2523 1001 8517 3105 8429 0902 8544	substitutes containing coffee: Medicaments (excluding goods of heading 30.02, 30.05 or 30.06) Motor cars and other motor vehicles principally designed for the transport of persons Motor vehicles for the transport of goods: Gold (including gold plated with platinum) unwrought or in semi-manufactured forms, Portland cement, aluminous cement, slag cement, supersulphate cement, etc: Wheat and meslin.: Electrical apparatus for line telephony or line telegraphy, including line telephone set: Mineral or chemical fertilisers containing two or three of the fertilising elements Self-propelled bulldozers, angle dozers, graders, levellers, scrapers, mechanical shovels: Tea, whether or not flavoured: Insulated (including enamelled or anodised) wire, cable (including co-axial cable) and	37.2 28.6 27.4 24.5 19.7 19.0 18.7 17.6 14.5 13.5
	3004 8703 8704 7108 2523 1001 8517 3105 8429 0902 8544 3006	substitutes containing coffee: Medicaments (excluding goods of heading 30.02, 30.05 or 30.06) Motor cars and other motor vehicles principally designed for the transport of persons Motor vehicles for the transport of goods: Gold (including gold plated with platinum) unwrought or in semi-manufactured forms, Portland cement, aluminous cement, slag cement, supersulphate cement, etc: Wheat and meslin.: Electrical apparatus for line telephony or line telegraphy, including line telephone set: Mineral or chemical fertilisers containing two or three of the fertilising elements Self-propelled bulldozers, angle dozers, graders, levellers, scrapers, mechanical shovels: Tea, whether or not flavoured: Insulated (including enamelled or anodised) wire, cable (including co-axial cable) and Pharmaceutical goods specified in note 4 to this chapter: Flat-rolled products of iron or non-alloy steel, of a width of 600 mm or more, clad,	37.2 28.6 27.4 24.5 19.7 19.0 18.7 17.6 14.5 13.5 13.4 11.3
	3004 8703 8704 7108 2523 1001 8517 3105 8429 0902 8544 3006 7210	substitutes containing coffee: Medicaments (excluding goods of heading 30.02, 30.05 or 30.06) Motor cars and other motor vehicles principally designed for the transport of persons Motor vehicles for the transport of goods: Gold (including gold plated with platinum) unwrought or in semi-manufactured forms, Portland cement, aluminous cement, slag cement, supersulphate cement, etc: Wheat and meslin.: Electrical apparatus for line telephony or line telegraphy, including line telephone set: Mineral or chemical fertilisers containing two or three of the fertilising elements Self-propelled bulldozers, angle dozers, graders, levellers, scrapers, mechanical shovels: Tea, whether or not flavoured: Insulated (including enamelled or anodised) wire, cable (including co-axial cable) and Pharmaceutical goods specified in note 4 to this chapter: Flat-rolled products of iron or non-alloy steel, of a width of 600 mm or more, clad, plated or coated:	37.2 28.6 27.4 24.5 19.7 19.0 18.7 17.6 14.5 13.5 13.4 11.3
	3004 8703 8704 7108 2523 1001 8517 3105 8429 0902 8544 3006 7210	substitutes containing coffee: Medicaments (excluding goods of heading 30.02, 30.05 or 30.06) Motor cars and other motor vehicles principally designed for the transport of persons Motor vehicles for the transport of goods: Gold (including gold plated with platinum) unwrought or in semi-manufactured forms, Portland cement, aluminous cement, slag cement, supersulphate cement, etc: Wheat and meslin.: Electrical apparatus for line telephony or line telegraphy, including line telephone set: Mineral or chemical fertilisers containing two or three of the fertilising elements Self-propelled bulldozers, angle dozers, graders, levellers, scrapers, mechanical shovels: Tea, whether or not flavoured: Insulated (including enamelled or anodised) wire, cable (including co-axial cable) and Pharmaceutical goods specified in note 4 to this chapter: Flat-rolled products of iron or non-alloy steel, of a width of 600 mm or more, clad, plated or coated: Instruments and appliances used in medical, surgical, dental or veterinary sciences:	37.2 28.6 27.4 24.5 19.7 19.0 18.7 17.6 14.5 13.5 13.4 11.3 11.1
	3004 8703 8704 7108 2523 1001 8517 3105 8429 0902 8544 3006 7210	substitutes containing coffee: Medicaments (excluding goods of heading 30.02, 30.05 or 30.06) Motor cars and other motor vehicles principally designed for the transport of persons Motor vehicles for the transport of goods: Gold (including gold plated with platinum) unwrought or in semi-manufactured forms, Portland cement, aluminous cement, slag cement, supersulphate cement, etc: Wheat and meslin.: Electrical apparatus for line telephony or line telegraphy, including line telephone set: Mineral or chemical fertilisers containing two or three of the fertilising elements Self-propelled bulldozers, angle dozers, graders, levellers, scrapers, mechanical shovels: Tea, whether or not flavoured: Insulated (including enamelled or anodised) wire, cable (including co-axial cable) and Pharmaceutical goods specified in note 4 to this chapter: Flat-rolled products of iron or non-alloy steel, of a width of 600 mm or more, clad, plated or coated: Instruments and appliances used in medical, surgical, dental or veterinary sciences: Other furnishing articles, excluding those of heading 94.04.:	37.2 28.6 27.4 24.5 19.7 19.0 18.7 17.6 14.5 13.5 13.4 11.3 11.1

 TABLE 7D : MAJOR DOMESTIC EXPORTS OF EAC COUNTRIES 2014 (US\$ MILLION)

Partner State	HS level	Description of Goods	FOB Values
Tanzania	2 digits		
	28	Inorganic chemicals; compounds of precious metals, radioactive elements, etc	124.58
	84	Nuclear reactors, boilers, machinery & mechanical appliance; parts	55.40
	34	Soap, organic surface-active agents, washing preparations, etc	44.89
	30	Pharmaceutical products	44.80
	87	Vehicles other than railway/tramway roll-stock, parts & accessories	34.26
	39	Plastics and articles thereof	33.17
	88	Aircraft, spacecraft, and parts of	31.93
	15	Animal/vegetable fats & oil & their cleavage products, etc	31.31
	25	Salt; sulphur; earth & stone; plastering material; lime & cement	27.36
	85	Electrical machinery equipment parts thereof; sound recorder, etc	23.68
	44	Wood and articles of wood; wood charcoal	19.58
	73	Articles of iron and steel	14.97
	76	Aluminium and articles thereof	14.18
	17	Sugars and sugar confectionery	14.08
	49	Printed books, newspapers, pictures & other product, etc	13.32
	27	Mineral fuels, oils & product of their distillation, etc	12.99
	94	Furniture; bedding, mattress, mattress support, cushion ,etc	12.71
	83	Miscellaneous articles of base metal	11.44
	48	Paper & paperboard; art of paper pulp, paper/paperboard	11.30
	04	Dairy products; birds' eggs; natural honey; edible products nes	10.67
	4 digits		
	2839	Silicates; commercial alkali metal silicates	114.43
	3004	Medicaments of mixed or unmixed products, for retail sale	41.47
	8802	Other aircraft (eg helicopters, aeroplanes); spacecraft, etc	30.48
	3401	Soap; organic surface-active products in bars, etc; paper with soap, etc	28.38
	3923	Articles for conveyance or packing of goods, of plastics	22.39
	8431	Parts suitable for use with the machinery of 84.25 to 84.30	21.04
	2523	Portland cement, aluminous cement, persulphate cement, etc	17.04
	3402	Non-soap surface-active agents; washing preparations in powder, liquid ,etc	14.64
	1517	Margarine; edible preparations of animal or vegetable fats or oils, nes	13.84
	1704	Sugar confectionery (incl. white chocolate), not containing cocoa	13.81
	8716	Trailers and semi-trailers; other vehicles, not mechanically propelled	12.47
	8507	Electric accumulators (incl. separators thereof)	11.63
	2710	Petroleum oils and oils obtained from bituminous minerals, other than crude	11.07
	4404	Hoopwood; split poles; piles, etc; wooden sticks, etc; chipwood	10.86
	8309	Stoppers, caps and lids, capsules for bottles Of base metal	9.91
	2501	Salt/pure sodium chloride whether or not containing ant-caking agents; seawater	9.75
	401	Milk and cream, not concentrated or sweetened	9.52
	1511	Palm oil and its fractions whether or not refined not chemically modified	9.13
	8479	Machines and mechanical appliances, having individual functions, nes	9.10
	7615	Table, kitchen, household and sanitary articles of aluminium	8.62
Kenya	2 digits		
	09	Coffee, tea, maté and spices.	1,316.02
	06	Live trees and other plants; bulbs, roots, etc	620.95
	07	Edible vegetables and certain roots and tubers.	239.95

TABLE 7D: MAJOR DOMESTIC EXPORTS OF EAC COUNTRIES 2014 (US\$ MILLION)

Partner State	HS level	Description of Goods	FOB Values
Kenya	2 digits		
	62	Articles of apparel and clothing accessories, not knitted or crotched	201.42
	24	Tobacco and manufactured tobacco substitutes.	191.39
	39	Plastics and articles thereof.	175.69
	25	Salt; sulphur; earths and stone; plastering material	168.87
	20	Preparations of vegetables, fruit, nuts or other parts of plants	133.40
	61	Articles of apparel and clothing accessories, knitted or crotched	126.23
	72	Iron and steel.	123.97
	28	Inorganic chemicals; organic or inorganic compound	111.88
	34	Soap, organic surface-active agents, washing preparations	103.78
	08	Edible fruit and nuts; peel of citrus fruit or melons	102.38
	26	Ores, slag and ash.	102.20
	15	Animal or vegetable fats and oils and their cleavage products;	95.58
	30	Pharmaceutical products.	94.11
	41	Raw hides and skins (other than furskins) and leather	87.84
	27	Mineral fuels, mineral oils and products of their distillation	73.26
	22	Beverages, spirits and vinegar.	73.02
	73	Articles of iron or steel.	67.29
	4 digits		
	0902	Теа	1,069.08
	0603	Cut flowers and flower buds for ornamental purpose	553.10
	0901	Coffee; coffee husks and skins; coffee substitutes	231.37
	6204	Women's or girls' suits, ensembles, jackets, dress	105.08
	2402	Cigars, cigarillos, cigarettes, etc, of tobacco or of tobacco substitutes	104.99
	0708	Leguminous vegetables, shelled or unshelled, fresh	99.30
	2523	Portland cement, aluminous cement, persulphate cement	93.51
	2836	Carbonates; peroxocarbonates; commercial ammonium	93.26
	3923	Articles for conveyance or packing of goods, of plastics	92.79
	7210	Rolled iron or non-alloy steel, >=600mm wide	83.09
	2614	Titanium ores	82.82
	3004	Medicaments of mixed or unmixed products, for retail sale	79.74
	2401	Unmanufactured tobacco; tobacco refuse	78.24
	0709	Other vegetables, fresh or chilled	77.20
	2710	Petroleum oils and oils obtained from bituminous minerals, other than crude; preparation	66.94
	0602	Other live plants, cuttings and slips, mushroom	66.65
	2008	Fruit, nuts and other parts of plants	62.42
	1704	Sugar confectionery (incl. white chocolate), not containing cocoa	60.79
	6203	Men's or boys' suits, ensembles, jackets, blazers,	56.54
	0804	Dates, figs, pineapplesetc, fresh or dried	51.79

 TABLE 7E: MAJOR DOMESTIC EXPORTS OF EAC COUNTRIES 2015 (US\$ MILLION)

Partner State	HS level	Description of Goods	FOB Values
Uganda	2 digits		
	09	Coffee, tea, mate and spices	476.89
	03	Fish & crustacean, mollusc & other aquatic invertebrate	116.99
	10	Cereals	90.60
	72	Iron and steel	80.45
	25	Salt; sulphur; earth & stone; plastering material; lime & cement	79.47
	07	Edible vegetables and certain roots and tubers	79.35
	24	Tobacco and manufactured tobacco substitutes	71.91
	12	Oil seed, oleaginous fruits; miscellaneous grain, seed, fruit, etc	69.30
	41	Raw hides and skins (other than furskins) and leather	63.02
	18	Cocoa and cocoa preparations	56.79
	06	Live tree & other plant; bulb, root; cut flowers etc	51.65
	15	Animal/vegetable fats & oils & their cleavage products, etc	51.47
	11	Products of the milling industry; malt; starches; inulin; wheat gluten	43.67
	04	Dairy products; birds' eggs; natural honey; edible products nes	40.34
	71	Natural/cultured pearls, prec stones & metals, coin, etc	35.75
	34	Soap, organic surface-active agents, washing preparations, etc	30.60
	22	Beverages, spirits and vinegar	27.13
	17	Sugars and sugar confectionery	26.89
	48	Paper & paperboard; art of paper pulp, paper/paperboard	24.91
	73	Articles of iron or steel	22.97
	4 digits		
	0901	Coffee; coffee husks and skins; coffee substitutes containing coffee	402.47
	0304	Fish fillets and other fish meat, fresh, chilled or frozen	78.93
	2523	Portland cement, aluminous cement, persulphate cement, etc	75.54
	0902	Теа	69.66
	1005	Maize(corn)	62.73
	0713	Dried leguminous vegetables, shelled	60.75
	2401	Unmanufactured tobacco; tobacco refuse	57.30
	1801	Cocoa beans, whole or broken, raw or roasted	56.65
	1207	Other oil seeds and oleaginous fruits	55.11
	0602	Other live plants, cuttings and slips, mushroom spawn	50.86
	7210	Rolled iron or non-alloy steel, >=600mm wide, clad, plated or coated	43.98
	4104	Leather of bovine or equine animals, without hair on	40.65
	0305	Fish, salted, dried; smoked fish; fish meal fit for human consumption	36.64
	7108	Gold, unwrought or in semi-manufactured forms, or in powder form	35.58
	1516	Animal or vegetable fats and oils and fractions, hydrogenated, etc	34.19
	3401	Soap; organic surface-active products in bars, etc; paper with soap,etc	26.04
	1701	Cane or beet sugar and chemically pure sucrose, in solid form	26.03
	1102	Cereal flours, (excl. wheat or meslin)	25.25
	0402	Milk and cream, concentrated or sweetened	23.43
	7214	Iron/steel bars and rods, forged, etc (incl. twisted), uncoiled	23.21
Kenya	2 digits		
	09	Coffee, tea, maté and spices.	1,470.50
	06	Live trees and other plants; bulbs, roots, etc	523.26
	07	Edible vegetables and certain roots and tubers.	235.58

TABLE 7E: MAJOR DOMESTIC EXPORTS OF EAC COUNTRIES 2015 (US\$ MILLION)

Partner State	HS level	Description of Goods	FOB Values
Kenya	2 digits		
	61	Articles of apparel and clothing accessories, knit	102.92
	28	Inorganic chemicals; organic or inorganic compound	87.81
	34	Soap, organic surface-active agents, washing preparations	80.54
	22	Beverages, spirits and vinegar.	79.89
	15	Animal or vegetable fats and oils and their cleavage products;	71.46
	27	Mineral fuels, mineral oils and products of their distillation	66.39
	41	Raw hides and skins (other than furskins) and leather	64.36
	49	Printed books, newspapers, pictures and other products	59.58
	4 digits		
	0902	Теа	1,247.78
	0603	Cut flowers and flower buds for ornamental purpose	475.59
	0901	Coffee; coffee husks and skins; coffee substitutes	210.00
	3004	Medicaments of mixed or unmixed products, for retail sale	101.04
	2402	Cigars, cigarillos, cigarettes, etc, of tobacco or of tobacco substitutes	95.66
	2614	Titanium ores	95.55
	0709	Other vegetables, fresh or chilled	90.38
	6204	Women's or girls' suits, ensembles, jackets, dress	87.69
	3923	Articles for conveyance or packing of goods, of plastics	87.32
	2523	Portland cement, aluminous cement, persulphate cement	87.11
	0708	Leguminous vegetables, shelled or unshelled, fresh	78.09
	7210	Rolled iron or non-alloy steel, >=600mm wide, clad	75.33
	2008	Fruit, nuts and other parts of plants	74.99
	0804	Dates, figs, pineapplesetc, fresh or dried	71.51
	2836	Carbonates; peroxocarbonates; commercial ammonium	65.49
	6203	Men's or boys' suits, ensembles, jackets, blazers,	63.01
	2710	Petroleum oils and oils obtained from bituminous minerals, other than crude; preparation	62.50
	1704	Sugar confectionery (incl. white chocolate), not c	55.51
	2401	Unmanufactured tobacco; tobacco refuse	53.27
	0713	Dried leguminous vegetables, shelled	49.76
Rwanda	2 digits		
	09	Coffee, tea, mate and spices	131.98
	26	Ores, slag and ash	118.10
	71	Natural or cultured pearls, precious or semi-precious stones, precious metals, metals clad with precious metal, and articles thereof; imitation jewellery; coin	30.08
	11	Products of the milling industry; malt; starches; inulin; wheat gluten	23.52
	94	Furniture; bedding, mattresses, mattress supports, cushions and similar stuffed furnishings; lamps and lighting fittings, not elsewhere specified or included; illuminated signs, illuminated name-plates and the like	13.03
	41	Raw hides and skins (other than furskins) and leather	8.99
	07	Edible vegetables and certain roots and tubers	6.78
	84	Nuclear reactors, boilers, machinery and mechanical appliances; parts thereof	6.73
	25	Salt; sulphur; earths and stone; plastering materials, lime and cement	6.72
	01	Live animals	6.71
	87	Vehicles other than railway or tramway rollingstock, and parts and accessories thereof	6.34
	23	Residues and waste from the food industries; prepared animal fodder	5.60

TABLE 7E: MAJOR DOMESTIC EXPORTS OF EAC COUNTRIES 2015 (US\$ MILLION)

Partner State	HS level	Description of Goods	FOB Values
Rwanda	2 digits		
	85	Electrical machinery and equipment and parts thereof; sound recorders and reproducers, television image and sound recorders and reproducers, and parts and accessories of such articles	4.83
	88	Aircraft, spacecraft, and parts thereof	3.46
	12	Oil seeds and oleaginous fruits; miscellaneous grains, seeds and fruit; industrial or medicinal plants; straw and fodder	3.41
	63	Other made up textile articles; sets; worn clothing and worn textile articles; rags	3.13
	04	Dairy produce; birds' eggs; natural honey; edible products of animal origin, not elsewhere specified or included	2.11
	03	Fish and crustaceans, molluscs and other aquatic invertebrates	2.07
	72	Iron and steel	1.89
	12	Oil seed, oleaginous fruits; miscellaneous grain, seed, fruit, etc	69.30
	95	Toys, games and sports requisites; parts and accessories thereof	1.81
	4 digits		
	0902	Tea, whether or not flavoured.	67.55
	0901	Coffee, whether or not roasted or decaffeinated; coffee husks and skins; coffee substitutes containing coffee	64.19
	2615	Niobium, tantalum, vanadium or zirconium ores and concentrates.	64.01
	2609	Tin ores and concentrates.	33.60
	7108	Gold (including gold plated with platinum) unwrought or in semi-manufactured forms,	29.84
	2611	Tungsten ores and concentrates.	17.42
	9404	Mattress supports; articles of bedding and similar furnishing (for example, mattresses,	12.55
	1101	Wheat or meslin flour.	11.76
	1102	Cereal flours other than of wheat or meslin.	9.97
	0102	Live bovine animals.	6.64
	4101	Raw hides and skins of bovine (including buffalo) or equine animals (fresh, or salted)	5.10
	2523	Portland cement, aluminous cement, slag cement, supersulphate cement, etc	4.25
	8704	Motor vehicles for the transport of goods.	3.72
	2302	Bran, sharps and other residues, whether or not in the form of pellets	3.46
	8407	Spark-ignition reciprocating or rotary internal combustion piston engines.	3.45
	0713	Dried leguminous vegetables, shelled, whether or not skinned or split.	3.22
	8803	Parts of goods of heading 88.01 or 88.02.	2.95
	2614	Titanium ores and concentrates.	2.69
	0708	Leguminous vegetables, shelled or unshelled, fresh or chilled.	2.68
	6309	Worn clothing and other worn articles.	2.63
anzania	2 digits		
	85	Electrical machinery equipment parts thereof; sound recorder, etc	434.56
	56	Wadding, felt & nonwoven; yarns; twine, cordage, etc	200.83
	09	Coffee, tea, mate and spices	49.19
	07	Edible vegetables and certain roots and tubers	45.19
	48	Paper & paperboard; art of paper pulp, paper/paperboard	37.18
	44	Wood and articles of wood; wood charcoal	27.83
	27	Mineral fuels, oils & product of their distillation; etc	27.61
	63	Other made up textile articles; sets; worn clothing, etc	27.43
	08	Edible fruit and nuts; peel of citrus fruit or melons	26.90
	23	Residues & waste from the food industries; prepared animal fodder	26.71
	70	Glass and glassware	21.51

TABLE 7E: MAJOR DOMESTIC EXPORTS OF EAC COUNTRIES 2015 (US\$ MILLION)

Partner State	HS level	Description of Goods	FOB Values
Tanzania	2 digits		
	53	Other vegetable textile fibres; paper yarn & woven fabrics of paper yarn	19.03
	25	Salt; sulphur; earth & stone; plastering material; lime & cement	17.49
	10	Cereals	11.22
	31	Fertilisers	10.02
	39	Plastics and articles thereof	9.39
	01	Live animals	8.20
	38	Miscellaneous chemical products	8.15
	22	Beverages, spirits and vinegar	7.38
	72	Iron and steel	6.99
	4 digits		
	8528	Television receivers (incl. video monitors and video projectors)	412.50
	5607	Twine, cordage, rope and cables	198.24
	0710	Vegetables, frozen	32.07
	4804	Uncoated kraft paper and paperboard, in rolls or sheets (excl. 48.02+03)	28.17
	0805	Citrus fruit, fresh or dried	26.75
	4407	Wood sawn or chipped lengthwise, sliced or peeled, >6mm thick	26.69
	0910	Ginger, saffron, turmeric (curcuma)curry and other spices	24.33
	0902	Теа	23.98
	7010	Carboys, bottles, flasks Ampoules, etc; stoppers, lids, of glass	21.43
	5303	Jute, etc (excl. flax), not spun; tow and waste of these fibres	19.02
	2302	Brans, sharps and other residues, derived from working of cereals, etc	18.66
	8536	Electrical apparatus for switching electrical circuits, =<1000v	18.51
	6304	Other furnishing articles, nes (excl. of 94.04)	15.33
	2710	Petroleum oils and oils obtained from bituminous minerals, other than crude	13.25
	6305	Sacks and bags, used for packing goods	11.52
	2712	Petroleum jelly; paraffin wax And other mineral waxes, etc	11.51
	2523	Portland cement, aluminous cement, persulphate cement, etc	10.90
	1005	Maize(corn)	9.37
	0102	Live bovine animals	8.07
	2306	Oil-cake and other solid residues, of vegetable fats	8.01
Burundi	2 digits		
	09	Coffee, tea, mate and spices	55.39
	71	Natural or cultured pearls, precious or semi-precious stones, precious metals, metals clad with precious metal, and articles thereof; imitation jewellery; coin	14.90
	34	Soap, organic surface-active agents, washing preparations, lubricating preparations, artificial waxes, prepared waxes, polishing or scouring preparations, candles and similar articles, modelling pastes,	7.09
	22	Beverages, spirits and vinegar	6.67
	11	Products of the milling industry; malt; starches; inulin; wheat gluten	6.44
	24	Tobacco and manufactured tobacco substitutes	5.88
	41	Raw hides and skins (other than furskins) and leather	5.06
	39	Plastics and articles thereof	4.33
	70	Ceramic products	4.25
	26	Ores, slag and ash	2.74
	72	Iron and steel	1.77
	87	Vehicles other than railway or tramway rollingstock, and parts and accessories thereof	1.14

TABLE 7E: MAJOR DOMESTIC EXPORTS OF EAC COUNTRIES 2015 (US\$ MILLION)

Partner State	HS level	Description of Goods	FOB Values
Burundi	2 digits		
	85	Electrical machinery and equipment and parts thereof; sound recorders and reproducers, television image and sound recorders and reproducers, and parts and accessories of such articles	1.00
	96	Miscellaneous manufactured articles	0.83
	23	Residues and waste from the food industries; prepared animal fodder	0.68
	73	Articles of iron or steel	0.50
	40	Rubber and articles thereof	0.47
	84	Nuclear reactors, boilers, machinery and mechanical appliances; parts thereof	0.41
	90	Optical, photographic, cinematographic, measuring, checking, precision, medical or surgical instruments and apparatus; parts and accessories thereof	0.32
	21	Miscellaneous edible preparations	0.25
	4 digits		
	0901	Coffee, whether or not roasted or decaffeinated; coffee husks and skins; coffee substitutes containing coffee	39.88
	0902	Tea, whether or not flavoured.	15.51
	7108	Gold (including gold plated with platinum) unwrought or in semi-manufactured forms, or	14.90
	3401	Soap; organic surface-active products and preparations for use as soap, in the form of b	6.77
	2203	Beer made from malt.	6.55
	1101	Wheat or meslin flour.	6.42
	2402	Cigars, cheroots, cigarillos and cigarettes, of tobacco or of tobacco substitutes.	5.88
	7010	Carboys, bottles, flasks, jars, pots, phials, ampoules and other containers, of glass	4.13
	3923	Articles for the conveyance or packing of goods, of plastics; stoppers, lids, caps	4.09
	2615	Niobium, tantalum, vanadium or zirconium ores and concentrates.	2.52
	4101	Raw hides and skins of bovine (including buffalo) or equine animals (fresh, or salted)	1.81
	4106	Tanned or crust hides and skins of other animals, without wool or hair on	1.16
	8703	Motor cars and other motor vehicles principally designed for the transport of persons	0.97
	7204	Ferrous waste and scrap; remelting scrap ingots of iron or steel.	0.93
	4103	Other raw hides and skins (fresh, or salted, dried, limed, pickled or otherwise preserved	0.85
	9605	Travel sets for personal toilet, sewing or shoe or clothes cleaning.	0.82
	4104	Tanned or crust hides and skins of bovine (including buffalo) or equine animals, without hair or wool	0.78
	7214	Other bars and rods of iron or non-alloy steel, not further worked than forged, hot-roll	0.69
	2302	Bran, sharps and other residues, whether or not in the form of pellets	0.68
	4011	New pneumatic tyres, of rubber.	0.46

TABLE 7F: TWENTY MAJOR EAC DOMESTIC EXPORTS FOR 2015 COMPARED TO 2014 (US\$ MILLION)

Partner State	HS level	Description of Goods	2014	2015	2015/14 '%change
Uganda	2 digits				
	09	Coffee, tea, mate and spices	498.03	476.89	(4.24)
	03	Fish & crustacean, mollusc & other aquatic invertebrate	134.49	116.99	(13.01)
	10	Cereals	35.26	90.60	156.93
	72	Iron and steel	89.87	80.45	(10.49)
	25	Salt; sulphur; earth & stone; plastering material; lime & cement	89.85	79.47	(11.55)
	07	Edible vegetables and certain roots and tubers	34.48	79.35	130.17
	24	Tobacco and manufactured tobacco substitutes	63.99	71.91	12.37
	12	Oil seed, oleaginous fruits; miscellaneous grain, seed, fruit, etc	61.30	69.30	13.06
	41	Raw hides and skins (other than furskins) and leather	73.76	63.02	(14.56)
	18	Cocoa and cocoa preparations	59.43	56.79	(4.45)
	06	Live tree & other plant; bulb, root; cut flowers, etc	57.61	51.65	(10.35)
	15	Animal/vegetable fats & oils & their cleavage products, etc	73.43	51.47	(29.91)
	11	Products of the milling industry; malt; starches; inulin; wheat gluten	47.39	43.67	(7.85)
	04	Dairy products; birds' eggs; natural honey; edible products nes	28.89	40.34 35.75	39.64
	34	Natural/cultured pearls, prec stones & metals, coin etc Soap, organic surface-active agents, washing preparations, etc	0.49 35.65	30.60	7,172.35
	22		30.35	27.13	(14.16)
	17	Beverages, spirits and vinegar Sugars and sugar confectionery	25.35	26.89	6.05
	48	Paper & paperboard; art of paper pulp, paper/paperboard	18.45	24.91	35.00
	73	Articles of iron or steel	28.35	22.97	(19.00)
	4 digits		20.00		(23.00)
	0901	Coffee; coffee husks and skins; coffee substitutes containing coffee	410.02	402.47	(1.84)
	0304	Fish fillets and other fish meat, fresh, chilled or frozen	97.65	78.93	(19.17)
	2523	Portland cement, aluminous cement, persulphate cement, etc	86.31	75.54	(12.49)
			04.40	1	(17.56)
L	0902	Tea	84.49	69.66	(27.00)
	0902 1005	Tea Maize(corn)	28.56	69.66 62.73	119.67
	1005	Maize(corn)	28.56	62.73	119.67
	1005 0713	Maize(corn) Dried leguminous vegetables, shelled	28.56 19.58	62.73 60.75	119.67 210.28
	1005 0713 2401	Maize(corn) Dried leguminous vegetables, shelled Unmanufactured tobacco; tobacco refuse	28.56 19.58 60.45	62.73 60.75 57.30	119.67 210.28 (5.22)
	1005 0713 2401 1801 1207 0602	Maize(corn) Dried leguminous vegetables, shelled Unmanufactured tobacco; tobacco refuse Cocoa beans, whole or broken, raw or roasted Other oil seeds and oleaginous fruits Other live plants, cuttings and slips, mushroom spawn	28.56 19.58 60.45 59.43	62.73 60.75 57.30 56.65 55.11 50.86	119.67 210.28 (5.22) (4.68) (2.13) (9.75)
	1005 0713 2401 1801 1207 0602 7210	Maize(corn) Dried leguminous vegetables, shelled Unmanufactured tobacco; tobacco refuse Cocoa beans, whole or broken, raw or roasted Other oil seeds and oleaginous fruits Other live plants, cuttings and slips, mushroom spawn Rolled iron or non-alloy steel, >=600mm wide, clad, plated or coated	28.56 19.58 60.45 59.43 56.31 56.36 47.15	62.73 60.75 57.30 56.65 55.11 50.86 43.98	119.67 210.28 (5.22) (4.68) (2.13)
	1005 0713 2401 1801 1207 0602 7210 4104	Maize(corn) Dried leguminous vegetables, shelled Unmanufactured tobacco; tobacco refuse Cocoa beans, whole or broken, raw or roasted Other oil seeds and oleaginous fruits Other live plants, cuttings and slips, mushroom spawn Rolled iron or non-alloy steel, >=600mm wide, clad, plated or coated Leather of bovine or equine animals, without hair on	28.56 19.58 60.45 59.43 56.31 56.36 47.15 42.52	62.73 60.75 57.30 56.65 55.11 50.86 43.98 40.65	119.67 210.28 (5.22) (4.68) (2.13) (9.75) (6.73) (4.39)
	1005 0713 2401 1801 1207 0602 7210 4104 0305	Maize(corn) Dried leguminous vegetables, shelled Unmanufactured tobacco; tobacco refuse Cocoa beans, whole or broken, raw or roasted Other oil seeds and oleaginous fruits Other live plants, cuttings and slips, mushroom spawn Rolled iron or non-alloy steel, >=600mm wide, clad, plated or coated Leather of bovine or equine animals, without hair on Fish, salted, dried; smoked fish; fish meal fit for human consumption	28.56 19.58 60.45 59.43 56.31 56.36 47.15 42.52 36.42	62.73 60.75 57.30 56.65 55.11 50.86 43.98 40.65 36.64	119.67 210.28 (5.22) (4.68) (2.13) (9.75) (6.73) (4.39) 0.62
	1005 0713 2401 1801 1207 0602 7210 4104 0305 7108	Maize(corn) Dried leguminous vegetables, shelled Unmanufactured tobacco; tobacco refuse Cocoa beans, whole or broken, raw or roasted Other oil seeds and oleaginous fruits Other live plants, cuttings and slips, mushroom spawn Rolled iron or non-alloy steel, >=600mm wide, clad, plated or coated Leather of bovine or equine animals, without hair on Fish, salted, dried; smoked fish; fish meal fit for human consumption Gold, unwrought or in semi-manufactured forms, or in powder form	28.56 19.58 60.45 59.43 56.31 56.36 47.15 42.52 36.42 0.18	62.73 60.75 57.30 56.65 55.11 50.86 43.98 40.65 36.64 35.58	119.67 210.28 (5.22) (4.68) (2.13) (9.75) (6.73) (4.39) 0.62 19,707.45
	1005 0713 2401 1801 1207 0602 7210 4104 0305 7108 1516	Maize(corn) Dried leguminous vegetables, shelled Unmanufactured tobacco; tobacco refuse Cocoa beans, whole or broken, raw or roasted Other oil seeds and oleaginous fruits Other live plants, cuttings and slips, mushroom spawn Rolled iron or non-alloy steel, >=600mm wide, clad, plated or coated Leather of bovine or equine animals, without hair on Fish, salted, dried; smoked fish; fish meal fit for human consumption Gold, unwrought or in semi-manufactured forms, or in powder form Animal or vegetable fats and oils and fractions, hydrogenated, etc	28.56 19.58 60.45 59.43 56.31 56.36 47.15 42.52 36.42 0.18 50.31	62.73 60.75 57.30 56.65 55.11 50.86 43.98 40.65 36.64 35.58 34.19	119.67 210.28 (5.22) (4.68) (2.13) (9.75) (6.73) (4.39) 0.62 19,707.45 (32.05)
	1005 0713 2401 1801 1207 0602 7210 4104 0305 7108 1516 3401	Maize(corn) Dried leguminous vegetables, shelled Unmanufactured tobacco; tobacco refuse Cocoa beans, whole or broken, raw or roasted Other oil seeds and oleaginous fruits Other live plants, cuttings and slips, mushroom spawn Rolled iron or non-alloy steel, >=600mm wide, clad, plated or coated Leather of bovine or equine animals, without hair on Fish, salted, dried; smoked fish; fish meal fit for human consumption Gold, unwrought or in semi-manufactured forms, or in powder form Animal or vegetable fats and oils and fractions, hydrogenated, etc Soap; organic surface-active products in bars, etc; paper with soap,etc	28.56 19.58 60.45 59.43 56.31 56.36 47.15 42.52 36.42 0.18 50.31 30.76	62.73 60.75 57.30 56.65 55.11 50.86 43.98 40.65 36.64 35.58 34.19 26.04	119.67 210.28 (5.22) (4.68) (2.13) (9.75) (6.73) (4.39) 0.62 19,707.45 (32.05) (15.34)
	1005 0713 2401 1801 1207 0602 7210 4104 0305 7108 1516 3401 1701	Maize(corn) Dried leguminous vegetables, shelled Unmanufactured tobacco; tobacco refuse Cocoa beans, whole or broken, raw or roasted Other oil seeds and oleaginous fruits Other live plants, cuttings and slips, mushroom spawn Rolled iron or non-alloy steel, >=600mm wide, clad, plated or coated Leather of bovine or equine animals, without hair on Fish, salted, dried; smoked fish; fish meal fit for human consumption Gold, unwrought or in semi-manufactured forms, or in powder form Animal or vegetable fats and oils and fractions, hydrogenated, etc Soap; organic surface-active products in bars, etc; paper with soap,etc Cane or beet sugar and chemically pure sucrose, in solid form	28.56 19.58 60.45 59.43 56.31 56.36 47.15 42.52 36.42 0.18 50.31 30.76 24.77	62.73 60.75 57.30 56.65 55.11 50.86 43.98 40.65 36.64 35.58 34.19 26.04 26.03	119.67 210.28 (5.22) (4.68) (2.13) (9.75) (6.73) (4.39) 0.62 19,707.45 (32.05) (15.34) 5.07
	1005 0713 2401 1801 1207 0602 7210 4104 0305 7108 1516 3401 1701 1102	Maize(corn) Dried leguminous vegetables, shelled Unmanufactured tobacco; tobacco refuse Cocoa beans, whole or broken, raw or roasted Other oil seeds and oleaginous fruits Other live plants, cuttings and slips, mushroom spawn Rolled iron or non-alloy steel, >=600mm wide, clad, plated or coated Leather of bovine or equine animals, without hair on Fish, salted, dried; smoked fish; fish meal fit for human consumption Gold, unwrought or in semi-manufactured forms, or in powder form Animal or vegetable fats and oils and fractions, hydrogenated, etc Soap; organic surface-active products in bars, etc; paper with soap,etc Cane or beet sugar and chemically pure sucrose, in solid form Cereal flours, (excl. wheat or meslin)	28.56 19.58 60.45 59.43 56.31 56.36 47.15 42.52 36.42 0.18 50.31 30.76 24.77 9.64	62.73 60.75 57.30 56.65 55.11 50.86 43.98 40.65 36.64 35.58 34.19 26.04 26.03 25.25	119.67 210.28 (5.22) (4.68) (2.13) (9.75) (6.73) (4.39) 0.62 19,707.45 (32.05) (15.34) 5.07 161.96
	1005 0713 2401 1801 1207 0602 7210 4104 0305 7108 1516 3401 1701 1102 0402	Maize(corn) Dried leguminous vegetables, shelled Unmanufactured tobacco; tobacco refuse Cocoa beans, whole or broken, raw or roasted Other oil seeds and oleaginous fruits Other live plants, cuttings and slips, mushroom spawn Rolled iron or non-alloy steel, >=600mm wide, clad, plated or coated Leather of bovine or equine animals, without hair on Fish, salted, dried; smoked fish; fish meal fit for human consumption Gold, unwrought or in semi-manufactured forms, or in powder form Animal or vegetable fats and oils and fractions, hydrogenated, etc Soap; organic surface-active products in bars, etc; paper with soap,etc Cane or beet sugar and chemically pure sucrose, in solid form Cereal flours, (excl. wheat or meslin) Milk and cream, concentrated or sweetened	28.56 19.58 60.45 59.43 56.31 56.36 47.15 42.52 36.42 0.18 50.31 30.76 24.77 9.64 15.41	62.73 60.75 57.30 56.65 55.11 50.86 43.98 40.65 36.64 35.58 34.19 26.04 26.03 25.25 23.43	119.67 210.28 (5.22) (4.68) (2.13) (9.75) (6.73) (4.39) 0.62 19,707.45 (32.05) (15.34) 5.07 161.96 51.99
	1005 0713 2401 1801 1207 0602 7210 4104 0305 7108 1516 3401 1701 1102	Maize(corn) Dried leguminous vegetables, shelled Unmanufactured tobacco; tobacco refuse Cocoa beans, whole or broken, raw or roasted Other oil seeds and oleaginous fruits Other live plants, cuttings and slips, mushroom spawn Rolled iron or non-alloy steel, >=600mm wide, clad, plated or coated Leather of bovine or equine animals, without hair on Fish, salted, dried; smoked fish; fish meal fit for human consumption Gold, unwrought or in semi-manufactured forms, or in powder form Animal or vegetable fats and oils and fractions, hydrogenated, etc Soap; organic surface-active products in bars, etc; paper with soap,etc Cane or beet sugar and chemically pure sucrose, in solid form Cereal flours, (excl. wheat or meslin)	28.56 19.58 60.45 59.43 56.31 56.36 47.15 42.52 36.42 0.18 50.31 30.76 24.77 9.64	62.73 60.75 57.30 56.65 55.11 50.86 43.98 40.65 36.64 35.58 34.19 26.04 26.03 25.25	119.67 210.28 (5.22) (4.68) (2.13) (9.75) (6.73) (4.39) 0.62 19,707.45 (32.05) (15.34) 5.07 161.96

TABLE 7F: TWENTY MAJOR EAC DOMESTIC EXPORTS FOR 2015 COMPARED TO 2014 (US\$ MILLION)

Partner	HS level	Description of Goods	2014	2015	2015/14
State		· ·			'%change
Kenya	2 digits				
	09	Coffee, tea, maté and spices.	1,316.02	1,470.50	11.74
	06	Live trees and other plants; bulbs, roots, etc	620.95	523.26	-15.73
	07	Edible vegetables and certain roots and tubers.	239.95	235.58	-1.82
	62	Articles of apparel and clothing accessories, not knitted or crotched	201.42	182.43	-9.43
	24	Tobacco and manufactured tobacco substitutes.	191.39	159.82	-16.50
	25	Salt; sulphur; earths and stone; plastering materials	168.87	156.96	-7.05
	39	Plastics and articles thereof.	175.69	155.17	-11.68
	20	Preparations of vegetables, fruit, nuts or other parts of plants	133.40	131.16	-1.68
	08	Edible fruit and nuts; peel of citrus fruit or melons	102.38	125.09	22.19
	26	Ores, slag and ash.	102.20	123.09	20.45
	30	Pharmaceutical products.	94.11	112.54	19.58
	72	Iron and steel.	123.97	109.13	-11.97
	61	Articles of apparel and clothing accessories, knitted or crotched	126.23	102.92	-18.47
	28	Inorganic chemicals; organic or inorganic compounds	111.88	87.81	-21.52
	34	Soap, organic surface-active agents, washing preparations	103.78	80.54	-22.39
	22	Beverages, spirits and vinegar.	73.02	79.89	9.40
	15	Animal or vegetable fats and oils and their cleavage products;	95.58	71.46	-25.24
	27	Mineral fuels, mineral oils and products of their distillation	73.26	66.39	-9.38
	41	Raw hides and skins (other than furskins) and leather	87.84	64.36	-26.73
	49	Printed books, newspapers, pictures and other products	43.60	59.58	36.64
	4 digits				
	0902	Tea	1,069.08	1,247.78	16.72
	0603	Cut flowers and flower buds for ornamental purpose	553.10	475.59	-14.01
	0901	Coffee; coffee husks and skins; coffee substitutes	231.37	210.00	-9.23
	3004	Medicaments of mixed or unmixed products, for retail sale	79.74	101.04	26.71
	2402	Cigars, cigarillos, cigarettes, etc, of tobacco or of tobacco substitutes	104.99	95.66	-8.88
	2614	Titanium ores	82.82	95.55	15.36
	0709	Other vegetables, fresh or chilled	77.20	90.38	17.07
	6204	Women's or girls' suits, ensembles, jackets, dress	105.08	87.69	-16.55
	3923	Articles for conveyance or packing of goods, of plastics	92.79	87.32	-5.89
	2523	Portland cement, aluminous cement, persulphate cement	93.51	87.11	-6.85
	0708	Leguminous vegetables, shelled or unshelled, fresh	99.30	78.09	-21.36
	7210	Rolled iron or non-alloy steel, >=600mm wide, clad	83.09	75.33	-9.35
	2008	Fruit, nuts and other parts of plants,	62.42	74.99	20.15
	0804	Dates, figs, pineapplesetc, fresh or dried	51.79	71.51	38.08
	2836	Carbonates; peroxocarbonates; commercial ammonium	93.26	65.49	-29.78
	6203	Men's or boys' suits, ensembles, jackets, blazers,	56.54	63.01	11.44
	2710	Petroleum oils and oils obtained from bituminous minerals, other than	66.94	62.50	-6.63
		crude; preparation			
	1704	Sugar confectionery (incl. white chocolate), not containing cocoa	60.79	55.51	-8.69
	2401	Unmanufactured tobacco; tobacco refuse	78.24	53.27	-31.91
	0713	Dried leguminous vegetables, shelled	35.08	49.76	41.87
Rwanda	2 digits				
	09	Coffee, tea, mate and spices	118.44	131.98	11.43
	26	Ores, slag and ash	202.01	118.10	-41.54
	71	Natural or cultured pearls, precious or semi-precious stones, etc	7.89	30.08	281.18

TABLE 7F: TWENTY MAJOR EAC DOMESTIC EXPORTS FOR 2015 COMPARED TO 2014 (US\$ MILLION)

Partner State	HS level	Description of Goods	2014	2015	2015/14 '%change
Rwanda	2 digits				
	11	Products of the milling industry; malt; starches; inulin; wheat gluten	27.29	23.52	-13.80
	94	Furniture; bedding, mattresses, mattress supports, cushions and similar, etc	2.83	13.03	360.78
	41	Raw hides and skins (other than furskins) and leather	14.11	8.99	-36.28
	07	Edible vegetables and certain roots and tubers	3.18	6.78	113.22
	84	Nuclear reactors, boilers, machinery and mechanical appliances; parts thereof	3.03	6.73	122.34
	25	Salt; sulphur; earths and stone; plastering materials, lime and cement	5.39	6.72	24.83
	01	Live animals	7.51	6.71	-10.64
	87	Vehicles other than railway or tramway rollingstock,and parts and accessories thereof	0.69	6.34	817.96
	23	Residues and waste from the food industries; prepared animal fodder	3.03	5.60	85.11
	85	Electrical machinery and equipment and parts thereof; sound recorders and reproducers, television image and sound recorders and reproducers, and parts and accessories of such articles	6.74	4.83	-28.36
	88	Aircraft, spacecraft, and parts thereof	4.36	3.46	-20.81
	12	Oil seeds and oleaginous fruits; miscellaneous grains, seeds and fruit; industrial or medicinal plants; straw and fodder	2.01	3.41	69.59
	63	Other made up textile articles; sets; worn clothing and worn textile articles; rags	1.82	3.13	71.84
	04	Dairy produce; birds' eggs; natural honey; edible products of animal origin, not elsewhere specified or included	1.78	2.11	18.46
	03	Fish and crustaceans, molluscs and other aquatic invertebrates	1.20	2.07	73.04
	72	Iron and steel	11.83	1.89	-83.99
	95	Toys, games and sports requisites; parts and accessories thereof	0.01	1.81	20361.30
	4 digits		ļ		
	0902	Tea, whether or not flavoured.	57.71	67.55	17.05
	0901	Coffee, whether or not roasted or decaffeinated; coffee husks and skins; coffee substitutes containing coffee	60.72	64.19	5.72
	2615	Niobium, tantalum, vanadium or zirconium ores and concentrates.	103.13	64.01	-37.93
	2609	Tin ores and concentrates.	71.56	33.60	-53.05
	7108	Gold (including gold plated with platinum) unwrought or in semi-manufactured forms,	7.60	29.84	292.86
	2611	Tungsten ores and concentrates.	25.63	17.42	-32.02
	9404	Mattress supports; articles of bedding and similar furnishing (for example, mattresses,	2.68	12.55	368.95
	1101	Wheat or meslin flour.	16.40	11.76	-28.29
	1102	Cereal flours other than of wheat or meslin.	7.28	9.97	36.96
	0102	Live bovine animals.	7.27	6.64	-8.63
	4101	Raw hides and skins of bovine (including buffalo) or equine animals (fresh, or salted)	8.04	5.10	-36.62
	2523	Portland cement, aluminous cement, slag cement, supersulphate cement, etc	4.23	4.25	0.52
	8704	Motor vehicles for the transport of goods.	0.03	3.72	11262.67
	2302	Bran, sharps and other residues, whether or not in the form of pellets	3.02	3.46	14.60
	8407	Spark-ignition reciprocating or rotary internal combustion piston engines.	0.01	3.45	44626.54
	0713	Dried leguminous vegetables, shelled, whether or not skinned or split.	1.61	3.22	99.40
	8803	Parts of goods of heading 88.01 or 88.02.	4.36	2.95	-32.29
	2614	Titanium ores and concentrates.	1.20	2.69	123.69
	0708	Leguminous vegetables, shelled or unshelled, fresh or chilled.	0.45	2.68	493.78
	6309	Worn clothing and other worn articles.	1.28	2.63	104.85

TABLE 7F: TWENTY MAJOR EAC DOMESTIC EXPORTS FOR 2015 COMPARED TO 2014 (US\$ MILLION)

Partner State	HS level	Description of Goods	2014	2015	2015/14 '%change
Tanzania	2 digits				
	85	Electrical machinery equipment parts thereof; sound recorder, etc	9.91	434.56	4,283.80
	56	Wadding, felt & nonwoven; yarns; twine, cordage, etc	63.75	200.83	215.01
	09	Coffee, tea, mate and spices	23.36	49.19	110.58
	07	Edible vegetables and certain roots and tubers	62.59	45.19	-27.79
	48	Paper & paperboard; art of paper pulp, paper/paperboard	32.95	37.18	12.84
	44	Wood and articles of wood; wood charcoal	1.02	27.83	2,616.26
	27	Mineral fuels, oils & product of their distillation, etc	24.26	27.61	13.81
	63	Other made up textile articles; sets; worn clothing,etc	49.19	27.43	-44.24
	08	Edible fruit and nuts; peel of citrus fruit or melons	1.10	26.90	2,339.52
	23	Residues & waste from the food industries; prepared animal fodder	34.52	26.71	-22.61
	70	Glass and glassware	9.18	21.51	134.35
	53	Other vegetable textile fibres; paper yarn & woven fabrics of paper yarn	2.25	19.03	744.46
	25	Salt; sulphur; earth & stone; plastering material; lime & cement	24.35	17.49	-28.19
	10	Cereals	118.17	11.22	-90.50
	31	Fertilisers	0.69	10.02	1,360.56
	39	Plastics and articles thereof	12.12	9.39	-22.53
	01	Live animals	0.08	8.20	9,829.30
	38	Miscellaneous chemical products	0.35	8.15	2,257.27
	22	Beverages, spirits and vinegar	11.18	7.38	-34.05
	72	Iron and steel	6.82	6.99	2.58
	4 digits				
	8528	Television receivers (incl. video monitors and video projectors)	0.13	412.50	308,867.25
	5607	Twine, cordage, rope and cables	63.69	198.24	211.25
	0710	Vegetables, frozen	53.21	32.07	-39.73
	4804	Uncoated kraft paper and paperboard, in rolls or sheets (excl. 48.02+03)	20.69	28.17	36.11
	0805	Citrus fruit, fresh or dried	0.50	26.75	5,201.02
	4407	Wood sawn or chipped lengthwise, sliced or peeled, >6mm thick	0.08	26.69	32,827.03
	0910	Ginger, saffron, turmeric (curcuma).curry and other spices	0.02	24.33	139,367.31
	0902	Теа	22.54	23.98	6.39
	7010	Carboys, bottles, flasks ampoules, etc; stoppers, lids of glass	9.10	21.43	135.52
	5303	Jute, etc (excl. flax), not spun; tow and waste of these fibres	2.25	19.02	745.23
	2302	Brans, sharps and other residues, derived from working of cereals, etc	8.61	18.66	116.62
	8536	Electrical apparatus for switching electrical circuits, =<1000v	0.02	18.51	109,717.37
	6304	Other furnishing articles, nes (excl. of 94.04)	31.35	15.33	-51.10
	2710	Petroleum oils and oils obtained from bituminous minerals, other than crude	8.09	13.25	63.75
	6305	Sacks and bags, used for packing goods	16.98	11.52	-32.19
	2712	Petroleum jelly; paraffin wax and other mineral waxes, etc	13.00	11.51	-11.42
	2523	Portland cement, aluminous cement, persulphate cement, etc	18.80	10.90	-42.01
	1005	Maize(corn)	97.86	9.37	-90.42
	0102	Live bovine animals	0.00	8.07	-
	2306	Oil-cake and other solid residues, of vegetable fats	25.61	8.01	-68.72
Burundi	2 digits				
	09	Coffee, tea, mate and spices	65.15	55.4	-14.98
	71	Natural or cultured pearls, precious or semi-precious stones, precious metals, metals clad with precious metal, and articles thereof; imitation jewellery; coin	24.50	14.9	-39.19

TABLE 7F: TWENTY MAJOR EAC DOMESTIC EXPORTS FOR 2015 COMPARED TO 2014 (US\$ MILLION)

Partner	HS level	Description of Goods	2014	2015	2015/14
State		·			'%change
Burundi	2 digits				
	34	Soap, organic surface-active agents, washing preparations, lubricating	7.66	7.1	-7.40
		preparations, artificial waxes, prepared waxes, polishing or scouring			
	22	preparations, candles and similar articles, modelling pastes,	F CF	6.7	17.05
	22	Beverages, spirits and vinegar	5.65	6.7	17.95
	11	Products of the milling industry; malt; starches; inulin; wheat gluten	4.65	6.4	38.44
	24	Tobacco and manufactured tobacco substitutes	3.26	5.9	80.72
	41	Raw hides and skins (other than furskins) and leather	3.18	5.1	59.27
	39	Plastics and articles thereof	5.90	4.3	-26.60
	70	Ceramic products	3.66	4.3	16.05
	26	Ores, slag and ash	2.20	2.7	24.63
	72	Iron and steel	2.85	1.8	-37.82
	87	Vehicles other than railway or tramway rollingstock, and parts and accessories thereof	1.25	1.1	-8.52
	85	Electrical machinery and equipment and parts thereof; sound recorders and reproducers, television image and sound recorders and reproducers, and parts and accessories of such articles	0.73	1.0	36.71
	96	Miscellaneous manufactured articles		0.8	-
	23	Residues and waste from the food industries; prepared animal fodder	0.69	0.7	-1.95
	73	Articles of iron or steel	0.48	0.5	4.42
	40	Rubber and articles thereof	0.28	0.5	64.06
	84	Nuclear reactors, boilers, machinery and mechanical appliances; parts thereof	0.65	0.4	-37.24
	90	Optical, photographic, cinematographic, measuring, checking, precision, medical or surgical instruments and apparatus; parts and accessories thereof	10.66	0.3	-97.04
	21	Miscellaneous edible preparations		0.3	-
	4 digits				
	0901	Coffee, whether or not roasted or decaffeinated; coffee husks and skins; coffee substitutes containing coffee	51.68	39.88	-22.83
	0902	Tea, whether or not flavoured.	13.47	15.51	15.14
	7108		24.50	14.90	-39.19
		Gold (including gold plated with platinum) unwrought or in semi-manufactured forms,	27.50	14.50	
	3401	Soap; organic surface-active products and preparations for use as soap,	24.50	6.77	-
	3401 2203		24.30		-
	+	Soap; organic surface-active products and preparations for use as soap,	24.30	6.77	
	2203	Soap; organic surface-active products and preparations for use as soap, Beer made from malt.	24.30	6.77 6.55	-
	2203 1101	Soap; organic surface-active products and preparations for use as soap, Beer made from malt. Wheat or meslin flour.	24.30	6.77 6.55 6.42	-
	2203 1101 2402	Soap; organic surface-active products and preparations for use as soap, Beer made from malt. Wheat or meslin flour. Cigars, cheroots, cigarillos and cigarettes, of tobacco or of tobacco substitutes.	24.30	6.77 6.55 6.42 5.88	-
	2203 1101 2402 7010	Soap; organic surface-active products and preparations for use as soap, Beer made from malt. Wheat or meslin flour. Cigars, cheroots, cigarillos and cigarettes, of tobacco or of tobacco substitutes. Carboys, bottles, flasks, jars, pots, phials, ampoules and other containers, of glass	24.30	6.77 6.55 6.42 5.88 4.13	
	2203 1101 2402 7010 3923	Soap; organic surface-active products and preparations for use as soap, Beer made from malt. Wheat or meslin flour. Cigars, cheroots, cigarillos and cigarettes, of tobacco or of tobacco substitutes. Carboys, bottles, flasks, jars, pots, phials, ampoules and other containers, of glass Articles for the conveyance or packing of goods, of plastics; stoppers, lids, caps	24.30	6.77 6.55 6.42 5.88 4.13 4.09	
	2203 1101 2402 7010 3923 2615	Soap; organic surface-active products and preparations for use as soap, Beer made from malt. Wheat or meslin flour. Cigars, cheroots, cigarillos and cigarettes, of tobacco or of tobacco substitutes. Carboys, bottles, flasks, jars, pots, phials, ampoules and other containers, of glass Articles for the conveyance or packing of goods, of plastics; stoppers, lids, caps Niobium, tantalum, vanadium or zirconium ores and concentrates.	24.30	6.77 6.55 6.42 5.88 4.13 4.09 2.52	- - - -
	2203 1101 2402 7010 3923 2615 4101	Soap; organic surface-active products and preparations for use as soap, Beer made from malt. Wheat or meslin flour. Cigars, cheroots, cigarillos and cigarettes, of tobacco or of tobacco substitutes. Carboys, bottles, flasks, jars, pots, phials, ampoules and other containers, of glass Articles for the conveyance or packing of goods, of plastics; stoppers, lids, caps Niobium, tantalum, vanadium or zirconium ores and concentrates. Raw hides and skins of bovine (including buffalo) or equine animals (fresh, or salted)	28.64	6.77 6.55 6.42 5.88 4.13 4.09 2.52 1.81	- - - -
	2203 1101 2402 7010 3923 2615 4101 4106 8703	Soap; organic surface-active products and preparations for use as soap, Beer made from malt. Wheat or meslin flour. Cigars, cheroots, cigarillos and cigarettes, of tobacco or of tobacco substitutes. Carboys, bottles, flasks, jars, pots, phials, ampoules and other containers, of glass Articles for the conveyance or packing of goods, of plastics; stoppers, lids, caps Niobium, tantalum, vanadium or zirconium ores and concentrates. Raw hides and skins of bovine (including buffalo) or equine animals (fresh, or salted) Tanned or crust hides and skins of other animals, without wool or hair on, Motor cars and other motor vehicles principally designed for the transport of persons		6.77 6.55 6.42 5.88 4.13 4.09 2.52 1.81 1.16 0.97	
	2203 1101 2402 7010 3923 2615 4101 4106	Soap; organic surface-active products and preparations for use as soap, Beer made from malt. Wheat or meslin flour. Cigars, cheroots, cigarillos and cigarettes, of tobacco or of tobacco substitutes. Carboys, bottles, flasks, jars, pots, phials, ampoules and other containers, of glass Articles for the conveyance or packing of goods, of plastics; stoppers, lids, caps Niobium, tantalum, vanadium or zirconium ores and concentrates. Raw hides and skins of bovine (including buffalo) or equine animals (fresh, or salted) Tanned or crust hides and skins of other animals, without wool or hair on,		6.77 6.55 6.42 5.88 4.13 4.09 2.52 1.81 1.16	- - - - - - - - - - - -
	2203 1101 2402 7010 3923 2615 4101 4106 8703 7204 4103	Soap; organic surface-active products and preparations for use as soap, Beer made from malt. Wheat or meslin flour. Cigars, cheroots, cigarillos and cigarettes, of tobacco or of tobacco substitutes. Carboys, bottles, flasks, jars, pots, phials, ampoules and other containers, of glass Articles for the conveyance or packing of goods, of plastics; stoppers, lids, caps Niobium, tantalum, vanadium or zirconium ores and concentrates. Raw hides and skins of bovine (including buffalo) or equine animals (fresh, or salted) Tanned or crust hides and skins of other animals, without wool or hair on, Motor cars and other motor vehicles principally designed for the transport of persons Ferrous waste and scrap; remelting scrap ingots of iron or steel. Other raw hides and skins (fresh, or salted, dried, limed, pickled or otherwise preserved)		6.77 6.55 6.42 5.88 4.13 4.09 2.52 1.81 1.16 0.97 0.93	- - - - - - - - - - - - -
	2203 1101 2402 7010 3923 2615 4101 4106 8703 7204	Soap; organic surface-active products and preparations for use as soap, Beer made from malt. Wheat or meslin flour. Cigars, cheroots, cigarillos and cigarettes, of tobacco or of tobacco substitutes. Carboys, bottles, flasks, jars, pots, phials, ampoules and other containers, of glass Articles for the conveyance or packing of goods, of plastics; stoppers, lids, caps Niobium, tantalum, vanadium or zirconium ores and concentrates. Raw hides and skins of bovine (including buffalo) or equine animals (fresh, or salted) Tanned or crust hides and skins of other animals, without wool or hair on, Motor cars and other motor vehicles principally designed for the transport of persons Ferrous waste and scrap; remelting scrap ingots of iron or steel. Other raw hides and skins (fresh, or salted, dried, limed, pickled or otherwise preserved) Travel sets for personal toilet, sewing or shoe or clothes cleaning. Tanned or crust hides and skins of bovine (including buffalo) or equine animals, without		6.77 6.55 6.42 5.88 4.13 4.09 2.52 1.81 1.16 0.97 0.93	- - - - - - - - 96.60
	2203 1101 2402 7010 3923 2615 4101 4106 8703 7204 4103 9605 4104	Soap; organic surface-active products and preparations for use as soap, Beer made from malt. Wheat or meslin flour. Cigars, cheroots, cigarillos and cigarettes, of tobacco or of tobacco substitutes. Carboys, bottles, flasks, jars, pots, phials, ampoules and other containers, of glass Articles for the conveyance or packing of goods, of plastics; stoppers, lids, caps Niobium, tantalum, vanadium or zirconium ores and concentrates. Raw hides and skins of bovine (including buffalo) or equine animals (fresh, or salted) Tanned or crust hides and skins of other animals, without wool or hair on, Motor cars and other motor vehicles principally designed for the transport of persons Ferrous waste and scrap; remelting scrap ingots of iron or steel. Other raw hides and skins (fresh, or salted, dried, limed, pickled or otherwise preserved) Travel sets for personal toilet, sewing or shoe or clothes cleaning. Tanned or crust hides and skins of bovine (including buffalo) or equine animals, without hair or wool		6.77 6.55 6.42 5.88 4.13 4.09 2.52 1.81 1.16 0.97 0.93 0.85	- - - - - - - -96.60 - -
	2203 1101 2402 7010 3923 2615 4101 4106 8703 7204 4103	Soap; organic surface-active products and preparations for use as soap, Beer made from malt. Wheat or meslin flour. Cigars, cheroots, cigarillos and cigarettes, of tobacco or of tobacco substitutes. Carboys, bottles, flasks, jars, pots, phials, ampoules and other containers, of glass Articles for the conveyance or packing of goods, of plastics; stoppers, lids, caps Niobium, tantalum, vanadium or zirconium ores and concentrates. Raw hides and skins of bovine (including buffalo) or equine animals (fresh, or salted) Tanned or crust hides and skins of other animals, without wool or hair on, Motor cars and other motor vehicles principally designed for the transport of persons Ferrous waste and scrap; remelting scrap ingots of iron or steel. Other raw hides and skins (fresh, or salted, dried, limed, pickled or otherwise preserved) Travel sets for personal toilet, sewing or shoe or clothes cleaning. Tanned or crust hides and skins of bovine (including buffalo) or equine animals, without		6.77 6.55 6.42 5.88 4.13 4.09 2.52 1.81 1.16 0.97 0.93 0.85	- - - - - - - - -96.60 -

TABLE 8A: INTRA-EAC RE-EXPORTS OF THE MAJOR TWENTY PRODUCTS, 2014 (US\$, MILLION)

Partner states	Country of destination	Hs Level	Description of Goods	values
Uganda	Burundi	2 digits		
		64	Footwear, gaiters and the like; parts of such articles	2.72
		36	Explosives; pyrotechnic products; matches; pyrop alloy,etc	1.03
		87	Vehicles other than railway/tramway roll-stock, parts & accessories	0.83
		33	Essential oils & resinoids; perfumery, cosmetic/toilet preparations	0.77
		39	Plastics and articles thereof	0.47
		72	Iron and steel	0.47
		30	Pharmaceutical products	0.30
		19	Preparations of cereal, flour, starch/milk; pastry cooks' products	0.22
		22	Beverages, spirits and vinegar	0.21
		15	Animal/vegetable fats & oils & their cleavage products, etc	0.20
		73	Articles of iron or steel	0.20
		84	Nuclear reactors, boilers, machinery & mechanical appliance; parts	0.18
		48	Paper & paperboard; art of paper pulp, paper/paperboard	0.17
		85	Electrical machinery equipment parts thereof; sound recorder, etc	0.16
		49	Printed books, newspapers, pictures & other product etc	0.13
		96	Miscellaneous manufactured articles	0.10
		21	Miscellaneous edible preparations	0.10
		63	Other made up textile articles; sets; worn clothing etc	0.08
		34	Soap, organic surface-active agents, washing preparations, etc	0.06
		20	Preparations of vegetable, fruit, nuts or other parts of plants	0.05
		6402	Other footwear with outer soles and uppers of rubber or plastics	2.55
		3605	Matches (excl.pyrotechnic articles of 36.04)	1.03
		3306	Preparations for oral or dental hygiene (incl. denture fixative)	0.73
		7213	Iron/steel bars and rods, hot-rolled, in irregularly wound coils	0.37
		8704	Motor vehicles for the transport of goods	0.36
		3901	Polymers of ethylene, in primary forms	0.33
		3004	Medicaments of mixed or unmixed products, for retail sale	0.28
		8703	Motor cars and other motor vehicles for the transport of persons	0.28
		1905	Bread, pastry, cakes, etc; communion wafers, rice paper, etc	0.21
		1517	Margarine; edible preparations of animal or vegetable fats or oils, nes	0.16
		7323	Table, kitchen or household articles and parts thereof of iron or steel	0.15
	+	4911	Other printed matter, including printed pictures and photographs	0.12
	+	2203	Beer made from malt	0.12
	+	8438	Machinery, nes, for the industrial preparation of food or drink	0.12
		8502	Electric generating sets and rotary converters	0.11
		6405	Other footwear, nes	0.10
		9619	Sanitary towels (pads) and tampons, napkins and napkin liners for babies and similar	0.10
		8711	Motorcycles (incl. mopeds) and cycles fitted with an auxiliary motor	0.09
		8714	Parts and accessories of vehicles of 87.11 to 87.13	0.07
		7214	Iron/steel bars and rods, forged, etc (incl. twisted), uncoiled	0.06
	Kenya			
		84	Nuclear reactors, boilers, machinery & mechanical appliance; parts	18.22
		70	Glass and glassware	15.40

TABLE 8A: INTRA-EAC RE-EXPORTS OF THE MAJOR TWENTY PRODUCTS, 2014 (US\$, MILLION)

Upanda 39 Plastics and articles thereof 11.82	Partner states	Country of destination	Hs Level	Description of Goods	values
87 Vehicles other than railway/tramway roll-stock, parts & accessories 85 Electrical machinery, equipment parts thereof; sound recorder, etc 90 Optical, photography, cinematography, measuring, checking, precision, etc instruments and apparatus; parts and accessories thereof 63 Other made up textile articles; sets, worn clothing, etc 90 Preparations of cereal, flour, starch/milk; pastry cooks' products 81 Aircraft, spacecraft, and parts thereof 82 Aircraft, spacecraft, and parts thereof 83 Aircraft, spacecraft, and parts thereof 91 Oil seed, oleaginous fruits; miscellaneous grain, seed, fruit, etc 92 Oil seed, oleaginous fruits; miscellaneous grain, seed, fruit, etc 93 Residues & waste from the food industries; prepared animal fooder 94 Inorganic chemicals; compounds of precious metals, radioactive elements, etc 95 Ool, implement, cutlery, spoon & fork, of base metal, etc 96 Oog 97 Tool, implement, cutlery, spoon & fork, of base metal, etc 98 Qualminium and articles thereof 99 Preparatifuels, oils & product of their distillation, etc 90 Oog 90 Preparatifuels, oils & product of their distillation, etc 90 Oog 91 Preparative; bedding, mattress, mattress support, cushion, etc 92 Deservages, spirits and vinegar 93 October of Carboys, foutles, flasks ampoules, etc; stoppers, lids, of glass 940 Articles for the of goods, of plastics; stoppers, etc, of plastics 941 Parts suitable for use with the machinery of 84.25 to 84.30 942 Articles for the original form of precious of precious of goods 944 Motor vehicles for the transport of goods 945 Self-propelled buildozers, angle dozers, graders, levellers, etc 946 Derricks; cranes; mobile lifting frames Trucks fitted with a crane 947 Septial purpose motor vehicles for the transport of persons 948 Self-propelled buildozers, angle dozers, graders, levellers, etc 949 Self-propelled buildozers, angle dozers, graders, levellers, etc 940 Province of propelled politics of granes; mobile lifting frames Trucks fitted with a crane 942 Self-propelle	Uganda	Burundi	2 digits		
Articles of iron or steel 85 Electrical machinery, equipment parts thereof, sound recorder, etc 1.00 90 Optical, photography, rinematography, measuring, checking, precision, etc instruments and apparatus; parts and accessories thereof 63 Other made up textile articles; sets, worn clothing, etc 19 Preparations of cereal, flour, starth/milk; party cooks' products 36 Explosives; pyrotechnic products; matches; pyrop alloy; etc 0.29 88 Aircraft, spacecraft, and parts thereof 0.18 55 Man-made staple fibres 0.14 12 Oil seed, oleaginous fruits; miscellaneous grain, seed, fruit, etc 0.11 28 Inorganic chemicals; compounds of precious metals, radioactive elements, etc 0.09 82 Tool, implement, cultery, spoon & fork, of base metal, etc 0.09 81 Tool, implement, cultery, spoon & fork, of base metal, etc 0.09 42 Mineral fuels, oils & product of their distillation, etc 29 Mineral fuels, oils & product of their distillation, etc 100 201 Garboys, bottles, flasks ampoules, etc; stoppers, lids, of glass 302 303 304 305 4700 Carboys, bottles, flasks ampoules, etc; stoppers, lids, of glass 3430 4843 48431 Parts suitable for use with the machinery of 84.25 to 84.30 48431 Parts suitable for use with the machinery of 84.25 to 84.30 48432 Selecial purpose motor vehicles (eg crane, fire-fighting, etc, vehicles) 48443 Motor vehicles for the transport of goods 48476 Motor cars and other motor vehicles (eg crane, fire-fighting, etc, vehicles) 48478 Machinery for preparing or making up tobacco, nes 3849 Self-propelled buildicaers, angle dozers, graders, levellers, etc 1.03 88410 Motor vehicles for the transport of goods 88426 Pulley tackle and holsts, winches and capstans; jacks 98427 Pulley tackle and holsts, winches and capstans; jacks 98428 Pulley tackle and holsts, winches and capstans; jacks 98429 Self-propelled buildicaers, angle dozers, graders, levellers, etc 1.03 88426 Pulley tackle and holsts, winches and capstans; jacks 98427 Pulley tackle and holsts, winches and capstans; jacks 98428			39	Plastics and articles thereof	11.82
B5 Electrical machinery, equipment parts thereof; sound recorder, etc 1.90			87	Vehicles other than railway/tramway roll-stock, parts & accessories	4.35
Optical, photography, cinematography, measuring, checking, precision, etc instruments and apparatus; parts and accessories thereof 6.3 Other made up textile articles; sets; worn clothing, etc 0.69 19 Preparations of cereal, flour, starch/milk; pastry cooks' products 0.57 3.6 Explosives; pyrotechnic products; matches, pyrop alloy; etc 0.29 8.8 Arcraft, spacecraft, and parts thereof 0.18 5.5 Man-made staple fibres 0.14 12 Oil seed, oleaginous fruits; miscellaneous grain, seed, fruit, etc 0.11 2.8 Inorganic chemicals; compounds of precious metals, radioactive elements, etc 0.09 2.3 Residues & waste from the food industries; prepared animal fodder 0.09 8.2 Tool, implement, cutlery, spoon & fork, of base metal, etc 0.09 7.6 Aluminium and articles thereof 0.09 2.7 Mineral fuels, oils & product of their distillation, etc 0.08 9.4 Furniture; bedding, mattress, mattress support, cushion, etc 0.08 9.5 Everages, spirits and vinegar 0.06 7.010 Carboys, bottles, flasks ampoules, etc; stoppers, lids, of glass 15.39 3.923 Articles for the of goods, of plastics; stoppers, etc, of plastics 11.78 8.430 Earth moving machinery, nes; pile-drivers/extractors; snow-ploughs 6.78 8.8704 Motor vehicles for the transport of goods 1.07 8.8705 Special purpose motor vehicles (eg crane, fire-flighting, etc, vehicles) 1.06 8.8703 Motor cars and other motor vehicles for the transport of persons 1.05 8.829 Self-propelled bulldozers, angle dozers, graders, levellers, etc 1.03 8.8205 Self-propelled bulldozers, angle dozers, graders, levellers, etc 1.03 8.8207 Self-propelled bulldozers, angle dozers, graders, levellers, etc 1.03 8.8216 Electrical apparatus for line telephony or line telegraphy 0.87 8.8217 Electrical apparatus for line telephony or line telegraphy 0.87 8.8218 Pulley tackle and hoists, winches and capstants; jacks 0.99 9.019 Surveying, hydrographic, oceanographic instruments/appliances, nes 0.57 7.309 Reservoirs, tanks (excl. for gas) of iron or steel, >=3001 9.029 Revolution counters, etc; pseedome			73	Articles of iron or steel	2.01
instruments and apparatus; parts and accessories thereof 19 Other made up textile articles; sets, worn clothing, etc 19 Preparations of cereal, flour, starch/milk; pastry cooks' products 36 Explosives; pyrotechnic products; matches; pyrop alloy; etc 28 Aircraft, spacecraft, and parts thereof 318 55 Man-made staple fibres 014 12 Oil seed, oleaginous fruits; miscellaneous grain, seed, fruit, etc 11 conganic chemicals; compounds of preclous metals, radioactive elements, etc 12 congrain chemicals; compounds of preclous metals, radioactive elements, etc 13 Residues & waste from the food industries; prepared animal fodder 14 congrain chemicals; compounds of preclous metals, radioactive elements, etc 15 Aluminium and articles thereof 16 Aluminium and articles thereof 17 Aluminium and articles thereof 18 Everages, spirits and vinegar 19 Everages, spirits and vinegar 10 Carboys, bottles, flasks ampoules, etc; stoppers, lids, of glass 10 Carboys, bottles, flasks ampoules, etc; stoppers, lids, of glass 11 Sagara 18 Asagara 19 Articles for the of goods, of plastics; stoppers, etc, of plastics 11 Articles for the of goods, of plastics; stoppers, etc, of plastics 11 Articles for the of goods, of plastics; stoppers, etc, of plastics 11 Articles for the vine provided of the machinery of 84.25 to 84.30 18 Asagara 18 Asagara 18 Articles for the transport of goods 19 Articles for the transport of goods 10 Articles for the transport of goods 10 Articles for the transport of goods 11 Articles for the of goods, of plastics; stoppers, etc, of plastics 12 Articles for the transport of goods 13 Articles for the transport of goods 14 Articles for the transport of goods 15 Asagara 16 Asagara 17 Asagara 18 Asagara 18 Asagara 18 Articles for the transport of goods 19 Articles for the transport of goods 10 Asagara 10 Asagara 11 Articles for the transport of goods 10 Asagara 11 Articles for the preventive set of the transport of persons 10 Asagara 11 Articles for compressed of lique flex for t			85	Electrical machinery, equipment parts thereof; sound recorder, etc	1.90
19 Preparations of cereal, flour, starch/milk; pastry cooks' products 36 Explosives; pyrotechnic products; matches; pyrop alloy; etc 0.29 88 Aircraft, spacecraft, and parts thereof 0.18 55 Man-made staple fibres 0.14 12 Oil seed, oleaginous fruits; miscellaneous grain, seed, fruit, etc 0.11 28 Inorganic chemicals; compounds of precious metals, radioactive elements, etc 0.09 82 Tool, implement, cutlery, spoon & fork, of base metal, etc 0.09 82 Tool, implement, cutlery, spoon & fork, of base metal, etc 0.09 82 Tool, implement, cutlery, spoon & fork, of base metal, etc 0.09 83 Aluminium and articles thereof 0.09 84 Furniture; bedding, mattress, mattress support, cushion, etc 0.08 94 Furniture; bedding, mattress, mattress support, cushion, etc 0.08 22 Beverages, spirits and vinegar 0.06 7010 Carboys, bottles, flasks ampoules, etc; stoppers, lids, of glass 15.39 3923 Articles for the of goods, of plastics; stoppers, lids, of glass 11.78 8430 Earth moving machinery, nes; pile-drivers/extractors; snow-ploughs 6.78 8431 Parts suitable for use with the machinery of 84.25 to 84.30 6.36 8704 Motor vehicles for the transport of goods 1.07 8705 Special purpose motor vehicles (eg crane, fire-fighting, etc, vehicles) 1.06 8703 Motor cars and other motor vehicles for the transport of persons 1.06 8703 Motor cars and other motor vehicles for the transport of persons 1.09 8426 Derricks; cranes; mobile lifting frames Trucks fitted with a crane 0.96 8478 Machinery for preparing or making up tobacco, nes 0.93 8517 Electrical apparatus for line telephony or line telegraphy 0.87 8425 Pulley tackle and hoists; winches and capstans; jacks 0.80 9015 Surveying, hydrographic, oceanographic Instruments/appliances, nes 0.70 9016 Malt extract; food preparations of flour, etc, nes 0.57 9709 Reservoirs, tanks (exc. for gas) of iron or steel, >=3001 0.53 9709 Reservoirs, tanks (exc. for gas) of iron or steel, >=3001 0.53 9709 Revolution counters, etc; speedometers and tachometers; strobescopes 0.38 9709 Revolution counters, etc; spe			90		1.67
86 Explosives; pyrotechnic products; matches; pyrop alloy; etc 0.29 88 Aircraft, spacecraft, and parts thereof 0.18 85 Man-made staple fibres 0.14 15 Oil seed, oleaginous fruits; miscellaneous grain, seed, fruit, etc 0.11 28 Inorganic chemicals; compounds of precious metals, radioactive elements, etc 0.09 28 Residues & waste from the food industries; prepared animal fodder 0.09 82 Tool, implement, cutlery, spoon & fork, of base metal, etc 0.09 27 Mineral fuels, oils & product of their distillation, etc 0.08 29 Furniture; bedding, mattress, mattress support, cushion, etc 0.08 20 Beverages, spirits and vinegar 0.06 21 Garboys, bottles, flasks ampoules, etc; stoppers, lids, of glass 15.39 3923 Articles for the of goods, of plastics; stoppers, lids, of glass 15.39 3933 Articles for the of goods, of plastics; stoppers, etc, of plastics 11.78 8430 Earth moving machinery, nes; pile-drivers/extractors; snow-ploughs 6.78 8431 Parts suitable for use with the machinery of 84.25 to 84.30 6.36 8704 Motor vehicles for the transport of goods 1.07 8705 Special purpose motor vehicles (eg crane, fire-fighting, etc, vehicles) 1.06 8703 Motor cars and other motor vehicles for the transport of persons 1.05 8429 Self-propelled bulldozers, angle dozers, graders, levellers, etc 1.03 8426 Derricks; cranes; mobile lifting frames Trucks fitted with a crane 0.96 8437 Beletrical apparatus for line telephony or line telegraphy 0.87 8425 Pulley tackle and hoists; winches and capstans; jacks 0.80 9015 Surveying, hydrographic, oceanographic Instruments/appliances, nes 0.70 8707 Reservoirs, tanks (excl. for gas) of fron or steel, >=300 I 0.53 8704 Mattextract; food preparations of flour, etc., nes 0.57 8707 Reservoirs, tanks (excl. for gas) of iron or steel, >=300 I 0.53 8708 Reservoirs, tanks (excl. for gas) of iron or steel, >=300 I 0.53 8709 Reservoirs, tanks (excl. for gas) of iron or steel, >=300 I 0.53 8709 Reservoirs, tanks (excl. for gas) of iron or steel 0.40 9029 Revolution counters, etc; speedometers and tachomet			63	Other made up textile articles; sets; worn clothing, etc	0.69
88 Aircraft, spacecraft, and parts thereof 55 Man-made staple fibres 0.14 12 Oil seed, oleaginous fruits; miscellaneous grain, seed, fruit, etc 12 Oil seed, oleaginous fruits; miscellaneous grain, seed, fruit, etc 23 Residues & waste from the food industries; prepared animal fodder 0.09 23 Residues & waste from the food industries; prepared animal fodder 0.09 24 Residues & waste from the food industries; prepared animal fodder 0.09 25 Residues & waste from the food industries; prepared animal fodder 0.09 26 Aluminium and articles thereof 0.09 27 Mineral fuels, oils & product of their distillation, etc 0.08 94 Furniture; bedding, mattress, mattress support, cushion, etc 0.08 22 Beverages, spirits and vinegar 0.06 7010 Carboys, bottles, flasks ampoules, etc; stoppers, lids, of glass 15.39 3923 Articles for the of goods, of plastics; stoppers, lids, of glass 15.39 48430 Earth moving machinery, nes; pile-drivers/extractors; snow-ploughs 6.78 8431 Parts suitable for use with the machinery of 84.25 to 84.30 6.36 8704 Motor vehicles for the transport of goods 1.07 8705 Special purpose motor vehicles (eg crane, fire-fighting, etc, vehicles) 1.06 8703 Motor cars and other motor vehicles for the transport of persons 1.05 8429 Self-propelled bulldozers, angle dozers, graders, levellers, etc 1.03 8426 Derricks; cranes; mobile lifting frames Trucks fitted with a crane 0.96 8478 Machinery for preparing or making up tobacco, nes 8428 Machinery for preparing or making up tobacco, nes 0.93 8517 Electrical apparatus for line telephony or line telegraphy 0.87 8425 Pulley tackle and hoists; winches and capstans; jacks 0.80 9015 Surveying, hydrographic, oceanographic Instruments/appliances, nes 0.57 8701 Tractors (excl. tractors of 87.09) 0.55 7309 Reservoirs, tanks (excl. for gas) of iron or steel, >=3001 0.53 17308 Iron/steel structures and parts thereof; plates, rods thereof 0.53 8471 Containers for compressed or liquefed gas, of iron or steel 9029 Revolution counte			19	Preparations of cereal, flour, starch/milk; pastry cooks' products	0.57
55 Man-made staple fibres 12 Oil seed, oleaginous fruits; miscellaneous grain, seed, fruit, etc 12 Oil seed, oleaginous fruits; miscellaneous grain, seed, fruit, etc 28 Inorganic chemicals; compounds of precious metals, radioactive elements, etc 0.09 82 Tool, implement, cutlery, spoon & fork, of base metal, etc 0.09 76 Aluminium and articles thereof 0.09 27 Mineral fuels, oils & product of their distillation, etc 0.08 94 Furniture; bedding, mattress, mattress support, cushion, etc 0.08 7010 Carboys, bottles, flasks ampoules, etc; stoppers, lids, of glass 15.39 3923 Articles for the of goods, of plastics; stoppers, etc, of plastics 11.78 8430 Earth moving machinery, nes; pile-drivers/extractors; snow-ploughs 6.78 8431 Parts suitable for use with the machinery of 84.25 to 84.30 8704 Motor vehicles for the transport of goods 1.07 8705 Special purpose motor vehicles (eg crane, fire-fighting, etc, vehicles) 1.06 8703 Motor cars and other motor vehicles for the transport of persons 1.05 8429 Self-propelled buildozers, angle dozers, graders, levellers, etc 1.03 8426 Derricks; cranes; mobile lifting frames. Trucks fitted with a crane 9.93 8517 Electrical apparatus for line telephony or line telegraphy 0.87 8429 Pulley tackle and hoists; winches and capstans; Jacks 0.80 9.015 Surveying, hydrographic, oceanographic Instruments/appliances, nes 0.70 1901 Mat extract; food preparations of flour, etc, nes 8701 Tractors (excl. tractors of 87.09) 7308 Iron/steel structures and parts thereof; plates, rods thereof 0.53 8471 Containers for compressed or liquefied gas, of iron or steel 9.04 9029 Revolution counters, etc; speedometers and tachometers; strobescopes 0.38 848 Vehicles other than railway/tramway roll-stock, parts & accessories 2.70 15 Animal/vegetable fats & oils & their cleavage products, etc 2.40			36	Explosives; pyrotechnic products; matches; pyrop alloy; etc	0.29
12 Oil seed, oleaginous fruits; miscellaneous grain, seed, fruit, etc 0.11 28 Inorganic chemicals; compounds of precious metals, radioactive elements, etc 0.09 23 Residues & waste from the food industries; prepared animal fodder 0.09 24 Tool, implement, cutlery, spoon & fork, of base metal, etc 0.09 25 Aluminium and articles thereof 0.09 26 Aluminium and articles thereof 0.09 27 Mineral fuels, oils & product of their distillation, etc 0.08 28 Everages, spirits and vinegar 0.06 29 Furniture; bedding, mattress, mattress support, cushion, etc 0.08 20 Beverages, spirits and vinegar 0.06 21 Reverages, spirits and vinegar 0.06 22 Beverages, spirits and vinegar 0.06 23 Articles for the of goods, of plastics; stoppers, lids, of glass 15.39 3923 Articles for the of goods, of plastics; stoppers, etc, of plastics 11.78 4830 Earth moving machinery, nes; pile-driver/gextractors; snow-ploughs 6.78 4831 Parts suitable for use with the machinery of 84.25 to 84.30 6.36 48704 Motor vehicles for the transport of goods 1.07 48705 Special purpose motor vehicles (eg crane, fire-fighting, etc, vehicles) 1.06 48703 Motor cars and other motor vehicles for the transport of persons 1.05 48429 Self-propelled buildozers, angle dozers, graders, levellers, etc 1.03 48426 Derricks; cranes; mobile lifting frames Trucks fitted with a crane 0.96 48478 Machinery for preparing or making up tobacco, nes 0.93 48517 Electrical apparatus for line telephony or line telegraphy 0.87 48425 Pulley tackle and hoists; winches and capstans; jacks 0.80 48015 Surveying, hydrographic, oceanographi Instruments/appliances, nes 0.70 48016 Surveying, hydrographic, oceanographi Instruments/appliances, nes 0.73 4801 Tractors (excl. tractors of 87.09) 0.55 4801 Tractors (excl. tractors of 87.09) 0.55 4801 Tractors (excl. tractors of 87.09) 0.55 4802 Revenues and parts thereof; plates, rods thereof 0.53 4804 Iron/steel structures and parts thereof; plates, rods thereof 0.53 4804 Iron/steel structures and parts thereof; plates, rods thereof 0.53 4804 Revenues			88	Aircraft, spacecraft, and parts thereof	0.18
28 Inorganic chemicals; compounds of precious metals, radioactive elements, etc 0.09			55	Man-made staple fibres	0.14
Residues & waste from the food industries; prepared animal fodder 82 Tool, implement, cutlery, spoon & fork, of base metal, etc 0.09 76 Aluminium and articles thereof 0.09 27 Mineral fuels, oils & product of their distillation, etc 0.08 94 Furniture; bedding, mattress, mattress support, cushion, etc 0.08 22 Beverages, spirits and vinegar 0.06 7010 Carboys, bottles, flasks ampoules, etc; stoppers, lids, of glass 15.39 3923 Articles for the of goods, of plastics; stoppers, etc, of plastics 11.78 8430 Earth moving machinery, nes; pile-drivers/extractors; snow-ploughs 6.78 8431 Parts suitable for use with the machinery of 84.25 to 84.30 8704 Motor vehicles for the transport of goods 8705 Special purpose motor vehicles (eg crane, fire-fighting, etc, vehicles) 1.06 8703 Motor cars and other motor vehicles for the transport of persons 1.05 8429 Self-propelled bulldozers, angle dozers, graders, levellers, etc 1.03 8426 Derricks; cranes; mobile lifting frames Trucks fitted with a crane 0.96 8478 Machinery for preparing or making up tobacco, nes 903 8517 Electrical apparatus for line telephony or line telegraphy 0.87 8425 Pulley tackle and hoists; winches and capstans; jacks 0.80 9015 Surveying, hydrographic, oceanographic Instruments/appliances, nes 0.70 1901 Malt extract; food preparations of flour, etc., nes 7308 Iron/steel structures and parts thereof; plates, rods thereof 0.53 7309 Reservoirs, tanks (excl. for gas) of iron or steel, >=3001 0.53 7308 Iron/steel structures and parts thereof; plates, rods thereof 0.53 8701 Tractors (excl. tractors of 87.09) Reservoirs, tanks (excl. for gas) of iron or steel 0.40 9029 Revolution counters, etc; speedometers and tachometers; strobescopes 0.38 Rwanda 17 Sugars and sugar confectionery 84 Nuclear reactors, boilers, machinery & mechanical appliance; parts 5.13 740 Vehicles other than railway/tramway roll-stock, parts & accessories 2.70 15 Animal/vegetable fats & oils & their cleavage products, etc.			12	Oil seed, oleaginous fruits; miscellaneous grain, seed, fruit, etc	0.11
82 Tool, implement, cutlery, spoon & fork, of base metal, etc 0.09 76 Aluminium and articles thereof 0.09 27 Mineral fuels, oils & product of their distillation, etc 0.08 894 Furniture; bedding, mattress, mattress support, cushion, etc 0.08 91 Everages, spirits and vinegar 0.06 92 Beverages, spirits and vinegar 0.06 93 Articles for the of goods, of plastics; stoppers, lids, of glass 15.39 9323 Articles for the of goods, of plastics; stoppers, etc, of plastics 11.78 9430 Earth moving machinery, nes; pile-drivers/extractors; snow-ploughs 6.78 9431 Parts suitable for use with the machinery of 84.25 to 84.30 6.36 95 Motor vehicles for the transport of goods 1.07 95 Special purpose motor vehicles (eg crane, fire-flighting, etc, vehicles) 1.06 95 Motor cars and other motor vehicles for the transport of persons 1.05 95 Special purpose motor vehicles for the transport of persons 1.05 96 Motor cars and other motor vehicles for the transport of persons 1.05 97 Motor cars and other motor vehicles for the transport of persons 1.05 97 Motor cars and other motor vehicles for the transport of persons 1.05 97 Motor cars and other motor vehicles for the transport of persons 1.05 98 Material purpose motor vehicles for the transport of persons 1.05 98 Motor cars and other motor vehicles for the transport of persons 1.05 98 Motor cars and other motor vehicles for the transport of persons 1.05 98 Motor cars and other motor vehicles for the transport of persons 1.05 98 Motor cars and other motor vehicles for the transport of persons 1.05 98 Motor cars and other motor vehicles for the transport of persons 1.05 99 Motor cars and other motor vehicles for the transport of persons 1.05 99 Motor cars and other motor vehicles for the transport of persons 1.05 99 Motor cars and other motor vehicles for the transport of persons 1.05 99 Motor cars and other motor vehicles for the transport of persons 1.05 99 Motor cars and other motor vehicles for the transport of persons 1.05 99 Motor cars and other motor vehicles for the transport of person			28	Inorganic chemicals; compounds of precious metals, radioactive elements, etc	0.09
76 Aluminium and articles thereof 0.09 27 Mineral fuels, oils & product of their distillation, etc 0.08 28 Furniture; bedding, mattress, mattress support, cushion, etc 0.08 29 Beverages, spirits and vinegar 0.06 7010 Carboys, bottles, flasks ampoules, etc; stoppers, lids, of glass 15.39 3923 Articles for the of goods, of plastics; stoppers, etc, of plastics 11.78 8430 Earth moving machinery, nes; pile-drivers/extractors; snow-ploughs 6.78 8431 Parts suitable for use with the machinery of 84.25 to 84.30 6.36 8704 Motor vehicles for the transport of goods 1.07 8705 Special purpose motor vehicles (eg crane, fire-fighting, etc, vehicles) 1.06 8703 Motor cars and other motor vehicles for the transport of persons 1.05 8429 Self-propelled bulldozers, angle dozers, graders, levellers, etc 1.03 8426 Derricks; cranes; mobile lifting frames Trucks fitted with a crane 0.96 8478 Machinery for preparing or making up tobacco, nes 0.93 8517 Electrical apparatus for line telephony or line telegraphy 0.87 8425 Pulley tackle and hoists; winches and capstans; jacks 0.80 9015 Surveying, hydrographic, oceanographic Instruments/appliances, nes 0.70 1901 Malt extract; food preparations of flour, etc, nes 0.57 8701 Tractors (excl. tractors of 87.09) 0.55 7309 Reservoirs, tanks (excl. for gas) of iron or steel, >=3001 0.53 8471 Automatic data processing machines; magnetic readers, nes 0.44 7311 Containers for compressed or liquefied gas, of iron or steel 0.40 9029 Revolution counters, etc; speedometers and tachometers; strobescopes 0.38 Rwanda 17 Sugars and sugar confectionery 6.31 84 Nuclear reactors, boilers, machinery & mechanical appliance; parts 5.13 87 Vehicles other than railway/tramway roll-stock, parts & accessories 2.70 15 Animal/vegetable fats & oils & their cleavage products, etc 2.40			23	Residues & waste from the food industries; prepared animal fodder	0.09
27 Mineral fuels, oils & product of their distillation, etc 0.08 94 Furniture; bedding, mattress, mattress support, cushion, etc 0.08 22 Beverages, spirits and vinegar 0.06 7010 Carboys, bottles, flasks ampoules, etc; stoppers, lids, of glass 15.39 3923 Articles for the of goods, of plastics; stoppers, etc, of plastics 11.78 8430 Earth moving machinery, nes; pile-drivers/extractors; snow-ploughs 6.78 8431 Parts suitable for use with the machinery of 84.25 to 84.30 6.36 8704 Motor vehicles for the transport of goods 1.07 8705 Special purpose motor vehicles (eg crane, fire-fighting, etc, vehicles) 1.06 8703 Motor cars and other motor vehicles for the transport of persons 1.05 8429 Self-propelled buildozers, angle dozers, graders, levellers, etc 1.03 8426 Derricks; cranes; mobile lifting frames Trucks fitted with a crane 0.96 8478 Machinery for preparing or making up tobacco, nes 0.93 8517 Electrical apparatus for line telephony or line telegraphy 0.87 8425 Pulley tackle and hoists; winches and capstans; jacks 0.80 9015 Surveying, hydrographic, oceanographic Instruments/appliances, nes 0.70 1901 Malt extract; food preparations of flour, etc, nes 0.57 7309 Reservoirs, tanks (excl. for gas) of iron or steel, >=3001 0.53 7308 Iron/steel structures and parts thereof; plates, rods thereof 0.53 8471 Automatic data processing machines; magnetic readers, nes 0.44 7311 Containers for compressed or liquefied gas, of iron or steel 0.40 9029 Revolution counters, etc; speedometers and tachometers; strobescopes 0.38 Rwanda 17 Sugars and sugar confectionery 6.31 84 Nuclear reactors, boilers, machinery & mechanical appliance; parts 5.13 Vehicles other than railway/tramway roll-stock, parts & accessories 2.70 15 Animal/vegetable fats & oils & their cleavage products, etc			82	Tool, implement, cutlery, spoon & fork, of base metal, etc	0.09
94 Furniture; bedding, mattress, mattress support, cushion, etc 0.08 22 Beverages, spirits and vinegar 0.06 21 Totoys, bottles, flasks ampoules, etc; stoppers, lids, of glass 15.39 3923 Articles for the of goods, of plastics; stoppers, etc, of plastics 11.78 8430 Earth moving machinery, nes; pile-drivers/extractors; snow-ploughs 6.78 8431 Parts suitable for use with the machinery of 84.25 to 84.30 6.36 8704 Motor vehicles for the transport of goods 1.07 8705 Special purpose motor vehicles (eg crane, fire-fighting, etc, vehicles) 1.06 8703 Motor cars and other motor vehicles for the transport of persons 1.05 8429 Self-propelled bulldozers, angle dozers, graders, levellers, etc 1.03 8426 Derricks; cranes; mobile lifting frames Trucks fitted with a crane 0.96 8478 Machinery for preparing or making up tobacco, nes 0.93 8517 Electrical apparatus for line telephony or line telegraphy 0.87 8425 Pulley tackle and hoists; winches and capstans; jacks 0.80 9015 Surveying, hydrographic, oceanographic Instruments/appliances, nes 0.57 8701 Malt extract; food preparations of flour, etc , nes 0.57 8701 Tractors (excl. tractors of 87.09) 0.55 8708 Reservoirs, tanks (excl. for gas) of iron or steel, >=3001 0.53 17308 Iron/steel structures and parts thereof; plates, rods thereof 0.53 8471 Automatic data processing machines; magnetic readers, nes 0.44 7311 Containers for compressed or liquefied gas, of iron or steel 0.40 9029 Revolution counters, etc; speedometers and tachometers; strobescopes 0.38 8480 Nuclear reactors, boilers, machinery & mechanical appliance; parts 5.13 85 Vehicles other than railway/tramway roll-stock, parts & accessories 2.70 15 Animal/vegetable fats & oils & their cleavage products, etc 2.40			76	Aluminium and articles thereof	0.09
22 Beverages, spirits and vinegar 7010 Carboys, bottles, flasks ampoules, etc; stoppers, lids, of glass 15.39 3923 Articles for the of goods, of plastics; stoppers, etc, of plastics 11.78 8430 Earth moving machinery, nes; pile-drivers/extractors; snow-ploughs 6.78 8431 Parts suitable for use with the machinery of 84.25 to 84.30 8704 Motor vehicles for the transport of goods 1.07 8705 Special purpose motor vehicles (eg crane, fire-fighting, etc, vehicles) 1.06 8703 Motor cars and other motor vehicles for the transport of persons 1.05 8429 Self-propelled bulldozers, angle dozers, graders, levellers, etc 1.03 8426 Derricks; cranes; mobile lifting frames Trucks fitted with a crane 9.96 8478 Machinery for preparing or making up tobacco, nes 8425 Pulley tackle and hoists; winches and capstans; jacks 9015 Surveying, hydrographic, oceanographic Instruments/appliances, nes 0.70 1901 Malt extract; food preparations of flour, etc., nes 0.57 8701 Tractors (excl. tractors of 87.09) 7308 Reservoirs, tanks (excl. for gas) of iron or steel, >=3001 17308 Iron/steel structures and parts thereof; plates, rods thereof 9029 Revolution counters, etc; speedometers and tachometers; strobescopes 17 Sugars and sugar confectionery 84 Nuclear reactors, boilers, machinery & mechanical appliance; parts 5.13 87 Vehicles other than railway/tramway roll-stock, parts & accessories 2.70 4.70 4.70 4.71 4.71 4.72 4.73 4.74 4.74 5.74 5.75 6.31 7.70 7.70 7.70 7.70 7.70 7.70 7.70 7.70 7.70 7.70 7.70 7.70 7.70 7.70 7.70 7.70 7.70 7.70 7.70 7.70 7.70 7.70 7.70 7.70 7.70 7.70 7.70 7.70 7.70 7.70 7.70 7.70 7.70 7.70 7.70 7.70 7.70 7.70 7.70 7.70 7.70 7.70 7.70 7.70 7.70 7.70 7.70 7.70 7.70 7.70 7.70 7.70 7.70 7.70 7.70 7.70 7.70 7.70 7.70 7.70 7.70 7.70 7.70 7.70 7.70 7.70 7.70 7.70 7.70 7.70 7.70 7.70 7.70 7.70 7.70 7.70 7.70 7.70 7.70 7.70 7.70 7.70 7.70 7.70 7.70 7.70 7.70 7.70 7.70 7.70 7.70 7.70 7.70 7.70			27	Mineral fuels, oils & product of their distillation, etc	0.08
22 Beverages, spirits and vinegar 7010 Carboys, bottles, flasks ampoules, etc; stoppers, lids, of glass 15.39 3923 Articles for the of goods, of plastics; stoppers, etc, of plastics 11.78 8430 Earth moving machinery, nes; pile-drivers/extractors; snow-ploughs 6.78 8431 Parts suitable for use with the machinery of 84.25 to 84.30 8704 Motor vehicles for the transport of goods 1.07 8705 Special purpose motor vehicles (eg crane, fire-fighting, etc, vehicles) 1.06 8703 Motor cars and other motor vehicles for the transport of persons 1.05 8429 Self-propelled bulldozers, angle dozers, graders, levellers, etc 1.03 8426 Derricks; cranes; mobile lifting frames Trucks fitted with a crane 9.96 8478 Machinery for preparing or making up tobacco, nes 8425 Pulley tackle and hoists; winches and capstans; jacks 9015 Surveying, hydrographic, oceanographic Instruments/appliances, nes 0.70 1901 Malt extract; food preparations of flour, etc., nes 0.57 8701 Tractors (excl. tractors of 87.09) 7308 Reservoirs, tanks (excl. for gas) of iron or steel, >=3001 17308 Iron/steel structures and parts thereof; plates, rods thereof 9029 Revolution counters, etc; speedometers and tachometers; strobescopes 17 Sugars and sugar confectionery 84 Nuclear reactors, boilers, machinery & mechanical appliance; parts 5.13 87 Vehicles other than railway/tramway roll-stock, parts & accessories 2.70 4.70 4.70 4.71 4.71 4.72 4.73 4.74 4.74 5.74 5.75 6.31 7.70 7.70 7.70 7.70 7.70 7.70 7.70 7.70 7.70 7.70 7.70 7.70 7.70 7.70 7.70 7.70 7.70 7.70 7.70 7.70 7.70 7.70 7.70 7.70 7.70 7.70 7.70 7.70 7.70 7.70 7.70 7.70 7.70 7.70 7.70 7.70 7.70 7.70 7.70 7.70 7.70 7.70 7.70 7.70 7.70 7.70 7.70 7.70 7.70 7.70 7.70 7.70 7.70 7.70 7.70 7.70 7.70 7.70 7.70 7.70 7.70 7.70 7.70 7.70 7.70 7.70 7.70 7.70 7.70 7.70 7.70 7.70 7.70 7.70 7.70 7.70 7.70 7.70 7.70 7.70 7.70 7.70 7.70 7.70 7.70 7.70 7.70 7.70 7.70 7.70 7.70 7.70 7.70 7.70			94		0.08
7010 Carboys, bottles, flasks ampoules, etc; stoppers, lids, of glass 3923 Articles for the of goods, of plastics; stoppers, etc, of plastics 11.78 8430 Earth moving machinery, nes; pile-drivers/extractors; snow-ploughs 6.78 8431 Parts suitable for use with the machinery of 84.25 to 84.30 6.36 8704 Motor vehicles for the transport of goods 1.07 8705 Special purpose motor vehicles (eg crane, fire-fighting, etc, vehicles) 1.06 8703 Motor cars and other motor vehicles for the transport of persons 1.05 8429 Self-propelled bulldozers, angle dozers, graders, levellers, etc 1.03 8426 Derricks; cranes; mobile lifting frames Trucks fitted with a crane 0.96 8478 Machinery for preparing or making up tobacco, nes 0.93 8517 Electrical apparatus for line telephony or line telegraphy 0.87 8425 Pulley tackle and hoists; winches and capstans; jacks 0.80 9015 Surveying, hydrographic, oceanographic Instruments/appliances, nes 0.70 1901 Malt extract; food preparations of flour, etc., nes 0.57 8701 Tractors (excl. tractors of 87.09) 0.55 7309 Reservoirs, tanks (excl. for gas) of iron or steel, >=300 I 105 8471 Automatic data processing machines; magnetic readers, nes 0.40 9029 Revolution counters, etc; speedometers and tachometers; strobescopes 0.38 Rwanda 17 Sugars and sugar confectionery 6.31 87 Vehicles other than railway/tramway roll-stock, parts & accessories 2.70 15 Animal/vegetable fats & oils & their cleavage products, etc. 2.40			22		0.06
3923 Articles for the of goods, of plastics; stoppers, etc, of plastics 8430 Earth moving machinery, nes; pile-drivers/extractors; snow-ploughs 8431 Parts suitable for use with the machinery of 84.25 to 84.30 8704 Motor vehicles for the transport of goods 8705 Special purpose motor vehicles (eg crane, fire-fighting, etc, vehicles) 8708 Motor cars and other motor vehicles for the transport of persons 8429 Self-propelled bulldozers, angle dozers, graders, levellers, etc 1.03 8426 Derricks; cranes; mobile lifting frames Trucks fitted with a crane 0.96 8478 Machinery for preparing or making up tobacco, nes 8425 Pulley tackle and hoists; winches and capstans; jacks 9015 Surveying, hydrographic, oceanographic Instruments/appliances, nes 0.57 8709 Reservoirs, tanks (excl. for gas) of iron or steel, >=3001 17308 Iron/steel structures and parts thereof; plates, rods thereof 9029 Revolution counters, etc; speedometers and tachometers; strobescopes 0.38 Rwanda 17 Sugars and sugar confectionery 84 Nuclear reactors, boilers, machinery & mechanical appliance; parts 5.13 4 Vehicles other than railway/tramway roll-stock, parts & accessories 2.70 15 Animal/vegetable fats & oils & their cleavage products, etc 2.40			7010		15.39
8430 Earth moving machinery, nes; pile-drivers/extractors; snow-ploughs 8431 Parts suitable for use with the machinery of 84.25 to 84.30 8704 Motor vehicles for the transport of goods 1.07 8705 Special purpose motor vehicles (eg crane, fire-fighting, etc, vehicles) 1.06 8703 Motor cars and other motor vehicles for the transport of persons 1.05 8429 Self-propelled bulldozers, angle dozers, graders, levellers, etc 1.03 8426 Derricks; cranes; mobile lifting frames Trucks fitted with a crane 0.96 8478 Machinery for preparing or making up tobacco, nes 8425 Pulley tackle and hoists; winches and capstans; jacks 9015 Surveying, hydrographic, oceanographic Instruments/appliances, nes 0.57 8701 Tractors (excl. tractors of 87.09) 7309 Reservoirs, tanks (excl. for gas) of iron or steel, >=3001 7308 Iron/steel structures and parts thereof; plates, rods thereof 9029 Revolution counters, etc; speedometers and tachometers; strobescopes 0.38 Rwanda 17 Sugars and sugar confectionery 84 Nuclear reactors, boilers, machinery & mechanical appliance; parts 5.13 4 Vehicles other than railway/tramway roll-stock, parts & accessories 2.70 15 Animal/vegetable fats & oils & their cleavage products, etc 2.40			3923		11.78
8431 Parts suitable for use with the machinery of 84.25 to 84.30 6.36 8704 Motor vehicles for the transport of goods 1.07 8705 Special purpose motor vehicles (eg crane, fire-fighting, etc, vehicles) 1.06 8703 Motor cars and other motor vehicles for the transport of persons 1.05 8429 Self-propelled bulldozers, angle dozers, graders, levellers, etc 1.03 8426 Derricks; cranes; mobile lifting frames Trucks fitted with a crane 0.96 8478 Machinery for preparing or making up tobacco, nes 0.93 8517 Electrical apparatus for line telephony or line telegraphy 0.87 8425 Pulley tackle and hoists; winches and capstans; jacks 0.80 9015 Surveying, hydrographic, oceanographic Instruments/appliances, nes 0.70 1901 Malt extract; food preparations of flour, etc , nes 0.57 8701 Tractors (excl. tractors of 87.09) 0.55 7309 Reservoirs, tanks (excl. for gas) of iron or steel, >=300 I 0.53 17308 Iron/steel structures and parts thereof; plates, rods thereof 0.53 8471 Automatic data processing machines; magnetic readers, nes 0.44 7311 Containers for compressed or liquefied gas, of iron or steel 0.40 9029 Revolution counters, etc; speedometers and tachometers; strobescopes 0.38 Rwanda 17 Sugars and sugar confectionery 6.31 84 Nuclear reactors, boilers, machinery & mechanical appliance; parts 5.13 87 Vehicles other than railway/tramway roll-stock, parts & accessories 2.70 15 Animal/vegetable fats & oils & their cleavage products, etc 2.40			8430		6.78
8705 Special purpose motor vehicles (eg crane, fire-fighting, etc, vehicles) 8703 Motor cars and other motor vehicles for the transport of persons 1.05 8429 Self-propelled bulldozers, angle dozers, graders, levellers, etc 1.03 8426 Derricks; cranes; mobile lifting frames Trucks fitted with a crane 0.96 8478 Machinery for preparing or making up tobacco, nes 0.93 8517 Electrical apparatus for line telephony or line telegraphy 0.87 8425 Pulley tackle and hoists; winches and capstans; jacks 0.80 9015 Surveying, hydrographic, oceanographic Instruments/appliances, nes 0.70 1901 Malt extract; food preparations of flour, etc , nes 8701 Tractors (excl. tractors of 87.09) 7309 Reservoirs, tanks (excl. for gas) of iron or steel, >=300 I 0.53 7308 Iron/steel structures and parts thereof; plates, rods thereof 0.53 8471 Automatic data processing machines; magnetic readers, nes 0.44 7311 Containers for compressed or liquefied gas, of iron or steel 0.40 9029 Revolution counters, etc; speedometers and tachometers; strobescopes 0.38 Rwanda 17 Sugars and sugar confectionery 6.31 84 Nuclear reactors, boilers, machinery & mechanical appliance; parts 5.13 87 Vehicles other than railway/tramway roll-stock, parts & accessories 2.70 15 Animal/vegetable fats & oils & their cleavage products, etc 2.40			8431		6.36
8705 Special purpose motor vehicles (eg crane, fire-fighting, etc, vehicles) 8703 Motor cars and other motor vehicles for the transport of persons 1.05 8429 Self-propelled bulldozers, angle dozers, graders, levellers, etc 1.03 8426 Derricks; cranes; mobile lifting frames Trucks fitted with a crane 0.96 8478 Machinery for preparing or making up tobacco, nes 0.93 8517 Electrical apparatus for line telephony or line telegraphy 0.87 8425 Pulley tackle and hoists; winches and capstans; jacks 0.80 9015 Surveying, hydrographic, oceanographic Instruments/appliances, nes 0.70 1901 Malt extract; food preparations of flour, etc , nes 8701 Tractors (excl. tractors of 87.09) 7309 Reservoirs, tanks (excl. for gas) of iron or steel, >=300 I 0.53 7308 Iron/steel structures and parts thereof; plates, rods thereof 0.53 8471 Automatic data processing machines; magnetic readers, nes 0.44 7311 Containers for compressed or liquefied gas, of iron or steel 0.40 9029 Revolution counters, etc; speedometers and tachometers; strobescopes 0.38 Rwanda 17 Sugars and sugar confectionery 6.31 84 Nuclear reactors, boilers, machinery & mechanical appliance; parts 5.13 87 Vehicles other than railway/tramway roll-stock, parts & accessories 2.70 15 Animal/vegetable fats & oils & their cleavage products, etc 2.40			8704	·	1.07
8703 Motor cars and other motor vehicles for the transport of persons 8429 Self-propelled bulldozers, angle dozers, graders, levellers, etc 1.03 8426 Derricks; cranes; mobile lifting frames Trucks fitted with a crane 0.96 8478 Machinery for preparing or making up tobacco, nes 0.93 8517 Electrical apparatus for line telephony or line telegraphy 0.87 8425 Pulley tackle and hoists; winches and capstans; jacks 0.80 9015 Surveying, hydrographic, oceanographic Instruments/appliances, nes 0.70 1901 Malt extract; food preparations of flour, etc., nes 0.57 8701 Tractors (excl. tractors of 87.09) 0.55 7309 Reservoirs, tanks (excl. for gas) of iron or steel, >=300 I 0.53 17308 Iron/steel structures and parts thereof; plates, rods thereof 0.53 8471 Automatic data processing machines; magnetic readers, nes 0.44 7311 Containers for compressed or liquefied gas, of iron or steel 9029 Revolution counters, etc; speedometers and tachometers; strobescopes 0.38 Rwanda 17 Sugars and sugar confectionery 84 Nuclear reactors, boilers, machinery & mechanical appliance; parts 5.13 87 Vehicles other than railway/tramway roll-stock, parts & accessories 2.70 15 Animal/vegetable fats & oils & their cleavage products,etc 2.40			8705		1.06
8429 Self-propelled bulldozers, angle dozers, graders, levellers, etc 8426 Derricks; cranes; mobile lifting frames Trucks fitted with a crane 8478 Machinery for preparing or making up tobacco, nes 8478 Derricks; cranes; mobile lifting frames Trucks fitted with a crane 0.96 8478 Machinery for preparing or making up tobacco, nes 0.93 8517 Electrical apparatus for line telephony or line telegraphy 0.87 8425 Pulley tackle and hoists; winches and capstans; jacks 0.80 9015 Surveying, hydrographic, oceanographic Instruments/appliances, nes 0.70 1901 Malt extract; food preparations of flour, etc., nes 0.57 8701 Tractors (excl. tractors of 87.09) 0.55 7309 Reservoirs, tanks (excl. for gas) of iron or steel, >=300 l 0.53 7308 Iron/steel structures and parts thereof; plates, rods thereof 0.53 8471 Automatic data processing machines; magnetic readers, nes 0.44 7311 Containers for compressed or liquefied gas, of iron or steel 0.40 9029 Revolution counters, etc; speedometers and tachometers; strobescopes 0.38 Rwanda 17 Sugars and sugar confectionery 6.31 84 Nuclear reactors, boilers, machinery & mechanical appliance; parts 5.13 87 Vehicles other than railway/tramway roll-stock, parts & accessories 2.70 15 Animal/vegetable fats & oils & their cleavage products,etc					+
8426 Derricks; cranes; mobile lifting frames Trucks fitted with a crane 8478 Machinery for preparing or making up tobacco, nes 8517 Electrical apparatus for line telephony or line telegraphy 8425 Pulley tackle and hoists; winches and capstans; jacks 9015 Surveying, hydrographic, oceanographic Instruments/appliances, nes 0.70 1901 Malt extract; food preparations of flour, etc., nes 0.57 8701 Tractors (excl. tractors of 87.09) 0.55 7309 Reservoirs, tanks (excl. for gas) of iron or steel, >=300 l 0.53 17308 Iron/steel structures and parts thereof; plates, rods thereof 0.53 8471 Automatic data processing machines; magnetic readers, nes 0.44 7311 Containers for compressed or liquefied gas, of iron or steel 9029 Revolution counters, etc; speedometers and tachometers; strobescopes 0.38 Rwanda 17 Sugars and sugar confectionery 6.31 84 Nuclear reactors, boilers, machinery & mechanical appliance; parts 5.13 87 Vehicles other than railway/tramway roll-stock, parts & accessories 2.70 15 Animal/vegetable fats & oils & their cleavage products, etc 2.40			8429		1.03
8478 Machinery for preparing or making up tobacco, nes 8517 Electrical apparatus for line telephony or line telegraphy 0.87 8425 Pulley tackle and hoists; winches and capstans; jacks 0.80 9015 Surveying, hydrographic, oceanographic Instruments/appliances, nes 0.70 1901 Malt extract; food preparations of flour, etc., nes 0.57 8701 Tractors (excl. tractors of 87.09) 0.55 7309 Reservoirs, tanks (excl. for gas) of iron or steel, >=300 l 0.53 7308 Iron/steel structures and parts thereof; plates, rods thereof 0.53 8471 Automatic data processing machines; magnetic readers, nes 0.44 7311 Containers for compressed or liquefied gas, of iron or steel 0.40 9029 Revolution counters, etc; speedometers and tachometers; strobescopes 0.38 Rwanda 17 Sugars and sugar confectionery 6.31 84 Nuclear reactors, boilers, machinery & mechanical appliance; parts 5.13 87 Vehicles other than railway/tramway roll-stock, parts & accessories 2.70 15 Animal/vegetable fats & oils & their cleavage products,etc 2.40			8426		0.96
8517 Electrical apparatus for line telephony or line telegraphy 8425 Pulley tackle and hoists; winches and capstans; jacks 9015 Surveying, hydrographic, oceanographic Instruments/appliances, nes 0.70 1901 Malt extract; food preparations of flour, etc , nes 0.57 8701 Tractors (excl. tractors of 87.09) 0.55 7309 Reservoirs, tanks (excl. for gas) of iron or steel, >=300 l 0.53 17308 Iron/steel structures and parts thereof; plates, rods thereof 0.53 8471 Automatic data processing machines; magnetic readers, nes 0.44 7311 Containers for compressed or liquefied gas, of iron or steel 0.40 9029 Revolution counters, etc; speedometers and tachometers; strobescopes 0.38 Rwanda 17 Sugars and sugar confectionery 6.31 84 Nuclear reactors, boilers, machinery & mechanical appliance; parts 5.13 87 Vehicles other than railway/tramway roll-stock, parts & accessories 2.70 15 Animal/vegetable fats & oils & their cleavage products, etc 2.40					0.93
8425 Pulley tackle and hoists; winches and capstans; jacks 9015 Surveying, hydrographic, oceanographic Instruments/appliances, nes 0.70 1901 Malt extract; food preparations of flour, etc , nes 0.57 8701 Tractors (excl. tractors of 87.09) 0.55 7309 Reservoirs, tanks (excl. for gas) of iron or steel, >=300 l 7308 Iron/steel structures and parts thereof; plates, rods thereof 0.53 8471 Automatic data processing machines; magnetic readers, nes 0.44 7311 Containers for compressed or liquefied gas, of iron or steel 9029 Revolution counters, etc; speedometers and tachometers; strobescopes 0.38 Rwanda 17 Sugars and sugar confectionery 6.31 84 Nuclear reactors, boilers, machinery & mechanical appliance; parts 5.13 87 Vehicles other than railway/tramway roll-stock, parts & accessories 2.70 15 Animal/vegetable fats & oils & their cleavage products, etc 2.40			8517		0.87
9015 Surveying, hydrographic, oceanographic Instruments/appliances, nes 1901 Malt extract; food preparations of flour, etc , nes 0.57 8701 Tractors (excl. tractors of 87.09) 0.55 7309 Reservoirs, tanks (excl. for gas) of iron or steel, >=300 l 0.53 7308 Iron/steel structures and parts thereof; plates, rods thereof 0.53 8471 Automatic data processing machines; magnetic readers, nes 0.44 7311 Containers for compressed or liquefied gas, of iron or steel 0.40 9029 Revolution counters, etc; speedometers and tachometers; strobescopes 0.38 Rwanda 17 Sugars and sugar confectionery 6.31 84 Nuclear reactors, boilers, machinery & mechanical appliance; parts 5.13 87 Vehicles other than railway/tramway roll-stock, parts & accessories 2.70 15 Animal/vegetable fats & oils & their cleavage products,etc 2.40			8425		0.80
1901 Malt extract; food preparations of flour, etc , nes 8701 Tractors (excl. tractors of 87.09) 0.55 7309 Reservoirs, tanks (excl. for gas) of iron or steel, >=300 l 0.53 7308 Iron/steel structures and parts thereof; plates, rods thereof 8471 Automatic data processing machines; magnetic readers, nes 0.44 7311 Containers for compressed or liquefied gas, of iron or steel 9029 Revolution counters, etc; speedometers and tachometers; strobescopes 0.38 Rwanda 17 Sugars and sugar confectionery 6.31 84 Nuclear reactors, boilers, machinery & mechanical appliance; parts 5.13 87 Vehicles other than railway/tramway roll-stock, parts & accessories 2.70 15 Animal/vegetable fats & oils & their cleavage products, etc 2.40					+
8701 Tractors (excl. tractors of 87.09) 7309 Reservoirs, tanks (excl. for gas) of iron or steel, >=300 l 7308 Iron/steel structures and parts thereof; plates, rods thereof 8471 Automatic data processing machines; magnetic readers, nes Containers for compressed or liquefied gas, of iron or steel 9029 Revolution counters, etc; speedometers and tachometers; strobescopes Rwanda 17 Sugars and sugar confectionery 6.31 84 Nuclear reactors, boilers, machinery & mechanical appliance; parts Nuclear reactors, boilers, machinery & mechanical appliance; parts 7.70 15 Animal/vegetable fats & oils & their cleavage products, etc 2.40					
7309 Reservoirs, tanks (excl. for gas) of iron or steel, >=300 l 7308 Iron/steel structures and parts thereof; plates, rods thereof 8471 Automatic data processing machines; magnetic readers, nes 0.44 7311 Containers for compressed or liquefied gas, of iron or steel 9029 Revolution counters, etc; speedometers and tachometers; strobescopes 0.38 Rwanda 17 Sugars and sugar confectionery 6.31 84 Nuclear reactors, boilers, machinery & mechanical appliance; parts 5.13 87 Vehicles other than railway/tramway roll-stock, parts & accessories 2.70 15 Animal/vegetable fats & oils & their cleavage products,etc 2.40					+
7308 Iron/steel structures and parts thereof; plates, rods thereof 8471 Automatic data processing machines; magnetic readers, nes 7311 Containers for compressed or liquefied gas, of iron or steel 9029 Revolution counters, etc; speedometers and tachometers; strobescopes 0.38 Rwanda 17 Sugars and sugar confectionery 6.31 84 Nuclear reactors, boilers, machinery & mechanical appliance; parts 87 Vehicles other than railway/tramway roll-stock, parts & accessories 15 Animal/vegetable fats & oils & their cleavage products, etc 2.40					_
8471 Automatic data processing machines; magnetic readers, nes 7311 Containers for compressed or liquefied gas, of iron or steel 9029 Revolution counters, etc; speedometers and tachometers; strobescopes 0.38 Rwanda 17 Sugars and sugar confectionery 6.31 84 Nuclear reactors, boilers, machinery & mechanical appliance; parts 87 Vehicles other than railway/tramway roll-stock, parts & accessories 15 Animal/vegetable fats & oils & their cleavage products, etc 2.40					
7311 Containers for compressed or liquefied gas, of iron or steel 9029 Revolution counters, etc; speedometers and tachometers; strobescopes 0.38 Rwanda 17 Sugars and sugar confectionery 6.31 84 Nuclear reactors, boilers, machinery & mechanical appliance; parts 5.13 87 Vehicles other than railway/tramway roll-stock, parts & accessories 2.70 15 Animal/vegetable fats & oils & their cleavage products, etc 2.40					
9029 Revolution counters, etc; speedometers and tachometers; strobescopes Rwanda 17 Sugars and sugar confectionery 6.31 84 Nuclear reactors, boilers, machinery & mechanical appliance; parts 87 Vehicles other than railway/tramway roll-stock, parts & accessories 15 Animal/vegetable fats & oils & their cleavage products, etc 2.40					
Rwanda 6.31 17 Sugars and sugar confectionery 6.31 84 Nuclear reactors, boilers, machinery & mechanical appliance; parts 5.13 87 Vehicles other than railway/tramway roll-stock, parts & accessories 2.70 15 Animal/vegetable fats & oils & their cleavage products,etc 2.40					
17 Sugars and sugar confectionery 6.31 84 Nuclear reactors, boilers, machinery & mechanical appliance; parts 5.13 87 Vehicles other than railway/tramway roll-stock, parts & accessories 2.70 15 Animal/vegetable fats & oils & their cleavage products, etc 2.40		Rwanda			
84 Nuclear reactors, boilers, machinery & mechanical appliance; parts 5.13 87 Vehicles other than railway/tramway roll-stock, parts & accessories 2.70 15 Animal/vegetable fats & oils & their cleavage products,etc 2.40			17	Sugars and sugar confectionery	6.31
87 Vehicles other than railway/tramway roll-stock, parts & accessories 2.70 15 Animal/vegetable fats & oils & their cleavage products,etc 2.40					+
15 Animal/vegetable fats & oils & their cleavage products,etc 2.40					+
17:10			10	Cereals	2.10

TABLE 8A (CTD): INTRA-EAC RE-EXPORTS OF THE MAJOR TWENTY PRODUCTS, 2014 (US\$, MILLION)

Partner states	Country of destination	Hs Level	Description of Goods	values
	Rwanda	2 digits		
		34	Soap, organic surface-active agents, washing preparations, etc	1.37
		36	Explosives; pyrotechnic products; matches; pyrop alloy,etc	1.03
		87	Vehicles other than railway/tramway roll-stock, parts & accessories	0.83
		72	Iron and steel	0.47
		30	Pharmaceutical products	0.30
		19	Preparations of cereal, flour, starch/milk; pastry cooks' products	0.22
		22	Beverages, spirits and vinegar	1.04
		36	Explosives; pyrotechnic products; matches; pyrop alloy; etc	1.02
		72	Iron and steel	0.98
		39	Plastics and articles thereof	0.96
		49	Printed books, newspapers, pictures & other product, etc	0.83
		40	Rubber and articles thereof	0.69
		85	Electrical machinery equipment parts thereof; sound recorder etc	0.67
		27	Mineral fuels, oils & product of their distillation; etc	0.46
		54	Man-made filaments	0.40
		21	Miscellaneous edible preparations	0.31
		48	Paper & paperboard; art of paper pulp, paper/paperboard	0.30
		19	Preparations of cereal, flour, starch/milk; pastry cooks' products	0.29
		74	Copper and articles thereof	0.22
		03	Fish & crustacean, mollusc & other aquatic invertebrate	0.22
		1701	Cane or beet sugar and chemically pure sucrose, in solid form	6.08
		8462	Machine-tools (incl. Presses) for working metal by forging, etc	2.80
		1006	Rice	1.93
		8704	Motor vehicles for the transport of goods	1.39
		1511	Palm oil and its fractions	1.10
		1517	Margarine; edible preparations of animal or vegetable fats or oils, nes	0.95
		8471	Automatic data processing machines; magnetic readers, nes	0.87
		3402	Non-soap surface-active agents; washing preparations, nes	0.84
		4911	Other printed matter, including printed pictures and photographs	0.74
		8703	Motor cars and other motor vehicles for the transport of persons	0.72
		4011	New pneumatic tyres, of rubber	0.64
		8456	Machine-tools for working material by laser/light/photon beam, etc	0.59
		3923	Articles for the of goods, of plastics; stoppers, etc, of plastics	0.58
		7210	Rolled iron or non-alloy steel, >=600mm wide, clad, plated or coated	0.49
		2202	Waters (incl. Mineral and aerated), with added sugar(incl. sweetened)	0.48
		3602	Prepared explosives, (excl. propellant powders)	0.43
		5402	Synthetic filament yarn, (incl. synthetic monofilament)	0.40
		3603	Safety fuses; detonating fuses; caps; igniters; electric detonators	0.38
		2710	Petroleum oils, etc, (excl. crude); preparations thereof, nes	0.34
		2208	Undenatured ethyl alcohol of an alcoholic strength <80%; spirits, etc	0.29
	Tanzania			
		87	Vehicles other than railway/tramway roll-stock, parts & accessories	5.17
		90	Optical photography, cinematography, measuring, checking, precision, etc instruments and apparatus; parts and accessories thereof	2.59
		84	Nuclear reactors, boilers, machinery & mechanical appliance; parts	1.99
		30	Pharmaceutical products	1.07

TABLE 8A: INTRA-EAC RE-EXPORTS OF THE MAJOR TWENTY PRODUCTS, 2014 (US\$, MILLION)

Partner states	Country of destination	Hs Level	Description of Goods	values
	Tanzania	2 digits		
		85	Electrical machinery & equipment parts thereof; sound recorder, etc	0.79
		95	Toys, games & sports requisites; parts & access thereof	0.30
		22	Beverages, spirits and vinegar	0.19
		34	Soap, organic surface-active agents, washing preparations, etc	0.16
		82	Tool, implement, cutlery, spoon & fork, of base metal, etc	0.14
		15	Animal/vegetable fats & oils & their cleavage products,etc	0.14
		55	Man-made staple fibres	0.13
		94	Furniture; bedding, mattress, mattress support, cushion, etc	0.10
		48	Paper & paperboard; art of paper pulp, paper/paperboard	0.10
		73	Articles of iron or steel	0.08
		63	Other made up textile articles; sets; worn clothing, etc	0.07
		21	Miscellaneous edible preparations	0.06
		27	Mineral fuels, oils & product of their distillation, etc	0.05
		33	Essential oils & resinoids; perfumery, cosmetic/toilet preparations	0.05
		72	Iron and steel	0.04
		24	Tobacco and manufactured tobacco substitutes	0.04
		9015	Surveying, hydrographic, oceanographic Instruments/appliances, nes	2.58
		8703	Motor cars and other motor vehicles for the transport of persons	2.31
		3003	Medicaments with >=2 constituents mixed together, not for retail sale	0.98
		8704	Motor vehicles for the transport of goods	0.97
		8702	Public-transport type passenger motor vehicles	0.72
		8705	Special purpose motor vehicles (eg crane, fire-fighting, etc, vehicles)	0.66
		8431	Parts suitable for use with the machinery of 84.25 to 84.30	0.66
		8517	Electrical apparatus for line telephony or line telegraphy	0.37
		8716	Trailers and semi-trailers; other vehicles, not mechanically propelled	0.35
		9505	Festive, carnival or other entertainment articles	0.30
		8429	Self-propelled bulldozers, angle dozers, graders, levellers, etc	0.29
		8474	Machinery for sorting, agglomerating earth, stone, ores, etc	0.26
		8479	Machines and mechanical appliances, having individual functions, nes	0.19
		8504	Electrical transformers, static converters and inductors	0.16
		3403	Lubricating preparations, etc (excl. those of >=70% petroleum oil)	0.15
		8471	Automatic data processing machines; magnetic readers., nes	0.14
		8427	Fork-lift trucks; works trucks fitted with lifting/handling equipment	0.14
		1516	Animal or vegetable fats and oils and fractions, hydrogenated, etc	0.14
		8701	Tractors (excl. tractors of 87.09)	0.13
		2202	Waters (incl. mineral and aerated), with added sugar (incl. sweetened)	0.13
Rwanda	Kenya	2 digits	, , , , , , , , , , , , , , , , , , , ,	
		27	Mineral fuels, mineral oils and products of their distillation; bituminous substances; mineral waxes	12.54
		84	Nuclear reactors, boilers, machinery and mechanical appliances; parts thereof	0.65
		94	Furniture; bedding, mattresses, mattress supports, cushions and similar stuffed furnishings; lamps and lighting fittings, not elsewhere specified or included; illuminated signs, illuminated name-plates and the like	0.55
		87	Vehicles other than railway or tramway rolling-stock, and parts and accessories thereof	0.47
		90	Optical, photographic, cinematographic, measuring, checking, precision, medical or surgical instruments and apparatus; parts and accessories thereof	0.35
		85	Electrical machinery and equipment and parts thereof; sound recorders and reproducers, television image and sound recorders and reproducers, and parts and accessories of such articles	0.06

TABLE 8A: INTRA-EAC RE-EXPORTS OF THE MAJOR TWENTY PRODUCTS, 2014 (US\$, MILLION)

Partner states	Country of destination	Hs Level	Description of Goods	values
Rwanda	Kenya	2 digits		
		63	Other made up textile articles; sets; worn clothing and worn textile articles; rags	0.04
		48	Paper and paperboard; articles of paper pulp, of paper or of paperboard	0.02
		05	Products of animal origin, not elsewhere specified or included	0.01
		92	Musical instruments; parts and accessories of such articles	0.01
		55	Man-made staple fibres	0.00
		73	Articles of iron or steel	0.00
		82	Tools, implements, cutlery, spoons and forks, of base metal; parts thereof of base metal	0.00
		83	Miscellaneous articles of base metal	0.00
		56	Wadding, felt and nonwovens; special yarns; twine, cordage, ropes and cables and articles thereof	0.00
		76	Aluminium and articles thereof	0.00
		39	Plastics and articles thereof	0.00
		10	Cereals	
		11	Products of the milling industry; malt; starches; inulin; wheat gluten	
		15	Animal or vegetable fats and oils and their cleavage products; prepared edible fats; animal or vegetable waxes	
		4 digits		
		2710	Petroleum oils and oils obtained from bituminous minerals, other than crude; preparation	12.54
		8429	Self-propelled bulldozers, angle dozers, graders, levellers, scrapers, mechanical shovels	0.55
		9026	Instruments and apparatus for measuring or checking the flow, level, pressure or other	0.35
		8705	Special purpose motor vehicles, other than those principally designed for the transport of persons	0.30
		9406	Prefabricated buildings.	0.28
		9403	Other furniture and parts thereof.	0.26
		8716	Trailers and semi-trailers; other vehicles, not mechanically propelled; parts thereof.	0.09
		8479	Machines and mechanical appliances having individual functions, not specified or included	0.09
		8703	Motor cars and other motor vehicles principally designed for the transport of persons	0.07
		8517	Electrical apparatus for line telephony or line telegraphy, including line telephone set	0.05
		6301	Blankets and travelling rugs.	0.04
		4820	Registers, account books, note books, order books, receipt books, letter pads, memorandums	0.02
		8516	Electric instantaneous or storage water heaters and immersion heaters; electric space	0.01
		0501	Human hair, unworked, whether or not washed or scoured; waste of human hair.	0.01
		8415	Air conditioning machines, comprising a motor-driven fan and elements for changing the temperature	0.01
		5510	Yarn (other than sewing thread) of artificial staple fibres, not put up for retail sale.	0.00
		9405	Lamps and lighting fittings including searchlights and spotlights and parts thereof,	0.00
		7305	Other tubes and pipes (for example, welded, riveted or similarly closed)	0.00
		8536	Electrical apparatus for switching or protecting electrical circuits	0.00
		9209	Parts (for example, mechanisms for musical boxes) and accessories	0.00
	Tanzania	2 digits		
		27	Mineral fuels, mineral oils and products of their distillation; bituminous substances; mineral waxes	27.22
		15	Animal or vegetable fats and oils and their cleavage products; prepared edible fats; animal or vegetable waxes	3.54
		10	Cereals	3.20

TABLE 8A: INTRA-EAC RE-EXPORTS OF THE MAJOR TWENTY PRODUCTS, 2014 (US\$, MILLION)

Partner states	Country of destination	Hs Level	Description of Goods	values
	Tanzania	2 digits		
		21	Miscellaneous edible preparations	1.10
		17	Sugars and sugar confectionery	0.92
		11	Products of the milling industry; malt; starches; inulin; wheat gluten	0.84
		16	Preparations of meat, of fish or of crustaceans, molluscs or other aquatic invertebrates	0.75
		87	Vehicles other than railway or tramway rolling-stock, and parts and accessories thereof	0.53
		19	Preparations of cereals, flour, starch or milk; pastry cooks' products	0.46
		21	Miscellaneous edible preparations	1.10
		17	Sugars and sugar confectionery	0.92
		11	Products of the milling industry; malt; starches; inulin; wheat gluten	0.84
		16	Preparations of meat, of fish or of crustaceans, molluscs or other aquatic invertebrates	0.75
		87	Vehicles other than railway or tramway rolling-stock, and parts and accessories thereof	0.53
		19	Preparations of cereals, flour, starch or milk; pastry cooks' products	0.46
		48	Paper and paperboard; articles of paper pulp of paper or of paperboard	0.43
		04	Dairy produce; birds' eggs; natural honey; edible products of animal origin, not elsewhere specified or included	0.40
		22	Beverages, spirits and vinegar	0.23
		84	Nuclear reactors, boilers, machinery and mechanical appliances; parts thereof	0.20
		85	Electrical machinery and equipment and parts thereof; sound recorders and reproducers, television image and sound recorders and reproducers, and parts and accessories of such articles.	0.19
		34	Soap, organic surface-active agents, washing preparations, lubricating preparations, artificial waxes, prepared waxes, polishing or scouring preparations, candles and similar articles, modelling pastes,	0.18
		69	Ceramic products	0.15
		40	Rubber and articles thereof	0.10
		20	Preparations of vegetables, fruit, nuts or other parts of plants	0.09
		26	Ores, slag and ash	0.05
		28	Inorganic chemicals; organic or inorganic compounds of precious metals, of rareearth metals, of radioactive elements or of isotopes	0.03
		4 digits		
		2710	Petroleum oils and oils obtained from bituminous minerals, other than crude	27.22
		1516	Animal or vegetable fats and oils and their fractions, partly or wholly hydrogenated	3.38
		1006	Rice.	3.20
		2103	Sauces and preparations thereof; mixed condiments and mixed seasonings; mustard flour	0.93
		1701	Cane or beet sugar and chemically pure sucrose, in solid form.	0.88
		1101	Wheat or meslin flour.	0.84
		1604	Prepared or preserved fish; caviar and caviar substitutes prepared from fish eggs.	0.75
		1905	Bread, pastry, cakes, biscuits and other bakers' wares, whether or not containing cocoa;	0.46
		0402	Milk and cream, concentrated or containing added sugar or other sweetening matter.	0.40
		8703	Motor cars and other motor vehicles principally designed for the transport of person	0.37
		4823	Other paper, paperboard, cellulose wadding and webs of cellulose fibres, cut to size	0.31
		2202	Waters, including mineral waters and aerated waters, containing added sugar or	0.23

TABLE 8A: INTRA-EAC RE-EXPORTS OF THE MAJOR TWENTY PRODUCTS, 2014 (US\$, MILLION)

Partner states	Country of destination	Hs Level	Description of Goods	values
	Tanzania	4 digits		
		8437	Machines for cleaning, sorting or grading seed, grain or dried leguminous vegetables	0.20
		8506	Primary cells and primary batteries.	0.18
		2102	Yeasts (active or inactive); other single-cell micro-organisms, dead (but not including	0.17
		6911	Tableware, kitchenware, other household articles and toilet articles, of porcelain	0.15
		1518	Animal or vegetable fats and oils and their fractions, boiled, oxidised, dehydrated	0.11
		3401	Soap; organic surface-active products and preparations for use as soap	0.09
		2002	Tomatoes prepared or preserved otherwise than by vinegar or acetic acid.	0.08
		4809	Carbon paper, self-copy paper and other copying or transfer papers (including coated)	0.08
	Uganda	2 digits		
		84	Nuclear reactors, boilers, machinery and mechanical appliances; parts thereof	18.02
		87	Vehicles other than railway or tramway rollingstock, and parts and accessories thereof	2.48
		94	Furniture; bedding, mattresses, mattress supports, cushions and similar stuffed furnishings; lamps and lighting fittings, not elsewhere specified or included; illuminated signs, illuminated name-plates and the like	1.64
		27	Mineral fuels, mineral oils and products of their distillation; bituminous substances; mineral waxes	1.58
		85	Electrical machinery and equipment and parts thereof; sound recorders and reproducers, television image and sound recorders and reproducers, and parts and accessories of such articles	1.57
		73	Articles of iron or steel	1.18
		64	Footwear, gaiters and the like; parts of such articles	0.17
		63	Other made up textile articles; sets; worn clothing and worn textile articles; rags	0.10
		26	Ores, slag and ash	0.08
		33	Essential oils and resinoids; perfumery, cosmetic or toilet preparations	0.08
		15	Animal or vegetable fats and oils and their cleavage products; prepared edible fats; animal or vegetable waxes	0.04
		86	Railway or tramway locomotives, rolling-stock and parts thereof; railway or tramway track fixtures and fittings and parts thereof; mechanical (including electro-mechanical) traffic signalling equipment of all kind	0.03
		49	Printed books, newspapers, pictures and other products of the printing industry; manuscripts, typescripts and plans	0.03
		25	Salt; sulphur; earths and stone; plastering materials, lime and cement	0.03
		22	Beverages, spirits and vinegar	0.03
		10	Cereals	0.02
		17	Sugars and sugar confectionery	0.02
		96	Miscellaneous manufactured articles	0.01
		95	Toys, games and sports requisites; parts and accessories thereof	0.01
		48	Paper and paperboard; articles of paper pulpof paper or of paperboard	0.01
		4 digits		
		8430	Other moving, grading, levelling, scraping, excavating, tamping, compacting, extracting	8.37
		8431	Parts suitable for use solely or principally with the machinery of headings 84.25 to 84.	4.21
		8459	Machine-tools (including way-type unit head machines) for drilling, boring, milling, etc	3.55
		9406	Prefabricated buildings.	1.63
		2710	Petroleum oils and oils obtained from bituminous minerals, other than crude; preparation	1.58
		8502	Electric generating sets and rotary converters.	1.15

TABLE 8A: INTRA-EAC RE-EXPORTS OF THE MAJOR TWENTY PRODUCTS, 2014 (US\$, MILLION)

Partner states	Country of destination	Hs Level	Description of Goods	values
	Uganda	4 digits		
		8705	Special purpose motor vehicles, other than those principally designed for the transport of persons	1.12
		8426	Ships' derricks; cranes, including cable cranes; mobile lifting frames, straddle carrier	1.11
		8703	Motor cars and other motor vehicles principally designed for the transport of persons	1.08
		7304	Tubes, pipes and hollow profiles, seamless, of iron (other than cast iron) or steel.	0.55
		8414	Air or vacuum pumps, air or other gas compressors and fans; ventilating or recycling hoods with a fan	0.36
		7310	Tanks, casks, drums, cans, boxes and similar containers, for any material	0.31
		7309	Reservoirs, tanks, vats and similar containers for any material (other than compressed)	0.26
		8525	Transmission apparatus for radio-telephony, radio-telegraphy, radio-broadcasting or telegraphy	0.23
		8424	Mechanical appliances (whether or not hand-operated) for projecting, dispersing or spraying	0.20
		6402	Other footwear with outer soles and uppers of rubber or plastics.	0.17
		8538	Parts suitable for use solely or principally with the apparatus of heading 85.35, 85.36	0.17
		8704	Motor vehicles for the transport of goods.	0.15
		6305	Sacks and bags, of a kind used for the packing of goods.	0.09
		2611	Tungsten ores and concentrates.	0.08
	Burundi	2 digits		
		87	Vehicles other than railway or tramway rollingstock, and parts and accessories thereof	6.46
		84	Nuclear reactors, boilers, machinery and mechanical appliances; parts thereof	0.35
		27	Mineral fuels, mineral oils and products of their distillation; bituminous substances; mineral waxes	0.15
		21	Miscellaneous edible preparations	0.08
		85	Electrical machinery and equipment and parts thereof; sound recorders and reproducers, television image and sound recorders and reproducers, and parts and accessories of such articles	0.08
		34	Soap, organic surface-active agents, washing preparations, lubricating preparations, artificial waxes, prepared waxes, polishing or scouring preparations, candles and similar articles, modelling pastes,	0.07
		11	Products of the milling industry; malt; starches; inulin; wheat gluten	0.07
		73	Articles of iron or steel	0.03
		94	Furniture; bedding, mattresses, mattress supports, cushions and similar stuffed furnishings; lamps and lighting fittings, not elsewhere specified or included; illuminated signs, illuminated name-plates and the like	0.01
		49	Printed books, newspapers, pictures and other products of the printing industry; manuscripts, typescripts and plans	0.01
		39	Plastics and articles thereof	0.01
		48	Paper and paperboard; articles of paper pulp, of paper or of paperboard	0.00
		30	Pharmaceutical products	0.00
		82	Tools, implements, cutlery, spoons and forks, of base metal; parts thereof of base metal	0.00
		64	Footwear, gaiters and the like; parts of such articles	0.00
		59	Impregnated, coated, covered or laminated textile fabrics; textile articles of a kind suitable for industrial use	0.00
		1905	Bread, pastry, cakes, biscuits and other bakers' wares, whether or not containing cocoa;	0.46
		0402	Milk and cream, concentrated or containing added sugar or other sweetening matter.	0.40
		8703	Motor cars and other motor vehicles principally designed for the transport of person	0.37
		4823	Other paper, paperboard, cellulose wadding and webs of cellulose fibres, cut to size	0.31

TABLE 8A: INTRA-EAC RE-EXPORTS OF THE MAJOR TWENTY PRODUCTS, 2014 (US\$, MILLION)

Partner states	Country of destination	Hs Level	Description of Goods	values
	Burundi	2 digits		
		92	Musical instruments; parts and accessories of such articles	0.00
		95	Toys, games and sports requisites; parts and accessories thereof	0.00
		63	Other made up textile articles; sets; worn clothing and worn textile articles; rags	0.00
		61	Articles of apparel and clothing accessories, knitted or crocheted	0.00
		4 digits		
		8703	Motor cars and other motor vehicles principally designed for the transport of persons	5.13
		8702	Motor vehicles for the transport of ten or more persons, including the driver.	0.82
		8704	Motor vehicles for the transport of goods.	0.49
		8415	Air conditioning machines, comprising a motor-driven fan and elements for changing the temperature	0.17
		2710	Petroleum oils and oils obtained from bituminous minerals, other than crude; preparations	0.14
		8479	Machines and mechanical appliances having individual functions, not specified or included	0.12
		2103	Sauces and preparations thereof; mixed condiments and mixed seasonings; mustard flour	0.08
		3401	Soap; organic surface-active products and preparations for use as soap	0.07
		1101	Wheat or meslin flour.	0.07
		8528	Reception apparatus for television, whether or not incorporating radio-broadcast receivers	0.07
		7314	Cloth (including endless bands), grill, netting and fencing, of iron or steel wire	0.03
		8429	Self-propelled bulldozers, angle dozers, graders, levellers, scrapers, mechanical shovels	0.03
		8711	Motorcycles (including mopeds) and cycles fitted with an auxiliary motor	0.02
		8418	Refrigerators, freezers and other refrigerating or freezing equipment, electric or other	0.02
		9403	Other furniture and parts thereof.	0.01
		8450	Household or laundry-type washing machines, including machines which both wash and dry.	0.01
		2711	Petroleum gases and other gaseous hydrocarbons.	0.01
		4907	Unused postage, revenue or similar stamps of current or new issue	0.01
		3926	Other articles of plastics and articles of other materials of headings 39.01 to 39.14.	0.01
		8516	Electric instantaneous or storage water heaters and immersion heaters; electric space	0.01
urundi	Kenya	2 digits		
		63	Other made up textile articles; sets; worn clothing, etc	0.09
		70	Glass and glassware	0.04
		39	Plastics and articles thereof	0.04
		85	Electrical machinery & equipment parts thereof, sound recorder, etc	0.03
		42	Articles of leather; saddlery/harness; travel goods, etc	0.01
		76	Aluminium and articles thereof	0.01
		94	Furniture; bedding, mattress, mattress support, cushion, etc	0.00
		44	Wood and articles of wood; wood charcoal	0.00
		61	Art of apparel & clothing access, knitted or crocheted	0.00
		87	Vehicles other than railway/tramway rolling-stock, parts & accessories	0.00
		4 digits		
		6306	Tarpaulins, awnings and sun blinds; tents; sails for boats, sailboards or landcraft; camp:	0.09
		7010	Carboys, bottles, flasks, jars, pots, phials, ampoules and other containers, of glass, :	0.04

TABLE 8A: INTRA-EAC RE-EXPORTS OF THE MAJOR TWENTY PRODUCTS, 2014 (US\$, MILLION)

Partner states	Country of destination	Hs Level	Description of Goods	values
Burundi	Kenya	4 digits		
		3923	Articles for the conveyance or packing of goods, of plastics; stoppers, lids, caps	0.04
		8529	Parts suitable for use solely or principally with the apparatus of headings 85.25 to 85:	0.03
		4202	Trunks, suit-cases, vanity-cases, executive-cases, brief-cases, school satchels:	0.01
		7616	Other articles of aluminium:	0.01
		9405	Lamps and lighting fittings including searchlights and spotlights and parts thereof, :	0.00
		4418	Builders' joinery and carpentry of wood, including cellular wood panels, assembled :	0.00
		3924	Tableware, kitchenware, other household articles and toilet articles, of plastics:	0.00
		8539	Electric filament or discharge lamps, including sealed beam lamp units and ultra-violet:	0.00
		8544	Insulated (including enamelled or anodised) wire, cable (including co-axial cable)	0.00
		6117	Other made up clothing accessories, knitted or crocheted; knitted or crocheted parts of:	0.00
		7610	Aluminium structures (excluding prefabricated buildings of heading 94.06) and parts of :	0.00
		8716	Trailers and semi-trailers; other vehicles, not mechanically propelled; parts thereof:	0.00
		8536	Electrical apparatus for switching or protecting electrical circuits:	0.00
	Rwanda	2 digits		
		70	Glass and glassware.	0.81
		87	Vehicles other than railway or tramway rolling-stock, and parts and accessories thereof.	0.75
		84	Nuclear reactors, boilers, machinery and mechanical appliances; parts thereof.	0.25
		39	Plastics and articles thereof.	0.24
		72	Iron and steel.	0.18
		73	Articles of iron or steel.	0.05
		68	Articles of stone, plaster, cement, asbestos, mica or similar materials.	0.05
		85	Electrical machinery and equipment and parts thereof; sound recorders and reproducers, television image and sound recorders and reproducers, and parts and accessories of such articles.	0.04
		82	Tools, implements, cutlery, spoons and forks, of base metal; parts thereof of base metal.	0.03
		19	Preparations of cereals, flour, starch or milk; pastry cooks' products.	0.02
		94	Furniture; bedding, mattresses, mattress supports, cushions and similar stuffed furnishings; lamps and lighting fittings, not elsewhere specified or included; illuminated signs, illuminated name-plates and the like; prefabricated buildings.	0.01
		76	Aluminium and articles thereof.	0.00
		74	Copper and articles thereof.	0.00
		83	Miscellaneous articles of base metal.	0.00
		17	Sugars and sugar confectionery.	0.00
		22	Beverages, spirits and vinegar.	0.00
		15	Animal or vegetable fats and oils and their cleavage products; prepared edible fats; animal or vegetable waxes.	0.00
		4 digits		
		7010	Carboys, bottles, flasks Ampoules, etc; stoppers, lids of glass	0.81
		8703	Motor cars and other motor vehicles for the transport of persons	0.46
		3923	Articles for conveyance or packing of goods, of plastics	0.22
		7204	Ferrous waste and scrap; remelting scrap ingots of iron or steel	0.18
		8431	Parts suitable for use with the machinery of 84.25 to 84.30	0.17
		8704	Motor vehicles for the transport of goods	0.15
		8702	Public-transport type passenger motor vehicles	0.13
		7311	Containers for compressed or liquefied gas, of iron or steel	0.05
		8479	Machines and mechanical appliances, having individual functions, nes	0.04
		8502	Electric generating sets and rotary converters	0.03

TABLE 8A: INTRA-EAC RE-EXPORTS OF THE MAJOR TWENTY PRODUCTS, 2014 (US\$, MILLION)

Partner states	Country of destination	Hs Level	Description of Goods	value
	Rwanda	2 digits		
		8207	Interchangeable tools for hand or machine-tools	0.03
		8429	Self-propelled bulldozers, angle dozers, graders, levellers, etc	0.03
		6807	Articles of asphalt or of similar material	0.03
		6809	Articles of plaster or of compositions based on plaster	0.02
		3925	Builders' ware of plastics, nes	0.02
		1905	Bread, pastry, cakes, etc; communion wafers, rice paper, etc	0.02
		8463	Other machine-tools for working metal, sintered metal carbides	0.01
		8709	Works trucks, self-propelled, not fitted with lifting equipment	0.01
		8501	Electric motors and generators (excl. generating sets)	0.01
	Tanzania	2 digits		
		87	Vehicles other than railway or tramway rolling-stock, and parts and accessories thereof.	2.21
		84	Nuclear reactors, boilers, machinery and mechanical appliances; parts thereof.	1.07
		27	Mineral fuels, mineral oils and products of their distillation; bituminous substances; mineral waxes.	0.44
		72	Iron and steel.	0.38
		53	Other vegetable textile fibres; paper yarn and woven fabrics of paper yarn.	0.08
		70	Glass and glassware.	0.04
		81	Other base metals; cermets; articles thereof.	0.01
		40	Rubber and articles thereof.	0.01
		74	Copper and articles thereof.	0.01
		85	Electrical machinery and equipment and parts thereof; sound recorders and reproducers, television image and sound recorders and reproducers, and parts and accessories of such articles.	0.01
		64	Footwear, gaiters and the like; parts of such articles.	0.00
		25	Salt; sulphur; earths and stone; plastering materials, lime and cement.	0.00
		83	Miscellaneous articles of base metal.	0.00
		33	Essential oils and resinoids; perfumery, cosmetic or toilet preparations.	0.00
		73	Articles of iron or steel.	0.00
		96	Miscellaneous manufactured articles.	0.00
		4 digits		
		8704	Motor vehicles for the transport of goods	1.80
		8429	Self-propelled bulldozers, angle dozers, graders, levellers, etc	0.99
		2710	Petroleum oils and oils obtained from bituminous minerals, other than crude	0.44
		7204	Ferrous waste and scrap; remelting scrap ingots of iron or steel	0.38
		8708	Parts and accessories of the motor vehicles of 87.01 to 87.05	0.22
		8705	Special purpose motor vehicles (eg crane, fire-fighting, etc, vehicles)	0.12
		5303	Jute, etc (excl. flax), not spun; tow and waste of these fibres	0.08
		8703	Motor cars and other motor vehicles for the transport of persons	0.07
		8430	Earth moving Machinery, nes; pile-drivers/extractors; snow-ploughs	0.05
		7010	Carboys, bottles, flasks Ampoules, etc; stoppers, lids, of glass	0.04
		8479	Machines and mechanical appliances, having individual functions, nes	0.01
		8459	Machine-tools for drilling, boring, milling. by removing metal	0.01
		4011	New pneumatic tyres, of rubber	0.01
		8432	Machinery for soil preparation/cultivation; lawn/sports-ground rollers	0.01
		8113	Cements and articles thereof including waste and scrap	0.01
		7404	Copper waste and scrap	0.01

TABLE 8A: INTRA-EAC RE-EXPORTS OF THE MAJOR TWENTY PRODUCTS, 2014 (US\$, MILLION)

Partner states	Country of destination	Hs Level	Description of Goods	value
	Tanzania	4 digits		
		8517	Electrical apparatus for line telephony or line telegraphy	0.01
		8112	Beryllium, chromium, germanium, vanadium and articles thereof	0.00
		8467	Tools for working in the hand, pneumatic or with non-electric motors	0.00
	Uganda	2 digits		
		72	Iron and steel.	0.49
		70	Glass and glassware.	0.20
		84	Nuclear reactors, boilers, machinery and mechanical appliances; parts thereof.	0.18
		39	Plastics and articles thereof.	0.17
		87	Vehicles other than railway or tramway rolling-stock, and parts and accessories thereof.	0.12
		85	Electrical machinery and equipment and parts thereof; sound recorders and reproducers, television image and sound recorders and reproducers, and parts and accessories of such articles.	0.05
		92	Musical instruments; parts and accessories of such articles.	0.03
		33	Essential oils and resinoids; perfumery, cosmetic or toilet preparations.	0.03
		44	Wood and articles of wood; wood charcoal.	0.01
		48	Paper and paperboard; articles of paper pulp, of paper or of paperboard.	0.01
		73	Articles of iron or steel.	0.01
		82	Tools, implements, cutlery, spoons and forks, of base metal; parts thereof of base metal.	0.00
		63	Other made up textile articles; sets; worn clothing and worn textile articles; rags.	0.00
		25	Salt; sulphur; earths and stone; plastering materials, lime and cement.	0.00
		29	Organic chemicals.	0.00
		95	Toys, games and sports requisites; parts and accessories thereof.	0.00
		28	Inorganic chemicals; organic or inorganic compounds of precious metals, of rareearth metals, of radioactive elements or of isotopes.	0.00
		4 digits		
		7204	Ferrous waste and scrap; remelting scrap ingots of iron or steel	0.49
		7010	Carboys, bottles, flasks ampoules, etc; stoppers, lids, of glass	0.20
		3923	Articles for conveyance or packing of goods, of plastics	0.17
		8478	Machinery for preparing or making up tobacco, nes	0.15
		8711	Motorcycles (incl. mopeds) and cycles fitted with an auxiliary motor	0.12
		8502	Electric generating sets and rotary converters	0.05
		9207	Musical instruments with electrically produced or amplified sound	0.03
		3304	Beauty, make-up, skin-care (incl. suntan), manicure preparations	0.03
		8414	Air/vacuum pumps, air/gas compressors and fans; hoods with a fan	0.01
		4410	Particle board and similar board of wood or other ligneous materials	0.01
		4823	Other paper, cut to size or shape; articles of paper, etc, nes	0.01
		8477	Machinery for working rubber/plastics or making products thereof, nes	0.01
		7311	Containers for compressed or liquefied gas, of iron or steel	0.01
		8438	Machinery, nes, for the industrial preparation of food or drink	0.01
		8501	Electric motors and generators (excl. generating sets)	0.00
		7210	Rolled iron or non-alloy steel, >=600mm wide, clad, plated or coated	0.00
		8479	Machines and mechanical appliances, having individual functions, nes	0.00
		8413	Pumps for liquids; liquid elevators	0.00
		6304	Other furnishing articles, nes (excl. of 94.04)	0.00
		2505	Natural sands of all kinds, (excl. metal-bearing sands of Chapter 26)	0.00

TABLE 8A: INTRA-EAC RE-EXPORTS OF THE MAJOR TWENTY PRODUCTS, 2014 (US\$, MILLION)

Partner states	Country of destination	Hs Level	Description of Goods	values
Tanzania	Kenya	2 digits		
		89	Ships, boats and floating structures	80.90
		27	Mineral fuels, oils & product of their distillation, etc	43.56
		84	Nuclear reactors, boilers, machinery & mechanical appliance; parts	18.84
		87	Vehicles other than railway/tramway roll-stock, parts & accessories	7.49
		82	Tool, implement, cutlery, spoon & fork, of base metal etc	5.11
		31	Fertilisers	5.11
		10	Cereals	5.10
		72	Iron and steel	2.10
		85	Electrical machinery & equipment parts thereof; sound recorder, etc	1.87
		73	Articles of iron and steel	1.25
		36	Explosives; pyrotechnic products; matches; pyro alloy; etc	0.95
		63	Other made up textile articles; sets; worn clothing, etc	0.80
		39	Plastics and articles thereof	0.76
		76	Aluminium and articles thereof	0.72
		90	Optical, photography, cinematography, measuring, checking, precision, etc instruments and apparatus; parts and accessories thereof	0.61
		94	Furniture; bedding, mattress, mattress support, cushion, etc	0.47
		70	Glass and glassware	0.47
		24	Tobacco and manufactured tobacco substitutes	0.40
		25	Salt; sulphur; earth & stone; plastering material; lime & cement	0.24
		30	Pharmaceutical products	0.18
		4 digits		
		8905	Light-vessels, fire-floats, etc; floating docks, platforms for drilling	80.90
		2711	Petroleum gases and other gaseous hydrocarbons	34.88
		8429	Self-propelled bulldozers, angle dozers, graders, levellers, etc	3.10
		8704	Motor vehicles for the transport of goods	1.87
		8474	Machinery for sorting, agglomerating Earth, stone, ores, etc	0.81
		8431	Parts suitable for use with the machinery of 84.25 to 84.30	0.54
		8504	Electrical transformers, static converters and inductors	0.49
		7010	Carboys, bottles, flasks Ampoules, etc; stoppers, lids, of glass	0.46
		8703	Motor cars and other motor vehicles for the transport of persons	0.44
		8705	Special purpose motor vehicles (eg crane, fire-fighting, etc, vehicles)	0.43
		8427	Fork-lift trucks; works trucks fitted with lifting/handling equipment	0.37
		8430	Earth moving Machinery, nes; pile-drivers/extractors; snow-ploughs	0.35
		8465	Machine-tools for working wood, cork, bone, hard rubber, etc	0.34
		8502	Electric generating sets and rotary converters	0.31
		8479	Machines and mechanical appliances, having individual functions, nes	0.24
		8514	Industrial or laboratory electric furnaces and ovens, etc	0.23
		2710	Petroleum oils and oils obtained from bituminous minerals, other than crude	0.21
		2402	Cigars, cigarillos, cigarettes, etc, of tobacco or tobacco substitutes	0.21
		3902	Polymers of propylene or of other olefins, in primary forms	0.19
		8414	Air/vacuum pumps, air/gas compressors and fans; hoods with a fan	0.18
	Uganda	2 digits		
		27	Mineral fuels, oils & product of their distillation, etc	5.53
		10	Cereals	5.09
		87	Vehicles other than railway/tramway roll-stock, parts & accessories	3.23
		84	Nuclear reactors, boilers, machinery & mechanical appliance; parts	3.04

TABLE 8A: INTRA-EAC RE-EXPORTS OF THE MAJOR TWENTY PRODUCTS, 2014 (US\$, MILLION)

Partner states	Country of destination	Hs Level	Description of Goods	values
	Uganda	2 digits		
		85	Electrical machinery equipment parts thereof; sound recorder, etc	0.40
		82	Tool, implement, cutlery, spoon & fork, of base metal, etc	0.31
		90	Optical, photography, cinematography, measuring, checking, precision, etc instruments and apparatus; parts and accessories thereof	0.27
		63	Other made up textile articles; sets; worn clothing, etc	0.21
		39	Plastics and articles thereof	0.20
		24	Tobacco and manufactured tobacco substitutes	0.19
		73	Articles of iron and steel	0.17
		36	Explosives; pyrotechnic products; matches; pyro alloy,etc	0.17
		38	Miscellaneous chemical products	0.11
		79	Zinc and articles thereof	0.09
		28	Inorganic chemicals; compounds of precious metals, radioactive elements, etc, etc	0.07
		25	Salt; sulphur; earth & stone; plastering material; lime & cement	0.05
		29	Organic chemicals	0.04
		31	Fertilisers	0.04
		34	Soap, organic surface-active agents, washing preparations, etc	0.02
		72	Iron and steel	0.02
		4 digits		
		1001	Wheat and meslin	5.09
		2711	Petroleum gases and other gaseous hydrocarbons	4.89
		8704	Motor vehicles for the transport of goods	2.23
		8429	Self-propelled bulldozers, angle dozers, graders, levellers, etc	0.75
		8431	Parts suitable for use with the machinery of 84.25 to 84.30	0.58
		8430	Earth moving machinery, nes; pile-drivers/extractors; snow-ploughs	0.53
		8703	Motor cars and other motor vehicles for the transport of persons	0.45
		8473	Parts and accessories suitable for machines of 84.69 to 84.72	0.39
		2710	Petroleum oils and oils obtained from bituminous minerals, other than crude	0.38
		8459	Machine-tools for drilling, boring, milling. by removing metal	0.27
		9015	Surveying, hydrographic, oceanographic Instruments/appliances, nes	0.26
		2713	Petroleum coke, bitumen and other residues of petroleum oils	0.26
		8215	Spoons, forks, ladles, skimmers, cake-servers or tableware	0.25
		6301	Blankets and travelling rugs	0.20
		2402	Cigars, cigarillos, cigarettes, etc, of tobacco or tobacco substitutes	0.19
		8479	Machines and mechanical appliances, having individual functions, nes	0.18
		3606	Ferro-cerium, pyrophoric alloys; articles of combustible materials	0.17
		3907	Polyethers and epoxide resins; polyesters, in primary forms	0.17
		8702	Public-transport type passenger motor vehicles	0.17
		8451	Machinery, nes, for washing, cleaning, wringing, drying, ironing, etc	0.16
	Burundi	2 digits		
		84	Nuclear reactors, boilers, machinery & mechanical appliance; parts	8.70
		82	Tool, implement, cutlery, spoon & fork, of base metal, etc	4.62
		31	Fertilisers	1.97
		27	Mineral fuels, oils & product of their distillation, etc	1.32
		87	Vehicles other than railway/tramway roll-stock, parts & accessories	0.93
		72	Iron and steel	0.41
		73	Articles of iron and steel	0.14
		36	Explosives; pyrotechnic products; matches; pyro alloy,etc	0.08

TABLE 8A: INTRA-EAC RE-EXPORTS OF THE MAJOR TWENTY PRODUCTS, 2014 (US\$, MILLION)

Partner states	Country of destination	Hs Level	Description of Goods	values
	Burundi	2 digits		
		85	Electrical machinery equipment parts thereof; sound recorder, etc	0.07
		60	Knitted or crocheted fabrics	0.05
		39	Plastics and articles thereof	0.05
		22	Beverages, spirits and vinegar	0.04
		83	Miscellaneous articles of base metal	0.03
		25	Salt; sulphur; earth & stone; plastering material; lime & cement	0.02
		10	Cereals	0.01
		96	Miscellaneous manufactured articles	0.00
		86	Railway/tramway locomotives, rolling-stock & parts thereof,etc	0.00
		90	Optical, photography, cinematography, measuring, checking, precision, etc instruments and apparatus; parts and accessories thereof	0.00
		94	Furniture; bedding, mattress, mattress support, cushion, etc	0.00
		40	Rubber and articles thereof	0.00
		4 digits		
		8432	Machinery for soil preparation/cultivation; lawn/sports-ground rollers	8.01
		8203	Files, rasps, pliers, pincers, tweezers, metal cutting shears, etc	4.61
		3105	Mineral or chemical fertilizers, nes; other fertilisers; goods =<10kg	1.76
		2710	Petroleum oils and oils obtained from bituminous minerals, other than crude	1.03
		8714	Parts and accessories of vehicles of 87.11 to 87.13	0.61
		7213	Iron/steel bars and rods, hot-rolled, in irregularly wound coils	0.41
		8429	Self-propelled bulldozers, angle dozers, graders, levellers, etc	0.33
		2711	Petroleum gases and other gaseous hydrocarbons	0.29
		8430	Earth moving Machinery, nes; pile-drivers/extractors; snow-ploughs	0.20
		3102	Mineral or chemical fertilizers, nitrogenous	0.19
		8705	Special purpose motor vehicles (eg crane, fire-fighting, etc, vehicles)	0.14
		8704	Motor vehicles for the transport of goods	0.13
		8476	Automatic goods-vending machines (incl. money-changing machines)	0.12
		7315	Chain and parts thereof, or iron or steel	0.10
		3602	Prepared explosives	0.08
		8502	Electric generating sets and rotary converters	0.05
		6005	Warp knit fabrics (including those made on galloon knitting machines)	0.05
		3920	Other plates, of plastics, not reinforced, etc	0.04
		2203	Beer made from malt	0.04
		7326	Other articles of iron or steel	0.04
	Rwanda	2 digits		
		40	Rubber and articles thereof	0.09
		84	Nuclear reactors, boilers, machinery & mechanical appliance; parts	0.90
		22	Beverages, spirits and vinegar	0.08
		73	Articles of iron and steel	0.74
		36	Explosives; pyrotechnic products; matches; pyro alloy,etc	0.71
		44	Wood and articles of wood; wood charcoal	0.01
		28	Inorganic chemicals; compounds of precious metals, radioactive elements, etc	0.06
		63	Other made up textile articles; sets; worn clothing, etc	0.58
		76	Aluminium and articles thereof	0.55
		62	Art of apparel & clothing access, not knitted/crocheted	0.00
		94	Furniture; bedding, mattress, mattress support, cushion, etc	0.44

TABLE 8A: INTRA-EAC RE-EXPORTS OF THE MAJOR TWENTY PRODUCTS, 2014 (US\$, MILLION)

Partner states	Country of destination	Hs Level	Description of Goods	values
	Rwanda	2 digits		
		48	Paper & paperboard; art of paper pulp, paper/paperboard	0.00
		82	Tool, implement, cutlery, spoon & fork, of base metal, etc	0.03
		70	Glass and glassware	0.00
		31	Fertilisers	3.09
		90	Optical, photography, cinematography, measuring, checking, precision, etc instruments and apparatus; parts and accessories thereof	0.03
		87	Vehicles other than railway/tramway roll-stock, parts & accessories	0.25
		59	Impregnated, coated, cover/laminated textile fabric,etc	0.02
		29	Organic chemicals	0.00
		96	Miscellaneous manufactured articles	0.00
		4 digits		
		3105	Mineral or chemical fertilizers, nes; other fertilizers; goods =<10kg	3.09
		7222	Other bars and rods of stainless steel; angles, shapes and sections	1.10
		2711	Petroleum gases and other gaseous hydrocarbons	1.03
		3602	Prepared explosives	0.67
		8429	Self-propelled bulldozers, angle dozers, graders, levellers, etc	0.55
		7308	Iron/steel structures and parts thereof; plates, rods thereof	0.51
		2714	Bitumen and asphalt, natural; bituminous or oil shale; asphaltites	0.43
		7213	Iron/steel bars and rods, hot-rolled, in irregularly wound coils	0.41
		7609	Aluminium tube or pipe fittings	0.32
		6301	Blankets and travelling rugs	0.24
		6304	Other furnishing articles, nes (excl. of 94.04)	0.23
		8705	Special purpose motor vehicles (eg crane, fire-fighting, etc, vehicles)	0.23
		9404	Mattress supports; articles of bedding, sprung, stuffed, etc	0.23
		7323	Table, kitchen or household articles and parts thereof of iron or steel	0.23
		7615	Table, kitchen, household and sanitary articles of aluminium	0.22
		9406	Prefabricated buildings	0.21
		2713	Petroleum coke, bitumen and other residues of petroleum oils	0.17
		2523	Portland cement, aluminous cement, persulphate cement, etc	0.16
		8430	Earth moving Machinery, nes; pile-drivers/extractors; snow-ploughs	0.13
		6907	Unglazed ceramic flags, paving, hearth or wall tiles; mosaic cubes, etc	0.11
Kenya	Uganda	2 digits		
	_	27	Mineral fuels, mineral oils and products of their distillation	46.36
		84	Nuclear reactors, boilers, machinery and mechanical appliances	15.41
		87	Vehicles other than railway or tramway rolling-stock	12.55
		10	Cereals.	10.44
		90	Optical, photographic, cinematographic, measuring instruments and apparatus	7.42
		30	Pharmaceutical products.	7.34
		31	Fertilisers.	7.15
		19	Preparations of cereals, flour, starch or milk; pastry cook's products	4.62
		39	Plastics and articles thereof.	3.55
		38	Miscellaneous chemical products.	3.52
		15	Animal or vegetable fats and oils and their cleavage products;	3.26
		12	Oil seeds and oleaginous fruits; miscellaneous grains, seeds, fruits	2.54
		07	Edible vegetables and certain roots and tubers.	1.78
		85	Electrical machinery and equipment and parts thereof	1.56

TABLE 8A: INTRA-EAC RE-EXPORTS OF THE MAJOR TWENTY PRODUCTS, 2014 (US\$, MILLION)

Partner states	Country of destination	Hs Level	Description of Goods	values
Kenya	Uganda	2 digits		
		28	Inorganic chemicals; organic or inorganic compound	1.02
		29	Organic chemicals.	0.90
		64	Footwear, gaiters and the like; parts of such articles	0.79
		73	Articles of iron or steel.	0.78
		48	Paper and paperboard; articles of paper pulp, of paper or of paperboard	0.69
		34	Soap, organic surface-active agents, washing preparations	0.65
		4 digits		
		2710	Petroleum oils and oils obtained from bituminous minerals, other than crude; preparation	44.42
		1007	Grain sorghum	9.98
		3004	Medicaments of mixed or unmixed products, for retail sale	7.26
		8431	Parts suitable for use with the machinery of 84.25	6.32
		9018	Instruments and appliances used in medical, surgical	6.06
		1901	Malt extract; food preparations of flour, etc , nes	3.94
		8702	Public-transport type passenger motor vehicles	3.60
		8703	Motor cars and other motor vehicles for the transport of persons	3.48
		3105	Mineral or chemical fertilizers, nes; other fertiliser	3.29
		3102	Mineral or chemical fertilizers, nitrogenous	3.19
		1511	Palm oil and its fractions whether or not refined	2.97
		3808	Insecticides, rodenticides And similar products	2.83
		8701	Tractors (excl. Tractors of 87.09)	2.79
		8429	Self-propelled bulldozers, angle dozers, graders, levellers, etc	2.79
		1208	Flours and meals of oil seeds or oleaginous fruits	2.47
		3907	Polyethers and epoxide resins; polyesters	2.36
		8704	Motor vehicles for the transport of goods	1.87
		2711	Petroleum gases and other gaseous hydrocarbons	1.82
		0713	Dried leguminous vegetables, shelled	1.78
		8451	Machinery, nes, for washing, cleaning, wringing,	0.96
	Tanzania	2 digits		
		84	Nuclear reactors, boilers, machinery and mechanical appliances	25.27
		27	Mineral fuels, mineral oils and products of their distillation	22.84
		30	Pharmaceutical products.	15.96
		38	Miscellaneous chemical products.	5.78
		90	Optical, photographic, cinematographic, measuring, instruments and apparatus	4.21
		87	Vehicles other than railway or tramway rolling-stock	3.53
		85	Electrical machinery and equipment and parts thereof	2.86
		73	Articles of iron or steel.	1.55
		39	Plastics and articles thereof.	1.33
		94	Furniture; bedding, mattresses, mattress supports cushion, etc,	1.29
		31	Fertilisers.	1.27
		40	Rubber and articles thereof.	1.09
		33	Essential oils and resinoids; perfumery, cosmetic	0.97
		29	Organic chemicals.	0.91
		55	Man-made staple fibres.	0.90
		07	Edible vegetables and certain roots and tubers.	0.80
		28	Inorganic chemicals; organic or inorganic compounds	0.79

TABLE 8A: INTRA-EAC RE-EXPORTS OF THE MAJOR TWENTY PRODUCTS, 2014 (US\$, MILLION)

Partner states	Country of destination	Hs Level	Description of Goods	values
	Tanzania	2 digits		
		32	Tanning or dyeing extracts; tannins and their derivatives	0.00
		76	Aluminium and articles thereof.	0.03
		89	Ships, boats and floating structures.	0.00
		31	Fertilisers	3.09
		4 digits		
		2710	Petroleum oils and oils obtained from bituminous minerals, other than crude; preparation	22.78
		3004	Medicaments of mixed or unmixed products, for retail sale	15.92
		8431	Parts suitable for use with the machinery of 84.25	13.68
		3808	Insecticides, rodenticides and similar products	5.06
		9018	Instruments and appliances used in medical, surgical	3.40
		8429	Self-propelled bulldozers, angle dozers, graders, levellers, etc	3.36
		8419	Non-domestic heating/cooling equipment, nes	1.81
		8704	Motor vehicles for the transport of goods	1.72
		8413	Pumps for liquids; liquid elevators	1.39
		8418	Refrigerators, freezers, etc; heat pumps	1.15
		3102	Mineral or chemical fertilizers, nitrogenous	1.00
		5501	Synthetic filament tow	0.90
		4002	Synthetic rubber derived from oils, in primary forms	0.86
		0713	Dried leguminous vegetables, shelled	0.80
		7326	Other articles of iron or steel	0.70
		3306	Preparations for oral or dental hygiene (incl. denture fixative)	0.68
		9406	Prefabricated buildings	0.67
		8702	Public-transport type passenger motor vehicles	0.63
		8528	Television receivers (incl. video monitors and video monitors and video projectors)	0.60
		8443	Printing machinery; machines for uses ancillary to printing	0.60
	Rwanda	2 digits		
		27	Mineral fuels, mineral oils and products of their distillation	16.65
		30	Pharmaceutical products.	6.57
		31	Fertilisers.	4.58
		84	Nuclear reactors, boilers, machinery and mechanical appliances	0.79
		22	Beverages, spirits and vinegar.	0.73
		85	Electrical machinery and equipment and parts thereof	0.54
		48	Paper and paperboard; articles of paper pulp, of paper or of paperboard	0.44
		90	Optical, photographic, cinematographic, measuring, etc instruments and apparatus	0.41
		94	Furniture; bedding, mattresses, mattress supports, cushion, etc	0.40
		19	Preparations of cereals, flour, starch or milk; pastry cook's products	0.30
		87	Vehicles other than railway or tramway rolling-stock	0.27
		39	Plastics and articles thereof.	0.24
		73	Articles of iron or steel.	0.23
		49	Printed books, newspapers, pictures and other products	0.22
		70	Glass and glassware.	0.20
		32	Tanning or dyeing extracts; tannins and their derivatives	0.20
	İ	32		
		40	Rubber and articles thereof	() 1X
		40	Rubber and articles thereof. Inorganic chemicals; organic or inorganic compounds	0.18

TABLE 8A: INTRA-EAC RE-EXPORTS OF THE MAJOR TWENTY PRODUCTS, 2014 (US\$, MILLION)

Partner states	Country of destination	Hs Level	Description of Goods	values
	Rwanda	2 digits		
		34	Soap, organic surface-active agents, washing preparations	0.15
		4 digits		
		2710	Petroleum oils and oils obtained from bituminous minerals, other than crude; preparation	16.44
		3004	Medicaments of mixed or unmixed products, for retail sale	6.51
		3105	Mineral or chemical fertilisers, nes; other fertiliser	3.35
		3102	Mineral or chemical fertilisers, nitrogenous	1.23
		2204	Wine of fresh grapes, (incl. Fortified wines)	0.58
		9018	Instruments and appliances used in medical, surgical	0.39
		1901	Malt extract; food preparations of flour, etc , nes	0.29
		8704	Motor vehicles for the transport of goods	0.22
		4901	Printed books, brochures, leaflets and similar printed matter	0.22
		2711	Petroleum gases and other gaseous hydrocarbons	0.20
		7005	Float glass and surface ground or polished glass,	0.19
		4811	Paper, paperboard, etc, coated, in rolls or sheets	0.18
		8421	Centrifuges; filtering/purifying machinery	0.17
		8502	Electric generating sets and rotary converters	0.17
		9405	Lamps and lighting fittings, nes; illuminated signs	0.17
		4802	Uncoated paper, for writing in rolls or sheets	0.15
		2208	Undenatured ethyl alcohol of an alcoholic strength <80%; spirits, etc	0.14
		8504	Electrical transformers, static converters	0.13
		4011	New pneumatic tyres, of rubber	0.11
		1511	Palm oil and its fractions whether or not refined	0.11
	Burundi	2 digits		
		27	Mineral fuels, mineral oils and products of their distillation	8.93
		31	Fertilisers.	5.55
		21	Miscellaneous edible preparations.	0.54
		84	Nuclear reactors, boilers, machinery and mechanical appliances	0.30
		85	Electrical machinery and equipment and parts thereof	0.23
		30	Pharmaceutical products.	0.22
		87	Vehicles other than railway or tramway rolling-stock	0.19
		12	Oil seeds and oleaginous fruits; miscellaneous grains, seeds, fruits	0.15
		19	Preparations of cereals, flour, starch or milk; pastry cook's products	0.13
		07	Edible vegetables and certain roots and tubers.	0.13
		94	Furniture; bedding, mattresses, mattress supports, cushion, etc	0.12
		15	Animal or vegetable fats and oils and their cleavage products;	0.11
		38	Miscellaneous chemical products.	0.10
		17	Sugars and sugar confectionery.	0.09
		39	Plastics and articles thereof.	0.08
		90	Optical, photographic, cinematographic, measuring, instrument and apparatus	0.08
		72	Iron and steel.	0.07
		22	Beverages, spirits and vinegar.	0.06
		28	Inorganic chemicals; organic or inorganic compounds	0.06
		34	Soap, organic surface-active agents, washing preparations	0.03
		0.	1, 0, 0	

TABLE 8A: INTRA-EAC RE-EXPORTS OF THE MAJOR TWENTY PRODUCTS, 2014 (US\$, MILLION)

Partner states	Country of destination	Hs Level	Description of Goods	values
	Burundi	4 digits		
		2710	Petroleum oils and oils obtained from bituminous minerals, other than crude; preparation	8.92
		3105	Mineral or chemical fertilizers, nes; other fertilizers	4.98
		2106	Food preparations not elsewhere specified or included	0.54
		3102	Mineral or chemical fertilizers, nitrogenous	0.42
		3004	Medicaments of mixed or unmixed products, for retail sale	0.22
		8701	Tractors (excl. tractors of 87.09)	0.17
		3103	Mineral or chemical fertilizers, phosphatic	0.16
		8514	Industrial or laboratory electric furnaces and ovens	0.15
		1208	Flours and meals of oil seeds or oleaginous fruits	0.15
		1901	Malt extract; food preparations of flour, etc , nes	0.13
		0713	Dried leguminous vegetables, shelled	0.13
		9405	Lamps and lighting fittings, nes; illuminated signs	0.12
		8429	Self-propelled bulldozers, angle dozers, graders, levellers, etc	0.11
		1511	Palm oil and its fractions whether or not refined	0.11
		1701	Cane or beet sugar and chemically pure sucrose, in solid form	0.09
		8413	Pumps for liquids; liquid elevators	0.06
		3808	Insecticides, rodenticides and similar products	0.05
		2204	Wine of fresh grapes, (incl. fortified wines)	0.04
		7210	Rolled iron or non-alloy steel, >=600mm wide, clad, plated, coated	0.04
		3905	Polymers of vinyl esters; other vinyl polymers	0.03

TABLE 8B: INTRA-EAC RE-EXPORTS OF MAJOR TWENTY PRODUCTS, 2015 (US\$, MILLION)

Partner states	Country of destination	Hs Level	Description of Goods	values
Uganda	Burundi	2 digits		
		72	Iron and steel	0.97
		33	Essential oils & resinoids; perfumery, cosmetic/toilet preparations	0.69
		87	Vehicles other than railway/tramway roll-stock, parts & accessories	0.44
		15	Animal/vegetable fats & oils & their cleavage products, etc	0.33
		19	Preparations of cereal, flour, starch/milk; pastry cooks' products	0.32
		40	Rubber and articles thereof	0.23
		39	Plastics and articles thereof	0.23
		73	Articles of iron or steel	0.23
		63	Other made up textile articles; sets; worn clothing. etc	0.21
		85	Electrical machinery equipment parts thereof; sound recorder, etc	0.20
		84	Nuclear reactors, boilers, machinery & mechanical appliance; parts	0.19
		20	Preparations of vegetable, fruit, nuts or other parts of plants	0.18
		36	Explosives; pyrotechnic products; matches; pyrop alloy,etc	0.15
		22	Beverages, spirits and vinegar	0.13
		96	Miscellaneous manufactured articles	0.12
		48	Paper & paperboard; art of paper pulp, paper/paperboard	0.12
		28	Inorganic chemicals; compounds of precious metals, radioactive elements, etc	0.10

TABLE 8B: INTRA-EAC RE-EXPORTS OF MAJOR TWENTY PRODUCTS, 2015 (US\$, MILLION)

Partner states	Country of destination	Hs Level	Description of Goods	values
Uganda	Burundi	2 digits		
		32	Tanning/dyeing extract; tannins & derivatives; pigments, etc	0.09
		49	Printed books, newspapers, pictures & other product ,etc	0.08
		34	Soap, organic surface-active agents, washing preparations, etc	0.07
		4 digits		
		7214	Iron/steel bars and rods, forged, etc (incl. twisted), uncoiled	0.75
		3306	Preparations for oral or dental hygiene (incl. denture fixative)	0.53
		1905	Bread, pastry, cakes, etc; communion wafers, rice paper, etc	0.32
		1517	Margarine; edible preparations of animal or vegetable fats or oils, nes	0.29
		4011	New pneumatic tyres, of rubber	0.23
		8703	Motor cars and other motor vehicles for the transport of persons	0.20
		2002	Tomatoes prepared or preserved otherwise than by vinegar or acetic acid	0.18
		7308	Iron/steel structures and parts thereof; plates, rods thereof	0.17
		6305	Sacks and bags, used for packing goods	0.15
		3305	Preparations for use on the hair	0.14
		3901	Polymers of ethylene, in primary forms	0.14
		8438	Machinery, nes, for the industrial preparation of food or drink	0.12
		8502	Electric generating sets and rotary converters	0.11
		8705	Special purpose motor vehicles (eg crane, fire-fighting, etc, vehicles)	0.11
		7213	Iron/steel bars and rods, hot-rolled, in irregularly wound coils	0.09
		3605	Matches (excl.pyrotechnic articles of 36.04)	0.09
		8704	Motor vehicles for the transport of goods	0.08
		3923	Articles for the of goods, of plastics; stoppers, etc, of plastics	0.08
		4911	Other printed matter, including printed pictures and photographs	0.08
		2804	Hydrogen, rare gases and other non-metals	0.08
	Kenya	2 digits		-
		84	Nuclear reactors, boilers, machinery & mechanical appliance; parts	22.07
		70	Glass and glassware	15.83
		39	Plastics and articles thereof	11.86
		87	Vehicles other than railway/tramway roll-stock, parts & accessories	7.79
		90	Optical, photography, cinematography, measuring, checking, precision, etc instruments and apparatus; parts and accessories thereof	3.56
		94	Furniture; bedding, mattress, mattress support, cushion, etc	3.47
		73	Articles of iron or steel	2.47
		85	Electrical machinery equipment parts thereof; sound recorder, etc	2.45
		63	Other made up textile articles; sets; worn clothing etc	0.99
		22	Beverages, spirits and vinegar	0.27
		30	Pharmaceutical products	0.27
		49	Printed books, newspapers, pictures & other product,etc	0.25
		38	Miscellaneous chemical products	0.24
		88	Aircraft, spacecraft, and parts thereof	0.21
		44	Wood and articles of wood; wood charcoal	0.21
		48	Paper & paperboard; art of paper pulp, paper/paperboard	0.17
		33	Essential oils & resinoids; perfumery, cosmetic/toilet preparations	0.16
	t		Rubber and articles thereof	0.15
		40	Rubber and articles thereof	0.13
		29	Organic chemicals	0.13

TABLE 8B: INTRA-EAC RE-EXPORTS OF MAJOR TWENTY PRODUCTS, 2015 (US\$, MILLION)

Partner states	Country of destination	Hs Level	Description of Goods	values
	Kenya	4 digits		
		7010	Carboys, bottles, flasks Ampoules, etc; stoppers, lids., of glass	15.83
		8430	Earth moving Machinery, nes; pile-drivers/extractors; snow-ploughs	15.04
		3923	Articles for the of goods, of plastics; stoppers, etc, of plastics	11.74
		9406	Prefabricated buildings	3.43
		8431	Parts suitable for use with the machinery of 84.25 to 84.30	2.62
		8701	Tractors (excl. tractors of 87.09)	2.10
		8705	Special purpose motor vehicles (eg crane, fire-fighting, etc, vehicles)	2.04
		8716	Trailers and semi-trailers; other vehicles, not mechanically propelled	1.94
		9015	Surveying, hydrographic, oceanographic Instruments/appliances, nes	1.67
		7304	Tubes, pipes and hollow profiles, seamless, of iron (excl. cast), steel	1.55
		8479	Machines and mechanical appliances, having individual functions, nes	1.54
		8704	Motor vehicles for the transport of goods	0.95
		8528	Television receivers (incl. video monitors and video projectors)	0.93
		9030	Instruments for measuring electrical quantities and radiations	0.92
		8429	Self-propelled bulldozers, angle dozers, graders, levellers, etc	0.87
		8703	Motor cars and other motor vehicles for the transport of persons	0.71
		7309	Reservoirs, tanks (excl. for gas) of iron or steel, >=300 l	0.58
		8515	Soldering, brazing, welding and hot metal spraying machines/apparatus	0.47
		9029	Revolution counters, etc; speedometers and tachometers; strobescopes	0.47
		8414	Air/vacuum pumps, air/gas compressors and fans; hoods with a fan	0.45
	Rwanda	2 digits		
		17	Sugars and sugar confectionery	6.01
		87	Vehicles other than railway/tramway roll-stock, parts & accessories	3.97
		15	Animal/vegetable fats & oils & their cleavage products; etc	3.01
		84	Nuclear reactors, boilers, machinery & mechanical appliance; parts	1.45
		10	Cereals	1.44
		10		
		72	Iron and steel	1.05
			Iron and steel Soap, organic surface-active agents, washing preparations, etc	1.05 0.88
		72		
		72 34	Soap, organic surface-active agents, washing preparations, etc	0.88
		72 34 19	Soap, organic surface-active agents, washing preparations, etc Preparations of cereal, flour, starch/milk; pastry cooks' products	0.88 0.86
		72 34 19 85	Soap, organic surface-active agents, washing preparations, etc Preparations of cereal, flour, starch/milk; pastry cooks' products Electrical machinery, equipment parts thereof; sound recorder, etc	0.88 0.86 0.77
		72 34 19 85 40	Soap, organic surface-active agents, washing preparations, etc Preparations of cereal, flour, starch/milk; pastry cooks' products Electrical machinery, equipment parts thereof; sound recorder, etc Rubber and articles thereof	0.88 0.86 0.77 0.68
		72 34 19 85 40 30	Soap, organic surface-active agents, washing preparations, etc Preparations of cereal, flour, starch/milk; pastry cooks' products Electrical machinery, equipment parts thereof; sound recorder, etc Rubber and articles thereof Pharmaceutical products	0.88 0.86 0.77 0.68 0.66
		72 34 19 85 40 30 49	Soap, organic surface-active agents, washing preparations, etc Preparations of cereal, flour, starch/milk; pastry cooks' products Electrical machinery, equipment parts thereof; sound recorder, etc Rubber and articles thereof Pharmaceutical products Printed books, newspapers, pictures & other product, etc	0.88 0.86 0.77 0.68 0.66 0.63
		72 34 19 85 40 30 49	Soap, organic surface-active agents, washing preparations, etc Preparations of cereal, flour, starch/milk; pastry cooks' products Electrical machinery, equipment parts thereof; sound recorder, etc Rubber and articles thereof Pharmaceutical products Printed books, newspapers, pictures & other product, etc Beverages, spirits and vinegar	0.88 0.86 0.77 0.68 0.66 0.63 0.57
		72 34 19 85 40 30 49 22 21	Soap, organic surface-active agents, washing preparations, etc Preparations of cereal, flour, starch/milk; pastry cooks' products Electrical machinery, equipment parts thereof; sound recorder, etc Rubber and articles thereof Pharmaceutical products Printed books, newspapers, pictures & other product, etc Beverages, spirits and vinegar Miscellaneous edible preparations	0.88 0.86 0.77 0.68 0.66 0.63 0.57 0.51
		72 34 19 85 40 30 49 22 21	Soap, organic surface-active agents, washing preparations, etc Preparations of cereal, flour, starch/milk; pastry cooks' products Electrical machinery, equipment parts thereof; sound recorder, etc Rubber and articles thereof Pharmaceutical products Printed books, newspapers, pictures & other product, etc Beverages, spirits and vinegar Miscellaneous edible preparations Fish & crustacean, mollusc & other aquatic invertebrate	0.88 0.86 0.77 0.68 0.66 0.63 0.57 0.51
		72 34 19 85 40 30 49 22 21 03	Soap, organic surface-active agents, washing preparations, etc Preparations of cereal, flour, starch/milk; pastry cooks' products Electrical machinery, equipment parts thereof; sound recorder, etc Rubber and articles thereof Pharmaceutical products Printed books, newspapers, pictures & other product, etc Beverages, spirits and vinegar Miscellaneous edible preparations Fish & crustacean, mollusc & other aquatic invertebrate Edible fruit and nuts; peel of citrus fruit or melons	0.88 0.86 0.77 0.68 0.66 0.63 0.57 0.51 0.45
		72 34 19 85 40 30 49 22 21 03 08 27	Soap, organic surface-active agents, washing preparations, etc Preparations of cereal, flour, starch/milk; pastry cooks' products Electrical machinery, equipment parts thereof; sound recorder, etc Rubber and articles thereof Pharmaceutical products Printed books, newspapers, pictures & other product, etc Beverages, spirits and vinegar Miscellaneous edible preparations Fish & crustacean, mollusc & other aquatic invertebrate Edible fruit and nuts; peel of citrus fruit or melons Mineral fuels, oils & product of their distillation, etc	0.88 0.86 0.77 0.68 0.66 0.63 0.57 0.51 0.45 0.41
		72 34 19 85 40 30 49 22 21 03 08 27 76	Soap, organic surface-active agents, washing preparations, etc Preparations of cereal, flour, starch/milk; pastry cooks' products Electrical machinery, equipment parts thereof; sound recorder, etc Rubber and articles thereof Pharmaceutical products Printed books, newspapers, pictures & other product, etc Beverages, spirits and vinegar Miscellaneous edible preparations Fish & crustacean, mollusc & other aquatic invertebrate Edible fruit and nuts; peel of citrus fruit or melons Mineral fuels, oils & product of their distillation, etc Aluminium and articles thereof	0.88 0.86 0.77 0.68 0.66 0.63 0.57 0.51 0.45 0.41 0.35
		72 34 19 85 40 30 49 22 21 03 08 27 76 36	Soap, organic surface-active agents, washing preparations, etc Preparations of cereal, flour, starch/milk; pastry cooks' products Electrical machinery, equipment parts thereof; sound recorder, etc Rubber and articles thereof Pharmaceutical products Printed books, newspapers, pictures & other product, etc Beverages, spirits and vinegar Miscellaneous edible preparations Fish & crustacean, mollusc & other aquatic invertebrate Edible fruit and nuts; peel of citrus fruit or melons Mineral fuels, oils & product of their distillation, etc Aluminium and articles thereof Explosives; pyrotechnic products; matches; pyrop alloy, etc	0.88 0.86 0.77 0.68 0.66 0.63 0.57 0.51 0.45 0.41 0.35 0.22
		72 34 19 85 40 30 49 22 21 03 08 27 76 36 39	Soap, organic surface-active agents, washing preparations, etc Preparations of cereal, flour, starch/milk; pastry cooks' products Electrical machinery, equipment parts thereof; sound recorder, etc Rubber and articles thereof Pharmaceutical products Printed books, newspapers, pictures & other product, etc Beverages, spirits and vinegar Miscellaneous edible preparations Fish & crustacean, mollusc & other aquatic invertebrate Edible fruit and nuts; peel of citrus fruit or melons Mineral fuels, oils & product of their distillation, etc Aluminium and articles thereof Explosives; pyrotechnic products; matches; pyrop alloy, etc Plastics and articles thereof	0.88 0.86 0.77 0.68 0.66 0.63 0.57 0.51 0.45 0.41 0.35 0.22 0.18

TABLE 8B: INTRA-EAC RE-EXPORTS OF MAJOR TWENTY PRODUCTS, 2015 (US\$, MILLION)

Partner states	Country of destination	Hs Level	Description of Goods	values
	Rwanda	4 digits		
		1701	Cane or beet sugar and chemically pure sucrose, in solid form	6.01
		8704	Motor vehicles for the transport of goods	2.15
		1511	Palm oil and its fractions	1.92
		1006	Rice	1.04
		1517	Margarine; edible preparations of animal or vegetable fats or oils, nes	0.87
		1905	Bread, pastry, cakes, etc; communion wafers, rice paper, etc	0.86
		7213	Iron/steel bars and rods, hot-rolled, in irregularly wound coils	0.73
		3402	Non-soap surface-active agents; washing preparations, nes	0.69
		3002	Human blood; animal blood; antisera, etc; vaccines, toxins, etc	0.66
		4011	New pneumatic tyres, of rubber	0.65
		4911	Other printed matter, including printed pictures and photographs	0.63
		8703	Motor cars and other motor vehicles for the transport of persons	0.59
		8502	Electric generating sets and rotary converters	0.56
		8705	Special purpose motor vehicles (eg crane, fire-fighting, etc, vehicles)	0.52
		8471	Automatic data processing machines; magnetic readers, nes	0.50
		0304	Fish fillets and other fish meat, fresh, chilled or frozen	0.49
		8429	Self-propelled bulldozers, angle dozers, graders, levellers, etc	0.49
		0808	Apples, pears and quinces, fresh	0.40
		2710	Petroleum oils, etc, (excl. crude); preparations thereof, nes	0.37
		2103	Sauces and sauce preparations; mixed condiments and seasonings; mustard	0.28
	Tanzania	2 digits		
		84	Nuclear reactors, boilers, machinery & mechanical appliance; parts	0.79
		87	Vehicles other than railway/tramway roll-stock, parts & accessories	0.66
		90	Optical, photography, cinematography, measuring, checking, precision, etc instruments and apparatus; parts and accessories thereof	0.56
		15	Animal/vegetable fats & oils & their cleavage products, etc	0.51
		85	Electrical machinery equipment parts thereof; sound recorder, etc	0.47
		0.5		0.0-
		73	Articles of iron or steel	0.37
			Articles of iron or steel Miscellaneous chemical products	0.37
		73		
		73 38	Miscellaneous chemical products	0.31
		73 38 63	Miscellaneous chemical products Other made up textile articles; sets; worn clothing, etc Inorganic chemicals; compounds of precious metals, radioactive elements, etc	0.31
		73 38 63 28	Miscellaneous chemical products Other made up textile articles; sets; worn clothing, etc Inorganic chemicals; compounds of precious metals, radioactive elements, etc Salt; sulphur; earth & stone; plastering material; lime & cement	0.31 0.30 0.30 0.24
		73 38 63 28 25	Miscellaneous chemical products Other made up textile articles; sets; worn clothing, etc Inorganic chemicals; compounds of precious metals, radioactive elements, etc Salt; sulphur; earth & stone; plastering material; lime & cement Organic chemicals	0.31 0.30 0.30
		73 38 63 28 25 29	Miscellaneous chemical products Other made up textile articles; sets; worn clothing, etc Inorganic chemicals; compounds of precious metals, radioactive elements, etc Salt; sulphur; earth & stone; plastering material; lime & cement Organic chemicals Paper & paperboard; art of paper pulp, paper/paperboard	0.31 0.30 0.30 0.24 0.22
		73 38 63 28 25 29 48	Miscellaneous chemical products Other made up textile articles; sets; worn clothing, etc Inorganic chemicals; compounds of precious metals, radioactive elements, etc Salt; sulphur; earth & stone; plastering material; lime & cement Organic chemicals	0.31 0.30 0.30 0.24 0.22 0.21
		73 38 63 28 25 29 48 82	Miscellaneous chemical products Other made up textile articles; sets; worn clothing, etc Inorganic chemicals; compounds of precious metals, radioactive elements, etc Salt; sulphur; earth & stone; plastering material; lime & cement Organic chemicals Paper & paperboard; art of paper pulp, paper/paperboard Tool, implement, cutlery, spoon & fork, of base metal, etc Plastics and articles thereof	0.31 0.30 0.30 0.24 0.22 0.21
		73 38 63 28 25 29 48 82 39	Miscellaneous chemical products Other made up textile articles; sets; worn clothing, etc Inorganic chemicals; compounds of precious metals, radioactive elements, etc Salt; sulphur; earth & stone; plastering material; lime & cement Organic chemicals Paper & paperboard; art of paper pulp, paper/paperboard Tool, implement, cutlery, spoon & fork, of base metal, etc Plastics and articles thereof Footwear, gaiters and the like; parts of such articles	0.31 0.30 0.30 0.24 0.22 0.21 0.14 0.13
		73 38 63 28 25 29 48 82 39	Miscellaneous chemical products Other made up textile articles; sets; worn clothing, etc Inorganic chemicals; compounds of precious metals, radioactive elements, etc Salt; sulphur; earth & stone; plastering material; lime & cement Organic chemicals Paper & paperboard; art of paper pulp, paper/paperboard Tool, implement, cutlery, spoon & fork, of base metal, etc Plastics and articles thereof Footwear, gaiters and the like; parts of such articles Railway/tramway locomotives, rolling-stock & parts thereof, etc	0.31 0.30 0.30 0.24 0.22 0.21 0.14 0.13
		73 38 63 28 25 29 48 82 39 64 86 30	Miscellaneous chemical products Other made up textile articles; sets; worn clothing, etc Inorganic chemicals; compounds of precious metals, radioactive elements, etc Salt; sulphur; earth & stone; plastering material; lime & cement Organic chemicals Paper & paperboard; art of paper pulp, paper/paperboard Tool, implement, cutlery, spoon & fork, of base metal, etc Plastics and articles thereof Footwear, gaiters and the like; parts of such articles Railway/tramway locomotives, rolling-stock & parts thereof, etc Pharmaceutical products	0.31 0.30 0.30 0.24 0.22 0.21 0.14 0.13 0.13 0.11
		73 38 63 28 25 29 48 82 39 64 86 30 94	Miscellaneous chemical products Other made up textile articles; sets; worn clothing, etc Inorganic chemicals; compounds of precious metals, radioactive elements, etc Salt; sulphur; earth & stone; plastering material; lime & cement Organic chemicals Paper & paperboard; art of paper pulp, paper/paperboard Tool, implement, cutlery, spoon & fork, of base metal, etc Plastics and articles thereof Footwear, gaiters and the like; parts of such articles Railway/tramway locomotives, rolling-stock & parts thereof, etc Pharmaceutical products Furniture; bedding, mattress, mattress support, cushion, etc	0.31 0.30 0.30 0.24 0.22 0.21 0.14 0.13 0.13 0.13 0.11
		73 38 63 28 25 29 48 82 39 64 86 30 94 27	Miscellaneous chemical products Other made up textile articles; sets; worn clothing, etc Inorganic chemicals; compounds of precious metals, radioactive elements, etc Salt; sulphur; earth & stone; plastering material; lime & cement Organic chemicals Paper & paperboard; art of paper pulp, paper/paperboard Tool, implement, cutlery, spoon & fork, of base metal, etc Plastics and articles thereof Footwear, gaiters and the like; parts of such articles Railway/tramway locomotives, rolling-stock & parts thereof, etc Pharmaceutical products Furniture; bedding, mattress, mattress support, cushion, etc Mineral fuels, oils & product of their distillation, etc	0.31 0.30 0.30 0.24 0.22 0.21 0.14 0.13 0.13 0.13 0.11 0.11
		73 38 63 28 25 29 48 82 39 64 86 30 94 27 24	Miscellaneous chemical products Other made up textile articles; sets; worn clothing, etc Inorganic chemicals; compounds of precious metals, radioactive elements, etc Salt; sulphur; earth & stone; plastering material; lime & cement Organic chemicals Paper & paperboard; art of paper pulp, paper/paperboard Tool, implement, cutlery, spoon & fork, of base metal, etc Plastics and articles thereof Footwear, gaiters and the like; parts of such articles Railway/tramway locomotives, rolling-stock & parts thereof, etc Pharmaceutical products Furniture; bedding, mattress, mattress support, cushion, etc	0.31 0.30 0.30 0.24 0.22 0.21 0.14 0.13 0.13 0.13 0.11 0.11
		73 38 63 28 25 29 48 82 39 64 86 30 94 27 24 4 digits	Miscellaneous chemical products Other made up textile articles; sets; worn clothing, etc Inorganic chemicals; compounds of precious metals, radioactive elements, etc Salt; sulphur; earth & stone; plastering material; lime & cement Organic chemicals Paper & paperboard; art of paper pulp, paper/paperboard Tool, implement, cutlery, spoon & fork, of base metal, etc Plastics and articles thereof Footwear, gaiters and the like; parts of such articles Railway/tramway locomotives, rolling-stock & parts thereof, etc Pharmaceutical products Furniture; bedding, mattress, mattress support, cushion, etc Mineral fuels, oils & product of their distillation, etc Tobacco and manufactured tobacco substitutes	0.31 0.30 0.30 0.24 0.22 0.21 0.14 0.13 0.13 0.11 0.11 0.10 0.07
		73 38 63 28 25 29 48 82 39 64 86 30 94 27 24	Miscellaneous chemical products Other made up textile articles; sets; worn clothing, etc Inorganic chemicals; compounds of precious metals, radioactive elements, etc Salt; sulphur; earth & stone; plastering material; lime & cement Organic chemicals Paper & paperboard; art of paper pulp, paper/paperboard Tool, implement, cutlery, spoon & fork, of base metal, etc Plastics and articles thereof Footwear, gaiters and the like; parts of such articles Railway/tramway locomotives, rolling-stock & parts thereof, etc Pharmaceutical products Furniture; bedding, mattress, mattress support, cushion, etc Mineral fuels, oils & product of their distillation, etc	0.31 0.30 0.30 0.24 0.22 0.21 0.14 0.13 0.13 0.13 0.11 0.11

TABLE 8B: INTRA-EAC RE-EXPORTS OF MAJOR TWENTY PRODUCTS, 2015 (US\$, MILLION)

Partner states	Country of destination	Hs Level	Description of Goods	values
	Tanzania	4 digits		
		8426	Derricks; cranes; mobile lifting frames trucks fitted with a crane	0.33
		9015	Surveying, hydrographic, oceanographic Instruments/appliances, nes	0.30
		8459	Machine-tools for drilling, boring, milling by removing metal	0.30
		8429	Self-propelled bulldozers, angle dozers, graders, levellers, etc	0.22
		1511	Palm oil and its fractions	0.22
		8702	Public-transport type passenger motor vehicles	0.21
		3808	Insecticides, rodenticides and similar products, for retail sale	0.21
		8701	Tractors (excl. Tractors of 87.09)	0.16
		8443	Printing machinery; machines for uses ancillary to printing	0.15
		6306	Tarpaulins, etc; tents; sails; camping equipment	0.13
		9014	Direction finding compasses; navigational instruments/appliances, nes	0.13
		2827	Chloridesetc; bromides etc; iodides etc, nes	0.10
		4819	Cartons, boxes, etc; box files, etc, of paper, paperboard, etc	0.09
		8502	Electric generating sets and rotary converters	0.09
		7312	Stranded wire, cables of iron or steel, not eclectically insulated	0.08
		8421	Centrifuges; filtering/purifying machinery for liquids or gases	0.08
		7308	Iron/steel structures and parts thereof; plates, rods. thereof	0.08
Kenya	Uganda	2 digits		
		27	Mineral fuels, mineral oils and products of their distillation	16.79
		87	Vehicles other than railway or tramway rolling-stock	14.03
		10	Cereals.	14.01
		84	Nuclear reactors, boilers, machinery and mechanical appliances	7.98
		85	Electrical machinery and equipment and parts thereof	7.36
		19	Preparations of cereals, flour, starch or milk; pastry cook's products	6.06
		31	Fertilisers.	2.88
		39	Plastics and articles thereof.	2.43
		15	Animal or vegetable fats and oils and their cleavage products;	2.31
		38	Miscellaneous chemical products.	0.98
		48	Paper and paperboard; articles of paper pulp, of paper or of paperboard	0.88
		33	Essential oils and resinoids; perfumery, cosmetic	0.46
		22	Beverages, spirits and vinegar.	0.38
		44	Wood and articles of wood; wood charcoal.	0.32
		28	Inorganic chemicals; organic or inorganic compounds	0.32
		34	Soap, organic surface-active agents, washing preparations	0.28
		30	Pharmaceutical products.	0.24
		94	Furniture; bedding, mattresses, mattress supports, cushion, etc	0.24
		72	Iron and steel.	0.21
		64	Footwear, gaiters and the like; parts of such articles	0.21
		4 digits		
		2710	Petroleum oils and oils obtained from bituminous minerals, other than crude; preparation	16.71
		1007	Grain sorghum	13.85
		1901	Malt extract; food preparations of flour, etc , nes	6.06
		8703	Motor cars and other motor vehicles for the transport of persons	3.98
		8701	Tractors (excl. tractors of 87.09)	3.50
		8429	Self-propelled bulldozers, angle dozers, graders, levellers, etc	3.06

TABLE 8B: INTRA-EAC RE-EXPORTS OF MAJOR TWENTY PRODUCTS, 2015 (US\$, MILLION)

Partner states	Country of destination	Hs Level	Description of Goods	values
Kenya	Uganda	4 digits		
		3907	Polyethers and epoxide resins; polyesters, in primary forms	2.16
		8716	Trailers and semi-trailers; other vehicles not mechanically propelled	2.14
		1511	Palm oil and its fractions whether or not refined	2.04
		8704	Motor vehicles for the transport of goods	1.97
		8544	Insulated wire, cable, etc; optical fibre cables	1.88
		8702	Public-transport type passenger motor vehicles	1.86
		3105	Mineral or chemical fertilizers, nes; other fertilisers	1.54
		8529	Parts suitable for use with the apparatus of 85.25	1.26
		8507	Electric accumulators (incl. separators thereof)	1.22
		3102	Mineral or chemical fertilizers, nitrogenous	1.17
		8427	Fork-lift trucks; works trucks fitted with lifting	1.15
		3808	Insecticides, rodenticides. and similar products	0.84
		8413	Pumps for liquids; liquid elevators	0.75
		8528	Television receivers (incl. video monitors and video monitors and video projectors)	0.69
	Tanzania	2 digits		
		84	Nuclear reactors, boilers, machinery and mechanical appliances	13.90
		85	Electrical machinery and equipment and parts thereof	11.36
		27	Mineral fuels, mineral oils and products of their distillation	10.48
		63	Other made up textile articles; sets; worn clothing	8.39
		87	Vehicles other than railway or tramway rolling-stock	5.23
		38	Miscellaneous chemical products.	4.17
		90	Optical, photographic, cinematographic, measuring, instruments and apparatus	4.12
		30	Pharmaceutical products.	2.30
		07	Edible vegetables and certain roots and tubers.	1.79
		39	Plastics and articles thereof.	1.74
		31	Fertilisers.	1.71
		73	Articles of iron or steel.	1.44
		15	Animal or vegetable fats and oils and their cleavage products;	0.85
		94	Furniture; bedding, mattresses, mattress supports, cushion, etc	0.65
		72	Iron and steel.	0.63
		70	Glass and glassware.	0.56
		28	Inorganic chemicals; organic or inorganic compounds	0.43
		19	Preparations of cereals, flour, starch or milk; pastry cook's products	0.41
		29	Organic chemicals.	0.40
		33	Essential oils and resinoids; perfumery, cosmetics	0.39
		4 digits		
		2710	Petroleum oils and oils obtained from bituminous minerals, other than crude; preparation	10.38
		6306	Tarpaulins, etc; tents; sails; camping equipment	7.47
		8506	Primary cells and primary batteries	5.62
		3808	Insecticides, rodenticides and similar products	3.42
		8704	Motor vehicles for the transport of goods	3.28
		9015	Surveying, hydrographic, oceanographic Instruments	2.96
		8431	Parts suitable for use with the machinery of 84.25	2.29
		3004	Medicaments of mixed or unmixed products, for retail sale	2.23
		8429	Self-propelled bulldozers, angle dozers, graders, levellers, etc	2.02

TABLE 8B: INTRA-EAC RE-EXPORTS OF MAJOR TWENTY PRODUCTS, 2015 (US\$, MILLION)

Partner states	Country of destination	Hs Level	Description of Goods	values
	Tanzania	4 digits		
		0713	Dried leguminous vegetables, shelled	1.79
		8507	Electric accumulators (incl. separators thereof)	1.47
		3105	Mineral or chemical fertilizers, nes; other fertilisers	1.30
		8413	Pumps for liquids; liquid elevators	1.27
		9030	Instruments for measuring electrical quantities	1.00
		8426	Derricks; cranes; mobile lifting frames trucks	0.94
		8703	Motor cars and other motor vehicles for the transport of persons	0.89
		8541	Diodes, transistors, etc; photosensitive devices;	0.84
		1511	Palm oil and its fractions whether or not refined	0.84
		8479	Machines and mechanical appliances, having individual functions, nes	0.82
		8443	Printing machinery; machines for uses ancillary to printing	0.81
	Rwanda	2 digits		
		27	Mineral fuels, mineral oils and products of their distillation	10.86
		85	Electrical machinery and equipment and parts thereof	2.92
		63	Other made up textile articles; sets; worn clothing	2.87
		84	Nuclear reactors, boilers, machinery and mechanical appliances	2.70
		19	Preparations of cereals, flour, starch or milk; pastry cook's products	1.74
		22	Beverages, spirits and vinegar.	1.23
		10	Cereals.	1.07
		73	Articles of iron or steel.	1.04
		15	Animal or vegetable fats and oils and their cleavage products;	0.68
		39	Plastics and articles thereof.	0.63
		31	Fertilisers.	0.60
		38	Miscellaneous chemical products.	0.26
		72	Iron and steel.	0.22
		33	Essential oils and resinoids; perfumery, cosmetic	0.16
		94	Furniture; bedding, mattresses, mattress supports, cushion, etc	0.15
		48	Paper and paperboard; articles of paper pulp, of paper or of paperboard	0.11
		87	Vehicles other than railway or tramway rolling-stock	0.11
		21	Miscellaneous edible preparations.	0.08
		30	Pharmaceutical products.	0.07
		32	Tanning or dyeing extracts; tannins and their derivatives; dyes, pigments and other colouring matter; paints and varnishes; putty and other mastics; inks	0.06
		4 digits		
		2710	Petroleum oils and oils obtained from bituminous minerals, other than crude; preparation	10.78
		6306	Tarpaulins, etc; tents; sails; camping equipment	2.40
		1901	Malt extract; food preparations of flour, etc , nes	1.74
		1005	Maize(corn)	1.07
		7323	Table, kitchen or household articles and parts thereof	1.04
		2204	Wine of fresh grapes, (incl. fortified wines)	0.90
		8517	Electrical apparatus for line telephony or line telegraphy	0.78
		8429	Self-propelled bulldozers, angle dozers, graders, levellers, etc	0.67
		1511	Palm oil and its fractions whether or not refined	0.67
		8544	Insulated wire, cable, etc; optical fibre cables	0.67
		3105	Mineral or chemical fertilizers, nes; other fertilizers	0.49

TABLE 8B: INTRA-EAC RE-EXPORTS OF MAJOR TWENTY PRODUCTS, 2015 (US\$, MILLION)

Partner states	Country of destination	Hs Level	Description of Goods	values
	Rwanda	4 digits		
		6301	Blankets and travelling rugs	0.47
		8413	Pumps for liquids; liquid elevators	0.43
		8507	Electric accumulators (incl. separators thereof)	0.36
	3918 Floor, wall or ceiling coverings of plastics		Floor, wall or ceiling coverings of plastics	0.33
		2208	Undenatured ethyl alcohol of an alcoholic strength <80%; spirits, etc	0.32
		8537	Boards. equipped with two or more apparatus	0.24
		8443	Printing machinery; machines for uses ancillary to printing	0.23
		8502	Electric generating sets and rotary converters	0.23
		3808	Insecticides, rodenticides and similar products	0.23
	Burundi	2 digits		
		27	Mineral fuels, mineral oils and products of their distillation	9.00
		31	Fertilisers.	5.03
		19	Preparations of cereals, flour, starch or milk; pastry cook's products	1.17
		21	Miscellaneous edible preparations.	0.59
		39	Plastics and articles thereof.	0.36
		15	Animal or vegetable fats and oils and their cleavage products;	0.30
		30	Pharmaceutical products.	0.25
		07	Edible vegetables and certain roots and tubers.	0.15
		84	Nuclear reactors, boilers, machinery and mechanical appliances	0.14
		73	Articles of iron or steel.	
		22	Beverages, spirits and vinegar.	
		63	Other made up textile articles; sets; worn clothing	
		28	Inorganic chemicals; organic or inorganic compounds	
		29	Organic chemicals.	
		38	Miscellaneous chemical products.	0.04
		90	Optical, photographic, cinematographic, measuring, etc instruments and apparatus	0.04
		17	Sugars and sugar confectionery.	0.03
		87	Vehicles other than railway or tramway rolling-stock	0.03
		10	Cereals.	0.02
		11	Products of the milling industry; malt; starches;	0.02
		4 digits		
		2710	Petroleum oils and oils obtained from bituminous minerals, other than crude; preparation	9.00
		3105	Mineral or chemical fertilizers, nes; other fertilizers	4.11
		1901	Malt extract; food preparations of flour, etc , nes	1.17
		3102	Mineral or chemical fertilizers, nitrogenous	0.86
		2106	Food preparations not elsewhere specified or included	0.59
		1511	Palm oil and its fractions whether or not refined	0.30
		3004	Medicaments of mixed or unmixed products, for retail sale	0.24
		0713	Dried leguminous vegetables, shelled	0.15
		3923	Articles for conveyance or packing of goods, of plastics	0.14
		7323	Table, kitchen or household articles and parts thereof	0.10
		2208	Undenatured ethyl alcohol of an alcoholic strength <80%; spirits, etc	0.10
		8414	Air/vacuum pumps, air/gas compressors and fans; hoods with a fan	0.08
		6301	Blankets and travelling rugs	0.07
		3104	Mineral or chemical fertilizers, potassic	0.06

TABLE 8B: INTRA-EAC RE-EXPORTS OF MAJOR TWENTY PRODUCTS, 2015 (US\$, MILLION)

Partner states	Country of destination	Hs Level	Description of Goods	values
	Tanzania	4 digits		
		3926	Other articles of plastics, nes	0.06
		3904	Polymers of vinyl chloride and halogenated olefins	0.05
		3808	Insecticides, rodenticides and similar products	0.04
		2903	Halogenated derivatives of hydrocarbons	0.03
		3924	bleware, kitchenware and toilet articles, of plastics	
		1701	Cane or beet sugar and chemically pure sucrose, in solid form	0.03
Rwanda	Kenya	2 digits		
		27	Mineral fuels, mineral oils and products of their distillation; bituminous substances; mineral waxes	9.40
		85	Electrical machinery and equipment and parts thereof; sound recorders and reproducers, television image and sound recorders and reproducers, and parts and accessories of such articles	0.23
		87	Vehicles other than railway or tramway rolling-stock, and parts and accessories thereof	0.18
		84	Nuclear reactors, boilers, machinery and mechanical appliances; parts thereof	0.10
		70	Ceramic products	0.08
		22	Beverages, spirits and vinegar	0.08
		90	Optical, photographic, cinematographic, measuring, checking, precision, medical or surgical instruments and apparatus; parts and accessories thereof	0.05
		42	Articles of leather; saddlery and harness; travel goods, handbags and similar containers; articles of animal gut (other than silk-worm gut)	0.04
		24	Tobacco and manufactured tobacco substitutes	0.03
		71	Natural or cultured pearls, precious or semi-precious stones, precious metals, metals clad with precious metal, and articles thereof; imitation jewellery; coin	0.03
		39	Plastics and articles thereof	0.02
		73	Articles of iron or steel	0.02
		48	Paper and paperboard; articles of paper pulp of paper or of paperboard	0.01
		61	Articles of apparel and clothing accessories, knitted or crocheted	0.01
		62	Articles of apparel and clothing accessories, not knitted or crocheted	0.01
		76	Aluminium and articles thereof	0.01
		91	Clocks and watches and parts thereof	0.01
		95	Toys, games and sports requisites; parts and accessories thereof	0.01
		65	Headgear and parts thereof	0.00
		96	Miscellaneous manufactured articles	0.00
		4 digits		
		2710	Petroleum oils and oils obtained from bituminous minerals, other than crude; preparations	9.40
		8531	Electric sound or visual signalling apparatus (for example, bells, sirens, etc)	0.18
		8705	Special purpose motor vehicles, other than those principally designed for the transport of persons)	0.14
		2208	Undenatured ethyl alcohol of an alcoholic strength by volume of less than 80 % vol; spirits, etc	0.08
		8413	Pumps for liquids, whether or not fitted with a measuring device; liquid elevators.	0.05
		9004	Spectacles, goggles and the like, corrective, protective or other.	0.04
		4202	Trunks, suit-cases, vanity-cases, executive-cases, brief-cases, school satchels	0.04
		8415	Air conditioning machines, comprising a motor-driven fan and elements for changing the temperature	0.03
		2402	Cigars, cheroots, cigarillos and cigarettes, of tobacco or of tobacco substitutes.	0.03
		7117	Imitation jewellery.	0.03
		8525	Transmission apparatus for radio-telephony, radio-telegraphy, radio-broadcasting or telegraphy	0.02

TABLE 8B: INTRA-EAC RE-EXPORTS OF MAJOR TWENTY PRODUCTS, 2015 (US\$, MILLION)

Partner states Country of destination		Hs Level	Description of Goods	
Rwanda	Kenya	2 digits		
		8703	Motor cars and other motor vehicles principally designed for the transport of persons	0.02
		8704	Motor vehicles for the transport of goods.	0.02
		3923	Articles for the conveyance or packing of goods, of plastics; stoppers, lids, caps	0.02
		8517	Electrical apparatus for line telephony or line telegraphy, including line telephone sets	0.02
	4820 Registers, account books, note books, order books, receipt books, letter memorandums		Registers, account books, note books, order books, receipt books, letter pads, memorandums	0.01
		8423 Weighing machinery (excluding balances of a sensitivity of 5 cg or better)		0.01
	9010 Apparatus and equipment for photographic (including cinematographic) laboratories		0.01	
		7311	Containers for compressed or liquefied gas, of iron or steel.	0.01
	Tanzania	2 digits		
		87	Vehicles other than railway or tramway rolling-stock, and parts and accessories thereof	0.07
		85	Electrical machinery and equipment and parts thereof; sound recorders and reproducers, television image and sound recorders and reproducers, and parts and accessories of such articles	0.04
		84	Nuclear reactors, boilers, machinery and mechanical appliances; parts thereof	0.04
	Mineral fuels, mineral oils and products of their distillation; bituminous substances; mineral waxes		0.00	
	83 Miscellaneous articles of base metal		0.00	
	73 Articles of iron or steel		0.00	
		39	Plastics and articles thereof	0.00
		48	Paper and paperboard; articles of paper pulp, of paper or of paperboard	0.00
		82	Tools, implements, cutlery, spoons and forks, of base metal; parts thereof of base metal	0.00
		90	Optical, photographic, cinematographic, measuring, checking, precision, medical or surgical instruments and apparatus; parts and accessories thereof	0.00
		69	Ceramic products	0.00
		26	Ores, slag and ash	0.00
		92	Musical instruments; parts and accessories of such articles	0.00
		09	Coffee, tea, mate and spices	0.00
		65	Headgear and parts thereof	0.00
		63	Other made up textile articles; sets; worn clothing and worn textile articles; rags	0.00
		76	Aluminium and articles thereof	0.00
		4 digits		
		8704	Motor vehicles for the transport of goods.	0.07
		8502	Electric generating sets and rotary converters.	0.04
		8429	Self-propelled bulldozers, angle dozers, graders, levellers, scrapers, mechanical shovels	0.02
		8425	Pulley tackle and hoists other than skip hoists; winches and capstans; jacks.	0.01
		8703	Motor cars and other motor vehicles principally designed for the transport of persons	0.00
		8468	Machinery and apparatus for soldering, brazing or welding, whether or not capable of cutting	0.00
	Petroleum oils and oils obtained from bituminous minerals, other than crude; preparation			0.00
		8515	Electric (including electrically heated gas), laser or other light or photon beam, ultra	0.00
		8708	Parts and accessories of the motor vehicles of headings 87.01 to 87.05.	0.00
		7309	Reservoirs, tanks, vats and similar containers for any material (other than compressed)	0.00
		8311	Wire, rods, tubes, plates, electrodes and similar products, of base metal	0.00
		3917	Tubes, pipes and hoses, and fittings thereof (for example, joints, elbows, flanges)	0.00
		8301	Padlocks and locks (key, combination or electrically operated), of base metal; clasps	0.00

TABLE 8B: INTRA-EAC RE-EXPORTS OF MAJOR TWENTY PRODUCTS, 2015 (US\$, MILLION)

Partner states	Country of destination	Hs Level	Description of Goods	
	Tanzania	4 digits		
		8305	Fittings for loose-leaf binders or files, letter clips, letter corners, paper clips, etc	0.00
		8509	Electro-mechanical domestic appliances, with self-contained electric motor.	0.00
		8309	Stoppers, caps and lids (including crown corks, screw caps and pouring stoppers)	0.00
		4820	Registers, account books, note books, order books, receipt books, letter pads, memorandums	0.00
		8204	Hand-operated spanners and wrenches (including torque meter wrenches)	0.00
		9024	Machines and appliances for testing the hardness, strength, compressibility, elasticity	0.00
		8437 Machines for cleaning, sorting or grading seed, grain or dried leguminous vegetables		0.00
	Uganda	2 digits		
		87	Vehicles other than railway or tramway rollingstock, and parts and accessories thereof	0.24
		84	Nuclear reactors, boilers, machinery and mechanical appliances; parts thereof	0.07
		85	Electrical machinery and equipment and parts thereof; sound recorders and reproducers, television image and sound recorders and reproducers, and parts and accessories of such articles	0.07
		10	Cereals	0.05
		90	Optical, photographic, cinematographic, measuring, checking, precision, medical or surgical instruments and apparatus; parts and accessories thereof	0.04
		89	Ships, boats and floating structures	0.03
		70	Ceramic products	0.02
		94	Furniture; bedding, mattresses, mattress supports, cushions and similar stuffed furnishings; lamps and lighting fittings, not elsewhere specified or included; illuminated signs, illuminated name-plates and the like	0.02
		33	Essential oils and resinoids; perfumery, cosmetic or toilet preparations	0.01
		22	Beverages, spirits and vinegar	0.01
		39	Plastics and articles thereof	0.01
		49	Printed books, newspapers, pictures and other products of the printing industry; manuscripts, typescripts and plans	0.01
		92	Musical instruments; parts and accessories of such articles	0.01
		63	Other made up textile articles; sets; worn clothing and worn textile articles; rags	0.00
		96	Miscellaneous manufactured articles	0.00
		69	Ceramic products	0.00
		30	Pharmaceutical products	0.00
		19	Preparations of cereals, flour, starch or milk; pastry cooks' products	0.00
		73	Articles of iron or steel	0.00
		61	Articles of apparel and clothing accessories, knitted or crocheted	0.00
		4 digits		
		8703	Motor cars and other motor vehicles principally designed for the transport of persons	0.15
		8525	Transmission apparatus for radio-telephony, radio-telegraphy, radio-broadcasting or telegraphy	0.06
	8704 Motor vehicles for the transport of goods.		Motor vehicles for the transport of goods.	0.06
		8427	Fork-lift trucks; other works trucks fitted with lifting or handling equipment.	0.06
		1006	Rice.	0.05
		8904	Tugs and pusher craft.	0.03
		8711	Motorcycles (including mopeds) and cycles fitted with an auxiliary motor	0.03
		7010	Carboys, bottles, flasks, jars, pots, phials, ampoules and other containers, of glass	0.02
		9403	Other furniture and parts thereof.	0.02

TABLE 8B: INTRA-EAC RE-EXPORTS OF MAJOR TWENTY PRODUCTS, 2015 (US\$, MILLION)

Partner states	Country of destination	Hs Level	Description of Goods	
	Uganda	2 digits		
		9023	Instruments, apparatus and models, designed for demonstrational purposes	0.01
		9015	Surveying (including photogrammetrical surveying), hydrographic, oceanographic, etc	0.01
		2203	Beer made from malt.	0.01
		3304	Beauty or make-up preparations and preparations for the care of the skin (other than medicinal)	0.01
		9013	iquid crystal devices not constituting articles provided for more specifically in other	
		3923	Articles for the conveyance or packing of goods, of plastics; stoppers, lids, caps	0.01
		8471	Automatic data processing machines and units thereof; magnetic or optical readers, nachines and units thereof	
		8473	Parts and accessories (other than covers, carrying cases and the like) suitable for use	0.01
		4911	Other printed matter, including printed pictures and photographs.	0.01
		9207	Musical instruments, the sound of which is produced, or must be amplified, electrically	0.01
		8511	Electrical ignition or starting equipment of a kind used for spark-ignition or compression	0.00
	Burundi	2 digits		
		27	Mineral fuels, mineral oils and products of their distillation; bituminous substances; mineral waxes	4.49
		87	Vehicles other than railway or tramway rollingstock, and parts and accessories thereof	3.48
		84	Nuclear reactors, boilers, machinery and mechanical appliances; parts thereof	1.03
		21	Miscellaneous edible preparations	0.13
		85	Electrical machinery and equipment and parts thereof; sound recorders and reproducers, television image and sound recorders and reproducers, and parts and accessories of such articles	0.12
		33	Essential oils and resinoids; perfumery, cosmetic or toilet preparations	0.09
		90	Optical, photographic, cinematographic, measuring, checking, precision, medical or surgical instruments and apparatus; parts and accessories thereof	0.05
		17	Sugars and sugar confectionery	0.04
		48	Paper and paperboard; articles of paper pulp, of paper or of paperboard	0.03
		Articles of leather; saddlery and harness; travel goods, handbags and similar containers; articles of animal gut (other than silk-worm gut		0.01
		96	Miscellaneous manufactured articles	0.01
		39	Plastics and articles thereof	0.01
		92	Musical instruments; parts and accessories of such articles	0.00
		55	Man-made staple fibres	0.00
		30	Pharmaceutical products	0.00
		61	Articles of apparel and clothing accessories, knitted or crocheted	0.00
		22	Beverages, spirits and vinegar	0.00
		64	Footwear, gaiters and the like; parts of such articles	0.00
		82	Tools, implements, cutlery, spoons and forks, of base metal; parts thereof of base metal	0.00
		44	Wood and articles of wood; wood charcoal	0.00
		4 digits		
		2710	Petroleum oils and oils obtained from bituminous minerals, other than crude; preparation	4.49
		8703	Motor cars and other motor vehicles principally designed for the transport of persons	2.37
		8429	Self-propelled bulldozers, angle dozers, graders, levellers, scrapers, mechanical shovels	0.63
		8704	Motor vehicles for the transport of goods.	0.51
		8705	Special purpose motor vehicles, other than those principally designed for the transport	0.29
		8428	Other lifting, handling, loading or unloading machinery (for example, lifts, escalators,	0.20

TABLE 8B: INTRA-EAC RE-EXPORTS OF MAJOR TWENTY PRODUCTS, 2015 (US\$, MILLION)

Partner states	Country of destination	Hs Level	Description of Goods	values
	Burundi	4 digits		
		8702	Motor vehicles for the transport of ten or more persons, including the driver.	0.20
		2103	Sauces and preparations thereof; mixed condiments and mixed seasonings; mustard flour	0.13
		8415	Air conditioning machines, comprising a motor-driven fan and elements for changing the temperature	0.10
		8701	8701 Tractors (other than tractors of heading 87.09).	
	8413 Pumps for liquids, whether or not fitted with a measuring device; liquid elevators.		0.06	
		3303	Perfumes and toilet waters.	0.06
		8502	Electric generating sets and rotary converters.	0.05
		9018	Instruments and appliances used in medical, surgical, dental or veterinary sciences	0.05
		1704	Sugar confectionery (including white chocolate), not containing cocoa.	0.04
		8503	Parts suitable for use solely or principally with the machines of heading 85.01 or 85.02	0.03
		3304	Beauty or make-up preparations and preparations for the care of the skin (other than medicinal)	0.03
		4818	Toilet paper and similar paper, cellulose wadding or webs of cellulose fibres, of a kind	0.03
	8528 Reception apparatus for television, whether or not incorporating radio-broadcast receive			0.02
		8474	Machinery for sorting, screening, separating, washing, crushing, grinding, mixing	0.02
Tanzania	Kenya	2 Digits		
		87	Vehicles other than railway/tramway roll-stock, parts & accessories	37.83
		84	Nuclear reactors, boilers, machinery & mechanical appliance; parts	9.74
		27	Mineral fuels, oils & product of their distillation, etc	9.73
		89	Ships, boats and floating structures	1.31
		90	Optical, photography, cinematography, measuring, checking, precision, etc instruments and apparatus; parts and accessories thereof	0.94
		85	Electrical machinery equipment parts thereof; sound recorder, etc	0.71
		70	Glass and glassware	0.20
		73	Articles of iron and steel	0.19
		39	Plastics and articles thereof	0.13
		94	Furniture; bedding, mattress, mattress support, cushion, etc	0.11
		28	Inorganic chemicals; compounds of precious metals, radioactive elements, etc	0.10
		34	Soap, organic surface-active agents, washing preparations, etc	0.10
		38	Miscellaneous chemical products	0.06
			Railway/tramway locomotives, rolling-stock & parts thereof; etc	0.06
		22	Beverages, spirits and vinegar	0.04
		40	Rubber and articles thereof	0.02
		72	Iron and steel	0.02
		82	Tool, implement, cutlery, spoon & fork, of base metal, etc	0.01
		31	Fertilisers	0.01
		25	Salt; sulphur; earth & stone; plastering material; lime & cement	0.01
		4digits		
		8704	Motor vehicles for the transport of goods	35.40
		2711	Petroleum gases and other gaseous hydrocarbons	9.70
		8429	Self-propelled bulldozers, angle dozers, graders, levellers, etc	2.52
		8426	Derricks; cranes; mobile lifting frames trucks fitted with a crane	2.07
		8479	Machines and mechanical appliances, having individual functions, nes	1.73

TABLE 8B: INTRA-EAC RE-EXPORTS OF MAJOR TWENTY PRODUCTS, 2015 (US\$, MILLION)

Partner states	Country of destination	Hs Level	Description of Goods	values
Tanzania	Kenya	2 Digits		
		8414	Air/vacuum pumps, air/gas compressors and fans; hoods with a fan	1.16
		8431	Parts suitable for use with the machinery of 84.25 to 84.30	1.09
		8701	Tractors (excl. Tractors of 87.09)	0.97
		9015	Surveying, hydrographic, oceanographic instruments/appliances, nes	0.83
		8905	Light-vessels, fire-floats, etc; floating docks, platforms for drilling	0.66
		8906	Other vessels	0.65
		8474	Machinery for sorting, agglomerating earth, stone, ores, etc	0.46
		8702	Public-transport type passenger motor vehicles	0.40
		8703	Motor cars and other motor vehicles for the transport of persons	0.37
		8716	Trailers and semi-trailers; other vehicles, not mechanically propelled	0.36
		8705	Special purpose motor vehicles (eg crane, fire-fighting, etc, vehicles)	0.25
		8502	Electric generating sets and rotary converters	0.23
		7010	Carboys, bottles, flasks Ampoules, etc; stoppers, lids, of glass	0.20
		8424	Appliances for sprayingliquids/powder; fire extinguishers, etc	0.16
		8501	Electric motors and generators (excl. Generating sets)	0.15
	Uganda	2Digits		
		27	Mineral fuels, oils & product of their distillation; etc	1.22
		10	Cereals	1.19
		84	Nuclear reactors, boilers, machinery & mechanical appliance; parts	1.14
		87	Vehicles other than railway/tramway roll-stock, parts & accessories	0.71
		79	Zinc and articles thereof	0.53
		85	Electrical machinery equipment parts thereof; sound recorder, etc	0.48
		88	Aircraft, spacecraft, and parts of	0.27
		90	Optical, photography, cinematography, measuring, checking, precision, instruments and apparatus; parts and accessories thereof	0.22
		73	Articles of iron and steel	0.07
		04	Dairy products; birds' eggs; natural honey; edible products nes	0.07
		48	Paper & paperboard; art of paper pulp, paper/paperboard	0.07
		17	Sugars and sugar confectionery	0.03
		76	Aluminium and articles thereof	0.03
		63	Other made up textile articles; sets; worn clothing, etc	0.01
		94	Furniture; bedding, mattress, mattress support, cushion, etc	0.01
		39	Plastics and articles thereof	0.01
		86	Railway/tramway locomotives, rolling-stock & parts thereof; etc	0.01
		22	Beverages, spirits and vinegar	0.01
		65	Umbrellas, walking-sticks, seat-sticks, whips, etc	0.00
		30	Pharmaceutical products	0.00
		4digits		
		2711	Petroleum gases and other gaseous hydrocarbons	1.22
		1001	Wheat and meslin	1.18
		7901	Unwrought zinc	0.53
		8429	Self-propelled bulldozers, angle dozers, graders, levellers, etc	0.50
		8502	Electric generating sets and rotary converters	0.35
		8430	Earth moving Machinery, nes; pile-drivers/extractors; snow-ploughs	0.30
		8701	Tractors (excl. Tractors of 87.09)	0.29

TABLE 8B: INTRA-EAC RE-EXPORTS OF MAJOR TWENTY PRODUCTS, 2015 (US\$, MILLION)

Partner states	Country of destination	Hs Level	Description of Goods	
	Uganda	4 digits		
		8803	Parts of goods of 88.01 or 88.02	0.27
		8704	Motor vehicles for the transport of goods	0.22
		9015	Surveying, hydrographic, oceanographic Instruments/appliances, nes	0.21
		8703	Motor cars and other motor vehicles for the transport of persons	0.11
		8711 Motorcycles (incl. Mopeds) and cycles fitted with an auxiliary motor		0.07
		8426	Derricks; cranes; mobile lifting frames Trucks fitted with a crane	0.07
		0402	Milk and cream, concentrated or sweetened	0.07
		4801	Newsprint,in rolls or sheets	0.07
		8501	Electric motors and generators (excl. Generating sets)	0.06
		8431	Parts suitable for use with the machinery of 84.25 to 84.30	0.06
		8467	Tools for working in the hand, pneumatic or with non-electric motor	0.05
		7326	Other articles of iron or steel	0.05
		8473	Parts and accessories suitable for machines of 84.69 to 84.72	0.04
	Burundi	2 digits		
		27	Mineral fuels, oils & product of their distillation,etc	1.10
		87	Vehicles other than railway/tramway roll-stock, parts & accessories	0.34
		15	Animal/vegetable fats & oil & their cleavage products, etc	0.28
		84	Nuclear reactors, boilers, machinery & mechanical appliance; parts	0.21
		22	Beverages, spirits and vinegar	0.12
		85	Electrical machinery equipment parts thereof; sound recorder, etc	0.04
		90	Optical, photography, cinematography, measuring, checking, precision, etc	0.02
			instruments and apparatus; parts and accessories thereof	
		48	Paper & paperboard; art of paper pulp, paper/paperboard	0.02
		31	Fertilisers	0.02
		70	Glass and glassware	0.01
		38	Miscellaneous chemical products	0.01
		4 digits		0.04
		2710	Petroleum oils and oils obtained from bituminous minerals, other than crude	0.94
		1511	Palm oil and its fractions whether or not refined not chemically modified	0.28
		8704	Motor vehicles for the transport of goods	0.27
		2711	Petroleum gases and other gaseous hydrocarbons	0.17
		8429	Self-propelled bulldozers, angle dozers, graders, levellers, etc	0.16
		2202	Waters (incl. mineral and aerated), with added sugar(incl. sweetened)	0.10
		8413	Pumps for liquids; liquid elevators	0.05
		8502	Electric generating sets and rotary converters	0.04
		8711	Motorcycles (incl. mopeds) and cycles fitted with an auxiliary motor	0.04
		8705	Special purpose motor vehicles (eg crane, fire-fighting, etc, vehicles)	0.03
		9028	Gas, liquid or electricity supply or production meters	0.02
	4802 Uncoated paper for writing; in rolls or sheets; hand-made paper			0.02
		3105	Mineral or chemical fertilizers, nes; other fertilizers; goods =<10kg	0.02
		2203	Beer made from malt	0.02
		7010	Carboys, bottles, flasks ampoules, etc; stoppers, lids, of glass	0.01
		8701	Tractors (excl. Tractors of 87.09)	0.01
		3820	Anti-freezing preparations and prepared de-icing fluids	0.01
		8716	Trailers and semi-trailers; other vehicles, not mechanically propelled	0.01

TABLE 8B: INTRA-EAC RE-EXPORTS OF MAJOR TWENTY PRODUCTS, 2015 (US\$, MILLION)

Partner states	Country of destination	Hs Level	Description of Goods	values
	Rwanda	2Digits		
		27	Mineral fuels, oils & product of their distillation, etc	0.48
		72	Iron and steel	0.17
		87	Vehicles other than railway/tramway roll-stock, parts & accessories	0.04
		22	Beverages, spirits and vinegar	0.03
		73	Articles of iron and steel	0.02
		69	Ceramic products	0.01
		84	Nuclear reactors, boilers, machinery & mechanical appliance; parts	0.00
		40	Rubber and articles thereof	0.00
		53	Other vegetable textile fibres; paper yarn & woven fabrics of paper yarn	0.00
		59	Impregnated, coated, cover/laminated textile fabric, etc	0.00
		4digits		
		2710	Petroleum oils and oils obtained from bituminous minerals, other than crude	0.28
		2711	Petroleum gases and other gaseous hydrocarbons	0.20
		7214	Iron/steel bars and rods, forged, etc (incl. twisted), uncoiled	0.17
		8704	Motor vehicles for the transport of goods	0.04
		2202	Waters (incl. mineral and aerated), with added sugar (incl. sweetened)	0.02
		2203	Beer made from malt	0.02
		7311	Containers for compressed or liquefied gas, of iron or steel	0.02
		6908	Glazed ceramic flags, paving, hearth or wall tiles; mosaic cubes, etc	0.02
		8428	Other lifting, handling, loading or unloading machinery	0.00
		8432	Machinery for soil preparation/cultivation; lawn/sports-ground rollers	0.00
		8474	Machinery for sorting, agglomerating earth, stone, ores, etc	0.00
		5911	Textile products and articles, for technical uses, specified in note 7	0.00
		7315	Chain and parts thereof, or iron or steel	0.00
		4011	New pneumatic tyres, of rubber	0.00
		5310	Woven fabrics of jute or of other textile bast fibres, of 53.03	0.00
Burundi	Kenya	2 digits		
		70	Ceramic products	0.01
		39	Plastics and articles thereof	0.01
		4 Digits		
		7010	Carboys, bottles, flasks, jars, pots, phials, ampoules and other containers, of glass	0.01
		3923	Articles for the conveyance or packing of goods, of plastics; stoppers, lids, caps	0.01
	Rwanda	2 digits		
		70	Ceramic products	0.30
		84	Nuclear reactors, boilers, machinery and mechanical appliances; parts thereof	0.12
		87	Vehicles other than railway or tramway rollingstock, and parts and accessories thereof	0.10
		85	Electrical machinery and equipment and parts thereof; sound recorders and	0.08
			reproducers, television image and sound recorders and reproducers, and parts and accessories of such articles	
		19	Preparations of cereals, flour, starch or milk; pastry cooks' products	0.06
		39	Plastics and articles thereof	0.02
		73	Articles of iron or steel	0.03
		48	Paper and paperboard; articles of paper pulp of paper or of paperboard	0.03
		40	Rubber and articles thereof	0.00
		96	Miscellaneous manufactured articles	0.00

TABLE 8B: INTRA-EAC RE-EXPORTS OF MAJOR TWENTY PRODUCTS, 2015 (US\$, MILLION)

Partner states	Country of destination	Hs Level	Description of Goods	
	Rwanda	2 digits		
		70	Ceramic products	0.30
		84	Nuclear reactors, boilers, machinery and mechanical appliances; parts thereof	0.12
		87	Vehicles other than railway or tramway rollingstock, and parts and accessories thereof	0.10
		85	Electrical machinery and equipment and parts thereof; sound recorders and reproducers, television image and sound recorders and reproducers, and parts and accessories of such articles	0.08
		19	Preparations of cereals, flour, starch or milk; pastry cooks' products	0.06
		39	Plastics and articles thereof	0.02
		73	Articles of iron or steel	0.01
		48	Paper and paperboard; articles of paper pulp of paper or of paperboard	0.01
		40	Rubber and articles thereof	
		96	Miscellaneous manufactured articles	0.00
		92	usical instruments; parts and accessories of such articles	
		95	Toys, games and sports requisites; parts and accessories thereof	0.00
		90	Optical, photographic, cinematographic, measuring, checking, precision, medical or surgical instruments and apparatus; parts and accessories thereof	0.00
		82	Tools, implements, cutlery, spoons and forks, of base metal; parts thereof of base metal	0.00
		4 Digits		
		7010	Carboys, bottles, flasks, jars, pots, phials, ampoules and other containers, of glass	0.30
	8525 Transmission apparatus for radio-telephony, radio-telegraphy, radio-broadcasting telegraphy		Transmission apparatus for radio-telephony, radio-telegraphy, radio-broadcasting or telegraphy	0.06
		1901	Malt extract; food preparations of flour, groats, meal, starch or malt extract	0.06
		8703	Motor cars and other motor vehicles principally designed for the transport of persons	0.05
		8432	Agricultural, horticultural or forestry machinery for soil preparation or cultivation	0.04
		8415	Air conditioning machines, comprising a motor-driven fan and elements for changing the temperature	0.03
		3923	Articles for the conveyance or packing of goods, of plastics; stoppers, lids, caps	0.02
		8701	Tractors (other than tractors of heading 87.09).	0.02
		8471	Automatic data processing machines and units thereof; magnetic or optical readers, machines and units thereof	0.02
		8708	Parts and accessories of the motor vehicles of headings 87.01 to 87.05.	0.02
		8702	Motor vehicles for the transport of ten or more persons, including the driver.	0.01
		8427	Fork-lift trucks; other works trucks fitted with lifting or handling equipment.	0.01
		8418	Refrigerators, freezers and other refrigerating or freezing equipment, electric or other	0.01
		8502	Electric generating sets and rotary converters.	0.01
		7304	Tubes, pipes and hollow profiles, seamless, of iron (other than cast iron) or steel.	0.01
		4820	Registers, account books, note books, order books, receipt books, letter pads, memorandums	0.01
		8430	Other moving, grading, levelling, scraping, excavating, tamping, compacting, extracting	0.01
		8459	Machine-tools (including way-type unit head machines) for drilling, boring, milling, etc	0.00
		8504	Electrical transformers, static converters (for example, rectifiers) and inductors.	0.00
		8515	Electric (including electrically heated gas), laser or other light or photon beam, ultra	0.00
	Tanzania	2 digits		
		84	Nuclear reactors, boilers, machinery and mechanical appliances; parts thereof	0.17

TABLE 8B: INTRA-EAC RE-EXPORTS OF MAJOR TWENTY PRODUCTS, 2015 (US\$, MILLION)

Partner states	Country of destination	Hs Level	Description of Goods	values
	Tanzania	4 Digits		
		8430	Other moving, grading, levelling, scraping, excavating, tamping, compacting, extracting	0.12
		8431	Parts suitable for use solely or principally with the machinery of headings 84.25 to 84.	0.05
	Uganda	2 digits		
		84	Nuclear reactors, boilers, machinery and mechanical appliances; parts thereof	0.14
		96	Miscellaneous manufactured articles	0.13
		87	Vehicles other than railway or tramway rollingstock, and parts and accessories thereof	0.04
		56	Wadding, felt and nonwovens; special yarns; twine, cordage, ropes and cables and articles thereof	0.01
		40	Rubber and articles thereof	0.00
		76	Aluminium and articles thereof	0.00
	90 Optical, photographic, cinematographic, measuring, checking, precision, medical or surgical instruments and apparatus; parts and accessories thereof		0.00	
	Electrical machinery and equipment and parts thereof; sound recorders and reproducers, television image and sound recorders and reproducers, and parts and accessories of such articles		reproducers, television image and sound recorders and reproducers, and parts and	0.00
		4 Digits		
		9603	Brooms, brushes (including brushes constituting parts of machines, appliances or vehicles)	0.13
		8429	Self-propelled bulldozers, angle dozers, graders, levellers, scrapers, mechanical shovels	0.13
		8705	Special purpose motor vehicles, other than those principally designed for the transport	0.02
		8701	Tractors (other than tractors of heading 87.09).	0.02
		5601	Wadding of textile materials and articles thereof; textile fibres, not exceeding 5 mm	0.01
		8451	Machinery (other than machines of heading 84.50) for washing, cleaning, wringing, drying	0.01
		8443	Printing machinery used for printing by means of the printing type, blocks, plates, etc	0.00
		4011	New pneumatic tyres, of rubber.	0.00
		8422	Dish washing machines; machinery for cleaning or drying bottles or other containers	0.00
		7613	Aluminium containers for compressed or liquefied gas.	0.00
		9022	Apparatus based on the use of X-rays or of alpha, beta or gamma radiations	0.00
		4013	Inner tubes, of rubber.	0.00
		8516	Electric instantaneous or storage water heaters and immersion heaters; electric space heaters	0.00



TABLE 8C: INTRA-EAC RE-EXPORTS OF MAJOR TWENTY PRODUCTS FOR 2015 COMPARED TO 2014, (US\$ MILLIONS)

Partner state	Country of destination	Hs Level	Description of Goods	2014	2015	2015/14 '% chang
Uganda	Burundi	2 digits				
		72	Iron and steel	0.47	0.97	105.71
		33	Essential oils & resinoids; perfumery, cosmetic/toilet preparations	0.77	0.69	-10.14
		87	Vehicles other than railway/tramway roll-stock, parts & accessories	0.83	0.44	-47.23
		15	Animal/vegetable fats & oils & their cleavage products, etc	0.20	0.33	61.90
		19	Preparations of cereal, flour, starch/milk; pastry cooks' products	0.22	0.32	46.85
		40	Rubber and articles thereof	0.00	0.23	13885.23
		39	Plastics and articles thereof	0.47	0.23	-52.07
		73	Articles of iron or steel	0.20	0.23	13.27
		63	Other made up textile articles; sets; worn clothing, etc	0.08	0.21	176.80
		85	Electrical machinery equipment parts thereof; sound recorder, etc	0.16	0.20	25.81
		84	Nuclear reactors, boilers, machinery & mechanical applianceparts	0.18	0.19	6.29
		20	Preparations of vegetable, fruit, nuts or other parts of plants	0.05	0.18	230.01
		36	Explosives; pyrotechnic products; matches; pyrop alloy,etc	1.03	0.15	-85.82
		22	Beverages, spirits and vinegar	0.21	0.13	-36.97
		96	Miscellaneous manufactured articles	0.10	0.12	17.82
		48	Paper & paperboard; art of paper pulp, paper/paperboard	0.17	0.12	-30.73
		28	Inorganic chemicals; compounds of precious metals, radioactive elements, etc	0.03	0.10	196.30
		32	Tanning/dyeing extract; tannins & derivatives; pigments, etc	0.05	0.09	90.31
		49	Printed books, newspapers, pictures & other product, etc	0.13	0.08	-36.75
		34	Soap, organic surface-active agents, washing preparations, etc	0.06	0.07	17.03
		4 digits				
		7214	Iron/steel bars and rods, forged, etc (incl. twisted), uncoiled	0.06	0.75	1063.83
		3306	Preparations for oral or dental hygiene (incl. denture fixative)	0.73	0.53	-27.32
		1905	Bread, pastry, cakes, etc; communion wafers, rice paper, etc	0.21	0.32	51.08
		1517	Margarine; edible preparations of animal or vegetable fats or oils, nes	0.16	0.29	77.74
		4011	New pneumatic tyres, of rubber		0.23	-
		8703	Motor cars and other motor vehicles for the transport of persons	0.28	0.20	-28.39
		2002	Tomatoes prepared or preserved otherwise than by vinegar or acetic acid	0.05	0.18	230.01
		7308	Iron/steel structures and parts thereof; plates, rods thereof	0.01	0.17	2262.47
		6305	Sacks and bags, used for packing goods	0.01	0.15	1353.34
		3305	Preparations for use on the hair	0.00	0.14	6986.55
		3901	Polymers of ethylene, in primary forms	0.33	0.14	-59.22
		8438	Machinery, nes, for the industrial preparation of food or drink	0.12	0.12	-1.96
		8502	Electric generating sets and rotary converters	0.11	0.11	0.00
		8705	Special purpose motor vehicles (eg crane, fire-fighting, etc, vehicles)	0.11	-	
		7213	Iron/steel bars and rods, hot-rolled, in irregularly wound coils	0.37	0.09	-74.90
		3605	Matches (excl.pyrotechnic articles of 36.04)	1.03	0.09	-91.13
	İ		NA-k	0.26	0.00	70.00
		8704	Motor vehicles for the transport of goods	0.36	0.08	-76.60

TABLE 8C: INTRA-EAC RE-EXPORTS OF MAJOR TWENTY PRODUCTS FOR 2015 COMPARED TO 2014, (US\$ MILLIONS)

Partner state	Country of destination	Hs Level	Description of Goods	2014	2015	2015/14 '% change
Uganda	Burundi	2 digits				
		4911	Other printed matter, including printed pictures and photographs	0.12	0.08	-36.38
		2804	Hydrogen, rare gases and other non-metals	0.03	0.08	178.75
	Kenya	2 digits		-		
		84	Nuclear reactors, boilers, machinery & mechanical appliance; parts	18.22	22.07	21.12
		70	Glass and glassware	15.40	15.83	2.78
		39	Plastics and articles thereof	11.82	11.86	0.35
		87	Vehicles other than railway/tramway roll-stock, parts & accessories	4.35	7.79	-
		90	Optical photography, cinematography, measuring, checking, precision, etc instruments and apparatus; parts and accessories thereof	1.67	3.56	113.01
		94	Furniture; bedding, mattress, mattress support, cushion, etc	0.08	3.47	4485.67
		73	Articles of iron or steel	2.01	2.47	0.00
		85	Electrical machinery equipment parts thereof; sound recorder, etc	1.90	2.45	28.72
		63	Other made up textile articles; sets; worn clothing, etc	0.69	0.99	44.36
		22	Beverages, spirits and vinegar	0.06	0.27	326.87
		30	Pharmaceutical products	0.03	0.27	789.61
		49	Printed books, newspapers, pictures & other product etc	0.03	0.25	666.71
		38	Miscellaneous chemical products	0.03	0.24	730.74
		88	Aircraft, spacecraft, and parts thereof	0.18	0.21	12.45
		44	Wood and articles of wood; wood charcoal	0.03	0.21	605.24
		48	Paper & paperboard; art of paper pulp, paper/paperboard	0.02	0.17	947.45
		33	Essential oils & resinoids; perfumery, cosmetic/toilet preparations	0.01	0.16	1491.18
		40	Rubber and articles thereof	0.02	0.15	556.91
		29	Organic chemicals	0.06	0.13	117.61
		36	Explosives; pyrotechnic products; matches; pyrop alloy,etc	0.29	0.11	-61.57
		4 digits				
		7010	Carboys, bottles, flasks Ampoules, etc; stoppers, lids, of glass	15.39	15.83	2.88
		8430	Earth moving Machinery, nes; pile-drivers/extractors; snow-ploughs	6.78	15.04	121.82
		3923	Articles for the of goods, of plastics; stoppers, etc, of plastics	11.78	11.74	-0.36
		9406	Prefabricated buildings	0.02	3.43	15525.92
		8431	Parts suitable for use with the machinery of 84.25 to 84.30	6.36	2.62	-58.89
		8701	Tractors (excl. tractors of 87.09)	0.55	2.10	279.62
		8705	Special purpose motor vehicles (eg crane, fire-fighting, etc, vehicles)	1.06	2.04	-
		8716	Trailers and semi-trailers; other vehicles, not mechanically propelled	0.38	1.94	414.02
		9015	Surveying, hydrographic, oceanographic Instruments/appliances, nes	0.70	1.67	139.82
		7304	Tubes, pipes and hollow profiles, seamless, of iron (excl. cast), steel	0.25	1.55	511.97
		8479	Machines and mechanical appliances, having individual functions, nes	0.00	1.54	44104.93
		8704	Motor vehicles for the transport of goods	1.07	0.95	-
		8528	Television receivers (incl. video monitors and video projectors)	0.01	0.93	-

TABLE 8C: INTRA-EAC RE-EXPORTS OF MAJOR TWENTY PRODUCTS FOR 2015 COMPARED TO 2014, (US\$ MILLIONS)

Partner state	Country of destination	Hs Level	Description of Goods	2014	2015	2015/14 '% change
	Kenya	2 digits				
		9030	Instruments For measuring electrical quantities and radiations	0.21	0.92	-
		8429	Self-propelled bulldozers, angle dozers, graders, levellers, etc	1.03	0.87	-
		8703	Motor cars and other motor vehicles for the transport of persons	1.05	0.71	-32.87
		7309	Reservoirs, tanks (excl. for gas) of iron or steel, >=300 l	0.53	0.58	-
		8515	Soldering, brazing, welding and hot metal spraying machines/apparatus	0.02	0.47	2820.19
		9029	Revolution counters, etc; speedometers and tachometers; strobescopes	0.38	0.47	23.67
		8414	Air/vacuum pumps, air/gas compressors and fans; hoods with a fan	0.01	0.45	5967.35
	Rwanda	2 digits				13.27
		17	Sugars and sugar confectionery	6.31	6.01	-4.69
		87	Vehicles other than railway/tramway roll-stock, parts & accessories	2.70	3.97	46.94
		15	Animal/vegetable fats & oils & their cleavage products; etc	2.40	3.01	25.56
		84	Nuclear reactors, boilers, machinery & mechanical appliance; parts	5.13	1.45	-71.67
		10	Cereals	2.10	1.44	-31.53
		72	Iron and steel	0.98	1.05	7.21
		34	Soap, organic surface-active agents, washing preparations, etc	1.37	0.88	-35.68
		19	Preparations of cereal, flour, starch/milk; pastry cooks' products	0.29	0.86	201.27
		85	Electrical machinery equipment parts thereof; sound recorder, etc	0.67	0.77	15.24
		40	Rubber and articles thereof	0.69	0.68	-1.16
		30	Pharmaceutical products	0.12	0.66	438.83
		49	Printed books, newspapers, pictures & other product, etc	0.83	0.63	-23.37
		22	Beverages, spirits and vinegar	1.04	0.57	-45.14
		21	Miscellaneous edible preparations	0.31	0.51	-
		03	Fish & crustacean, mollusc & other aquatic invertebrate	0.22	0.51	132.63
		08	Edible fruit and nuts; peel of citrus fruit or melons	0.14	0.45	216.66
		27	Mineral fuels, oils & product of their distillation,etc	0.46	0.41	-10.93
		76	Aluminium and articles thereof	0.09	0.35	303.93
		36	Explosives; pyrotechnic products; matches; pyrop alloy, etc	1.02	0.22	-78.61
		39	Plastics and articles thereof	0.96	0.18	-80.73
		4 digits				2262.47
		1701	Cane or beet sugar and chemically pure sucrose, in solid form	6.08	6.01	-1.22
		8704	Motor vehicles for the transport of goods	1.39	2.15	-
		1511	Palm oil and its fractions	1.10	1.92	74.85
		1006	Rice	1.93	1.04	-46.47
		1517	Margarine; edible preparations of animal or vegetable fats or oils, nes	0.95	0.87	-8.36
		1905	Bread, pastry, cakes, etc; communion wafers, rice paper, etc	0.27	0.86	213.19
		7213	Iron/steel bars and rods, hot-rolled, in irregularly wound coils	0.13	0.73	453.03
		3402	Non-soap surface-active agents; washing preparations, nes	0.84	0.69	-17.96
		3002	Human blood; animal blood; antisera, etc; vaccines, toxins, etc	0.66	-	-76.60
		4011	New pneumatic tyres, of rubber	0.64	0.65	0.19
		4911	Other printed matter, including printed pictures and photographs	0.74	0.63	-15.08
		8703	Motor cars and other motor vehicles for the transport of persons	0.72	0.59	-18.91

Partner state	Country of destination	Hs Level	Description of Goods	2014	2015	2015/14 '% change
	Rwanda	2 digits				
		8502	Electric generating sets and rotary converters	0.24	0.56	130.68
		8705	Special purpose motor vehicles (eg crane, fire-fighting, etc, vehicles)	0.11	0.52	355.84
		8471	Automatic data processing machines; magnetic readers, nes	0.87	0.50	-42.80
		0304	Fish fillets and other fish meat, fresh, chilled or frozen	0.22	0.49	127.41
		8429	Self-propelled bulldozers, angle dozers, graders, levellers, etc	0.21	0.49	135.46
		0808	Apples, pears and quinces, fresh	0.14	0.40	187.21
		2710	Petroleum oils, etc, (excl. crude); preparations thereof, nes	0.34	0.37	9.96
		2103	Sauces and sauce preparations; mixed condiments and seasonings; mustard	0.21	0.28	35.59
	Tanzania	2 digits				
		84	Nuclear reactors, boilers, machinery & mechanical appliance; parts	1.99	4.54	128.26
		87	Vehicles other than railway/tramway roll-stock, parts & accessories	5.17	3.07	-40.62
		90	Optical, photography, cinematography, measuring, checking, precision, etc instruments and apparatus; parts and accessories thereof	2.59	0.93	-64.19
		15	Animal/vegetable fats & oils & their cleavage products, etc	0.14	0.39	183.45
		85	Electrical machinery equipment parts thereof; sound recorder, etc	0.79	0.38	-52.07
		73	Articles of iron or steel	0.08	0.35	361.66
		38	Miscellaneous chemical products		0.25	-
		63	Other made up textile articles; sets; worn clothing, etc	0.07	0.24	257.66
		28	Inorganic chemicals; compounds of precious metals, radioactive elements, etc	0.19	-	
		25	Salt; sulphur; earth & stone; plastering material; lime & cement	0.18	-	
		29	Organic chemicals		0.14	-
		48	Paper & paperboard; art of paper pulp, paper/paperboard	0.10	0.12	22.96
		82	Tool, implement, cutlery, spoon & fork, of base metal, etc	0.14	0.09	-35.79
		39	Plastics and articles thereof	0.01	0.07	452.06
		64	Footwear, gaiters and the like; parts of such articles	0.02	0.07	254.92
		86	Railway/tramway locomotives, rolling-stock & parts thereof, etc	0.05	-	
		30	Pharmaceutical products	1.07	0.05	-95.51
		94	Furniture; bedding, mattress, mattress support, cushion, etc	0.10	0.04	-59.74
		27	Mineral fuels, oils & product of their distillation, etc	0.05	0.04	-25.29
		24	Tobacco and manufactured tobacco substitutes	0.04	0.03	-8.80
		4 digits				
		8431	Parts suitable for use with the machinery of 84.25 to 84.30	0.66	1.71	159.52
		8703	Motor cars and other motor vehicles for the transport of persons	2.31	1.46	-36.75
		8704	Motor vehicles for the transport of goods	0.97	1.00	3.83
		8426	Derricks; cranes; mobile lifting frames trucks fitted with a crane	0.98	-	
		9015	Surveying, hydrographic, oceanographic instruments/appliances, nes	2.58	0.72	-71.95
		8459	Machine-tools for drilling, boring, milling. by removing metal	0.01	0.64	6483.75
		8429	Self-propelled bulldozers, angle dozers, graders, levellers, etc	0.29	0.60	105.36
		1511	Palm oil and its fractions		0.39	-

TABLE 8C: INTRA-EAC RE-EXPORTS OF MAJOR TWENTY PRODUCTS FOR 2015 COMPARED TO 2014, (US\$ MILLIONS)

Partner state	Country of destination	Hs Level	Description of Goods	2014	2015	2015/14 '% change
	Tanzania	2 digits				
		8702	Public-transport type passenger motor vehicles	0.72	0.34	-52.85
		3808	Insecticides, rodenticides and similar products, for retail sale	0.22	-	
		8701	Tractors (excl. Tractors of 87.09)	0.13	0.20	56.74
		8443	Printing machinery; machines for uses ancillary to printing	0.09	0.18	110.08
		6306	Tarpaulins, etc; tents; sails; camping equipment	0.05	0.17	233.34
		9014	Direction finding compasses; navigational instruments/appliances, nes	0.15	-	
		2827	Chloridesetc; bromidesetc; iodidesetc, nes	0.14	-	
		4819	Cartons, boxes, etc; box files, etc, of paper, paperboard, etc	0.09	0.12	43.65
		8502	Electric generating sets and rotary converters	0.09	0.11	20.04
		7312	Stranded wire, cables of iron or steel, not eclectically insulated	0.10	-	
		8421	Centrifuges; filtering/purifying machinery for liquids or gases	0.09	-	
		7308	Iron/steel structures and parts thereof; plates, rods thereof	0.09	-	
Kenya	Uganda	2 digits				
		27	Mineral fuels, mineral oils and products of their distillation	46.36	16.79	-63.79
		87	Vehicles other than railway or tramway rolling-stock	12.55	14.03	11.84
		10	Cereals.	10.44	14.01	34.19
		84	Nuclear reactors, boilers, machinery and mechanical appliances	15.41	7.98	-48.22
		85	Electrical machinery and equipment and parts thereof	1.56	7.36	371.15
		19	Preparations of cereals, flour, starch or milk; pastry cook's products	4.62	6.06	31.38
		31	Fertilisers.	7.15	2.88	-59.68
		39	Plastics and articles thereof.	3.55	2.43	-31.61
		15	Animal or vegetable fats and oils and their cleavage products;	3.26	2.31	-29.17
		38	Miscellaneous chemical products.	3.52	0.98	-72.08
		48	Paper and paperboard; articles of paper pulp, of paper or of paperboard	0.69	0.88	28.36
		33	Essential oils and resinoids; perfumery, cosmetic	0.45	0.46	2.26
		22	Beverages, spirits and vinegar.	0.39	0.38	-1.37
		44	Wood and articles of wood; wood charcoal.	0.26	0.32	24.28
		28	Inorganic chemicals; organic or inorganic compound	1.02	0.32	-68.87
		34	Soap, organic surface-active agents, washing preparations	0.65	0.28	-57.35
		30	Pharmaceutical products.	7.34	0.24	-96.67
		94	Furniture; bedding, mattresses, mattress supports, cushion, etc	0.27	0.24	-12.65
		72	Iron and steel.	0.58	0.21	-63.95
		64	Footwear, gaiters and the like; parts of such articles	0.79	0.21	-73.68
		4 digits				
		2710	Petroleum oils and oils obtained from bituminous minerals, other than crude; preparation	44.42	16.71	-62.39
		1007	Grain sorghum	9.98	13.85	38.84
		1901	Malt extract; food preparations of flour, etc , nes	3.94	6.06	54.03
		8703	Motor cars and other motor vehicles for the transport of persons	3.48	3.98	14.45
		8701	Tractors (excl. Tractors of 87.09)	2.79	3.50	25.36
		8429	Self-propelled bulldozers, angle dozers, graders, levellers, etc	2.79	3.06	9.76

Partner state	Country of destination	Hs Level	Description of Goods	2014	2015	2015/14 '% change
Kenya	Uganda	4 digits				
		3907	Polyethers and epoxide resins; polyesters, in primary forms	2.36	2.16	-8.32
		8716	Trailers and semi-trailers; other vehicles not mechanically propelled	0.44	2.14	386.61
		1511	Palm oil and its fractions whether or not refined	2.97	2.04	-31.25
		8704	Motor vehicles for the transport of goods	1.87	1.97	5.44
		8544	Insulated wire, cable, etc; optical fibre cables	0.09	1.88	1918.54
		8702	Public-transport type passenger motor vehicles	3.60	1.86	-48.35
		3105	Mineral or chemical fertilizers, nes; other fertilisers	3.29	1.54	-53.25
		8529	Parts suitable for use with the apparatus of 85.25	0.10	1.26	1184.59
		8507	Electric accumulators (incl. separators thereof)	0.06	1.22	1984.21
		3102	Mineral or chemical fertilizers, nitrogenous	3.19	1.17	-63.28
		8427	Fork-lift trucks; works trucks fitted with lifting	0.07	1.15	1642.56
		3808	Insecticides, rodenticides and similar products	2.83	0.84	-70.17
		8413	Pumps for liquids; liquid elevators	0.51	0.75	46.97
		8528	Television receivers (incl. video monitors and video monitors and video projectors)	0.20	0.69	244.22
	Tanzania	2 digits				
		84	Nuclear reactors, boilers, machinery and mechanical appliances	25.27	13.90	-45.01
		85	Electrical machinery and equipment and parts thereof	2.86	11.36	297.68
		27	Mineral fuels, mineral oils and products of their distillation	22.84	10.48	-54.11
		63	Other made up textile articles; sets; worn clothing	0.01	8.39	66905.55
		87	Vehicles other than railway or tramway rolling-stock	3.53	5.23	48.21
		38	Miscellaneous chemical products.	5.78	4.17	-27.80
		90	Optical, photographic, cinematographic, measuring, instruments and apparatus	4.21	4.12	-2.12
		30	Pharmaceutical products.	15.96	2.30	-85.62
		07	Edible vegetables and certain roots and tubers.	0.80	1.79	125.12
		39	Plastics and articles thereof.	1.33	1.74	31.08
		31	Fertilisers.	1.27	1.71	34.90
		73	Articles of iron or steel.	1.55	1.44	-7.34
		15	Animal or vegetable fats and oils and their cleavage products;	0.18	0.85	367.59
		94	Furniture; bedding, mattresses, mattress supports, cushion, etc	1.29	0.65	-49.46
		72	Iron and steel.	0.16	0.63	304.24
		70	Glass and glassware.	0.35	0.56	59.05
		28	Inorganic chemicals; organic or inorganic compounds	0.79	0.43	-46.02
		19	Preparations of cereals, flour, starch or milk; pastry cook's products	0.09	0.41	369.45
		29	Organic chemicals.	0.91	0.40	-56.37
		33	Essential oils and resinoids; perfumery, cosmetic	0.97	0.39	-59.84
		4 digits				
		2710	Petroleum oils and oils obtained from bituminous minerals, other than crude; preparation	22.78	10.38	-54.42
		6306	Tarpaulins, etc; tents; sails; camping equipment	0.00	7.47	#DIV/0!
		8506	Primary cells and primary batteries	0.01	5.62	84739.78
		3808	Insecticides, rodenticides and similar products	5.06	3.42	-32.51

TABLE 8C: INTRA-EAC RE-EXPORTS OF MAJOR TWENTY PRODUCTS FOR 2015 COMPARED TO 2014, (US\$ MILLIONS)

Partner state	Country of destination	Hs Level	Description of Goods	2014	2015	2015/14 '% change
	Tanzania	4 digits				
		8704	Motor vehicles for the transport of goods	1.72	3.28	90.79
		9015	Surveying, hydrographic, oceanographic. instruments	0.46	2.96	538.98
		8431	Parts suitable for use with the machinery of 84.25	13.68	2.29	-83.28
		3004	Medicaments of mixed or unmixed products, for retail sale	15.92	2.23	-85.98
		8429	Self-propelled bulldozers, angle dozers, graders, levellers, etc	3.36	2.02	-39.75
		0713	Dried leguminous vegetables, shelled	0.80	1.79	125.12
		8507	Electric accumulators (incl. separators thereof)	0.20	1.47	640.94
		3105	Mineral or chemical fertilisers, nes; other fertilisers	0.27	1.30	385.45
		8413	Pumps for liquids; liquid elevators	1.39	1.27	-8.70
		9030	Instruments for measuring electrical quantities	0.08	1.00	1236.63
		8426	Derricks; cranes; mobile lifting frames trucks	0.00	0.94	#DIV/0!
		8703	Motor cars and other motor vehicles for the transport of persons	0.46	0.89	94.63
		8541	Diodes, transistors, etc; photosensitive devices;	0.12	0.84	578.92
		1511	Palm oil and its fractions whether or not refined	0.14	0.84	492.58
		8479	Machines and mechanical appliances, having individual functions, nes	0.12	0.82	583.13
		8443	Printing machinery; machines for uses ancillary to printing	0.60	0.81	36.01
	Rwanda	2 digits				
		27	Mineral fuels, mineral oils and products of their distillation	16.65	10.86	-34.77
		85	Electrical machinery and equipment and parts thereof	0.54	2.92	439.30
		63	Other made up textile articles; sets; worn clothing	0.00	2.87	161330.66
		84	Nuclear reactors, boilers, machinery and mechanical appliances	0.79	2.70	240.91
		19	Preparations of cereals, flour, starch or milk; pastry cook's products	0.30	1.74	486.01
		22	Beverages, spirits and vinegar.	0.73	1.23	67.48
		10	Cereals.	0.00	1.07	2480255.44
		73	Articles of iron or steel.	0.23	1.04	347.82
		15	Animal or vegetable fats and oils and their cleavage products;	0.15	0.68	355.04
		39	Plastics and articles thereof.	0.24	0.63	164.89
		31	Fertilisers.	4.58	0.60	-87.00
		38	Miscellaneous chemical products.	0.08	0.26	212.10
		72	Iron and steel.	0.05	0.22	332.97
		33	Essential oils and resinoids; perfumery, cosmetic	0.03	0.16	371.67
		94	Furniture; bedding, mattresses, mattress supports, cushion, etc	0.40	0.15	-62.30
		48	Paper and paperboard; articles of paper pulp, of paper or of paperboard	0.44	0.11	-74.11
		87	Vehicles other than railway or tramway rolling-stock	0.27	0.11	-58.54
		21	Miscellaneous edible preparations.	0.02	0.08	259.68
		30	Pharmaceutical products.	6.57	0.07	-98.95
		32	Tanning or dyeing extracts; tannins and their derivatives; dyes, pigments and other colouring matter; paints and varnishes; putty and other mastics; inks	0.18	0.06	-67.01

Partner state	Country of destination	Hs Level	Description of Goods	2014	2015	2015/14 '% change
	Rwanda	4 digits				
		2710	Petroleum oils and oils obtained from bituminous minerals, other than crude; preparation	16.44	10.78	-34.40
		6306	Tarpaulins, etc; tents; sails; camping equipment	0.00	2.40	#DIV/0!
		1901	Malt extract; food preparations of flour, etc , nes	0.29	1.74	495.03
		1005	Maize(corn)	0.00	1.07	2480255.44
		7323	Table, kitchen or household articles and parts thereof, of aluminium; pot scourers	0.03	1.04	3293.93
		2204	Wine of fresh grapes, (incl. fortified wines)	0.58	0.90	54.67
		8517	Electrical apparatus for line telephony or line telegraphy	0.05	0.78	1631.12
		8429	Self-propelled bulldozers, angle dozers, graders, levellers, etc	0.00	0.67	#DIV/0!
		1511	Palm oil and its fractions whether or not refined	0.11	0.67	520.14
		8544	Insulated wire, cable, etc; optical fibre cables	0.00	0.67	31003.61
		3105	Mineral or chemical fertilizers, nes; other fertilisers	3.35	0.49	-85.46
		6301	Blankets and travelling rugs	0.00	0.47	#DIV/0!
		8413	Pumps for liquids; liquid elevators	0.10	0.43	320.58
		8507	Electric accumulators (incl. separators thereof)	0.00	0.36	42262.88
		3918	Floor, wall or ceiling coverings of plastics	0.00	0.33	#DIV/0!
		2208	Undenatured ethyl alcohol of an alcoholic strength <80%; spirits, etc	0.14	0.32	134.02
		8537	Boards. equipped with two or more apparatus	0.02	0.24	1372.79
		8443	Printing machinery; machines for uses ancillary to printing	0.02	0.23	1021.26
		8502	Electric generating sets and rotary converters	0.17	0.23	32.44
		3808	Insecticides, rodenticides and similar products	0.04	0.23	408.22
	Burundi	2 digits				
		27	Mineral fuels, mineral oils and products of their distillation	8.93	9.00	0.80
		31	Fertilisers.	5.55	5.03	-9.40
		19	Preparations of cereals, flour, starch or milk; pastry cook's products	0.13	1.17	771.24
		21	Miscellaneous edible preparations.	0.54	0.59	8.21
		39	Plastics and articles thereof.	0.08	0.36	359.15
		15	Animal or vegetable fats and oils and their cleavage products;	0.11	0.30	186.90
		30	Pharmaceutical products.	0.22	0.25	9.23
		07	Edible vegetables and certain roots and tubers.	0.13	0.15	20.10
		84	Nuclear reactors, boilers, machinery and mechanical appliances	0.30	0.14	-55.36
		73	Articles of iron or steel.	0.02	0.11	409.91
		22	Beverages, spirits and vinegar.	0.06	0.11	71.22
		63	Other made up textile articles; sets; worn clothing	0.00	0.08	3158.51
		28	Inorganic chemicals; organic or inorganic compound	0.06	0.07	26.75
		29	Organic chemicals.	0.02	0.05	167.03
		38	Miscellaneous chemical products.	0.10	0.04	-53.28
		90	Optical, photographic, cinematographic, measuring, etc	0.08	0.04	-43.32

TABLE 8C: INTRA-EAC RE-EXPORTS OF MAJOR TWENTY PRODUCTS FOR 2015 COMPARED TO 2014, (US\$ MILLIONS)

Partner state	Country of destination	Hs Level	Description of Goods	2014	2015	2015/14 '% change
	Burundi	4 digits				
		17	Sugars and sugar confectionery.	0.09	0.03	-63.87
		87	Vehicles other than railway or tramway rolling-stock	0.19	0.03	-83.90
		10	Cereals.	0.00	0.02	769.37
		11	Products of the milling industry; malt; starches;	0.01	0.02	27.18
		4 digits				
		2710	Petroleum oils and oils obtained from bituminous minerals, other than crude; preparation	8.92	9.00	0.97
		3105	Mineral or chemical fertilisers, nes; other fertilisers	4.98	4.11	-17.50
		1901	Malt extract; food preparations of flour, etc , nes	0.13	1.17	771.24
		3102	Mineral or chemical fertilizers, nitrogenous	0.42	0.86	107.14
		2106	Food preparations not elsewhere specified or included	0.54	0.59	8.21
		1511	Palm oil and its fractions whether or not refined	0.11	0.30	186.90
		3004	Medicaments of mixed or unmixed products, for retail sale	0.22	0.24	9.53
		0713	Dried leguminous vegetables, shelled	0.13	0.15	20.10
		3923	Articles for conveyance or packing of goods, of plastics	0.01	0.14	1420.76
		7323	Table, kitchen or household articles and parts thereof	0.00	0.10	#DIV/0!
		2208	Undenatured ethyl alcohol of an alcoholic strength <80%; spirits, etc	0.02	0.10	419.66
		8414	Air/vacuum pumps, air/gas compressors and fans; hoods with a fan	0.02	0.08	399.22
		6301	Blankets and travelling rugs	0.00	0.07	#DIV/0!
		3104	Mineral or chemical fertilizers, potassic	0.00	0.06	#DIV/0!
		3926	Other articles of plastics, nes	0.00	0.06	1131.82
		3904	Polymers of vinyl chloride and halogenated olefins	0.00	0.05	#DIV/0!
		3808	Insecticides, rodenticides and similar products	0.05	0.04	-25.80
		2903	Halogenated derivatives of hydrocarbons	0.00	0.03	1232.21
		3924	Tableware, kitchenware and toilet articles, of plastics	0.00	0.03	535.37
		1701	Cane or beet sugar and chemically pure sucrose, in solid form	0.09	0.03	-66.85
Rwanda	Kenya	2 digits				
		27	Mineral fuels, mineral oils and products of their distillation; bituminous substances; mineral waxes	12.34	9.40	-23.81
		85	Electrical machinery and equipment and parts thereof; sound recorders and reproducers, television image and sound recorders and reproducers, and parts and accessories of such articles	1.63	0.23	-85.66
		87	Vehicles other than railway or tramway rollingstock, and parts and accessories thereof	1.54	0.18	-88.35
		84	Nuclear reactors, boilers, machinery and mechanical appliances; parts thereof	16.75	0.10	-99.42
		70	Ceramic products	0.00	0.08	0.00
		22	Beverages, spirits and vinegar	0.00	0.08	0.00
		90	Optical, photographic, cinematographic, measuring, checking, precision, medical or surgical instruments and apparatus; parts and accessories thereof	0.35	0.05	-86.71
		42	Articles of leather; saddlery and harness; travel goods, handbags and similar containers; articles of animal gut (other than silk-worm gut	0.00	0.04	0.00
		24	Tobacco and manufactured tobacco substitutes	0.00	0.03	0.00
		71	Natural or cultured pearls, precious or semi-precious stones, precious metals, metals clad with precious metal, and articles	0.00	0.03	0.00
			thereof; imitation jewellery; coin			

Partner state	Country of destination	Hs Level	Description of Goods	2014	2015	2015/14 '% change
Rwanda	Kenya	4 digits				
		73	Articles of iron or steel	1.14	0.02	-98.62
		48	Paper and paperboard; articles of paper pulp, of paper or of paperboard	0.00	0.01	0.00
		61	Articles of apparel and clothing accessories, knitted or crocheted	0.00	0.01	0.00
		62	Articles of apparel and clothing accessories, not knitted or crocheted	0.00	0.01	0.00
		76	Aluminium and articles thereof	0.00	0.01	16294.37
		91	Clocks and watches and parts thereof	0.00	0.01	0.00
		95	Toys, games and sports requisites; parts and accessories thereof	0.00	0.01	0.00
		65	Headgear and parts thereof	0.00	0.00	0.00
		96	Miscellaneous manufactured articles	0.00	0.00	0.00
		4 digits				
		2710	Petroleum oils and oils obtained from bituminous minerals, other than crude; preparation	12.34	9.40	-23.81
		8531	Electric sound or visual signalling apparatus (for example, bells, sirens, etc)	0.01	0.18	1418.74
		8705	Special purpose motor vehicles, other than those principally designed for the transport of persons	1.40	0.14	-90.29
		2208	Undenatured ethyl alcohol of an alcoholic strength by volume of less than 80 % vol; spirits, etc	0.00	0.08	0.00
		7010	Carboys, bottles, flasks, jars, pots, phials, ampoules and other containers, of glass	0.00	0.08	0.00
		8413	Pumps for liquids, whether or not fitted with a measuring device; liquid elevators.	0.00	0.05	0.00
		9004	Spectacles, goggles and the like, corrective, protective or other.	0.00	0.04	0.00
		4202	Trunks, suit-cases, vanity-cases, executive-cases, brief-cases, school satchels	0.00	0.04	0.00
		8415	Air conditioning machines, comprising a motor-driven fan and elements for changing the temperature	0.01	0.03	419.74
		2402	Cigars, cheroots, cigarillos and cigarettes, of tobacco or of tobacco substitutes.	0.00	0.03	0.00
		7117	Imitation jewellery.	0.00	0.03	0.00
		8525	Transmission apparatus for radio-telephony, radio-telegraphy, radio-broadcasting or telegraphy	0.23	0.02	-89.81
		8703	Motor cars and other motor vehicles principally designed for the transport of persons	0.04	0.02	-48.73
		8704	Motor vehicles for the transport of goods.	0.00	0.02	0.00
		3923	Articles for the conveyance or packing of goods, of plastics; stoppers, lids, caps	0.00	0.02	0.00
		8517	Electrical apparatus for line telephony or line telegraphy, including line telephone set	0.05	0.02	-59.27
		4820	Registers, account books, note books, order books, receipt books, letter pads, memorandums	0.00	0.01	0.00
		8423	Weighing machinery (excluding balances of a sensitivity of 5 cg or better)	0.00	0.01	0.00
		9010	Apparatus and equipment for photographic (including cinematographic) laboratories	0.00	0.01	26097.27
		7311	Containers for compressed or liquefied gas, of iron or steel.	0.00	0.01	238.08

TABLE 8C: INTRA-EAC RE-EXPORTS OF MAJOR TWENTY PRODUCTS FOR 2015 COMPARED TO 2014, (US\$ MILLIONS)

Partner state	Country of destination	Hs Level	Description of Goods	2014	2015	2015/14 ' change
	Tanzania	2 digits				
		87	Vehicles other than railway or tramway rollingstock, and parts and accessories thereof	0.18	0.07	-59.15
		85	Electrical machinery and equipment and parts thereof; sound recorders and reproducers, television image and sound recorders and reproducers, and parts and accessories of such articles	0.02	0.04	111.16
		84	Nuclear reactors, boilers, machinery and mechanical appliances; parts thereof	0.20	0.04	-82.62
		27	Mineral fuels, mineral oils and products of their distillation; bituminous substances; mineral waxes	0.00	0.00	518.29
		83	Miscellaneous articles of base metal	0.00	0.00	22.64
		73	Articles of iron or steel	0.00	0.00	-76.26
		39	Plastics and articles thereof	0.00	0.00	-60.28
		48	Paper and paperboard; articles of paper pulp, of paper or of paperboard	0.00	0.00	-81.31
		82	Tools, implements, cutlery, spoons and forks, of base metal; parts thereof of base metal	0.00	0.00	-73.80
		90	Optical, photographic, cinematographic, measuring, checking, precision, medical or surgical instruments and apparatus; parts and accessories thereof	0.00	0.00	0.00
		69	Ceramic products	0.15	0.00	-100.00
		26	Ores, slag and ash	0.05	0.00	-100.00
		92	Musical instruments; parts and accessories of such articles	0.01	0.00	-100.00
		09	Coffee, tea, mate and spices	0.01	0.00	-100.00
		65	Headgear and parts thereof	0.00	0.00	0.00
		63	Other made up textile articles; sets; worn clothing and worn textile articles; rags	0.00	0.00	0.00
		76	Aluminium and articles thereof	0.00	0.00	0.00
		4 digits				
		8704	Motor vehicles for the transport of goods.	0.07	0.07	-2.40
		8502	Electric generating sets and rotary converters.	0.00	0.04	0.00
		8429	Self-propelled bulldozers, angle dozers, graders, levellers, scrapers, mechanical shovels	0.00	0.02	0.00
		8425	Pulley tackles and hoists other than skip hoists; winches and capstans; jacks.	0.00	0.01	8966.76
		8703	Motor cars and other motor vehicles principally designed for the transport of persons	0.09	0.00	-95.38
		8468	Machinery and apparatus for soldering, brazing or welding, whether or not capable of cutting	0.00	0.00	285.51
		2710	Petroleum oils and oils obtained from bituminous minerals, other than crude; preparation	0.00	0.00	518.29
		8515	Electric (including electrically heated gas), laser or other light or photon beam, ultra	0.00	0.00	0.00
		8708	Parts and accessories of the motor vehicles of headings 87.01 to 87.05.	0.00	0.00	0.00
		7309	Reservoirs, tanks, vats and similar containers for any material (other than compressed)	0.00	0.00	0.00

Partner state	Country of destination	Hs Level	Description of Goods	2014	2015	2015/14 '% change
	Tanzania	4 digits				
		8311	Wire, rods, tubes, plates, electrodes and similar products, of base metal	0.00	0.00	0.00
		3917	Tubes, pipes and hoses, and fittings thereof (for example, joints, elbows, flanges)	0.00	0.00	-60.28
		8301	Padlocks and locks (key, combination or electrically operated), of base metal; clasps	0.00	0.00	0.00
		8305	Fittings for loose-leaf binders or files, letter clips, letter corners, paper clips, etc	0.00	0.00	-77.35
		8509	Electro-mechanical domestic appliances, with self-contained electric motor.	0.00	0.00	-93.07
		8309	Stoppers, caps and lids (including crown corks, screw caps and pouring stoppers)	0.00	0.00	0.00
		4820	Registers, account books, note books, order books, receipt books, letter pads, memorandums	0.00	0.00	-81.31
		8204	Hand-operated spanners and wrenches (including torque meter wrenches)	0.00	0.00	0.00
		9024	Machines and appliances for testing the hardness, strength, compressibility, elasticity	0.00	0.00	0.00
		8437	Machines for cleaning, sorting or grading seed, grain or dried leguminous vegetables	0.20	0.00	-100.00
	Uganda	2 digits				
		87	Vehicles other than railway or tramway rollingstock, and parts and accessories thereof	0.20	0.24	18.11
		84	Nuclear reactors, boilers, machinery and mechanical appliances; parts thereof	1.45	0.07	-95.12
		85	Electrical machinery and equipment and parts thereof; sound recorders and reproducers, television image and sound recorders and reproducers, and parts and accessories of such articles	0.01	0.07	945.80
		10	Cereals	0.00	0.05	0.00
		90	Optical, photographic, cinematographic, measuring, checking, precision, medical or surgical instruments and apparatus; parts and accessories thereof	0.00	0.04	83539.00
		89	Ships, boats and floating structures	0.00	0.03	0.00
		70	Ceramic products	0.00	0.02	146045.22
		94	Furniture; bedding, mattresses, mattress supports, cushions and similar stuffed furnishings; lamps and lighting fittings, not elsewhere specified or included; illuminated signs, illuminated name-plates and the like	0.00	0.02	527.69
		33	Essential oils and resinoids; perfumery, cosmetic or toilet preparations	0.08	0.01	-83.59
		22	Beverages, spirits and vinegar	0.03	0.01	-55.14
		39	Plastics and articles thereof	0.00	0.01	87913.36
		49	Printed books, newspapers, pictures and other products of the printing industry; manuscripts, typescripts and plans	0.03	0.01	-82.74
		92	Musical instruments; parts and accessories of such articles	0.00	0.01	0.00
		63	Other made up textile articles; sets; worn clothing and worn textile articles; rags	0.00	0.00	2138.73
		96	Miscellaneous manufactured articles	0.00	0.00	9014.37
		69	Ceramic products	0.00	0.00	0.00
		30	Pharmaceutical products	0.00	0.00	0.00
		19	Preparations of cereals, flour, starch or milk; pastry cooks' products	0.00	0.00	0.00
		73	Articles of iron or steel	0.04	0.00	-99.99
		61	Articles of apparel and clothing accessories, knitted or crocheted	0.00	0.00	-98.29

Partner state	Country of destination	Hs Level	Description of Goods	2014	2015	2015/14 '% change
	Uganda	4 digits				
		8703	Motor cars and other motor vehicles principally designed for the transport of persons	0.03	0.15	377.46
		8525	Transmission apparatus for radio-telephony, radio-telegraphy, radio-broadcasting or telegraphy	0.00	0.06	7459.87
		8704	Motor vehicles for the transport of goods.	0.04	0.06	53.04
		8427	Fork-lift trucks; other works trucks fitted with lifting or handling equipment.	0.04	0.06	42.44
		1006	Rice.	0.00	0.05	0.00
		8904	Tugs and pusher craft.	0.00	0.03	0.00
		8711	Motorcycles (including mopeds) and cycles fitted with an auxiliary motor	0.04	0.03	-27.31
		7010	Carboys, bottles, flasks, jars, pots, phials, ampoules and other containers, of glass	0.00	0.02	0.00
		9403	Other furniture and parts thereof.	0.00	0.02	982.84
		9023	Instruments, apparatus and models, designed for demonstrational purposes	0.00	0.01	0.00
		9015	Surveying (including photogrammetrical surveying), hydrographic, oceanographic, etc	0.00	0.01	0.00
		2203	Beer made from malt.	0.00	0.01	0.00
		3304	Beauty or make-up preparations and preparations for the care of the skin (other than medicinal)	0.00	0.01	618.27
		9013	Liquid crystal devices not constituting articles provided for more specifically in other	0.00	0.01	0.00
		3923	Articles for the conveyance or packing of goods, of plastics; stoppers, lids, caps	0.00	0.01	236136.32
		8471	Automatic data processing machines and units thereof; magnetic or optical readers, machines and units thereof	0.01	0.01	-2.86
		8473	Parts and accessories (other than covers, carrying cases and the like) suitable for use	0.00	0.01	0.00
		4911	Other printed matter, including printed pictures and photographs.	0.00	0.01	26334.85
		9207	Musical instruments, the sound of which is produced, or must be amplified, electrically	0.00	0.01	0.00
		8511	Electrical ignition or starting equipment of a kind used for sparkignition or compression	0.00	0.00	0.00
	Burundi	2 digits				
		27	Mineral fuels, mineral oils and products of their distillation; bituminous substances; mineral waxes	0.72	4.49	520.81
		87	Vehicles other than railway or tramway rolling-stock, and parts and accessories thereof	6.43	3.48	-45.90
		84	Nuclear reactors, boilers, machinery and mechanical appliances; parts thereof	0.36	1.03	183.49
		21	Miscellaneous edible preparations	0.08	0.13	62.98
		85	Electrical machinery and equipment and parts thereof; sound recorders and reproducers, television image and sound recorders and reproducers, and parts and accessories of such articles	0.08	0.12	56.02
		33	Essential oils and resinoids; perfumery, cosmetic or toilet preparations	0.00	0.09	0.00
		90	Optical, photographic, cinematographic, measuring, checking, precision, medical or surgical instruments and apparatus; parts and accessories thereof	0.00	0.05	11131.90
		17	Sugars and sugar confectionery	0.01	0.04	390.87
		48	Paper and paperboard; articles of paper pulp, of paper or of paperboard	0.00	0.03	820.74
		42	Articles of leather; saddlery and harness; travel goods, handbags and similar containers; articles of animal gut (other than silkworm gut	0.00	0.01	8323.16

Partner state	Country of destination	Hs Level	Description of Goods	2014	2015	2015/14 '% chang
	Burundi	4 digits				
		96	Miscellaneous manufactured articles	0.00	0.01	7063.89
		39	Plastics and articles thereof	0.01	0.01	-9.43
		92	Musical instruments; parts and accessories of such articles	0.00	0.00	401.53
		55	Man-made staple fibres	0.00	0.00	0.00
		30	Pharmaceutical products	0.00	0.00	6.39
		61	Articles of apparel and clothing accessories, knitted or crocheted	0.00	0.00	321.19
		22	Beverages, spirits and vinegar	0.00	0.00	0.00
		64	Footwear, gaiters and the like; parts of such articles	0.00	0.00	38.33
		82	Tools, implements, cutlery, spoons and forks, of base metal; parts thereof of base metal	0.00	0.00	-22.58
		44	Wood and articles of wood; wood charcoal	0.00	0.00	0.00
		4 digits				
		2710	Petroleum oils and oils obtained from bituminous minerals, other than crude; preparation	0.72	4.49	527.28
		8703	Motor cars and other motor vehicles principally designed for the transport of persons	5.10	2.37	-53.55
		8429	Self-propelled bulldozers, angle dozers, graders, levellers, scrapers, mechanical shovels	0.03	0.63	2137.19
		8704	Motor vehicles for the transport of goods.	0.49	0.51	4.31
		8705	Special purpose motor vehicles, other than those principally designed for the transport	0.00	0.29	0.00
		8428	Other lifting, handling, loading or unloading machinery (for example, lifts, escalators,	0.00	0.20	0.00
		8702	Motor vehicles for the transport of ten or more persons, including the driver.	0.82	0.20	-75.30
		2103	Sauces and preparations thereof; mixed condiments and mixed seasonings; mustard flour	0.08	0.13	62.98
		8415	Air conditioning machines, comprising a motor-driven fan and elements for changing the t	0.18	0.10	-45.46
		8701	Tractors (other than tractors of heading 87.09).	0.00	0.08	6180.26
		8413	Pumps for liquids, whether or not fitted with a measuring device; liquid elevators.	0.00	0.06	0.00
		3303	Perfumes and toilet waters.	0.00	0.06	0.00
		8502	Electric generating sets and rotary converters.	0.00	0.05	0.00
		9018	Instruments and appliances used in medical, surgical, dental or veterinary sciences	0.00	0.05	0.00
		1704	Sugar confectionery (including white chocolate), not containing cocoa.	0.00	0.04	0.00
		8503	Parts suitable for use solely or principally with the machines of heading 85.01 or 85.02	0.00	0.03	0.00
		3304	Beauty or make-up preparations and preparations for the care of the skin (other than medicinal)	0.00	0.03	0.00
		4818	Toilet paper and similar paper, cellulose wadding or webs of cellulose fibres, etc	0.00	0.03	46245.7
		8528	Reception apparatus for television, whether or not incorporating radio-broadcast receiver	0.07	0.02	-63.66
		8474	Machinery for sorting, screening, separating, washing, crushing, grinding, mixing, etc	0.00	0.02	0.00

Partner state	Country of destination	Hs Level	Description of Goods	2014	2015	2015/14 '% change
Tanzania	Kenya	2Digit				
		87	Vehicles other than railway/tramway roll-stock, parts & accessories	3.27	6.58	101.55
		84	Nuclear reactors, boilers, machinery & mechanical appliance; parts	5.60	9.74	73.79
		27	Mineral fuels, oils & product of their distillation; etc	30.13	9.73	(67.70)
		89	Ships, boats and floating structures	67.03	1.31	(98.04)
		90	Optical, photography, cinematography, measuring, checking, precision, etc instruments and apparatus; parts and accessories thereof	0.73	0.94	29.89
		85	Electrical machinery equipment parts thereof; sound recorder, etc	1.35	0.71	(46.94)
		70	Glass and glassware	0.40	0.20	(51.22)
		73	Articles of iron and steel	0.17	0.19	14.22
		39	Plastics and articles thereof	0.31	0.13	(57.31)
		94	Furniture; bedding, mattress, mattress support, cushion etc	0.03	0.11	241.61
		28	Inorganic chemicals; compounds of precious metals, radioactive elements, etc	0.00	0.10	24,301.04
		34	Soap, organic surface-active agents, washing preparations, etc	0.00	0.10	1,926.79
		38	Miscellaneous chemical products	0.01	0.06	511.89
		86	Railway/tramway locomotives, rolling-stock & parts thereof; etc	0.11	0.06	(45.06)
		22	Beverages, spirits and vinegar	0.01	0.04	516.16
		40	Rubber and articles thereof	0.05	0.02	(60.31)
		72	Iron and steel	0.14	0.02	(87.01)
		82	Tool, implement, cutlery, spoon & fork, of base metal,etc	0.12	0.01	(87.90)
		31	Fertilisers	0.00	0.01	
		25	Salt; sulphur; earth & stone; plastering material; lime & cement	0.00	0.01	64,826.78
		4Digits				
		8704	Motor vehicles for the transport of goods	1.97	4.16	111.33
		2711	Petroleum gases and other gaseous hydrocarbons	29.95	9.70	(67.61)
		8429	Self-propelled bulldozers, angle dozers, graders, levellers, etc	2.64	2.52	(4.73)
		8426	Derricks; cranes; mobile lifting frames trucks fitted with a crane	0.00	2.07	
		8479	Machines and mechanical appliances, having individual functions, nes	0.20	1.73	755.26
		8414	Air/vacuum pumps, air/gas compressors and fans; hoods with a fan	0.15	1.16	652.43
	İ				1.09	135.94
		8431	Parts suitable for use with the machinery of 84.25 to 84.30	0.46	1.09	133.34
		8431 8701	Parts suitable for use with the machinery of 84.25 to 84.30 Tractors (excl. tractors of 87.09)	0.46	0.97	1,689.60
			,			
		8701	Tractors (excl. tractors of 87.09) Surveying, hydrographic, oceanographic instruments/	0.05	0.97	1,689.60
		8701 9015	Tractors (excl. tractors of 87.09) Surveying, hydrographic, oceanographic instruments/appliances, nes	0.05	0.97	1,689.60 49.62
		8701 9015 8905	Tractors (excl. tractors of 87.09) Surveying, hydrographic, oceanographic instruments/appliances, nes Light-vessels, fire-floats, etc; floating docks, platforms for drilling	0.05 0.55 67.03	0.97 0.83 0.66	1,689.60 49.62
		8701 9015 8905 8906	Tractors (excl. tractors of 87.09) Surveying, hydrographic, oceanographic instruments/appliances, nes Light-vessels, fire-floats, etc; floating docks, platforms for drilling Other vessels	0.05 0.55 67.03 0.00	0.97 0.83 0.66 0.65	1,689.60 49.62 (99.01)
		8701 9015 8905 8906 8474	Tractors (excl. tractors of 87.09) Surveying, hydrographic, oceanographic instruments/appliances, nes Light-vessels, fire-floats, etc; floating docks, platforms for drilling Other vessels Machinery for sorting, agglomerating earth, stone, ores, etc	0.05 0.55 67.03 0.00 0.67	0.97 0.83 0.66 0.65 0.46	1,689.60 49.62 (99.01)
		8701 9015 8905 8906 8474 8702	Tractors (excl. tractors of 87.09) Surveying, hydrographic, oceanographic instruments/appliances, nes Light-vessels, fire-floats, etc; floating docks, platforms for drilling Other vessels Machinery for sorting, agglomerating earth, stone, ores, etc Public-transport type passenger motor vehicles	0.05 0.55 67.03 0.00 0.67 0.00	0.97 0.83 0.66 0.65 0.46	1,689.60 49.62 (99.01) (30.74)
		8701 9015 8905 8906 8474 8702 8703	Tractors (excl. tractors of 87.09) Surveying, hydrographic, oceanographic instruments/appliances, nes Light-vessels, fire-floats, etc; floating docks, platforms for drilling Other vessels Machinery for sorting, agglomerating earth, stone, ores, etc Public-transport type passenger motor vehicles Motor cars and other motor vehicles for the transport of persons Trailers and semi-trailers; other vehicles, not mechanically	0.05 0.55 67.03 0.00 0.67 0.00 0.37	0.97 0.83 0.66 0.65 0.46 0.40 0.37	1,689.60 49.62 (99.01) (30.74)

TABLE 8C: INTRA-EAC RE-EXPORTS OF MAJOR TWENTY PRODUCTS FOR 2015 COMPARED TO 2014, (US\$ MILLIONS)

Partner state	Country of destination	Hs Level	Description of Goods	2014	2015	2015/14 '% change
Tanzania	Kenya	2Digit				
		7010	Carboys, bottles, flasks ampoules, etc; stoppers, lids, of glass	0.40	0.20	(51.49)
		8424	Appliances for sprayingliquids/powder; fire extinguishers, etc	0.00	0.16	6,253.30
		8501	Electric motors and generators (excl. generating sets)	0.04	0.15	253.53
	Uganda	2Digit				
		27	Mineral fuels, oils & product of their distillation; etc	4.98	1.22	(75.51)
		10	Cereals	0.00	1.19	
		84	Nuclear reactors, boilers, machinery & mechanical appliance; parts	2.67	1.14	(57.14)
		87	Vehicles other than railway/tramway roll-stock, parts & accessories	2.95	0.71	(75.95)
		79	Zinc and articles thereof	0.07	0.53	635.89
		85	Electrical machinery equipment parts thereof; sound recorder etc	0.33	0.48	47.05
		88	Aircraft, spacecraft, and parts of	0.00	0.27	
		90	Optical, photographic, cinematography, measuring, checking, precision, etc instruments and apparatus	0.61	0.22	(64.18)
		73	Articles of iron and steel	0.14	0.07	(48.41)
		04	Dairy products; birds' eggs; natural honey; edible products nes	0.00	0.07	22,642.17
		48	Paper & paperboard; art of paper pulp, paper/paperboard	0.00	0.07	828,986.80
		17	Sugars and sugar confectionery	0.00	0.03	
		76	Aluminium and articles thereof	0.00	0.03	50,550.12
		63	Other made up textile articles; sets; worn clothing etc	0.18	0.01	(92.25)
		94	Furniture; bedding, mattress, mattress support, cushion. etc	0.00	0.01	1,302.47
		39	Plastics and articles thereof	0.17	0.01	(94.13)
		86	Railway/tramway locomotives, rolling-stock & parts thereof; etc	0.02	0.01	(65.31)
		22	Beverages, spirits and vinegar	0.00	0.01	75,981.31
		65	Umbrellas, walking-sticks, seat-sticks, whips, etc	0.00	0.00	2,553.36
		30	Pharmaceutical products	0.00	0.00	1,799.82
		4Digits				
		2711	Petroleum gases and other gaseous hydrocarbons	4.44	1.22	(72.52)
		1001	Wheat and meslin	0.00	1.18	
		7901	Unwrought zinc	0.00	0.53	
		8429	Self-propelled bulldozers, angle dozers, graders, levellers, etc	0.62	0.50	(19.52)
		8502	Electric generating sets and rotary converters	0.02	0.35	1,477.68
		8430	Earth moving machinery, nes; pile-drivers/extractors; snow-ploughs	0.44	0.30	(31.69)
		8701	Tractors (excl. tractors of 87.09)	0.18	0.29	65.97
		8803	Parts of goods of 88.01 or 88.02	0.00	0.27	
		8704	Motor vehicles for the transport of goods	2.04	0.22	(89.18)
		9015	Surveying, hydrographic, oceanographic Instruments/appliances, nes	0.58	0.21	(63.79)
		8703	Motor cars and other motor vehicles for the transport of persons	0.39	0.11	(72.81)
		8711	Motorcycles (incl. mopeds) and cycles fitted with an auxiliary motor	0.00	0.07	
		8426	Derricks; cranes; mobile lifting frames Trucks fitted with a crane	0.00	0.07	
		0402	Milk and cream, concentrated or sweetened	0.00	0.07	22,642.17

Partner state	Country of destination	Hs Level	Description of Goods	2014	2015	2015/14 '% change
	Uganda	4Digit				
		4801	Newsprint, in rolls or sheets	0.00	0.07	
		8501	Electric motors and generators (excl. generating sets)	0.00	0.06	36,845.68
		8431	Parts suitable for use with the machinery of 84.25 to 84.30	0.62	0.06	(91.09)
		8467	Tools for working in the hand, pneumatic or with non-electric motor	0.00	0.05	32,310.51
		7326	Other articles of iron or steel	0.00	0.05	7,264.36
		8473	Parts and accessories suitable for machines of 84.69 to 84.72	0.32	0.04	(87.58)
	Rwanda	2Digit				
		27	Mineral fuels, oils & product of their distillation, etc	1.49	0.48	(67.55)
		72	Iron and steel	1.25	0.17	(86.62)
		87	Vehicles other than railway/tramway roll-stock, parts & accessories	0.20	0.04	(81.19)
		22	Beverages, spirits and vinegar	0.07	0.03	(51.91)
		73	Articles of iron and steel	0.64	0.02	(97.63)
		69	Ceramic products	0.12	0.01	(90.46)
		84	Nuclear reactors, boilers, machinery & mechanical appliance; parts	0.79	0.00	(99.62)
		40	Rubber and articles thereof	0.08	0.00	(99.74)
		53	Other vegetable textile fibres; paper yarn & woven fabrics of paper yarn	0.00	0.00	
		59	Impregnated, coated, cover/laminated textile fabric, etc	0.02	0.00	(98.91)
		36	Explosives; pyrotechnic products; matches; pyro alloy, etc	0.72	0.00	(100.00)
		28	Inorganic chemicals; compounds of precious metals, radioactive elements, etc	0.05	0.00	(100.00)
		48	Paper & paperboard; art of paper pulp, paper/paperboard	0.00	0.00	(100.00)
		44	Wood and articles of wood; wood charcoal	0.01	0.00	(100.00)
		90	Optical photography, cinematography, measuring, checking, precision, etc instruments and apparatus; parts and accessories thereof	0.03	0.00	(100.00)
		31	Fertilisers	3.85	0.00	(100.00)
		25	Salt; sulphur; earth & stone; plastering material; lime & cement	0.18	0.00	(100.00)
		76	Aluminium and articles thereof	0.67	0.00	(100.00)
		85	Electrical machinery equipment parts thereof; sound recorder, etc	6.11	0.00	(100.00)
		39	Plastics and articles thereof	0.14	0.00	(100.00)
		4Digits				
		2710	Petroleum oils and oils obtained from bituminous minerals, other than crude	0.00	0.28	
		2711	Petroleum gases and other gaseous hydrocarbons	0.98	0.20	-
		7214	Iron/steel bars and rods, forged, etc (incl. twisted), uncoiled	0.00	0.17	
		8704	Motor vehicles for the transport of goods	0.01	0.04	372.89
		2202	Waters (incl. mineral and aerated), with added sugar(incl. sweetened)	0.03	0.02	(39.80)
		2203	Beer made from malt	0.04	0.02	(60.10)
		7311	Containers for compressed or liquefied gas, of iron or steel	0.00	0.01	
		6908	Glazed ceramic flags, paving, hearth or wall tiles; mosaic cubes, etc	0.02	0.01	(45.71)
		8428	Other lifting, handling, loading or unloading machinery	0.00	0.00	51,309.46
		8432	Machinery for soil preparation/cultivation; lawn/sports-ground rollers	0.00	0.00	

Partner state	Country of destination	Hs Level	Description of Goods	2014	2015	2015/14 '% change
	Rwanda	2 digits				
		8474	Machinery for sorting, agglomerating earth, stone, ores, etc	0.01	0.00	(96.64)
		5911	Textile products and articles, for technical uses, specified in note 7	0.02	0.00	(98.91)
		8430	Earth moving machinery, nes; pile-drivers/extractors; snow-ploughs	0.11	0.00	(99.82)
		4011	New pneumatic tyres, of rubber	0.00	0.00	(88.43)
		5310	Woven fabrics of jute or of other textile bast fibres, of 53.03	0.00	0.00	
		7315	Chain and parts thereof, or iron or steel	0.00	0.00	
		8544	Insulated wire, cable, etc; optical fibre cables	0.04	0.00	(100.00)
		8437	Machines for cleaning seed; milling machinery	0.01	0.00	(100.00)
		8424	Appliances for sprayingliquids/powder; fire extinguishers, etc	0.00	0.00	(100.00)
		2520	Gypsum; anhydrite; plasters	0.01	0.00	(100.00)
	Burundi	2Digit				
		27	Mineral fuels, oils & product of their distillation; etc	1.52	1.10	(27.53)
		87	Vehicles other than railway/tramway roll-stock, parts & accessories	0.95	0.34	(63.78)
		15	Animal/vegetable fats & oil & their cleavage products; etc	0.00	0.28	
		84	Nuclear reactors, boilers, machinery & mechanical appliance; parts	7.22	0.21	(97.03)
		22	Beverages, spirits and vinegar	0.03	0.12	287.06
		85	Electrical machinery equipment parts thereof; sound recorder, etc	0.06	0.04	(37.63)
		90	Optical, photography, cinematography, measuring, checking, precision, etc instruments and apparatus; parts and accessories thereof	0.00	0.02	1,343.93
		48	Paper & paperboard; art of paper pulp, paper/paperboard	0.00	0.02	
		31	Fertilisers	1.64	0.02	(99.01)
		70	Glass and glassware	0.00	0.01	
		38	Miscellaneous chemical products	0.00	0.01	
		40	Rubber and articles thereof	0.00	0.00	(100.00)
		82	Tool, implement, cutlery, spoon & fork, of base metal, etc	3.83	0.00	(100.00)
		94	Furniture; bedding, mattress, mattress support, cushion, etc	0.00	0.00	(100.00)
		10	Cereals	0.01	0.00	(100.00)
		83	Miscellaneous articles of base metal	0.02	0.00	(100.00)
		86	Railway/tramway locomotives, rolling-stock & parts thereof; etc	0.00	0.00	(100.00)
		36	Explosives; pyrotechnic products; matches; pyro alloy; etc	0.07	0.00	(100.00)
		25	Salt; sulphur; earth & stone; plastering material; lime & cement	0.02	0.00	(100.00)
		73	Articles of iron and steel	0.12	0.00	(100.00)
		4Digits				
		2710	Petroleum oils and oils obtained from bituminous minerals, other than crude	1.25	0.94	(24.78)
		1511	Palm oil and its fractions whether or not refined not chemically modified	0.00	0.28	
		8704	Motor vehicles for the transport of goods	0.28	0.27	(5.76)
		2711	Petroleum gases and other gaseous hydrocarbons	0.28	0.17	(39.99)
		8429	Self-propelled bulldozers, angle dozers, graders, levellers, etc	0.28	0.16	(40.47)

Partner state	Country of destination	Hs Level	Description of Goods	2014	2015	2015/14 '% change
	Burundi	4Digit				1 7 0
		2202	Waters (incl. mineral and aerated), with added sugar(incl. sweetened)	0.00	0.10	
		8413	Pumps for liquids; liquid elevators	0.00	0.05	277,489.58
		8502	Electric generating sets and rotary converters	0.04	0.04	(5.65)
		8711	Motorcycles (incl. mopeds) and cycles fitted with an auxiliary motor	0.00	0.04	
		8705	Special purpose motor vehicles (eg crane, fire-fighting, etc, vehicles)	0.12	0.03	(77.76)
		9028	Gas, liquid or electricity supply or production meters	0.00	0.02	
		4802	Uncoated paper, for writing in rolls or sheets; hand-made paper	0.00	0.02	
		3105	Mineral or chemical fertilizers, nes; other fertilizers; goods =<10kg	1.46	0.02	(98.89)
		2203	Beer made from malt	0.03	0.02	(48.49)
		7010	Carboys, bottles, flasks ampoules, etc; stoppers, lids of glass	0.00	0.01	
		8701	Tractors (excl. tractors of 87.09)	0.01	0.01	(53.72)
		3820	Anti-freezing preparations and prepared de-icing fluids	0.00	0.01	
		8716	Trailers and semi-trailers; other vehicles, not mechanically propelled	0.02	0.01	(67.69)
		8538	Parts suitable for use with the apparatus of 85.35, 85.36 or 85.37	0.01	0.00	(100.00)
		8482	Ball or roller bearings	0.00	0.00	(100.00)
Burundi	Kenya	2 digits				
		70	Ceramic products	0.04	0.01	(68.69)
		39	Plastics and articles thereof	0.04	0.01	(70.46)
		4 Digits				
		7010	Carboys, bottles, flasks, jars, pots, phials, ampoules and other containers, of glass,	0.04	0.01	(68.69)
		3923	Articles for the conveyance or packing of goods, of plastics; stoppers, lids, caps	0.04	0.01	(70.21)
	Rwanda	2 digits				
		70	Ceramic products	0.81	0.30	(63.11)
		84	Nuclear reactors, boilers, machinery and mechanical appliances; parts thereof	0.25	0.12	(50.02)
		87	Vehicles other than railway or tramway rollingstock, and parts and accessories thereof	0.00	0.10	291,422.88
		85	Electrical machinery and equipment and parts thereof; sound recorders and reproducers, television image and sound recorders and reproducers, and parts and accessories of such articles	0.04	0.08	102.16
		19	Preparations of cereals, flour, starch or milk; pastry cooks' products	0.02	0.06	265.62
		39	Plastics and articles thereof	0.24	0.02	(90.69)
		73	Articles of iron or steel	0.05	0.01	(79.87)
		48	Paper and paperboard; articles of paper pulpof paper or of paperboard	0.01	0.01	17.23
		40	Rubber and articles thereof	0.01	0.00	(60.97)
		96	Miscellaneous manufactured articles	0.00	0.00	318.17
		92	Musical instruments; parts and accessories of such articles	0.03	0.00	(94.78)
		95	Toys, games and sports requisites; parts and accessories thereof	0.00	0.00	140.89
		90	Optical, photographic, cinematographic, measuring, checking, precision, medical or surgical instruments and apparatus; parts and accessories thereof	0.00		

Partner state	Country of destination	Hs Level	Description of Goods	2014	2015	2015/14 '% change
	Rwanda	2 digits				
		82	Tools, implements, cutlery, spoons and forks, of base metal; parts thereof of base metal	0.03	0.00	(99.62)
		4 Digits	-			
		7010	Carboys, bottles, flasks, jars, pots, phials, ampoules and other containers, of glass	0.81	0.30	(63.11)
		8525	Transmission apparatus for radio-telephony, radio-telegraphy, radio-broadcasting or telegraphy	0.06		
		1901	Malt extract; food preparations of flour, groats, meal, starch or malt extract	0.06		
		8703	Motor cars and other motor vehicles principally designed for the	0.46	0.05	(90.06)
			transport of persons			
		8432	Agricultural, horticultural or forestry machinery for soil preparation or cultivation	0.01	0.04	358.09
		8415	Air conditioning machines, comprising a motor-driven fan and elements for changing the temperature	0.03		
		3923	Articles for the conveyance or packing of goods, of plastics; stoppers, lids, caps	0.22	0.02	(90.39)
		8701	Tractors (other than tractors of heading 87.09).	0.02		
		8471	Automatic data processing machines and units thereof; magnetic or optical readers, machines and units thereof	0.02		
		8708	 	0.22	0.02	(02.07)
			Parts and accessories of the motor vehicles of headings 87.01 to 87.05.			(92.07)
		8702	Motor vehicles for the transport of ten or more persons, including the driver.	0.13	0.01	(88.59)
		8427	Fork-lift trucks; other works trucks fitted with lifting or handling equipment.	0.01		
		8418	Refrigerators, freezers and other refrigerating or freezing equipment, electric or other	0.01		
		8502	Electric generating sets and rotary converters.	0.03	0.01	(67.48)
		7304	Tubes, pipes and hollow profiles, seamless, of iron (other than cast iron) or steel.	0.01		
		4820	Registers, account books, note books, order books, receipt books, letter pads, memorandums	0.01		
		8430	Other moving, grading, levelling, scraping, excavating, tamping, compacting, extracting	0.05	0.01	(88.89)
		8459	Machine-tools (including way-type unit head machines) for drilling, boring, milling, etc	0.01	0.00	(52.14)
		8504	Electrical transformers, static converters (for example, rectifiers) and inductors.	0.00		
		8515	Electric (including electrically heated gas), laser or other light or photon beam, ultra	0.00		
	Tanzania	2 digits				
		84	Nuclear reactors, boilers, machinery and mechanical appliances; parts thereof	1.07	0.17	(84.04)
		4 Digits	-			
		8430	Other moving, grading, levelling, scraping, excavating, tamping, compacting, extracting	0.05	0.12	143.60
		8431	Parts suitable for use solely or principally with the machinery of headings 84.25 to 84.	0.17	0.05	(69.31)

Partner state	Country of destination	Hs Level	Description of Goods	2014	2015	2015/14 '% change
	Uganda	2Digit				
		84	Nuclear reactors, boilers, machinery and mechanical appliances; parts thereof	1.07	0.14	(87.14)
		96	Miscellaneous manufactured articles	0.00	0.13	17,970.99
		87	Vehicles other than railway or tramway rollingstock,and parts and accessories thereof	2.21	0.04	(98.41)
		56	Wadding, felt and nonwovens; special yarns; twine, cordage, ropes and cables and articles thereof		0.01	
		40	Rubber and articles thereof	0.01	0.00	(66.36)
		76	Aluminium and articles thereof	0.01	0.00	(66.26)
		90	Optical, photographic, cinematographic, measuring, checking, precision, medical or surgical instruments and apparatus; parts and accessories thereof	0.00	0.00	
		85	Electrical machinery and equipment and parts thereof; sound recorders and reproducers, television image and sound recorders and reproducers, and parts and accessories of such articles	0.01	0.00	(97.51)
		4 Digits				
		9603	Brooms, brushes (including brushes constituting parts of machines, appliances or vehicles)		0.13	
		8429	Self-propelled bulldozers, angle dozers, graders, levellers, scrapers, mechanical shovels	0.03	0.13	379.22
		8705	Special purpose motor vehicles, other than those principally designed for the transport of persons	0.12	0.02	(82.84)
		8701	Tractors (other than tractors of heading 87.09).		0.02	
		5601	Wadding of textile materials and articles thereof; textile fibres, not exceeding 5 mm in		0.01	
		8451	Machinery (other than machines of heading 84.50) for washing, cleaning, wringing, drying		0.01	
		8443	Printing machinery used for printing by means of the printing type, blocks, plates, etc		0.00	
		4011	New pneumatic tyres, of rubber.	0.01	0.00	(69.94)
		8422	Dish washing machines; machinery for cleaning or drying bottles or other containers; etc		0.00	
		7613	Aluminium containers for compressed or liquefied gas.	0.00		
		9022	Apparatus based on the use of X-rays or of alpha, beta or gamma radiations		0.00	
		4013	Inner tubes, of rubber.		0.00	
		8516	Electric instantaneous or storage water heaters and immersion Heaters,etc	0.00		

Partner state	Country of destination	Hs Level	Description of Goods	2014	2015	2015/14 '% change
	Rwanda	2 digits				
		85	Electrical machinery and equipment and parts thereof; sound recorders and reproducers, television image and sound recorders and reproducers, and parts and accessories of such articles	0.04	0.08	102.16
		19	Preparations of cereals, flour, starch or milk; pastry cooks' products	0.02	0.06	265.62
		39	Plastics and articles thereof	0.24	0.02	(90.69)
		73	Articles of iron or steel	0.05	0.01	(79.87)
		48	Paper and paperboard; articles of paper pulpof paper or of paperboard	0.01	0.01	17.23
		40	Rubber and articles thereof	0.01	0.00	(60.97)
		96	Miscellaneous manufactured articles	0.00	0.00	318.17
		92	Musical instruments; parts and accessories of such articles	0.03	0.00	(94.78)
		95	Toys, games and sports requisites; parts and accessories thereof	0.00	0.00	140.89
		90	Optical, photographic, cinematographic, measuring, checking, precision, medical or surgical instruments and apparatus; parts and accessories thereof	0.00		
		82	Tools, implements, cutlery, spoons and forks, of base metal; parts thereof of base metal	0.03	0.00	(99.62)
		4 Digits				
		7010	Carboys, bottles, flasks, jars, pots, phials, ampoules and other containers, of glass	0.81	0.30	(63.11)
		8525	Transmission apparatus for radio-telephony, radio-telegraphy, radio-broadcasting or telegraphy	0.06		
		1901	Malt extract; food preparations of flour, groats, meal, starch or malt extract	0.06		
		8703	Motor cars and other motor vehicles principally designed for the transport of persons	0.46	0.05	(90.06)
		8432	Agricultural, horticultural or forestry machinery for soil preparation or cultivation	0.01	0.04	358.09
		8415	Air conditioning machines, comprising a motor-driven fan and elements for changing the temperature	0.03		
		3923	Articles for the conveyance or packing of goods, of plastics; stoppers, lids, caps	0.22	0.02	(90.39)
		8701	Tractors (other than tractors of heading 87.09).	0.02		
		8471	Automatic data processing machines and units thereof; magnetic or optical readers, machines and units thereof	0.02		
		8708	Parts and accessories of the motor vehicles of headings 87.01 to 87.05.	0.22	0.02	(92.07)
		8702	Motor vehicles for the transport of ten or more persons, including the driver.	0.13	0.01	(88.59)
		8427	Fork-lift trucks; other works trucks fitted with lifting or handling equipment.	0.01		
		8418	Refrigerators, freezers and other refrigerating or freezing equipment, electric or other	0.01		
		8502	Electric generating sets and rotary converters.	0.03	0.01	(67.48)
		7304	Tubes, pipes and hollow profiles, seamless, of iron (other than cast iron) or steel.	0.01		
		4820	Registers, account books, note books, order books, receipt books, letter pads, memorandums	0.01		
		8430	Other moving, grading, levelling, scraping, excavating, tamping, compacting, extracting	0.05	0.01	(88.89)

Partner state	Country of destination	Hs Level	Description of Goods	2014	2015	2015/14 '% change
	Burundi	2Digit				
		8459	Machine-tools (including way-type unit head machines) for drilling, boring, milling, etc	0.01	0.00	(52.14)
		8504	Electrical transformers, static converters (for example, rectifiers) and inductors.	0.00		
		8515	Electric (including electrically heated gas), laser or other light or photon beam, ultra	0.00		
	Tanzania	2 digits				
		84	Nuclear reactors, boilers, machinery and mechanical appliances; parts thereof	1.07	0.17	(84.04)
		4 Digits	-			
		8430	Other moving, grading, levelling, scraping, excavating, tamping, compacting, extracting	0.05	0.12	143.60
		8431	Parts suitable for use solely or principally with the machinery of headings 84.25 to 84.	0.17	0.05	(69.31)
	Uganda	2 digits				
		84	Nuclear reactors, boilers, machinery and mechanical appliances; parts thereof	1.07	0.14	(87.14)
		96	Miscellaneous manufactured articles	0.00	0.13	17,970.99
		87	Vehicles other than railway or tramway rollingstock, and parts and accessories thereof	2.21	0.04	(98.41)
		56	Wadding, felt and nonwovens; special yarns; twine, cordage, ropes and cables and articles thereof		0.01	
		40	Rubber and articles thereof	0.01	0.00	(66.26)
		76	Aluminium and articles thereof		0.00	
		90	Optical, photographic, cinematographic, measuring, checking, precision, medical or surgical instruments and apparatus; parts and accessories thereof	0.00		
		85	Electrical machinery and equipment and parts thereof; sound recorders and reproducers, television image and sound recorders and reproducers, and parts and accessories of such articles	0.01	0.00	(97.51)
		4 Digits				
		9603	Brooms, brushes (including brushes constituting parts of machines, appliances or vehicles)		0.13	
		8429	Self-propelled bulldozers, angle dozers, graders, levellers, scrapers, mechanical shovels	0.03	0.13	379.22
		8705	Special purpose motor vehicles, other than those principally designed for the transport of persons	0.12	0.02	(82.84)
		8701	Tractors (other than tractors of heading 87.09).		0.02	
		5601	Wadding of textile materials and articles thereof; textile fibres, not exceeding 5 mm in		0.01	
		8451	Machinery (other than machines of heading 84.50) for washing, cleaning, wringing, drying		0.01	
		8443	Printing machinery used for printing by means of the printing type, blocks, plates, etc		0.00	
		4011	New pneumatic tyres, of rubber.	0.01	0.00	(69.94)
		8422	Dish washing machines; machinery for cleaning or drying bottles or other containers; etc		0.00	
		7613	Aluminium containers for compressed or liquefied gas.	0.00		
		9022	Apparatus based on the use of X-rays or of alpha, beta or gamma radiations		0.00	
		4013	Inner tubes, of rubber.		0.00	
		8516	Electric instantaneous or storage water heaters and immersion Heaters,etc	0.00		

TABLE 9A: IMPORTS OF SENSITIVE PRODUCTS FROM EAC COUNTRIES, 2013-2015, (US\$ MILLION)

	8704	8506	8309	6309	6305	6302	6211	5514	5513	5212	5211	5210	5209	5208	4421	3605	3307	3303	2523	2403	2402	2203	1701	1102	1101	1006	1005	1001	0402	0401	HS Subheading
TOTAL	Motor vehicles for the transport of goods	Primary cells and primary batteries	Stoppers, caps and lids		Sacks and bags, used for packing goods	Bed linen, table linen, toilet linen and kitchen linen	Track suits, ski suits and swimwear; other than garments	Woven fabrics, <85% synthetic fibres,	Woven fabrics, <85% synthetic staple fibres,	Other woven fabrics of cotton, nes	Woven cotton fabrics with man-made fibres, with	Woven cotton fabrics with man-made fibres	Woven fabrics of cotton, with >=85% cotton, >=200g/m2	Woven fabrics of cotton, with >=85% cotton, but <200g/m2	Other articles of wood	Matches, other than pyrotechnic articles of heading no 3604	Shaving preparations, personal deodorants, etc,	Perfumes and toilet water	Portland cement, aluminous cement, persulphate cement, etc	Other manufactured tobacco and substitutes; etc	Cigars, cigarillos, cigarettes, etc,	Beer made from malt	Cane or beet sugar and chemically pure sucrose, in solid form	Cereal flours, (excl. Wheat or meslin)	Wheat flour	Rice	Maize(corn)	Wheat and meslin	Milk and cream, concentrated or sweetened	Milk and cream, not concentrated or sweetened	Description of Goods
84.0	4.1	0.1	6.6	0.2	2.5	0.1	0.1	0.1	0.8	0.0	0.0	0.0	'	0.4	0.0	'	0.1	0.0	39.0	0.0	8.8	12.4	0.4	0.1	0.4	3.3	0.6	1.5	0.9	1.8	Uganda 2013
105.6	1.6	0.1	6.8	0.2	3.3	0.0	0.0	0.1	1.1	0.0	0.0	0.0	0.0	0.7	0.0	0.0	0.3	0.1	51.4	0.0	9.6	14.9	0.2	1.0	0.8	8.8	0.5	1.2	0.8	2.0	2014
_	2.8	0.0	6.3	0.1	6.0	0.0	0.0	0.1	0.5	0.0	0.0	0.0	0.0	1.0	0.0		0.3	0.1	39.3	0.0	9.1	13.7	0.2	0.1	0.5	5.9	1.0	0.1	0.3	0.8	2015
(16.4)	82.3	(69.7)	(8.2)	(69.9)	80.1	75.5	155.4	6.2	(50.9)	14,827.8	(49.1)	(88.5)	294.8	37.3	(64.9)	(100.0)	28.2	77.3	(23.5)	52.1	(5.0)	(8.4)	7.0	(90.4)	(44.5)	(33.5)	104.3	(88.3)	(69.2)	(58.6)	Tanzania % change
49.9	10.2	0.3	4.5	0.4	0.8	0.0	0.0	0.0	0.0	0.1	0.0	0.0		0.1	0.0	0.2	0.1	0.0	13.3	1	0.6	0.0	0.0	0.8	0.0	1	12.2	1	0.0	6.3	2013
51.7	8.0	0.7	9.9	0.4	1.9	0.0	0.1	0.0	0.0	0.0	0.0	0.0	0.0	0.0	0.0	0.3	0.0	0.4	17.0	0.0	0.7	0.2	0.0	0.0	0.0	0.0	1.8	0.0	0.6	9.5	2014
17.7	2.1	0.0	5.8	0.0	1.0	0.0	0.0	1	0.0	0.0	'	'		0.0	0.0	0.2	0.1	0.0	2.0	0.0	0.6	0.1	0.0	0.3	0.0	0.0	1.6	0.0	0.4	3.4	Kenya . 2015
(65.8)	(74.1)	(99.9)	(41.5)	(87.6)	(46.7)	196.5	(73.7)	(100.0)	2,738.7	84.0	(100.0)	(100.0)	(100.0)	(74.1)	(97.4)	(50.7)	27.0	(99.7)	(88.3)	(55.9)	(10.1)	(37.9)	4.3	658.6	746.7	553.3	(11.5)	12,801.4	(29.0)	(64.5)	Rwanda % change
32.1		0.1	1	0.3	1	1	0.0		1		0.8	'	'	1		0.1	1	1	1	1	0.0	1	ω .∞	1	0.1	0.8	6.0	-	14.2	5.9	2013
	0.0	0.0	'	0.2	7.3	0.2	'	1		0.0	1.1	'		0.1	0.0	0.0	0.0	0.0	0.0	1	0.0	0.6	24.9	0.3	3.6	6.0	92.2	-	18.3	6.7	2014
5 144.4		1		0.3	7.0	0.1	'	ı	1		0.2	'	0.0	0.1	0.0		0.0		2.5		0.1	0.3	17.6	1.9	2.0	0.9	75.6		25.7	10.1	Burundi 2015
_	(100.0)	(100.0)	1	24.0	(3.8)	(36.9)	1	•	1	(100.0)	(84.4)	'	1	43.6	(71.3)	(100.0)	54.5	(100.0)	201,406.2	1	213.1	(50.2)	(29.4)	487.6	(43.6)	(85.5)	(18.0)	1	40.5	51.1	% change
91.2	0.0	0.1	0.1	0.3	1.8	0.2	0.0	0.0	0.0	0.0	0.0	0.0	0.0	0.2	0.1	0.1	0.2	0.1	2 66.8	1	4.6	0.7	0.4	0.8	0.0	2.3	8.5	3.2	0.0	0.6	2013
131.6	0.0	0.0	0.3	0.2	2.5	0.2	0.0	0.0	0.2	0.0	0.0	0.0	0.0	0.4	0.0	0.1	0.1	0.1	84.8	1	5.4	1.2	10.5	1.1	0.6	2.3	20.0	0.7	0.1	0.7	2014
	0.0	0.1	2.7	0.2	2.9	0.2	0.0	0.0	0.1	0.0	0.0	0.0	0.0	0.2	0.0	0.3	0.0	0.2	80.4	0.0	3.8	1.0	1.2	1.6	0.1	1.9	13.8	0.8	0.1	0.7	2015
_	131.0	409.6	780.6	18.6	15.7	21.7	166.6	74.8	(56.1)	56.6	(73.3)	218.8	(64.4)	(46.5)	(71.9)	165.3	(73.5)	74.2	(5.2)	ı	(29.0)	(10.1)	(88.7)	53.0	(90.9)	(20.1)	(31.0)	6.7	(30.0)	6.1	5 % change
28.6	0.3	0.0	0.0	0.1	0.9	0.1	0.0	0.0	0.0	0.0	0.0	0.1	0.0	0.0	0.0	0.1	0.0	0.0	12.2	0.0	0.8	0.6	0.0	0.9	0.2	7.5	2.1	1.7	0.0	1.0	2013
27.5	0.5	0.0	0.2	0.2	0.8	0.0	0.0	0.0	0.0	0.0	0.0	0.0	0.0	0.0	0.0	0.0	0.0	0.0	14.9	0.1	0.1	0.4	0.1	1.0	0.0	6.0	2.7	0.0	0.0	0.4	2014
21.0	(0.0	1.7	0.2	1.0	0.3	0.0	0.0	0.0	0.0	0.0	0.0	0.0	0.0		0.0			9.3	0.5			0.0	1.0	0.0	3.6	2.8	0.0	0.1	0.5	2015
	(100.0)	(79.5)	914.4	7.9	26.0	1,881.6	142.6	3,740.8	1,072.2	100.2	(29.8)	(75.6)	1,267.3	1,242.4	(100.0)	2,201.5	(100.0)	(100.0)	(37.6)	351.1	(100.0)	(100.0)	(88.7)	(0.7)	(82.4)	(40.7)	2.1	(25.5)	297.8	16.3	change



TABLE 9B: IMPORTS OF SENSITIVE PRODUCTS FROM NON-EAC COUNTRIES, 2013 TO 2015 (US\$ MILLION)

	8704	8506	8309	6309	6305	6302	6211	5514	5513	5212	5211	5210	5209	5208	4421	3605	3307	3303	2523	2403	2402	2203	1701	1102	1101	1006	1005	1001	0403	0402	Subheading	HS.
TOTAL	Motor vehicles for the transport of goods	Primary cells and primary batteries	Stoppers, caps and lids, capsules for bottles. of base metal	Worn clothing and other worn articles	Sacks and bags, used for packing goods	Bed linen, table linen, toilet linen and kitchen linen	Track suits, ski suits and swimwear; other than garments	Woven fabrics, <85% synthetic fibres, mixed with cotton,	Woven fabrics, <85% synthetic staple fibres, with cotton,	Other woven fabrics of cotton, nes	Woven cotton fabrics with man- made fibres, with <85% cotton,	Woven fabric of cotton containing <85% weight of cotton,	Woven fabric of cotton containing >=85% weight of cotton,	Woven fabrics of cotton, with >=85% cotton, but <200g/m2	Other articles of wood	Matches (excl.pyrotechnic articles of 36.04)	Shaving preparations, personal deodorants, etc	Perfumes and toilet water	Portland cement, aluminous cement, persulphate cement, etc	Other manufactured tobacco and substitutes; c	Cigars, cigarillos, cigarettes, etc,	Beer made from malt	Cane or beet sugar and chemically pure sucrose, in solid form	Cereal flours, (excl. Wheat or meslin)	Wheat or meslin flour	Rice	Maize(corn)	Wheat and meslin	sweetened	or sweetened Milk and cream concentrated or		Description of Goods
594.8	108.3	9.1	1.1	61.2	4.2	4.2	0.5	1.3	4.4	0.1	0.0	0.0	0.1	5.3	0.2	2.3	1.5	2.1	45.8	0.1	0.5	3.6	127.5	0.0	1.6	52.1	0 1	156.3		1.5	2013	Llganda
605.7	133.0	10.3	0.5	69.9	4.0	3.5	0.3	1.5	5.3	0.2	0.1	0.2	0.1	4.7	0.2	0.9	1.8	2.0	45.1	0.1	0.5	3.2	87.6	0.1	1.1	62.9	0.4	164.9		1.2	2014	Tanzania
564.1	157.9	8.2	1.0	66.8	4.0	3.7	0.2	1.0	6.7	0.0	0.0	0.2	0.0	7.2	0.2	0.6	1.3	1.5	52.9	0.1	0.6	1.6	80.9	0.1	0.5	42.4	0 2	122.8	2		2015	Kenya
-0.1	0.2	-0.2	1.2	0.0	0.0	0.1	-0.3	-0.3	0.3	-1.0	-1.0	-0.3	-0.9	0.5	-0.1	-0.3	-0.3	-0.2	0.2	-0.2	0.1	-0.5	-0.1	0.1	-0.6	-0.3	-0.2	-0.3		0.0	% change	Uganda Tanzania Kenya Rwanda
1006.4	254.7	19.7	1.0	61.2	5.5	4.9	2.7	2.5	1.5	0.4	0.7	0.5	1.4	12.6	0.9	2.1	2.1	2.1	91.1	0.0	25.5	4.2	132.7	0.2	0.4	33.7	26.2	311.7		1 8 1		
1006.4 967.2	227.3	7.7	2.1	74.6	7.5	5.4	1.6	1.9	1.5	0.3	0.5	0.3	1.5	4.2	1.0	1.5	2.4	1.8	113.0	0.1	25.5	5.3	97.0	0.1	28.8	3.0	18.7	320.9		4 0.4	2014	
869.1	205.3	28.9	7.7	63.7	8.6	5.0	2.3	0.6	0.8		0.1	0.3	3.7	8.6	1.5	1.0	2.1	1.8	68.3	0.0	5.0	9.8	102.0	0.3	2.4	9.9	_	_	Э л	2 3	2015	Burundi
-3.9	-10.8	2.8	2.7	-0.1	0.1	-0.1	0.4	-0.7	-0.5	-1.0	-0.8	0.2	1.4	1.0	0.6	-0.3	-0.1	0.0	-0.4	-0.5	-0.8	0.8	0.1	2.8	-0.9	2.3	5 1	-0.1	'	-0.4	_	
812.5	0.0	11.5	0.8	96.4	υ. 8	0.8	0.0	0.0	0.0	0.0	0.0	0.0	0.0	0.0	0.0	0.9	0.0	0.0	0.0	0.0	1.7	0.0	172.3	0.0	22.7	163.0	7 9	327.0	0	ω c		
1367.8	373.3	11.5	13.5	99.9	4.9	5.1	10.9	0.0	0.0	0.4	14.7	5.4	26.5	18.1	4.4	0.3	6.9	6.3	81.4	0.2	2.0	4.8	93.5	0.0		\rightarrow	_		0	1 6	2014	
1341.3	362.7	10.7	12.2	102.3	5.1	5.4	0.9	1.4	20.4	0.8	13.8	5.9	19.1	19.3	3.3	1.9	7.0	5.8	100.8	0.0	1.8	4.6	120.1	0.0	7.1	134.7	9 4	361.7	0	2.9	2015	Burundi
-1.9	-2.9	-7.7	-9.2	2.4	4.2	5.2	-91.5			105.6	-6.2	9.5	-27.8	6.8	-25.5	454.5	1.1	-7.1	23.9	-100.0	-11.6	-4.7	28.5	41.7	-55.2	-19.9	-31 4	-6.0	227 /	125.6		
175.7	21.3	5.2	2.8	16.6	0.9	0.7	0.1	2.6	0.4	0.0	0.0	0.0	0.2	0.9	0.2	0.4	0.7	0.1	0.4	0.0	0.0	2.3	41.4	0.5	0.7	25.4	3 2	48.0		0.7		
164.9	17.5	3.4	4.3	20.3	1.2	0.9	0.1	3.4	0.4	0.0	0.1	0.0	0.4	1.0	0.1	0.4	0.9	0.1	0.8	0.0	0.0	3.0	36.0	0.0	2.2	19.4	2 4	45.9		0.6	2014	
200.9	30.6	4.5	0.8	27.0	1.5	1.2	0.6	4.2	0.6	0.0	0.0	0.0	0.0	0.8	0.1	0.3	0.7	0.2	6.8	0.0	0.0	4.1	58.2	0.0	1.7	21.2	0.2	34.2		0.9	2015	
21.8	74.9	30.3	-81.4	33.0	25.7	28.1	413.0	22.6	40.4	-31.6	-41.8	532.2	-93.0	-23.3	-9.9	-31.5	-14.0	97.9	755.4		-66.8	38.8	61.6	118.2	-23.5	9.1	-686	-25.6	\dagger	54.7	ge	
66.7	8.0	0.7	1.8	5.8	0.3	0.1	0.2	0.0	0.5	0.0	0.0	0.0	0.0	0.5	0.0	0.0	0.1	0.3	8.7	1	0.1	1.8	7.3	1.7	0.4	7.6	0.7	19.3	+	0 0.0		
72.4	26.9	0.0	2.3	2.8	0.4	0.3	0.4	0.0	0.0	0.0	0.0	0.0	0.1	0.1	0.0	0.0	0.0	0.1	4.8	0.0	0.2	2.7	8.8	2.0	0.0	0.1	0 0	19.0	0	<u>ا</u> د	2014	
38.0		1.2	0.6	8.2	0.2	0.1	0.1	0.2	0.2	0.0	0.0	0.1	0.0	0.5		0.0			3.3	0.0	0.1		8.9	0.5	0.0	2.4	0.3	10.3	\top	0 0	2015	
-47.6	-100.0	4327.7	-75.3	191.3	-47.2	-72.2	-76.0	1467.8	1997.8	-5.5	144.2	802.7	-95.9	840.1	-100.0	804.8	-100.0	-100.0	-30.9	7197.8	-57.8	-100.0	0.6	-72.2	10339.3	4524.0	1936 2	-45.9	1000	-43.4	% change	



 TABLE 10:
 VALUES OF IMPORTED PRODUCTS ATTRACTING EXCISE DUTY FOR 2011 TO 2015 (US\$ MILLION)

Partner State	HS chapter	Hs Description	2011	2012	2013	2014	2015	%age change 2015
Uganda								
	17	Sugars and sugar confectionery	93.4	117.0	89.2	110.2	78.9	-28.4
	18	Cocoa preparations					1.0	-
	20	Preparations of vegetable, fruit, nuts or other parts of plants	0.4	0.0	0.0	-		-
	22	Beverages, spirits and vinegar	61.3	74.2	67.2	70.6	61.6	-12.8
	24	Tobacco and manufactured tobacco substitutes	13.4	11.2	9.4	10.4	9.8	-5.5
	25	Salt; sulphur; earth & stone; plastering material; lime & cement	71.0	59.9	37.1	137.8	35.3	-74.4
	27	Petroleum oils, eetc, (excl. Crude); preparations threof, nes	982.8	1004.9	1041.7	1444.4	850.2	-41.1
	33	Essential oils & resinoids; perfumes, cosmetic/toilet preparations		8.3	16.9	77.8	15.4	-80.2
	34	Soap, organic surface-active agents, washing preparations, etc		4.4	12.1	44.2	12.9	-70.9
	39	Plastics and articles thereof	0.3	0.3	0.3	267.0	0.3	-99.9
	67	Prepared feathers artificial flowers and articles of human hair		1.3	1.3	0.0		-
	94	Furniture					7.8	-
		SUBTOTAL	1222.7	1280.0	1275.2	2162.4	1073.1	-50.4
Kenya								
	20	Preparations of vegetables, fruit, nuts or other parts of plants.	4.4	5.7	4.7	6.3	5.4	-14.4
	21	Miscellaneous edible preparations.	28.6	25.6	37.4	38.0	47.8	25.8
	22	Beverages, spirits and vinegar.	41.0	41.4	37.0	48.5	57.4	18.3
	24	Tobacco and manufactured tobacco substitutes.	3.5	2.1	0.8	0.4	0.3	-36.1
	27	Mineral fuels, mineral oils and products of their distillation	2359.4	2923.6	3097.3	3652.2	2166.8	-40.7
	29	Organic chemicals.	0.0	0.0	0.0	0.0	0.0	-49.1
	33	Essential oils and resinoids; perfumery, cosmetic or toilet	23.4	23.7	25.4	27.1	22.7	-16.3
	39	Plastics and articles thereof.	5.8	0.0	0.0	0.0	0.0	-
	48	Paper and paperboard; articles of paper pulp, of paper	0.0	0.0	0.0	0.0	0.0	-
	54	Man-made filaments.	0.0	0.0	0.0	0.0	0.0	-
	61	Articles of apparel and clothing accessories, knitted	0.0	0.0	0.0	0.0	0.0	-
	63	Other made up textile articles; sets; worn clothing and worn	0.0	0.0	0.0		0.0	-
	68	Articles of stone, plaster, cement, asbestos, mica or similar materials.	0.0	0.0	0.0	0.0	0.2	572.2
	70	Glass and glassware.	0.0	0.0	0.0	0.0	0.0	1201.0
	71	Natural or cultured pearls, precious or semi- precious stones, precious metals,	0.0	0.0	0.0	0.0	0.0	-
	87	Vehicles other than railway or tramway rolling-stock, and parts and accessories thereof.	306.7	398.4	500.2	554.4	552.4	-0.4
	95	Toys, games and sports requisites; parts and accessories thereof.	0.0	0.0	0.0	0.4	0.5	26.1
		SUBTOTAL	2772.9	3420.4	3702.8	4327.3	2853.4	-34.1
Tanzania	22	Beverages, spirits and vinegar	41.8	47.8	42.5	62.7	57.0	-9.1
	24	Tobacco and manufactured tobacco substitutes	1.6	2.1	26.1	32.2	18.9	-41.2

TABLE 10: VALUES OF IMPORTED PRODUCTS ATTRACTING EXCISE DUTY FOR 2011 TO 2015 (US\$ MILLION)

					1			1
Partner State	HS chapter	Hs Description	2011	2012	2013	2014	2015	%age change 2015
	27	Mineral fuels, oils & product of their distillation; etc	3486.2	3584.2	4792.3	3580.6	2429.6	-32.1
	39	Plastics and articles thereof	0.0	0.0	0.0	600.5	489.2	-18.5
	87	Vehicles other than railway/tramway roll-stock, parts & accessories	146.7	224.8	165.0	1174.9	1159.4	-1.3
		SUBTOTAL	3676.3	3858.9	5025.9	5451.0	4154.1	-23.8
Rwanda								
	04	Milk and cream, concentrated or sweetened (powdered milk)	0.8	5.5	2.6	3.1	3.5	13.1
	20	Fruit juices (incl. Grape must) and vegetable juices, unfermented	2.0	8.0	6.3	2.4	2.3	-4.0
	22	Beverages, spirits and vinegar	5.6	11.5	13.8	19.9	23.7	19.0
	24	Tobacco and manufactured tobacco substitutes	4.1	4.5	5.7	6.4	4.5	-30.1
	27	Petroleum oils, etc, (excl. Crude); preparations thereof, nes	112.4	117.5	107.7	85.0	37.9	-55.4
	87	Motor cars and other motor vehicles for the transport of persons	13.0	116.6	94.8	101.9	118.6	16.3
		SUBTOTAL	137.9	263.5	230.8	218.8	190.5	-12.9
Burundi								
	17	Sugars and sugar confectionary	0.2	0.1	0.2	9.5	10.5	10.1
	22	Beverages, spirits and vinegar	4.8	7.4	3.8	4.4	5.4	23.2
	24	Tobacco and manufactured tobacco substitutes	2.3	3.3	0.8	1.7	4.7	172.5
	27	Petroleum oils, etc, (excl. Crude); preparations thereof, nes	137.8	144.1	148.9	337.6	181.9	-46.1
	87	Motor cars and other motor vehicles for the transport of persons	40.1	29.6	5.5	80.6	56.3	-30.1
		SUBTOTAL	185.3	184.5	159.1	433.8	258.8	-40.4

					BURUNDI							RWANDA							TANZANIA							KENYA							UGANDA		Partner state
Total Tax Revenue %age of Trade taxes to Total Revenue	Total cutoms revenue	Other	Excise Duty	VAT	Import Duty	%age of Trade taxes to Total Revenue	Total Revenue	Total Trade taxes	Other	VAT Imports	Excise Duty	Import	%age of Trade taxes to Total Revenue	Total Revenue	Total Trade taxes	Other	VAT	Excise Duty	Import Duty	%age of Trade taxes to Total Revenue	Total Revenue	Total Trade taxes	Other	VAT Imports	Excise Duty	Import Duty	%age of Trade taxes to Total Revenue	Total Revenue	Total Trade taxes	Other	VAT Imports	Excise Duty	Import		Tax head
352.49	113.70	8.68	74.60	6.23	24.19		1,092.57	336.96	28.17	147.77	79.03	82.00		5,999.9	2,281.68	439.92	878.94	518.83	443.99		10,017.59	3,350.93	847.22	1,237.14	527.64	738.92		3,159.78	1,345.95	123.72	541.34	435.77	245.1	Target	2013
359.88 34.68	124.80	12.96	83.82	7.25	20.78	10.15	1,109.31	310.80	40.15	124.78	74.01	71.85	38.22	5,517.6	2,108.81	428.39	796.50	476.47	407.45	32.96	9,597.50	3,162.98	812.53	1,166.73	506.78	676.93	42.54	3,022.48	1,285.85	92.96	521.95	401.02	269.9	Actual	
419.79	141.38	4.38	95.30	11.21	30.49		1,232.07	350.44	19.81	160.66	83.99	85.99		6,903.1	2,572.72	518.94	945.86	577.39	530.53		12,371.08	4,173.07	931.79	1,699.47	621.34	920.47		3,634.12	1,511.75	131.63	591.19	482.53	306.4	Target	2014
423.92	147.46	10.33	95.68	12.78	28.68	7.65	1,194.24	342.70	40.44	138.80	82.73	80.73	0.36	6,384.5	2,315.31	468.66	857.71	486.66	502.28	33.74	11,514.71	3,885.43	1,019.40	1,484.67	603.77	777.59	42.88	3,512.21	1,505.91	113.05	614.36	477.47	301.0	Actual	
469.05	312.84	5.29	177.46	97.29	32.80		1,235.04	350.20	37.87	137.00	93.29	82.05		6,340.3	2,410.93	594.56	909.26	476.96	430.14		12,170.57	4,048.88	422.70	1,577.91	651.52	827.75		3,401.97	1,431.27	105.94	581.64	455.91	287.8	Target	2015
375.76 50.74	190.67	4.60	86.22	71.74	28.11	28.88	1,278.79	369.36	38.62	146.80	87.04	96.90	0.39	5,938.6	2,338.34	575.53	801.88	562.44	398.49	33.78	11,362.26	3,838.59	539.23	1,398.39	638.48	805.71	43.27	3,435.34	1,486.79	121.10	603.02	480.35	282.3	Actual	
102.10	109.76	149.24	112.36	116.39	85.90		101.53	92.24	142.55	84.45	93.65	87.62		91.96	92.42	97.38	90.62	91.84	91.77		95.81	94.39	95.91	94.31	96.05	91.61		95.65	95.53	75.14	96.42	92.03	110.12	Performance rate	2013
100.99	104.30	235.86	100.40	113.96	94.08		96.93	97.79	204.15	86.39	98.50	93.88		92.49	89.99	90.31	90.68	84.29	94.67		93.08	93.11	109.40	87.36	97.17	84.48		96.65	99.61	85.89	103.92	98.95	98.25		2014
80.11	60.95	86.96	48.59	73.73	85.72		103.54	105.47	102.00	107.15	93.30	118.10		93.66	96.99	96.80	88.19	117.92	92.64		93.36	94.81	127.57	88.62	98.00	97.34		100.98	103.88	114.31	103.67	105.36	98.10	% change	2015
(11.36)	29.30	(55.45)	(9.88)	461.50	(1.99)		7.08	7.78	(4.49)	5.76	5.21	20.04		(6.98)	0.99	22.80	(6.51)	15.57	(20.66)		(1.32)	(1.21)	(47.10)	(5.81)	5.75	3.62		(2.19)	(1.27)	7.12	(1.85)	0.60	(6.21)		2015

TABLE 12:TOTAL EXEMPTIONS AND REMISSIONS GRANTED BY EAC PARTNER STATES FOR 2014 COMPARED TO 2015, (US\$ MILLIONS)

Partner states	Heading	2011	2012	2013	2014	2015	Annual %age change 2014	Annual %age change 2015	
UGANDA	Value of Exemptions	374.48	323.2	591.63	295.59	305.86	-50.04	3.48	
	Revenue Foregone	70.27	88.9	130.8	53.2	70.09	-59.33	31.78	
	Total Trade taxes	1,122.51	1,188.7	1,285.85	1,505.91	1,486.79	17.11	-1.27	
	%age Foregone	5.89	6.96	9.23	3.41	4.50%			
TANZANIA	Value of Exemptions	2032.8205	32.8205 2,682.98 3,664.17 3,940.80 2,		2,868.14	-7.02	-21.72		
	Revenue Foregone	483.20	670.97	1,131.90	730.88	592.62	-35.43	-18.92	
	Total Trade taxes	1,600.16	1,800.48	2,108.81	2,315.31	2,338.34	9.79	0.99	
	%age Foregone	23.19	27.15	34.93	23.99	20.22			
KENYA	Value of Exemptions	3,620.81	4,421.65	3,621.04	3,032.8	3,126.48	-16.25	3.09	
	Revenue Foregone	787.03	934.04	838.50	621.0	664.18	-25.94	6.95	
	Total Trade taxes	2,640.35	2,990.15	3,162.98	3,885.43	3,838.59	22.84	-1.21	
	%age Foregone	22.96	23.80	20.95	13.78	14.75			
RWANDA	Value of Exemptions	501.80	780.39	671.06	684.3	646.55	1.98	-5.52	
	Revenue Foregone	134.93	193.92	169.06	189.4	182.22	12.04	-3.81	
	Total Trade taxes	284.47	316.92	310.80	342.70	369.36	10.26	7.78	
	%age Foregone	47.43	61.19	54.49	55.27	49.33			
BURUNDI	Value of Exemptions	173.80	528.26	369.83	77.76	340.77	-78.97	338.23	
·	Revenue Foregone	59.12	120.19	70.83	7.55	80.38	-89.34	964.65	
	Total customs revenue	186.00	149.56	124.80	147.47	143.22	18.16	-2.88	
	%age Foregone	31.78	80.36	56.75	5.12	56.12			

Source: Partner State Revenue Authorities

TABLE 12:TOTAL EXEMPTIONS AND REMISSIONS GRANTED BY EAC PARTNER STATES FOR 2014 COMPARED TO 2015, (US\$ MILLIONS)

Uganda	Tariff band status	2011	2012	2013	2014	2015	% change 2014	% change 2015
	0%	4,297.0	4,554.1	4,150.9	4,258.60	3,992.18	2.6	(6.3)
	2%	-	-	-	-	-	-	-
	4%	1.6	2.4	2.6	2.49	0.11	(2.9)	(95.5)
	6%	23.9	32.7	35.1	38.27	11.52	9.1	(69.9)
	10%	337.8	373.2	547.8	650.60	561.66	18.8	(13.7)
	25%	839.9	864.2	861.7	883.71	754.11	2.5	(14.7)
	>25%	130.7	216.2	219.4	239.86	208.53	9.3	(13.1)
	Total	5,630.9	6,042.8	5,817.5	6,073.53	5,528.12	4.4	(9.0)
Kenya	0%	9,830.07	10,600.19	10,430.38	11,995.15	9,652.30	15.0	(19.5)
	10%	1,642.70	2,028.91	2,197.50	2,352.88	2,248.24	7.1	(4.4)
	25%	2,375.75	2,702.92	2,938.52	3,137.52	3,257.21	6.8	3.8
	>25%	797.79	894.81	844.63	920.64	842.70	9.0	(8.5)
	Total	14,646.30	16,226.84	16,411.03	18,406.19	16,000.44	12.2	(13.1)
Tanzania	0%	7,289.12	6,937.59	7,303.27	7,539.03	5,862.26	3.2	(22.2)
	10%	1,860.48	2,292.71	2,257.11	2,309.82	2,071.97	2.3	(10.3)
	25%	1,787.79	2,228.18	2,697.10	2,663.14	2,373.45	(1.3)	(10.9)
	>25%	242.71	257.25	267.52	255.26	237.80	(4.6)	(6.8)
	Total	11,180.10	11,715.73	12,525.00	12,767.25	10,545.48	1.9	(17.4)
Rwanda	0%	950.47	980.13	1,073.27	1,267.42	949.22	18.1	(25.1)
	5%	72.34	311.24	176.30	73.57	-	(58.3)	(100.0)
	10%	114.10	174.23	184.30	118.52	241.85	(35.7)	104.1
	15%	-	-	-	-	-		
	25%	204.43	147.17	169.66	203.16	717.82	19.7	253.3
	>25%	18.36	33.11	53.44	41.73	73.86	(21.9)	77.0
	Total	1,359.70	1,645.88	1,656.97	1,704.39	1,982.76	2.9	16.3
Burundi	0%	490.98	531.12	649.75	597.78	619.8	(8.0)	3.7
	5%	9.86	4.27	-	-			
	10%	268.30	223.12	199.61	57.45	58.1	(71.2)	1.2
	15%	0.09	0.26	-	-			
	25%	134.36	139.16	132.80	116.22	102.8	(12.5)	(11.6)
	>25%	17.63	52.68	23.25	10.45	12.2	(55.1)	16.7
	Total	921.22	950.60	1,005.41	781.90	792.8	(22.2)	1.4

Source: Partner States' Revenue Authorities

CHAPTER 9 Annexes

